

# Campaign Style Guide June 2025



# Contents

Contents	2	Туро
Introduction	3	Exam
Skills for Life values	4	
Logo usage	5	
- Products	6	
<ul> <li>Safe area and sizing</li> </ul>	7	
<ul> <li>Product examples</li> </ul>	8	
<ul> <li>Welsh language variations</li> </ul>	9	
<ul> <li>Partner activity</li> </ul>	10	
<ul> <li>HM Government logo</li> </ul>	12	

# ography nple applications

13 14

## Skills for Life is about helping everyone get the skills they need for the job they want - whatever their stage in life.

Whether you're weighing up your options before you start work, looking to change career, or want to find a more rewarding job – the government will help you get the skills you need to get you where you want to go.

We are investing in lifelong learning, to give you the flexibility to train and study so you can gain skills at any point in your life.

We are working with colleges, training providers and universities to improve courses and qualifications so your skills improve your life.

We are helping employers to understand and use the different skills offers to recruit new talent and train current staff.

We are supporting you so you can gain skills for life.

# **Skills for Life values**

Ambition	The Skills for Life brand aims to raise the profile of government investment in skills to level up opportu It will support people to access technical education and training throughout their lives, increasing opport they live - to level up their careers across the country. Skills for Life will also support businesses by inve
Purpose	Skills for Life encapsulates the government's support for citizens to access the skills and technical qual no matter their stage of life.
What is the functional offer?	Skills for Life provides information about technical education, skills and training under the overarching all-encompassing career support.
Who is the brand for?	The Skills for Life brand is for the general public, employers and media. It plays a key role in demonstra- in, and prioritisation of, skills. It provides for job seekers and employed adults in hard-hit industries or a suffering from skills shortages but looking to increase productivity and diversify their workforce. The b to education and skills providers, and to young people entering the jobs market for the first time.
What does the brand value most?	Skills for Life has lifelong learning at its core. It promotes skills and technical education in communities driving seat; and it's ultimate aim is to create the workforce of the future.
	Skills for Life is action orientated, built on a foundation of immediacy; enablement; encouragement; an inspirational but attainable, combining understanding and motivation with the encouragement to unde
What is the brand's personality	Accessible: Skills for Life looks to provide people with clarity and peace of mind as they develop their sprovides assurance and considered advice, maintaining a relatable, personalised tone whilst doing so. F the skills offering which best suits their lifestyle.
	<b>Prestige:</b> Skills for Life aims to put technical education and skills on par with academic and university e skills across the UK.

unity and boost UK productivity. ortunities for everyone - regardless of where resting in the UK's homegrown skills pipeline.

lifications they need to get better jobs -

offer of

ating government investment at-risk roles, and for ambitious businesses brand can also appeal

s; it puts employers and providers in the

nd decisiveness. The brand's promotion of skills offerings should feel ertake new adventures and increase confidence in personal skills.

skills and look to improve their careers. It is a trusted brand which People should feel that Skills for Life is always by their side to support

education. It will increase esteem and status for technical education and

## Logo usage

### Black printed version

When placing the logo on a white background, use the black version of the logo.

## Black on a printed white background



## **Colour background**

The logo can be placed over a colour background, reflecting the specific campaign palette.

## On a yellow background



## One-colour print

If colour is not available in print you may use the black or white version of the logo.

Black on a printed white background



White on a printed black background



## **Skills for Life**



## Logo - Products

In instances where communications are focused around specific product sectors, we have created a variation of the Skills for Life lockup within includes mention of the product itself.

This helps to reduce the number of separate logos which need to be included within a single layout. From an audience perspective, it also helps to reduce confusion and increase recognition of the Skills for Life brand by creating a consistent mechanism for identifying products.

## Fonts

## Brother 1816 - Extra Bold Italic (Adobe Fonts)

When setting up a new product lockup, use a 5mm border around the produce name and ensure all elements are horizontally centred.


## **Exceptions - T Levels**

T Levels are the only products which use brand logos in the Skills for Life lockup, in place of the standardised style.





Minimum print size



Space between logo and other layout elements is double the width of the E.




Minimum digital size



**Skills for Life** 

Minimum width of the Skills for Life logo in print is 15mm

Minimum width of the Skills for Life logo in digital executions is 50px





**Higher Technical** Qualifications



**Higher Technical** Education



## Logo - Welsh language variations

### **Black printed version**

When placing the logo on a white background, use the black version of the logo.

## Black on a printed white background



## **Colour background**

The logo can be placed over a colour background, reflecting the specific campaign palette.

## On a yellow background



## **One-colour print**

If colour is not available in print you may use the black or white version of the logo.

Black on a printed white background



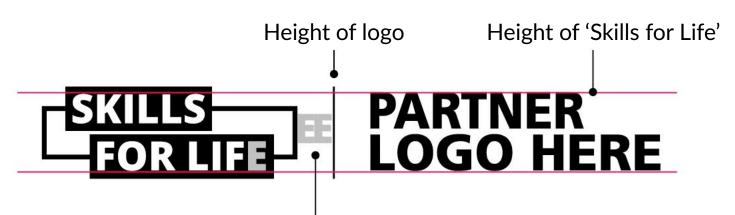
White on a printed black background





When locking up with a landscape logo

PARTNER KIL **LOGO HERE** 



Space between logo and line double the width of the E.

Space between logo and line double the width of the E.

**Skills for Life** 

When locking up with a square or circular logo





When locking up with a long landscape logo

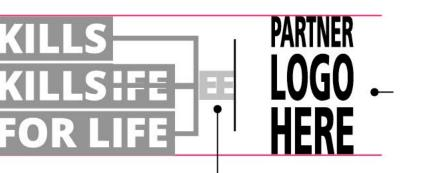
When locking up with a portrait logo





Space between logo and line double the width of the E.

**Skills for Life** 



Space between logo and line double the width of the E.

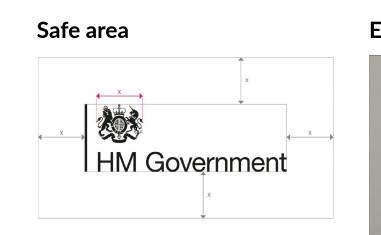
1.5 x the height of the Skills for Life logo

The HM Government logo is only used by government departments when producing communications. The following guidance is only relevant for these types of communications.

HM Government logo sits top left or bottom left across all static layouts. We suggest placing it in a clear corner to ensure legibility.

The safe area around the HM Government logo is equivalent to the width of the Royal Coat of Arms around the identity ('**x**' in the figure on the right). This is the minimum clearance; whenever possible, leave more space around the identity than the exclusion zone.

Partners, such as local authorities or providers, are not required to use the HM Government logo. Therefore, where there is no HM Government logo the margin should be equivalent to 1/30 of the diagonal of the artwork, as mentioned on page 7.



## Example layout



HM Government

# YOUR PHONE

It all starts with skills



# Typography

## Where possible these character styles should be followed for consistency across all communications.

Headline **League Gothic** Sentence case Leading: 90% Tracking: 0

# Headine

**Body copy** Lato medium Sentence case Leading: 120% Tracking: 0

It aut ut exped et incimilles mos aut qui odi odisciundam volecaessit de es velite eum fugitis consequae omniatis dolupta temporerum quia. Ipsum volorpo rectem comni doloresti quam et exercid untiistiis ero dio consequosae.

League Gothic and Lato are both freely available from Google fonts.

# **Example applications**

Toolkits are available for the following campaigns:



It all starts with skills Brand guidelines and social assets



**Cyber Explorers** Email <u>Samona.Baptiste@dsit.gov.uk</u> for brand guidelines.

# SKILLS FOR LIFE

