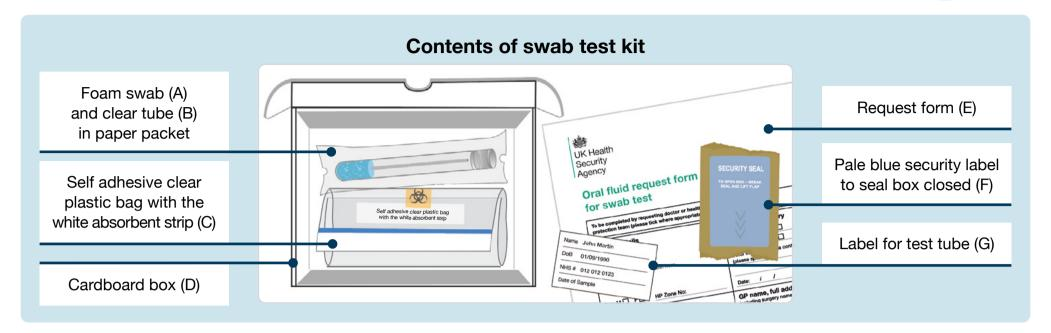


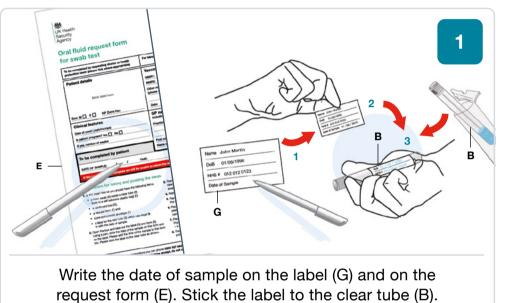
How to take an

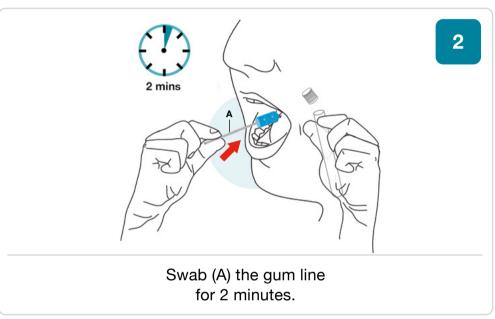
Oral fluid swab

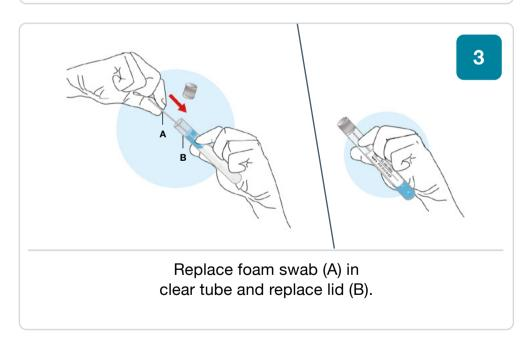
Video guide

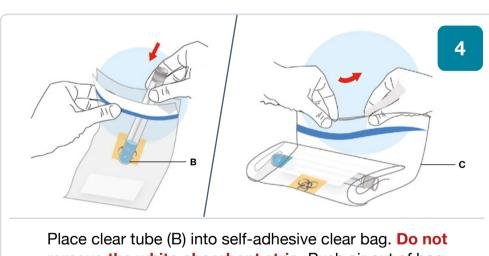
'How to take an oral fluid swab – for all the family' here: bit.ly/OFKit











Place clear tube (B) into self-adhesive clear bag. **Do not remove the white absorbent strip**. Push air out of bag. Peel back the strip and fold down top of the bag to seal it. Ensure bag is fully sealed. Now wash your hands.



Place form (E) with the clear bag containing the sample (C) into cardboard box (D). Close the cardboard box (D) and use the security label (F) to seal the edge of the box where marked, but do not cover the address or barcodes on the Royal Mail label.



Do not forget to seal the box and ensure the address and barcodes are not covered by the seal and then you can post it into any Royal Mail postbox.