

Example MI requested by MOD and produced by SSRO

The SSRO provides DefCARS analysis and management information to the MOD in response to MOD requests under Section 36(3) of the Defence Reform Act 2014. This document provides an overview of the DefCARS management information products which the SSRO makes available to all MOD DefCARS users, so that contractors are aware of the information the MOD may use in contract discussions with them. The document includes:

- A list of the management information reports available for all MOD DefCARS users;
- Example screenshots of these reports, using illustrative data only; and
- Further information.

Management information reports available for all MOD DefCARS users

Below is a list of the reports currently available to all MOD DefCARS users:

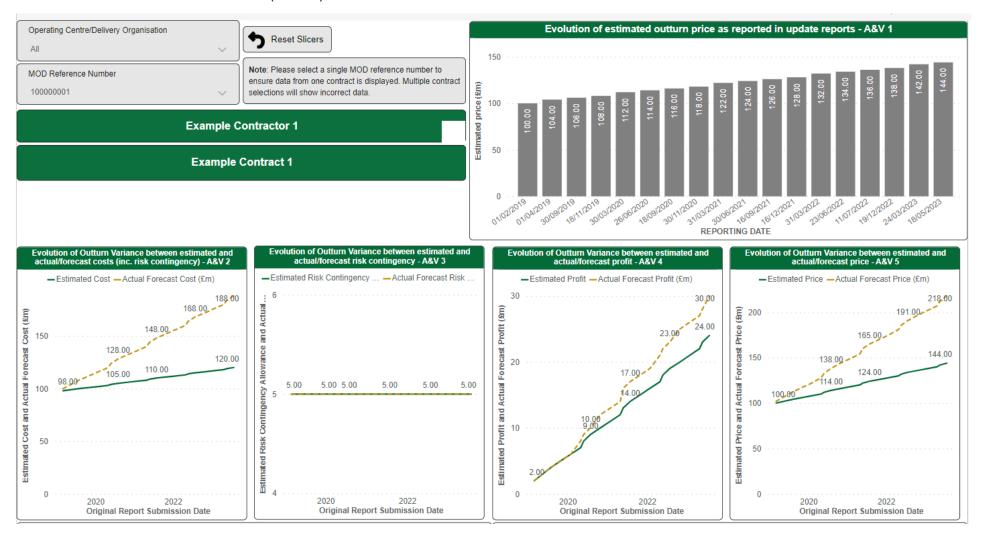
Name of Report	Description	Release date
1) Contract Amendments & Variance	Analysis of individual contracts showing the evolution of contract price over time, variance between estimated and actual/forecast costs and profit, and some detailed analysis on the causes of variance.	October 2023
2) Contract Landscape (Variances)	Provides the ability to aggregate and compare contractors' latest estimates with actual and forecasts, across costs, profit and price, for multiple Qualifying Defence Contracts (QDCs) and Qualifying Subcontracts (QSCs). Data can be broken down by: Global Ultimate Owner; contracting company; Top Level Budgetary Area; Operating Centre; completed or active contracts; and QDCs or QSCs.	December 2023
3) Profit Rate Comparison Tool	Provides anonymised information on the distribution of agreed Contract Profit Rates (CPRs) and profit rate steps for all contracts in DefCARS. Data can be filtered by contract characteristics (pricing methods, contract duration or contract price) to tailor comparisons. Named contract data is provided for the contracts that a user has access to in DefCARS.	August 2024

Name of Report	Description	Release date
4) Defined Pricing Structure Explorer	A tool to explore the estimated and actual/forecast costs (and variances between these) associated with the Defined Pricing Structures (DPS) in contracts. Users can search for different types of DPS, DPS cost lines or contracts.	January 2025

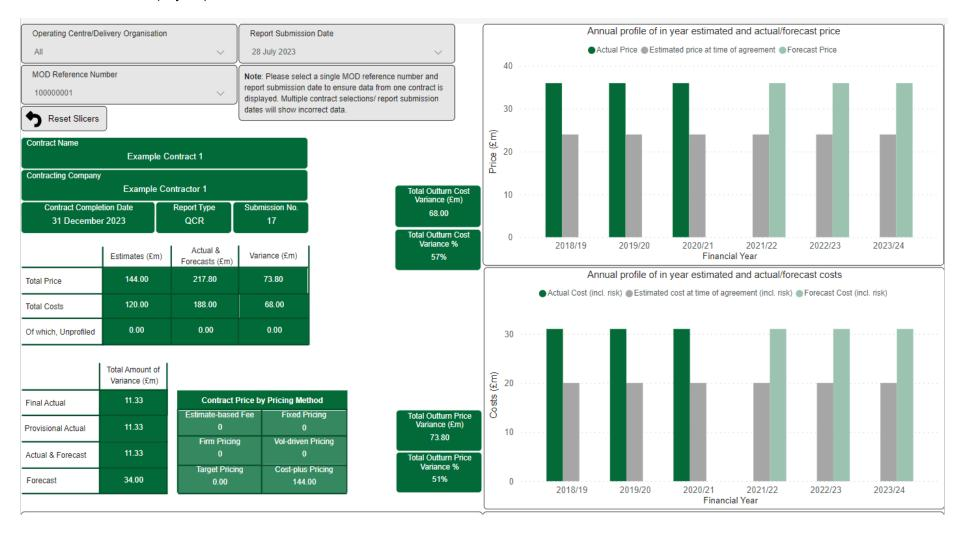
Example screenshots of management information reports

1) Contract Amendments & Variance MI report

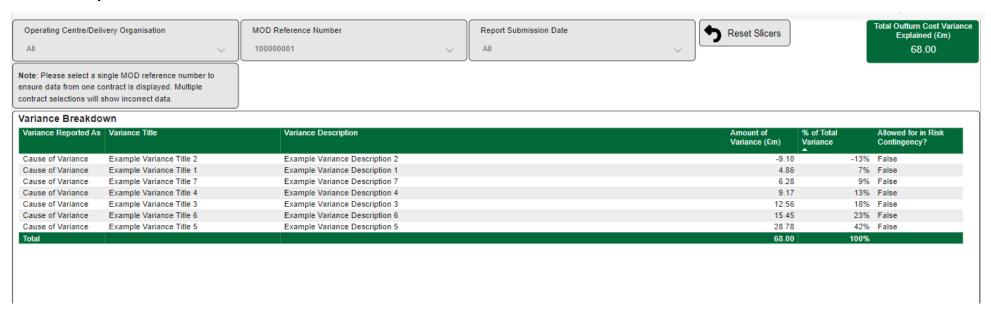
Amendments and Variance Dashboard (outturn) ILLUSTRATIVE DATA ONLY



Variance Dashboard (in year) ILLUSTRATIVE DATA ONLY

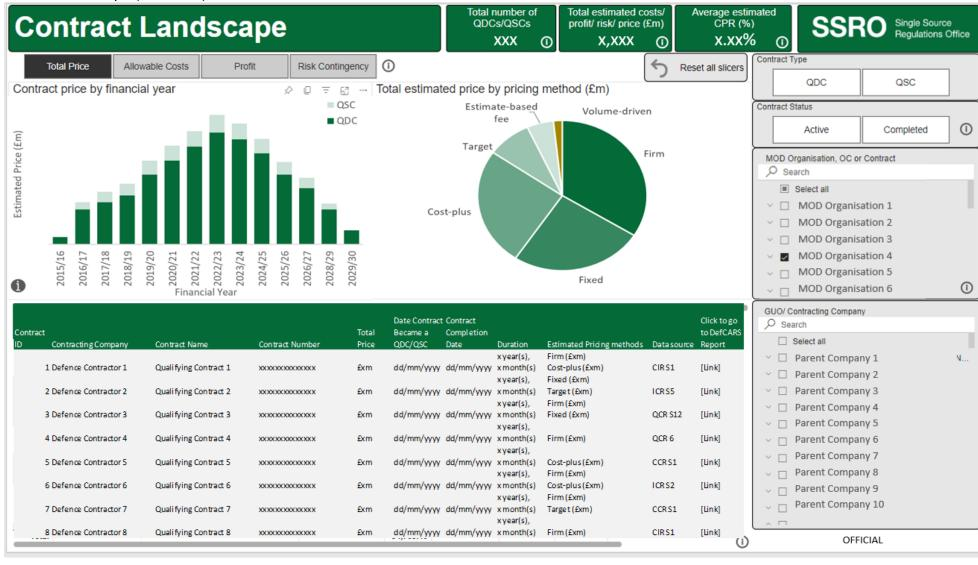


Variance Analysis ILLUSTRATIVE DATA ONLY

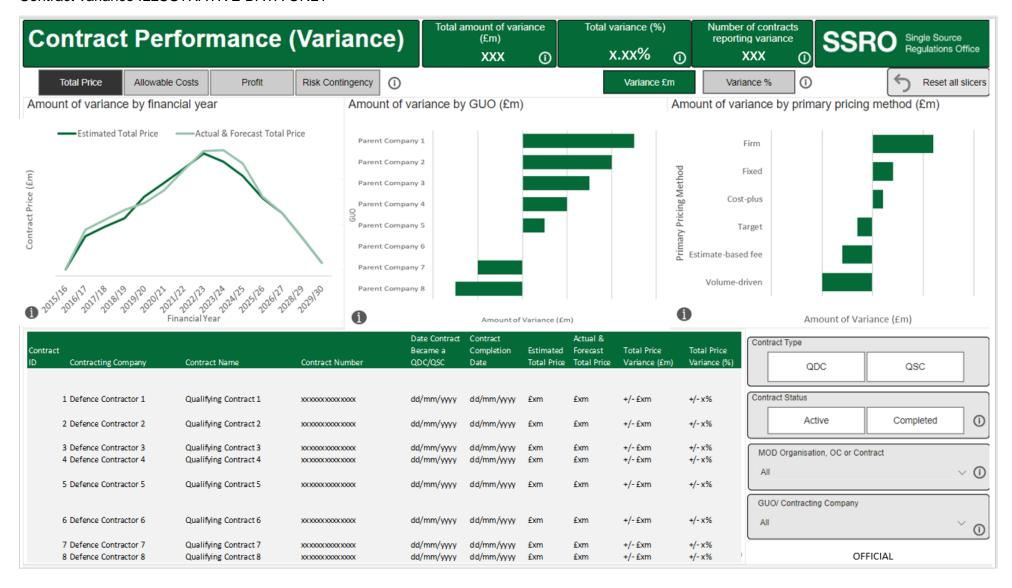


2) Contract Landscape (Variances) MI report

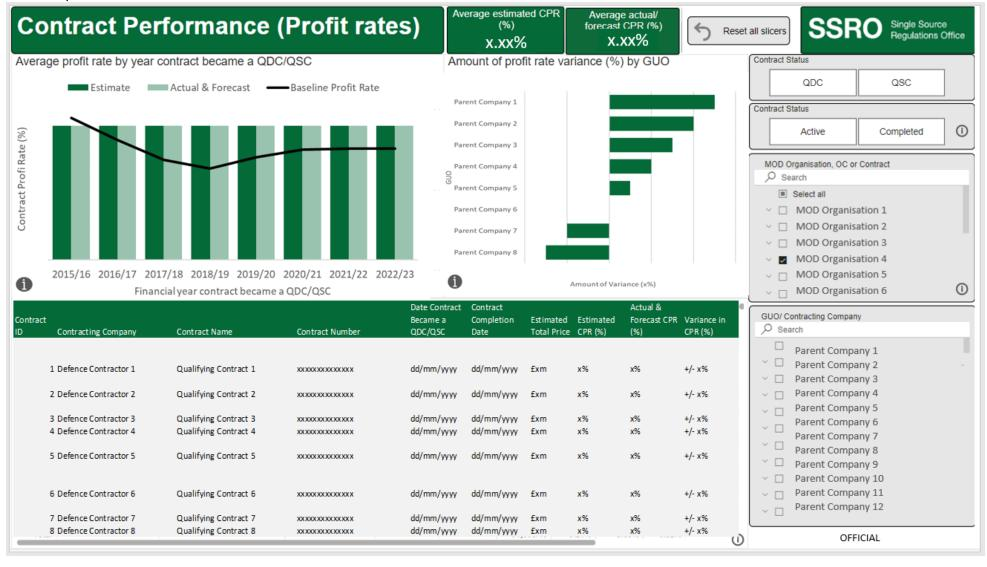
Contract landscape (estimates) ILLUSTRATIVE DATA ONLY



Contract variance ILLUSTRATIVE DATA ONLY

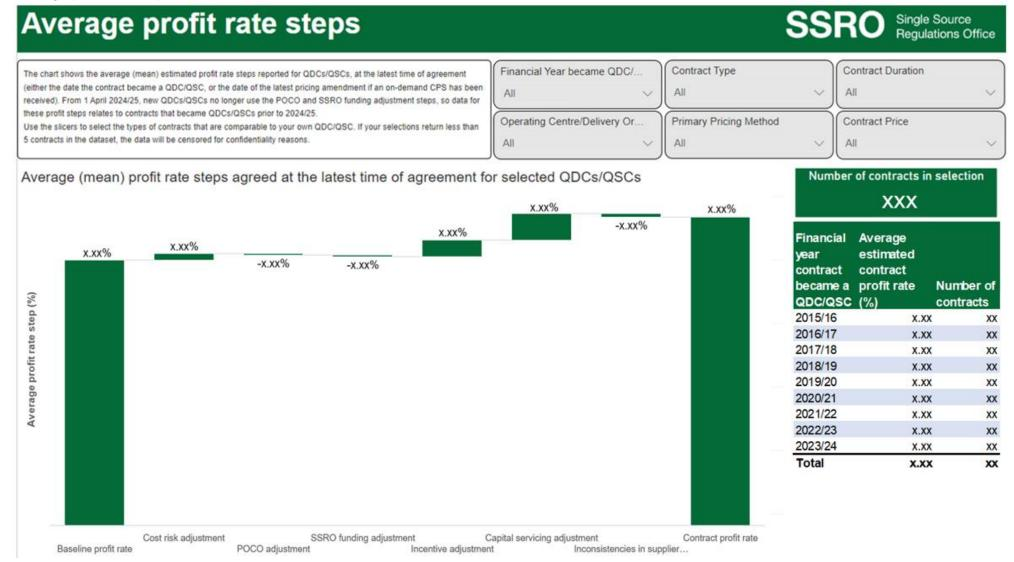


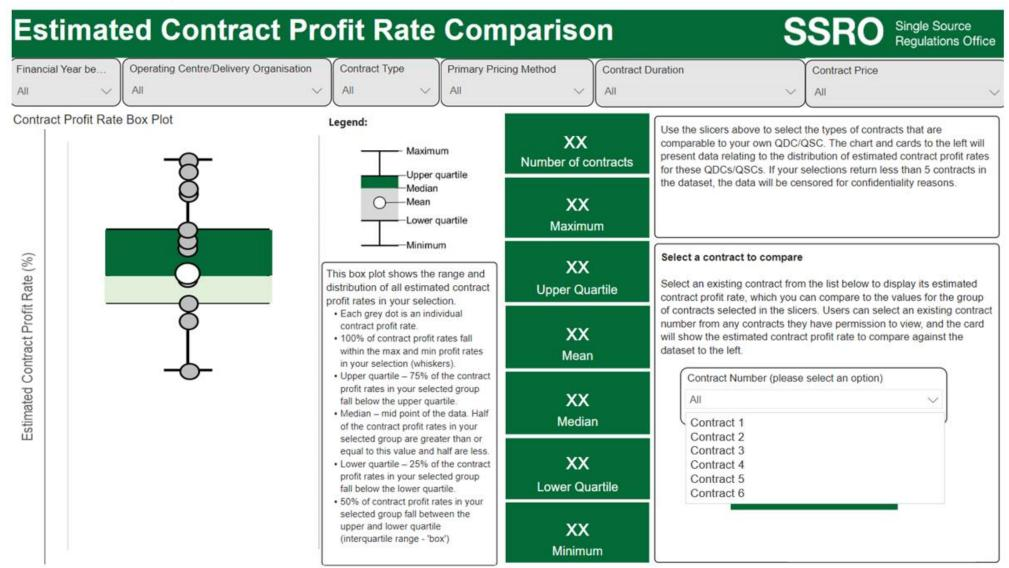
Contract profit rate variance ILLUSTRATIVE DATA ONLY

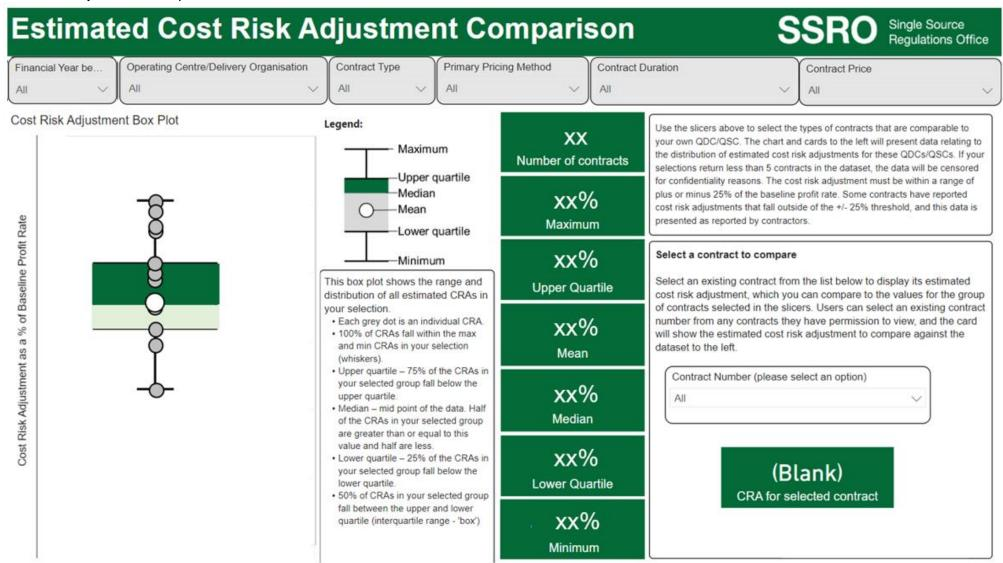


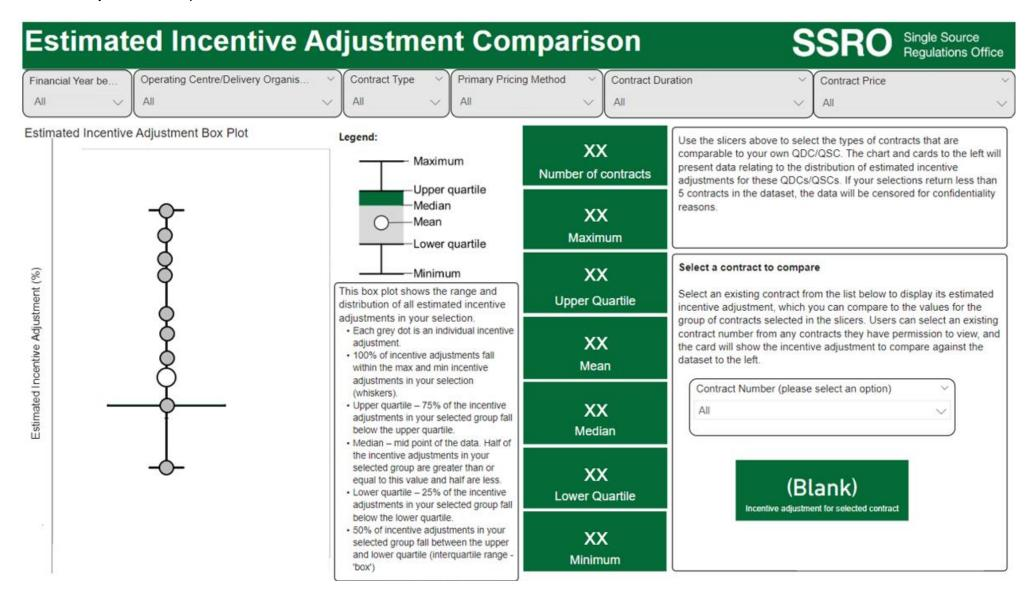
3) Profit Rate Comparison Tool MI report

Average profit rate steps ILLUSTRATIVE DATA ONLY









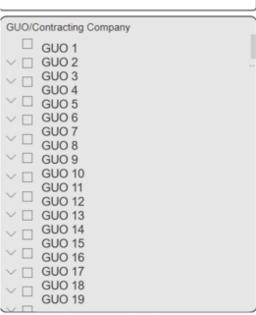
Estimated Contract Profit Rates by QDC

Estimated Contract Profit Rates by QDC/QSC

SSRO Single Source Regulations Office

The chart shows the estimated contract profit rates for all contracts that became a QDC/QSC in the selected financial year, as well as the average (mean) contract profit rate for the selected financial year. The data is anonymised to allow users to see profit rate data for contracts they do not have access to in DefCARS.

The table shows detailed contract information for named contracts that you do have permission to see in DefCARS. Users can click on a GUO or contracting company in the slicer below to filter this table down to a specific company.

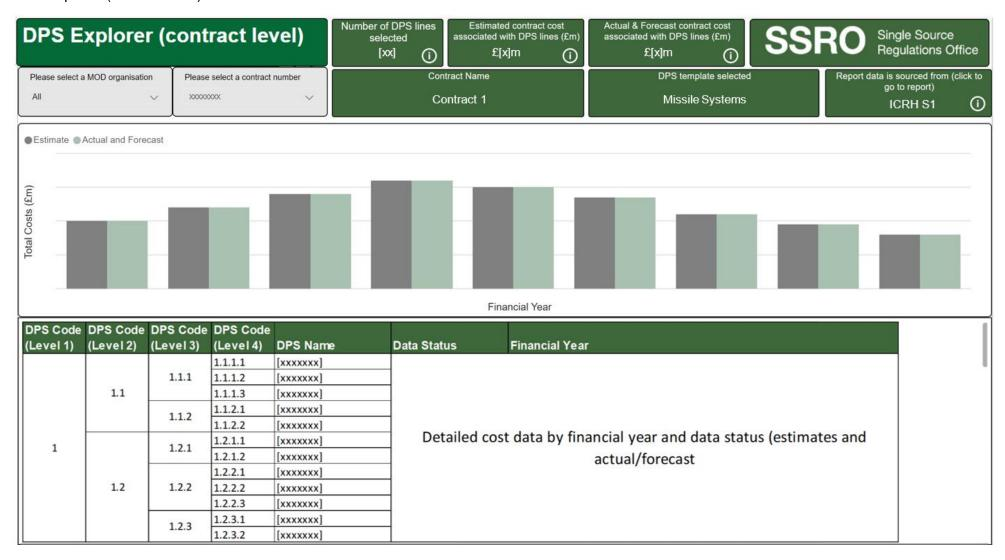




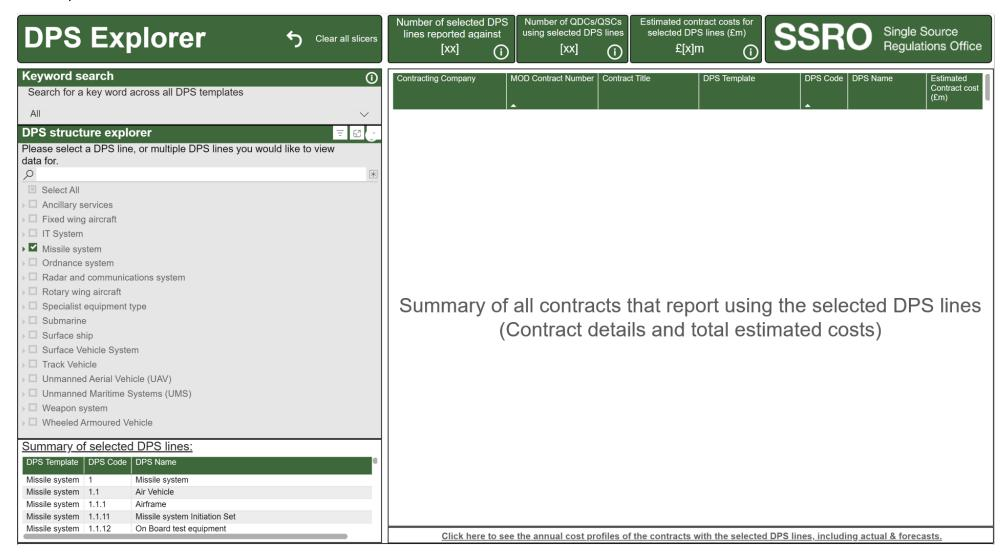
				Estimated Contract Profit	Financial Year contract became
Contracting Company	Contract Number	Con	tract Name	Rate (%)	a QDC/QSC
Company A		000000001	Contract 1	X.XX	2015/16
Company B	•	000000002	Contract 2	x.xx	2016/17
Company C	•	00000003	Contract 3	x.xx	2017/18
Company D	•	000000004	Contract 4	x.xx	2018/19
Company E	•	000000005	Contract 5	x.xx	2019/20
Company F	•	000000006	Contract 6	x.xx	2020/21
Company G	•	000000007	Contract 7	x.xx	2021/22
Company H		800000000	Contract 8	x.xx	2022/23
Company I	•	000000009	Contract 9	x.xx	2023/24
Average estimated CPR				x.xx	

4) Defined Pricing Structure (DPS) Explorer MI report

DPS Explorer (contract level) ILLUSTRATIVE DATA ONLY



DPS Explorer ILLUSTRATIVE DATA ONLY



Annual Cost Profiles ILLUSTRATIVE DATA ONLY

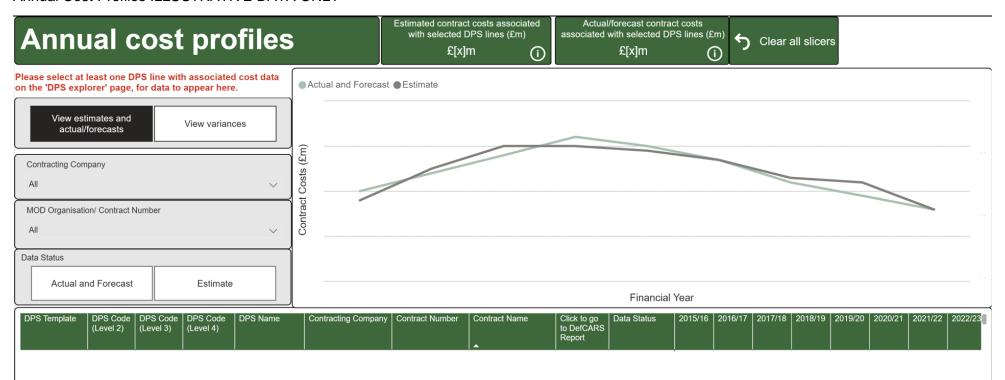


Table showing the detailed annual cost profiles for all contracts that use the selected DPS lines, including estimates and actual/forecasts

Further information

If you have any queries about the MI provided to the MOD, please contact the SSRO Helpdesk: helpdesk@ssro.gov.uk Tel: 020 3771 4785