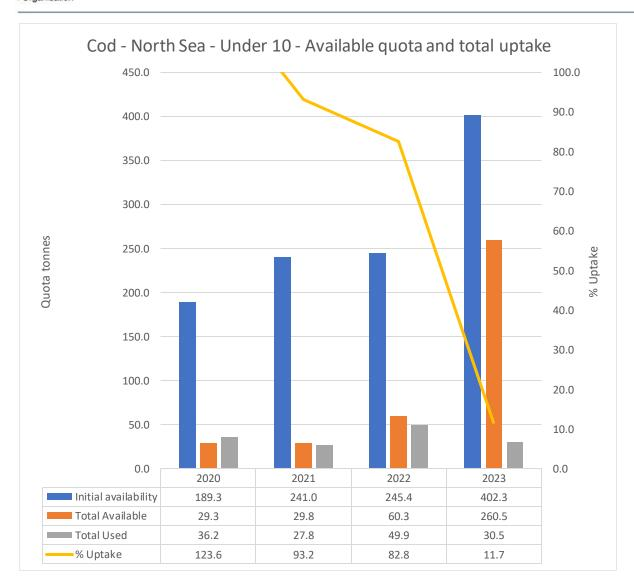


East Quota Presentation

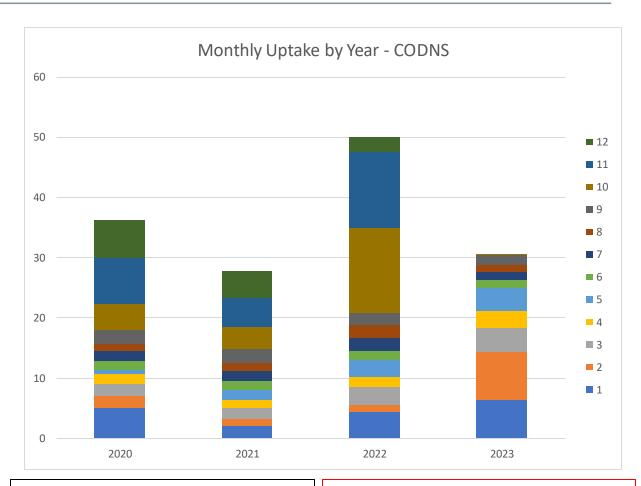
Jacob Bestwick



NS Cod



...ambitious for our seas and coasts



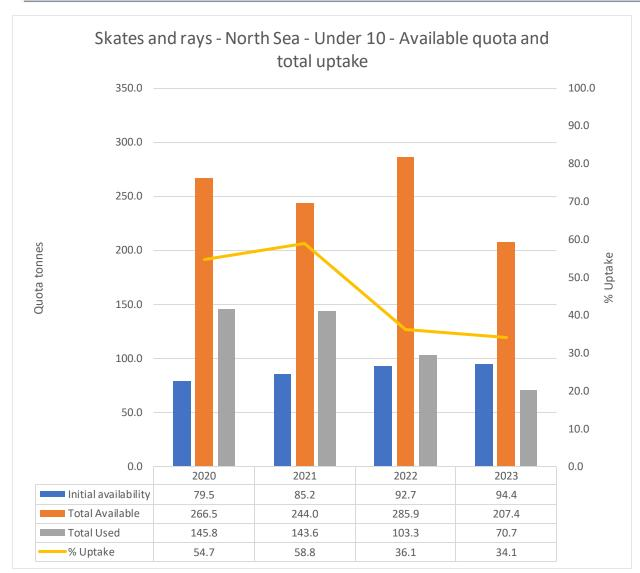
U10:

Allocation = 402.3t Available = 260.5 Catch limit = 4t Current uptake = 11.7t

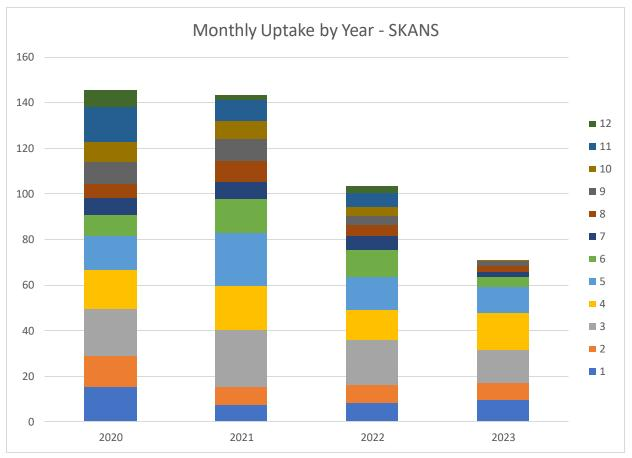
O10:

Allocation = 86.7t Available = 62.7t Catch limit = 3t Current uptake = 8.6t

NS Skates & Rays



...ambitious for our seas and coasts



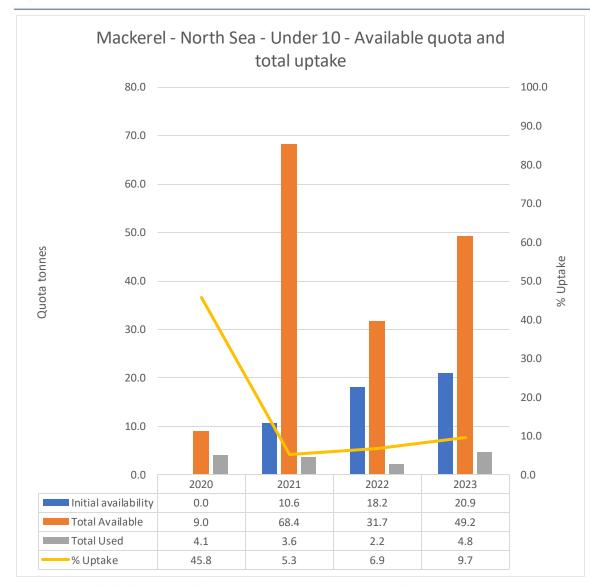
<u>U10:</u>

Allocation = 94.4t Available = 207.4t Catch limit = 70.7t Current uptake = 0.44t

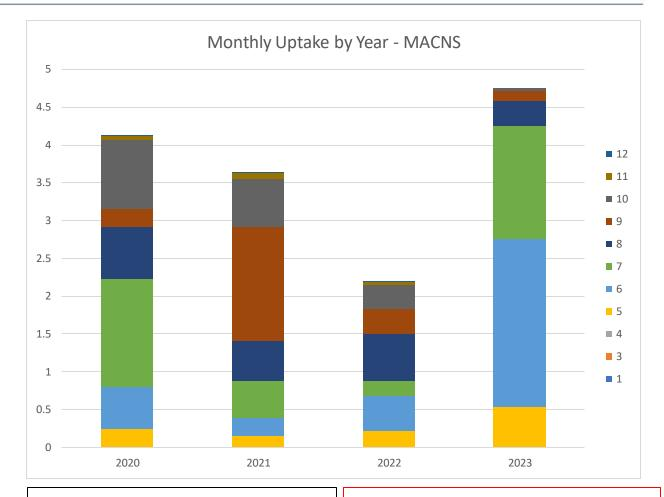
O10:

Allocation = 19.4t Available = 31.4t Catch limit = 3t Current uptake = 7.2t

NS Mackerel



...ambitious for our seas and coasts



U10:

Allocation = 20.9t Available = 49.2t Catch limit = 8t Current uptake = 4.8t

O10:

Allocation = 7.3t Available = 3.0t Catch limit = 1.5t Current uptake = 0.2t

NS Spurdog

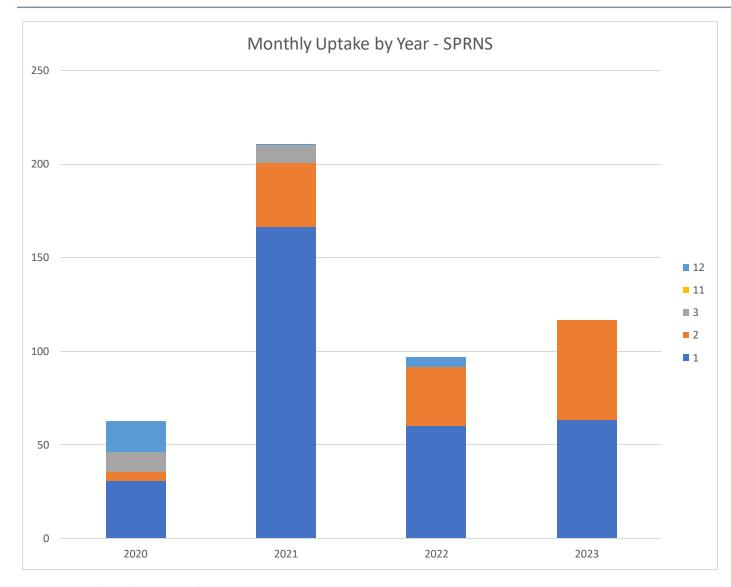
North Sea Picked Dogfish - Also known as Spurdog (DGS)

As per the provisional Secretary of State Determination:

UK Allocation – 2,086t UK Uptake – 96.6t

- 1. May not be targeted in the areas covered by this TAC until the prohibitions in the relevant UK and European Union laws have been removed.
- 2. In European Union waters a maximum conservation reference size of 100cm shall be respected. In UK waters a maximum size of 100cm shall apply once the prohibition in the UK's law is removed. Additional measures may be applied.

NS Sprats



...ambitious for our seas and coasts

Quota runs July 2023 – June 2024

<u>U10:</u>

Allocation = 138.8t

Available = 758.8t

Catch limit = 200t weekly

Current uptake = 116.7t

Season likely to end in February for 23

Still low uptake

Looking ahead for winter 2023 into early 2024

Transport issues?

Market Issues?

Appreciate any further Info from the fleet for

looking ahead to 23/24 please get in touch

O10:

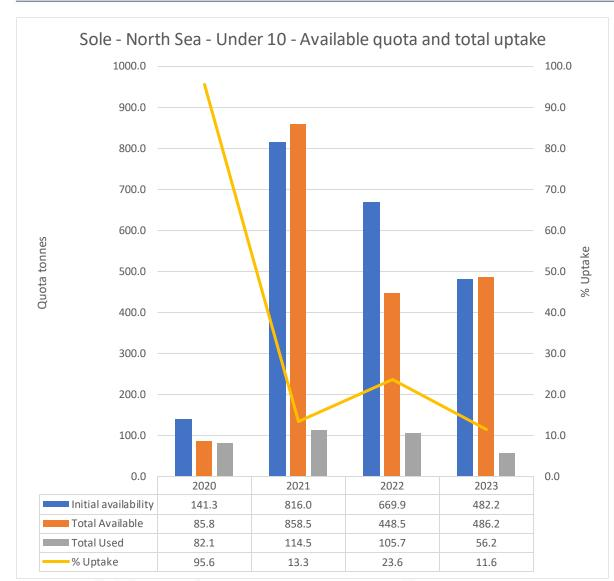
Allocation = 38.8t

Available = 38.8t

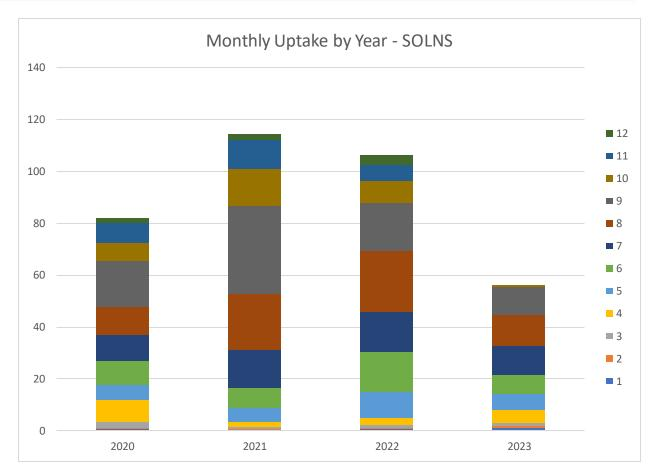
Catch limit = 200t weekly

Current uptake = 10.1t

NS Sole



...ambitious for our seas and coasts



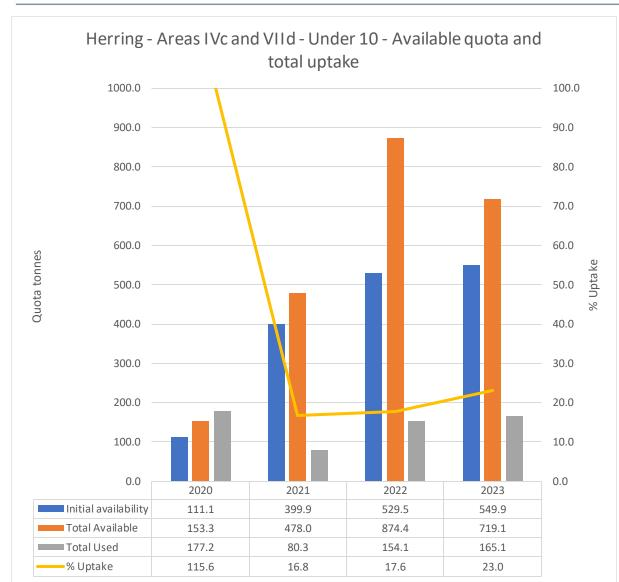
U10:

Allocation = 482.2t Available = 486.2t Catch limit = 5t Current uptake = 56.2t

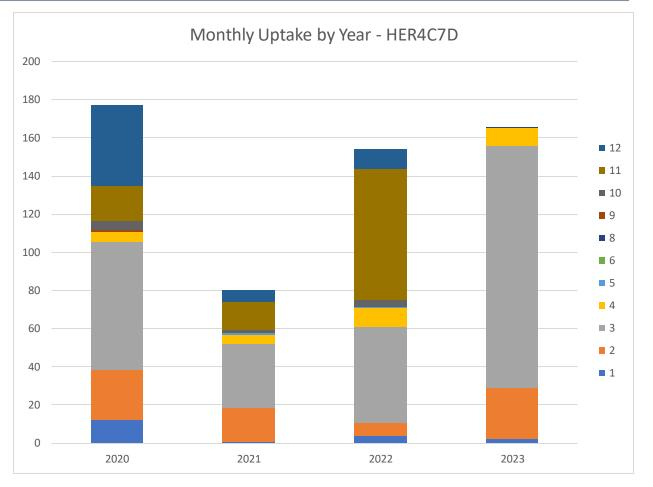
O10:

Allocation = 136.0t Available = 136.0t Catch limit = 6t Current uptake = 4.1t

Herring 4c / 7d



...ambitious for our seas and coasts



U10:

Allocation = 549.9t Available = 719.1t Catch limit = 50t Current uptake = 165.1t

O10:

Allocation = 158.5t Available = 158.5t Catch limit = 50t Current uptake = 39.0t



Useful Links

Uptake Statistics

https://www.gov.uk/government/statistical-data-sets/quota-use-statistics

Catch limits

Under-10m https://www.gov.uk/government/publications/current-catch-limits-10-metres-and-under-pool

Over-10m https://www.gov.uk/government/publications/current-catch-limits-over-10-metre-non-sector-pool

Trading

https://www.gov.uk/government/publications/fishing-quota-trading-andswaps

Catch limit consultation (front page of MMO website during last 7-10 days of each month)

https://www.gov.uk/government/organisations/marine-management-organisation









Please remember you can get in touch with us regarding catch limits – Email, Text or Call....

Jacob Bestwick: 07469443840

Katie James: 07747638655

inshorequotamanager@marinemanagement.org.uk

