DEPARTMENT FOR WORK AND PENSIONS

Authorities in Scotland Form MPF714B

Notes on completion of form MPF714b - 2023/2024 estimate form

General information

As per previous correspondence from the Department, the initial estimate, which will generate subsidy payments from April to September and the mid year estimate which will generate subsidy payments from October to March, is a PDF form. It is enclosed in the e-mail enclosing these guidance notes, which give, as in previous years, explanations regarding the expenditure to be entered in each cell. If you have any questions on these explanations, please contact the office noted on the covering letter attached to these notes.

The initial estimate form should be completed as per the separate guidance already issued.

Signing and returning the form

The PDF form should be returned by e-mail (not scanned) to the following address: hbsubsidy@dwp.gov.uk.

The Local Authority Certificate of Entitlement must be signed by the Responsible Finance Officer then scanned and E-mailed to hbsubsidy@dwp.gov.uk as a separate attachment. It is not possible to issue any payments to authorities which do not submit a properly completed Local Authority Certificate of Entitlement.

The Local Authority Certificate of Entitlement and a copy of the returned form should be retained for your authority's records.

Notes

These "Notes on Completion" should be read in conjunction with the HB Guidance Manual, and the relevant Acts, regulations, determinations, directions, circulars, notes and other agreed arrangements specified in the Form and Notes.

These include:

Housing Benefit Regulations 2006

Social Security Contributions and Benefits Act 1992

Social Security Administration Act 1992

The Income-related Benefits (Subsidy to Authorities) Order 1998

Subsidy Guidance Manual

Housing Benefit Security Guidance

Housing Benefit Overpayments Guide

Housing Benefit (Persons who have attained the qualifying age for state pension credit) Regulations 2006

Housing Benefit (Consequential Provisions) Regulations 2006

Form conventions

The PDF form will complete all necessary calculations and transfer amounts between cells.

Zero should be entered in any fields in which there is nil expenditure. Following completion of the form, authorities should click on the "Validate" button on the first page of the form – this will highlight any cells which are blank and allow correction before the form is submitted.

Entries on the form for cash amounts should be in whole pounds only, fractions of 0.50 or above should be rounded up.

Claim form

Your authority name, reference number and the allocation for Administration Grant is populated on the form. Total subsidy amounts will be populated on the summary page of the claim form/certificate of entitlement, once the information has been entered on the claim form.

Cell 002	Authority code number (ie. the 8-digit number supplied by the DWP)
Cell 003	Amount of total estimated rent rebate subsidy as calculated in cell 019.
Cell 004	Amount of total estimated rent allowance subsidy as calculated in cell 040.
Cell 005	Amount in respect of administration costs.
Cell 006	Total of cells 003 to 005

Cell - 007 - Spare

Estimated rent rebates

Total rent rebate expenditure

Reference: Subsidy Guidance Manual for exclusions from gross expenditure.

Cell 008

Enter the estimated Rent Rebate gross expenditure for the financial year. This will include all incentive area expenditure, which for overpayments must also include the amount by which benefit properly payable is reduced because of recovery action by deductions from benefit.


Board and lodging or non-self-contained licensed temporary accommodation where the local authority is the landlord

Reference: Article 17 of The Income - related Benefits (Subsidy to Authorities) Order 1998.

Reference: Subsidy Guidance Manual for relevant LHA rate

Cell 009	
Rate	100%

Enter the estimated expenditure up to the lower of the one bedroom self-contained LHA rate and the upper limit (£500 or £375).




Enter the estimated expenditure **above** the lower of the one bedroom self-contained LHA rate and the upper limit (£500 or £375).


Leased or self-contained licensed temporary accommodation where the local authority is the landlord (including leased accommodation held within the housing revenue account)

Reference: Article 17 of The Income – related Benefits (Subsidy to Authorities) Order 1998.

Reference: Subsidy Guidance Manual for relevant LHA rate



Enter the estimated expenditure **up to** the lower of 90% of the appropriate LHA rate for the property and the upper limit (£500 or £375).



Enter the estimated expenditure **above** the lower of 90% of the appropriate LHA rate for the property plus the management costs element and the upper limit (£500 or £375).

Disproportionate rent increase

Reference: Subsidy Guidance Manual; Article 15 of The Income – related Benefits (Subsidy to Authorities) Order 1998.

Cell 013	
Rate	0%

DRI deduction.

Enter the estimated expenditure which is not subject to the DRI exemption rule.

Overpaid rent rebates

Reference: Subsidy Guidance Manual; Articles 18 and 19 of The Income-related Benefits (Subsidy to Authorities) Order 1998.

Cell 014	
Rate 40%	

Eligible overpayments.

Enter the estimated expenditure in respect of eligible overpayments caused by fraud, claimant error or other.

Overpayments caused by technical error and recovered DWP error.

Enter the estimated expenditure in respect of technical error and recovered DWP errors.

Rate	0%
	-

Cell 016	
Rate	0%

Overpayments caused by LA error and administrative delay.

Enter the estimated expenditure in respect of overpayments caused by Local Authority error and administrative delay.

Cell 017 Full Rate

Total estimated subsidy claimed at full rate

Enter the total of (cell 008 - (cells 010+012+013+014+015+016)). (The PDF form will calculate this figure).

Cell 018 Reduced Rate

Total estimated rent rebate subsidy claimed at reduced rates

Enter the result of (cell 014 X 0.40) (The PDF form will calculate this figure).

Cell 019 Total Subsidy

Total estimated rent rebate subsidy claimed

Enter the total of cells 017+018+056. This amount is entered in cell 003 on page 1. (The PDF form will calculate this figure and populate cell 003).

Cells 020 - 024 - Spare

Estimated rent allowances

Total rent allowance expenditure

Reference: Subsidy Guidance Manual for exclusions from gross expenditure.

Cell 025

Enter the estimated Rent Allowance gross expenditure for the financial year. This will include all incentive area expenditure, which for overpayments must also include the amount by which the benefit properly payable is reduced because of recovery action by deductions from benefit.

Rent officer referrals

Reference: Subsidy Guidance Manual; Articles 16 and 23(1) and Schedule 4 of The Income-related Benefits (Subsidy to Authorities) Order 1998.

Cell 026	
Rate	60%

Total expenditure above the RO's determination under Regs. 13 or 13ZA.

Enter the estimated expenditure in respect of the part of the weekly eligible rent, which is above the Rent Officer's determination of a claim related rent where restrictions could not be made under Regs 13 or 13ZA. This would only be relevant to those claimants in exempt accommodation, or who have been claiming HB since before 2nd January 1996, who satisfy the following conditions:

- They are in one of the vulnerable groups, Reg. 13(4),
- They are entitled to the 52-week protection following the death of the former tenant, Reg. 13(5), Reg. 13ZA(2) or
- They are entitled to the 13-week protection at the beginning of the claim, Reg. 13(7).

Cell 027	
Rate	0%

Total expenditure above the RO's determination for 'old' reg. 13 cases.

Enter the estimated expenditure in respect of the part of weekly eligible rents which are above the Rent Officer's determination of a claim related rent where restrictions could be made under Regs 13 or 13ZA. This would only be relevant to those claimants in exempt accommodation, or who have been claiming HB since before 2nd January 1996, who do not satisfy the conditions outlined in the guidance notes to cell 26 above. Do not include amounts which have been included in cell 026. Also include expenditure on cases which should have been referred to the Rent Officer but were not.

Expenditure on board and lodging and non self-contained licensed accommodation where a registered housing association is the landlord.

Reference: Article 17B of The Income - related Benefits (Subsidy to Authorities) Order 1998.

Reference: Subsidy Guidance Manual for relevant LHA rate

Cell 028

Rate 100%

Enter the estimated expenditure **up to** the lower of the one bedroom self-contained LHA rate and the upper limit (£500 or £375).

Cell 029

Rate 0%

Enter the estimated expenditure **above** the lower of the one bedroom self-contained LHA rate and the upper limit (£500 or £375).

Expenditure on self-contained licensed accommodation and accommodation owned or leased by a registered housing association is the landlord.

Reference: Article 17C of The Income – related Benefits (Subsidy to Authorities) Order 1998.

Reference: Subsidy Guidance Manual for relevant LHA rate

Cell 030	
Rate 100%	

Enter the estimated expenditure **up to** the lower of 90% of the appropriate LHA rate for the property and the upper limit (£500 or £375).

Cell 031	
Rate 0%	

Enter the estimated expenditure **above** the lower of 90% of the appropriate LHA rate for the property plus the management costs element and the upper limit (£500 or £375).

Overpaid rent allowances

Reference: Subsidy Guidance Manual; Articles 18 and 19 of The Income-related Benefits (Subsidy to Authorities) Order 1998.

Cell 032	
Rate	25%

Duplicate payments.

Enter the estimated amounts in respect of duplicate payments. These arise following alleged non-receipt, loss, theft or destruction in cases where the original payment has been cashed.

Cell 033	
Rate	40%

Eligible overpayments.

Enter the estimated amount for eligible overpayments caused by fraud, claimant error or other.

Cel	II 034
Rate	0%

Recovered overpayments caused by DWP errors/payments on account.

Enter the estimated amount in respect of recovered DWP errors and recovered overpayments which have arisen from making payments on account under Reg.93 of SI 2006 No. 213 or Reg.74 of SI 2006 No.214.

Ce	II 035
Rate	0%

Overpayments caused by LA error and administrative delay.

Enter the estimated expenditure in respect of overpayments caused by Local Authority error and administrative delay.

Cell 036	
Total Subsidy	

Total estimated subsidy claimed at full rate

Enter the total of (cell 025 - (cells 026+027+029+031+032+033+034+035)). (The PDF form will calculate this figure).

Cell 037	
Reduced Rate	

Total estimated subsidy claimed at reduced rates

Enter the total of (cell 026×0.60) + (cell 032×0.25) + (cell 033×0.40). (The PDF form will calculate this figure).

Cell 038	
Total Subsidy	

Total estimated subsidy

Enter the total of cells 036 + 037 + 057. (The PDF form will calculate this figure).

Cell 039	
Total Subsidy	

Total estimated modified scheme subsidy

Enter the figure from cell 063. (The PDF form will populate this cell).

Cell 040
Total Subsidy

Total estimated rent allowance subsidy claimed

Enter the total of cells 038 + 039. This amount is entered in cell 004 on page 1. (The PDF form will calculate this figure and populate cell 004).

Cells 041- 048 Spare

Local authority error and administrative delay subsidy

Total estimated expenditure attracting full subsidy

Enter the total of (cells 017 + 036). (The PDF form will calculate this figure).

Cell 050

Cell 049

Lower threshold

Enter 0.48% of the figure in cell 049. (The PDF form will calculate this figure).

Cell 051

Higher threshold

Enter 0.54% of the figure in cell 049. (The PDF form will calculate this figure).

HB MPF714B Page 4

Cell 052

Total estimated local authority error overpayments

Enter the total of (cells 016 + 035). (The PDF form will calculate this figure).

Cell 053

Rate 100%

Total estimated local authority error and administrative delay subsidy (100%)

Enter the total local authority error and administrative delay from cell 052 if cell 052 is less than or equal to cell 050. If total local authority error and administrative delay in cell 052 is higher than cell 050, enter 0.

Cell 054

Rate 40%

Total estimated local authority error and administrative delay subsidy (40%)

Enter the total local authority error and administrative delay from cell 052 if cell 052 is more than cell 050 but less than or equal to cell 051. If total local authority error and administrative delay in cell 052 is higher than cell 051, enter 0.

Cell 055

Total Subsidy

Total estimated local authority error and administrative delay subsidy

Enter the total of (cell 053 + (cell 054 x 0.40)). (The PDF form will calculate this figure).

Local authority error and administrative delay subsidy apportionments

Cell 056

Total Subsidy

Rent rebates

Enter the total of cell 055 x (cell 016 divided by cell 052). This amount is added into the total in cell 019. (The PDF form will calculate this figure).

Cell 057

Total Subsidy

Rent allowances

Enter the total of cell $055 \, x$ (cell $035 \, \text{divided}$ by cell 052). This amount is added into the total in cell 038. (The PDF form will calculate this figure).

Cell 058 - Spare

Modified schemes subsidy

Cell 059

Enter the total of (cells 019 + 038). (The PDF form will calculate this figure).

Cell 060

Enter the total of (cell 059 x 0.2%). (The PDF form will calculate this figure).

Cell 061

Total estimated expenditure

Enter the total estimated expenditure due to the voluntary disregarding of War Disablement Pensions or War Widows Pensions.

Cell 062

Enter the total of (cell 061 x 75%). (The PDF form will calculate this figure).

Cell 063

Total subsidy

Total Subsidy

Enter the lower of cells 060 and 062. This amount is transferred to cell 039. (The PDF form will calculate this figure).