
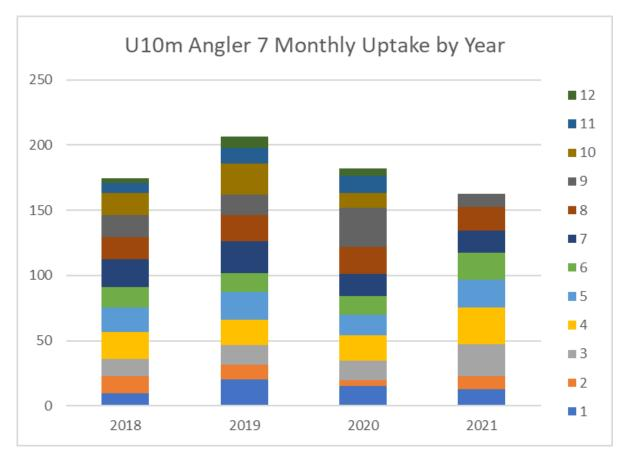


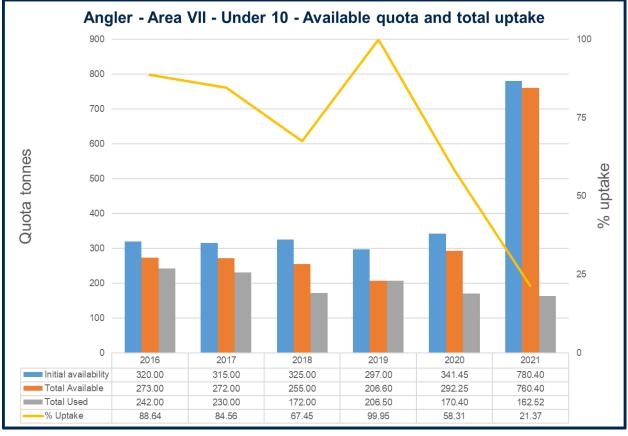
**SW Quota Presentation** 

Katie James Dr Sarah Allison Edward Baker



### Angler 7 - Under 10s



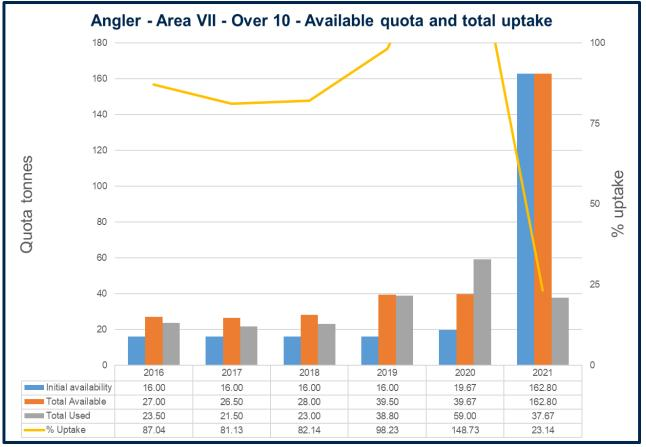


Current catch limit – 8t Uptake to date – 152.52t 2021 current availability – 760.4t

70 vessels caught in September max approx. is around 1t August landings total – 19.61t

### Angler 7 - Over 10s

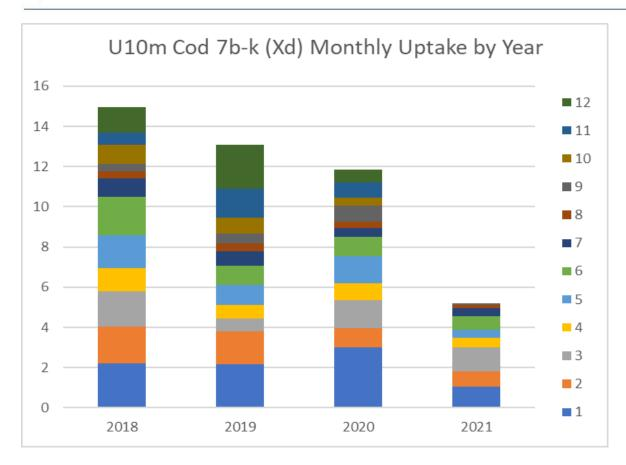




2021 availability – 162.7t Current Catch limit – 8t Uptake to date – 37.67t

Max landing August – 4.2t Sept – 1 main vessel around 4t All other landings small (4 other vessels caught so far in Sept)

### Cod 7 b-k Ex d - Under 10s

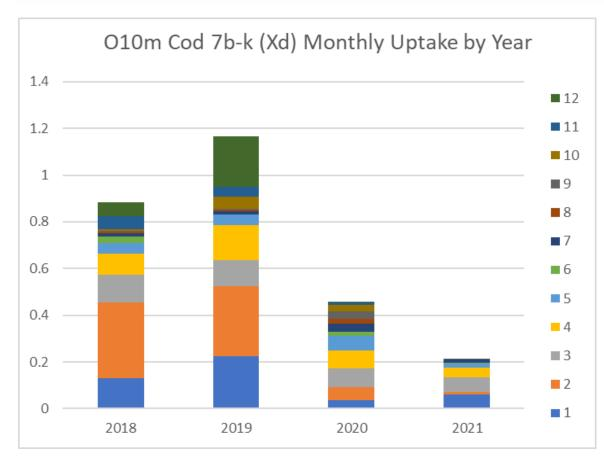




By Catch only – 200kg per month Uptake to date – 5.20t 2021 Availability – 13.10t

2 vessels at max by catch allowance in Sept so far 20 vessels have caught so far in September

### Cod 7 b-k ex d - Over 10s

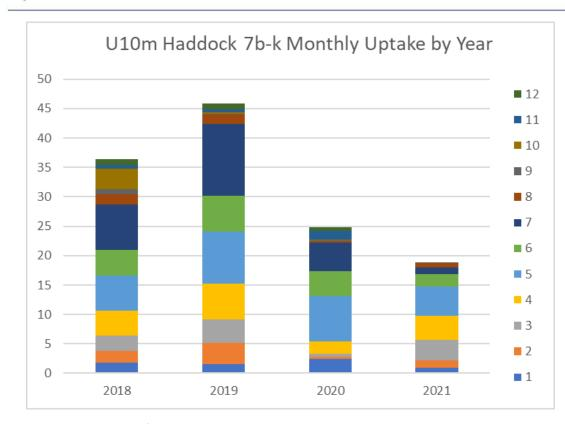




By Catch Only – 200kg per month. 2021 availability – 0.7t

Current uptake – 0.21t 1 vessel caught it August and same so far this month

### Haddock 7 b-k - Under 10s



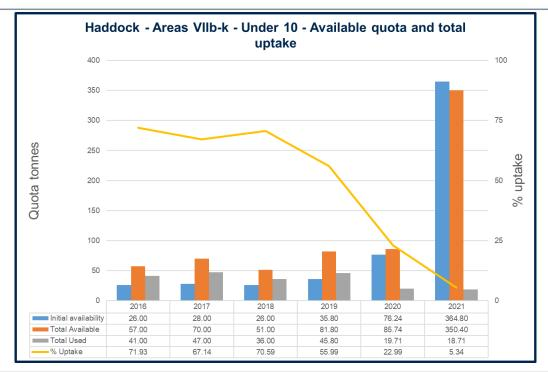
Current uptake – 18.71t

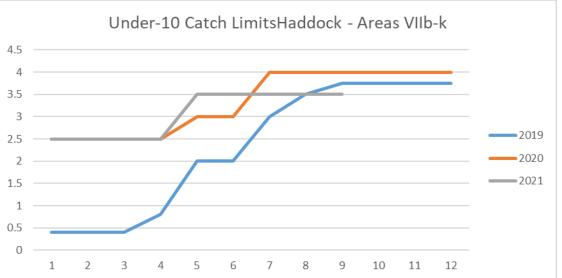
Catch Limit – 3.5t

Max landed in June to date 0.4t

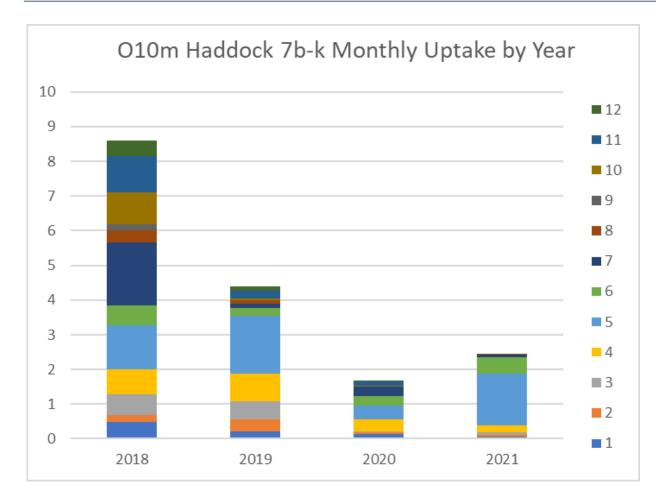
2021 Availability – 350.4t

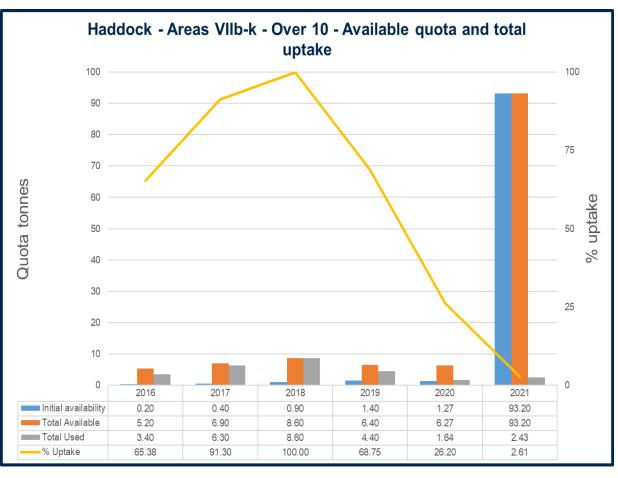
4 vessels caught so far in Sept small amounts





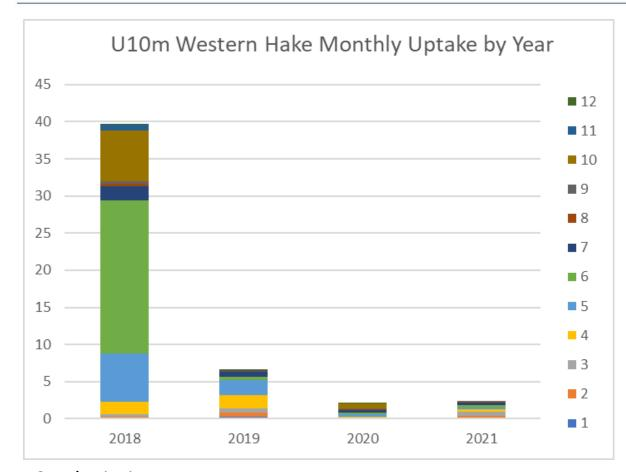
### Haddock 7 b-k - Over 10s

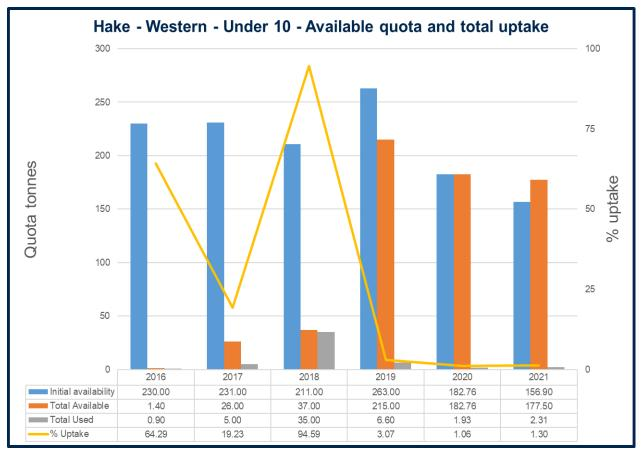




Catch limit – 1.75t Current uptake – 2.43t 2021 availability: 93.2t

### Western Hake - Under 10s

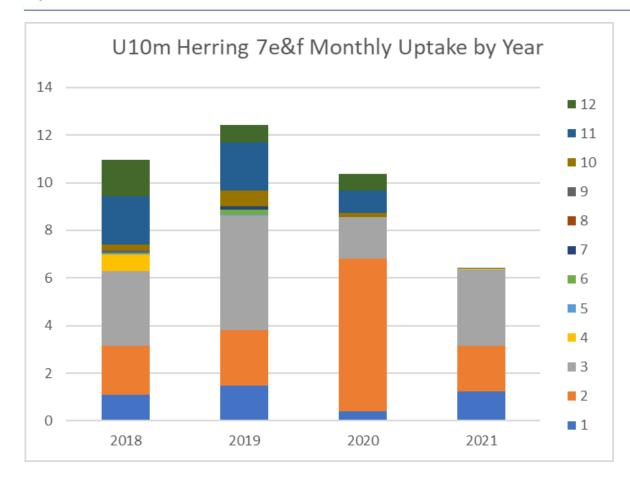


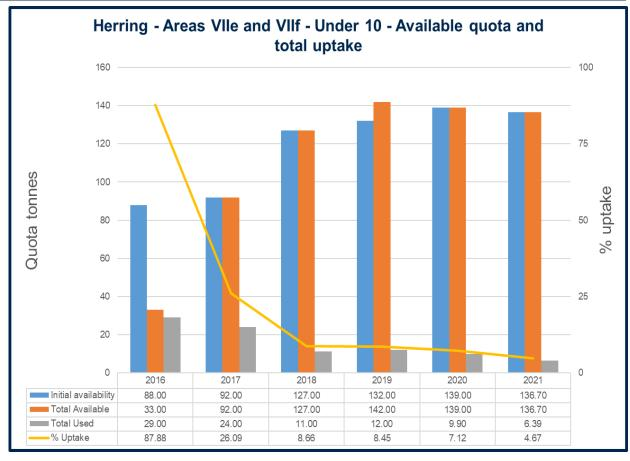


Catch Limit – 15t Current uptake – 2.31t 2021 Availability – 177.5t

2021 Max landing to date is in march 0.11t 3 vessels caught so far this month all small amounts

# Herring 7e-f - Under 10s



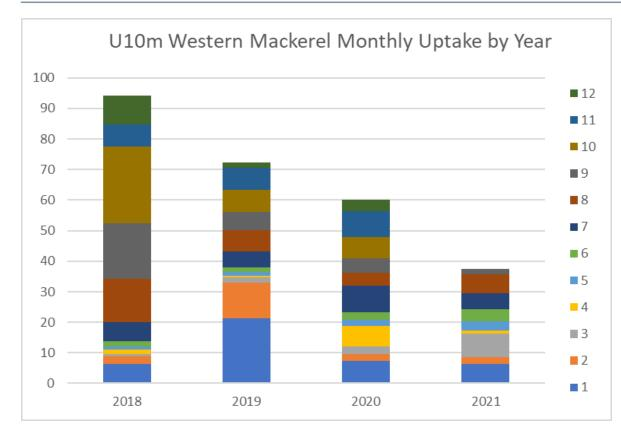


Catch limit – 10t Current uptake – 6.38t 2021 Availability – 136.7t

...ambitious for our seas and coasts

No vessels really catching in the last 3 months Highest landed month is February at 0.64t

### Western Mackerel - Under 10s



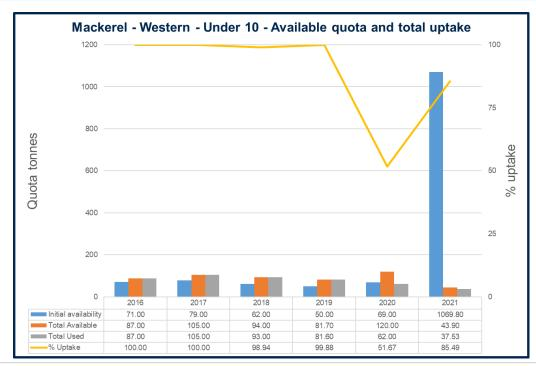
Catch limit 10t.

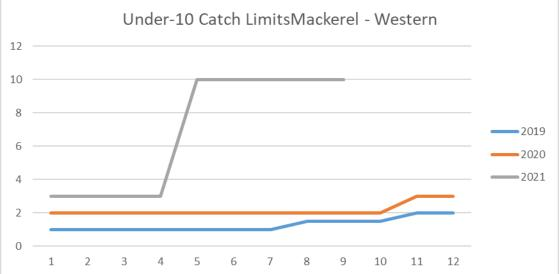
Max landing 2t January

Uptake: 37.53t

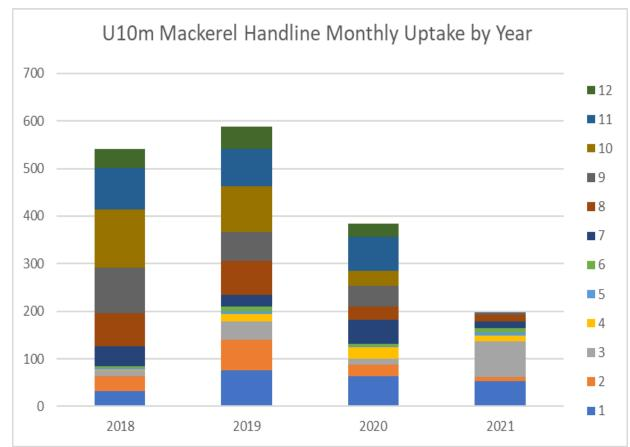
2021 Availability – 43.9t

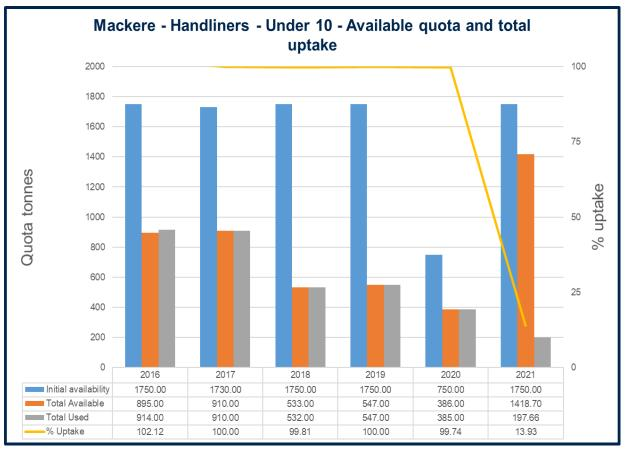
6.34t landed in August 0.94t - highest landing for one vessel in August





### Handline Mackerel





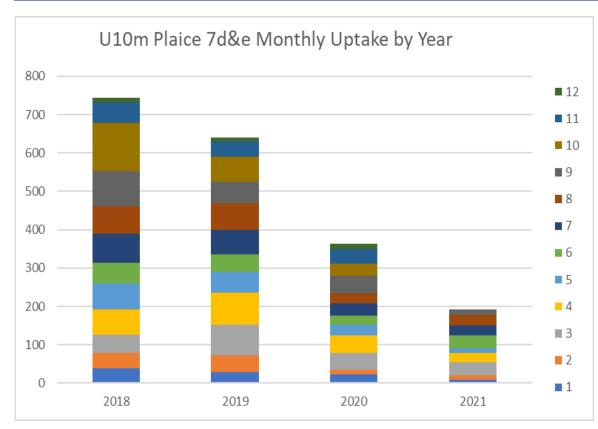
2021 Availability: 1418.7t Current uptake – 197.66t

...ambitious for our seas and coasts

Have been trading out since last RFG meeting 1200t left approx.

More trades being looked at for 2022 stocks going forward

#### Plaice 7 d-e - Under 10s



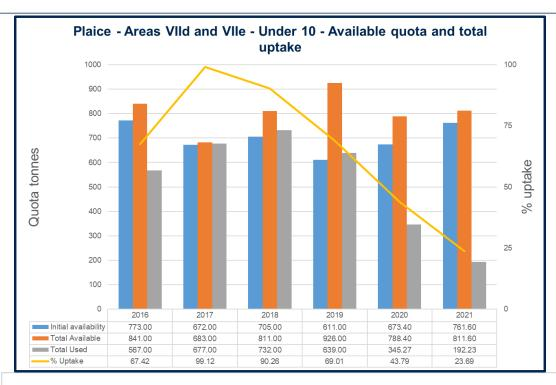
Catch limit – 12t

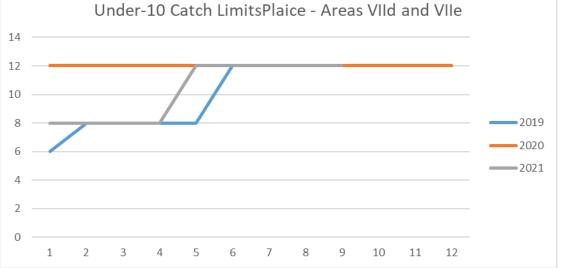
Current uptake – 192.23t

2021 availability – 811.6t

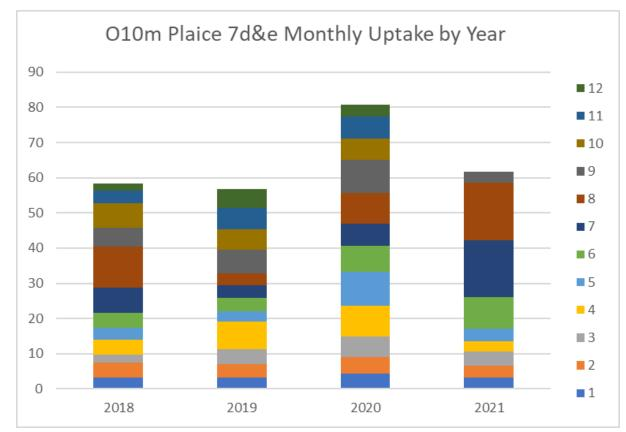
Total caught in August 2021 – 28.06t

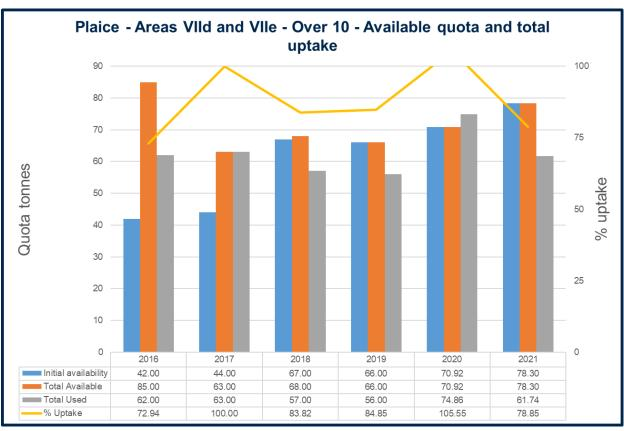
4 vessels at 0.5t+ for September so far





### Plaice 7 d-e – Over 10s





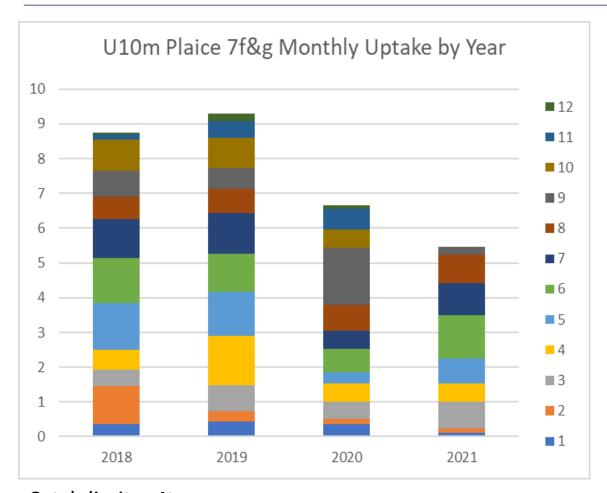
Catch limit – 9t Current uptake – 61.74t 2021 Availability – 78.3t

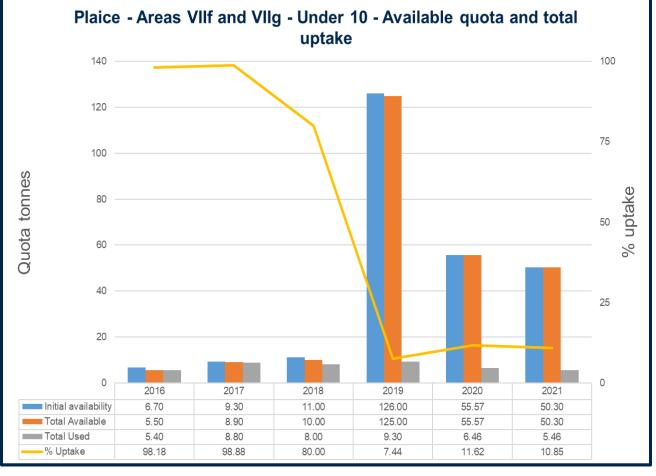
...ambitious for our seas and coasts

1 vessel at 2.28t for September so far

Another 8 vessels caught small amounts so far in September 7t & 9t landed by one vessel in July & August – is this the peak months? Should next year catch limits be higher for these 2 months if possible?

# Plaice 7 f-g - Under 10s



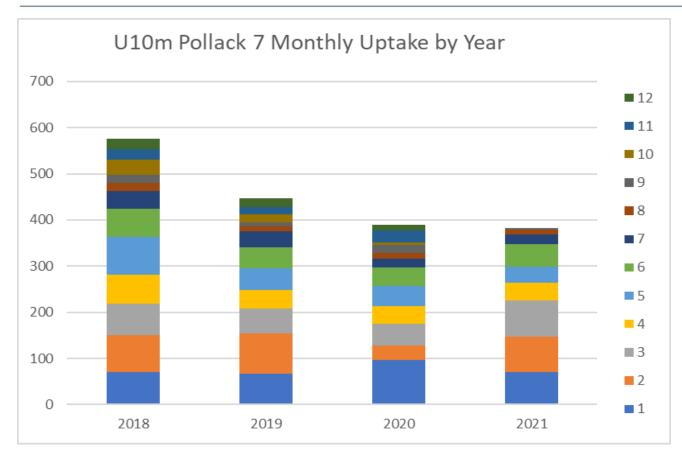


Catch limit – 4t Current uptake – 5.46t 2021 Availability – 50.3t

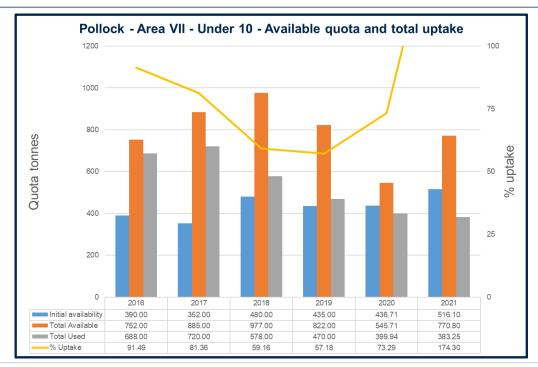
...ambitious for our seas and coasts

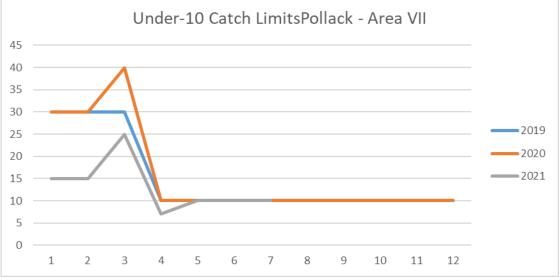
Max landing for a month – 0.26t so far this year in July 8 vessels caught so far in September small amounts

#### Pollack 7 - Under 10s

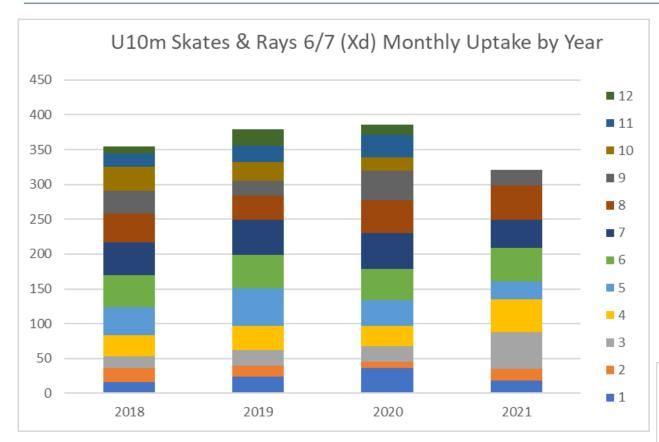


Catch Limit – 10t Current Uptake – 383.25t 2021 Availability – 770.8t Landed in June – 48.75t Landed in July – 21.16t Landed in August – 10.45t 16 vessels in Sept at 0.5t-1t+

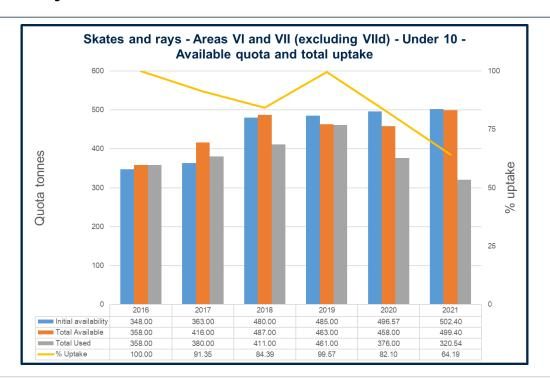


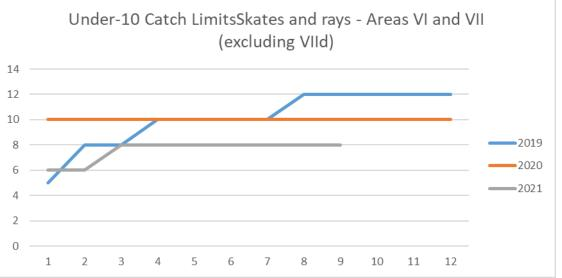


# Under-10m Skates and Rays Area 6/7 ex.d



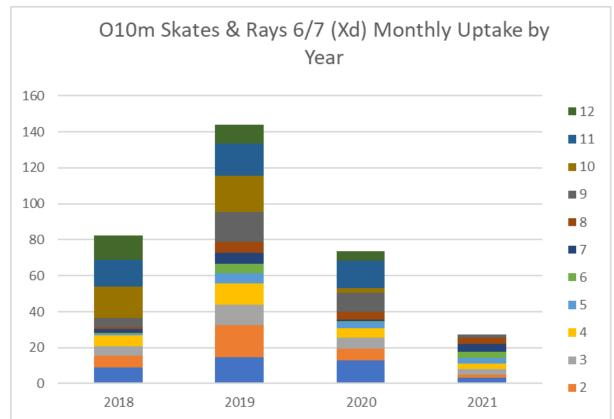
Catch limit – 8t Current uptake – 320.54t 2021 availability – 499.4t August Total Landed – 49.5t August Max landed – 5.12t September so far - 7 vessels at 1-3t

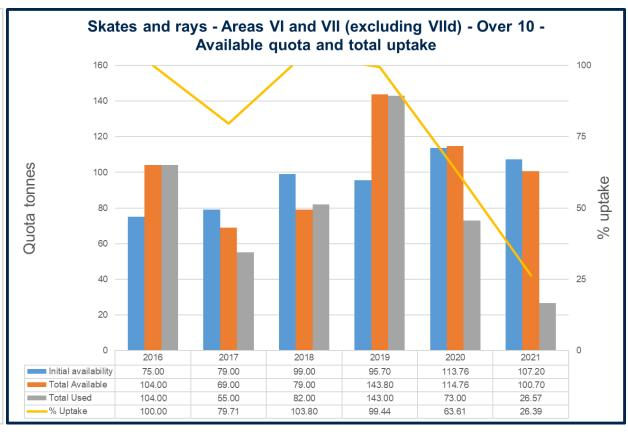






## Over-10m Skates and Rays Area 6/7 ex.d

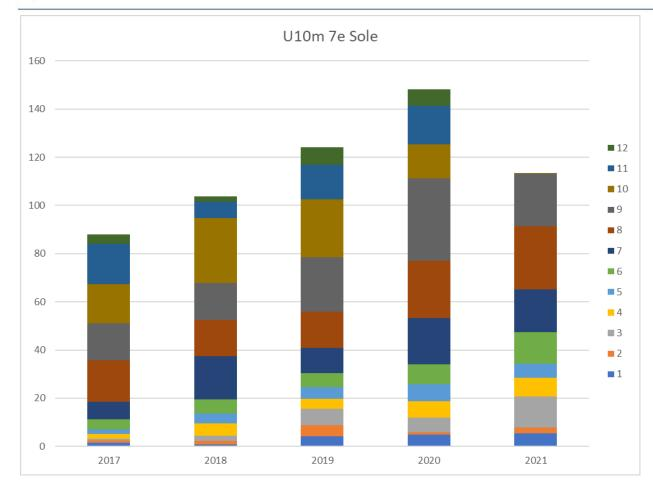




Catch limit 10t Current uptake – 26.6t 2021 Availability – 100.7t

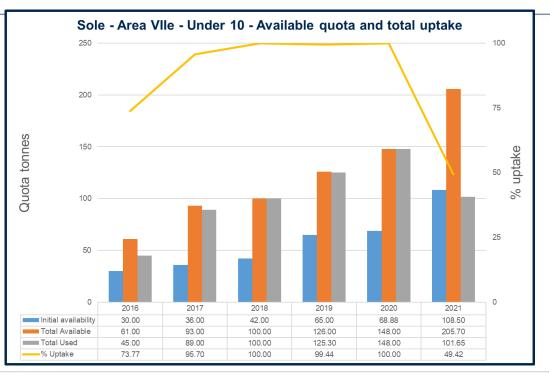
Max landing in March at 2.12t August total landed – 3.87t 7 vessels caught so far in September max at 1.1t

### Under-10m Sole 7e



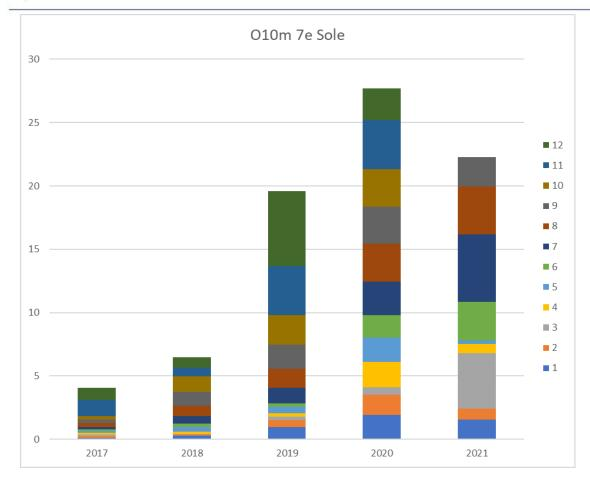
Current catch limit – 2.5t Current uptake – 101.65t 2021 Availability – 205.7t

8 vessels caught 1-2.5t in August 26.21t total landed in August





### Over-10m Sole 7e

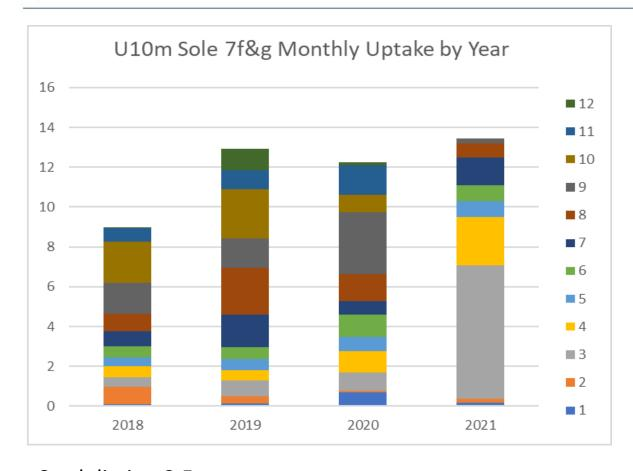




Catch limit – 1.7t 2021 Availability – 50.8t Current uptake – 20.49t

July landings total – 5.29t August landings total – 3.28t 5 vessels caught in September so far max landing at 1.03t

# Under-10m Sole 7 f-g

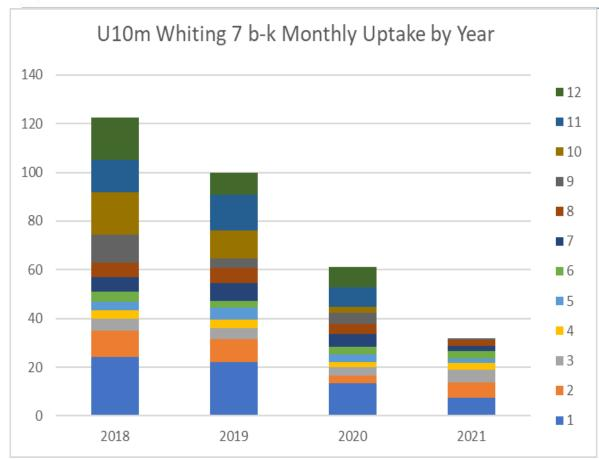


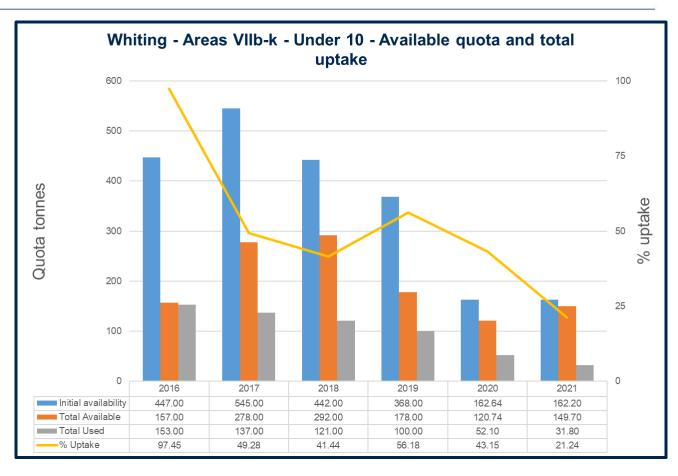
Catch limit – 2.5t 2021 Availability – 20t Current uptake – 13.43t

7 vessels caught small amounts in September so far July total landings – 1.39t August total landings - 0.71t



## Under-10m Whiting 7 b-k



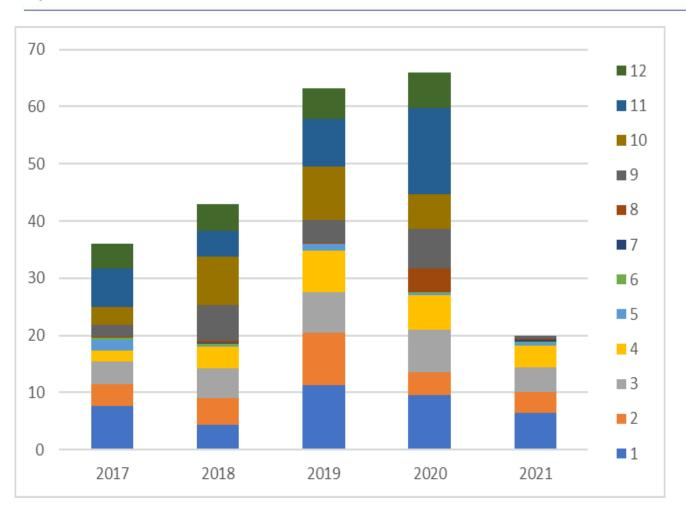


Catch limit – 3t Current uptake – 31.80t 2021 Availability – 149.7t

...ambitious for our seas and coasts

Max landing 1.77t in Feb
August total landings – 2.31
September so far 12 vessels at 100kg+ - top at 260kg

# Undulate Ray 7 d-e

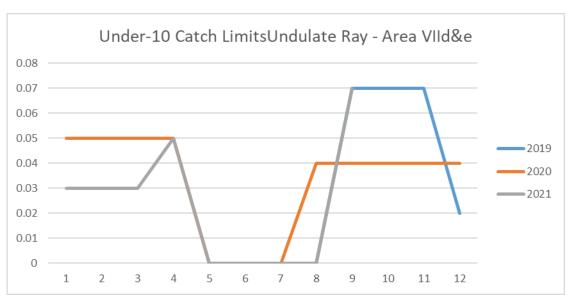


UK allocation – 64t (increased from 56t following EU negotiations)

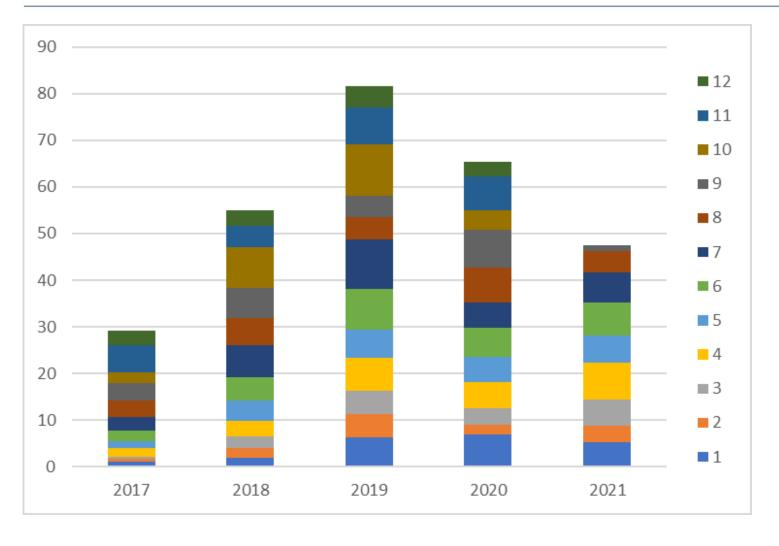
#### Year so far:

- Per trip by-catch of 70kg
- Closed from 1<sup>st</sup> May to 31<sup>st</sup> August
- Catch limit from September onwards now = 70kg

Current uptake – 21t



# Small Eyed Ray 7 f-g



UK allocation 2021 – 72.75t Following International trades

(initial allocation 2021 – 54t)

Current uptake – 52t

Catch limit increased from September to 2t per month.



## **Useful Links**

**Uptake Statistics** 

https://www.gov.uk/government/statistical-data-sets/quota-use-statistics

#### **Catch limits**

Under-10m <a href="https://www.gov.uk/government/publications/current-catch-limits-10-metres-and-under-pool">https://www.gov.uk/government/publications/current-catch-limits-10-metres-and-under-pool</a>

Over-10m <a href="https://www.gov.uk/government/publications/current-catch-limits-over-10-metre-non-sector-pool">https://www.gov.uk/government/publications/current-catch-limits-over-10-metre-non-sector-pool</a>

### **Trading**

https://www.gov.uk/government/publications/fishing-quota-trading-andswaps

Catch limit consultation (front page of MMO website during last 7-10 days of each month)

https://www.gov.uk/government/organisations/marine-management-organisation

