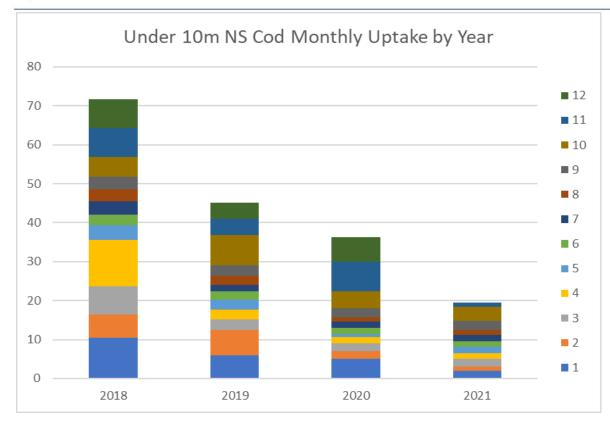
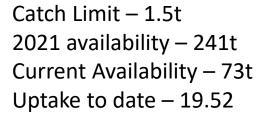


IVc Quota Presentation

Dr Sarah Allison Katie James Edward Baker

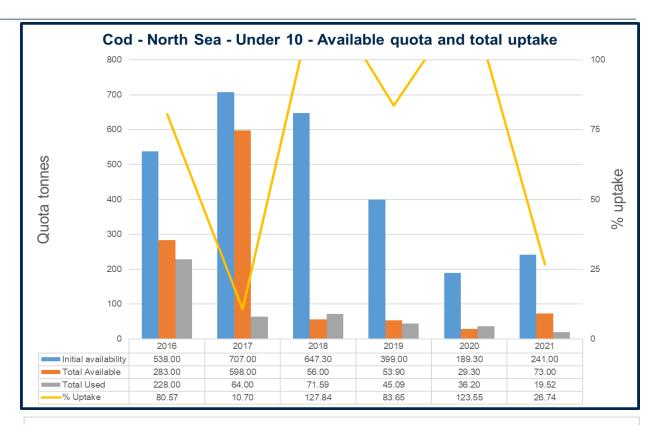
Under 10m NS Cod

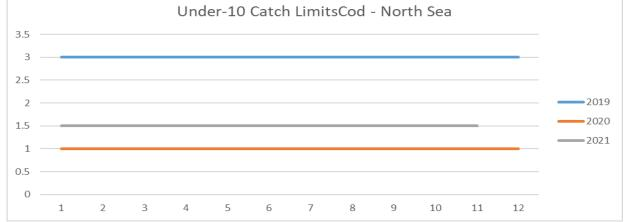




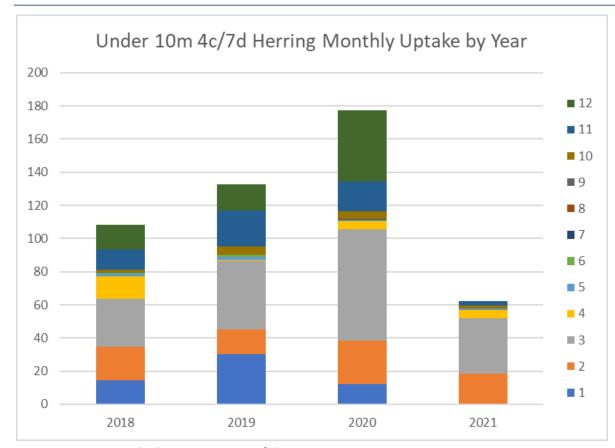
53 fishers in Nov so far 1.14t - landed so far in Nov

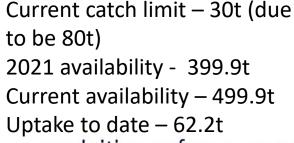
O10 allocation at 6.2t Uptake at – 3.6t





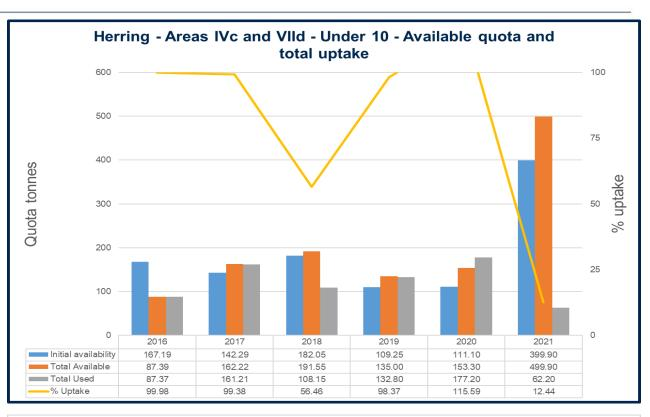
Under 10m 4c/7d Herring

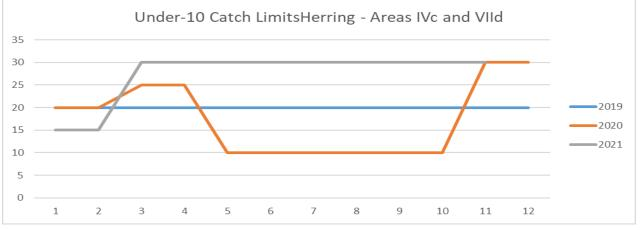




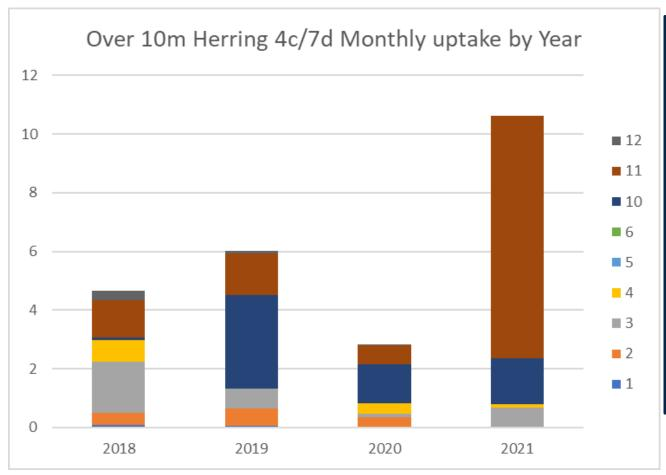
Total Landed Oct – 1.79t So far in Nov – 2.85t Max Landing Oct – 1.3t

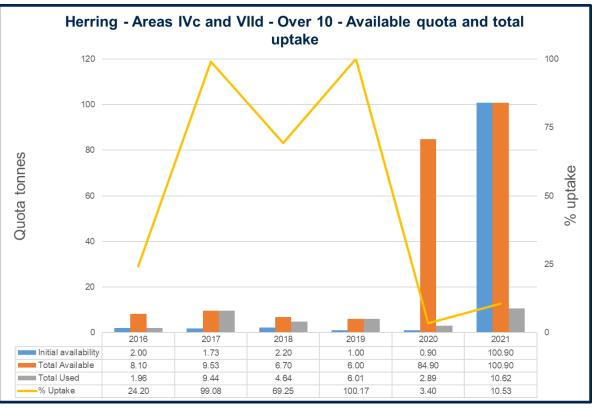






Over 10m 4c/7d Herring

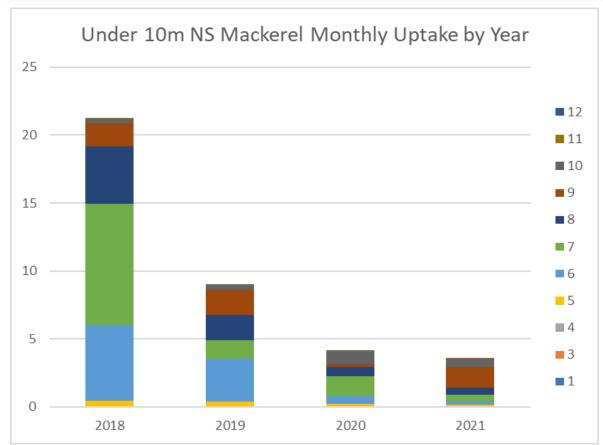


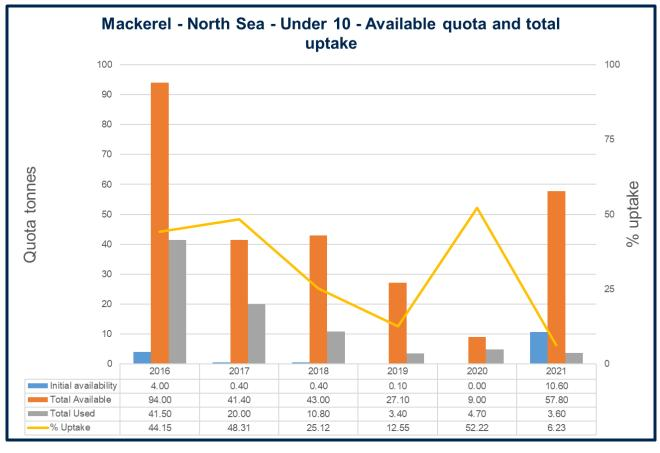


Current catch limit – 60t 2021 availability - 100.9t Uptake to date – 10.62t



Under 10m NS Mackerel





Current catch limit – 10t Current Availability – 68.4t Uptake to date – 3.6t

...ambitious for our seas and coasts

Initial allocation of 10t (this is the first time we have had an initial allocation since 2016).

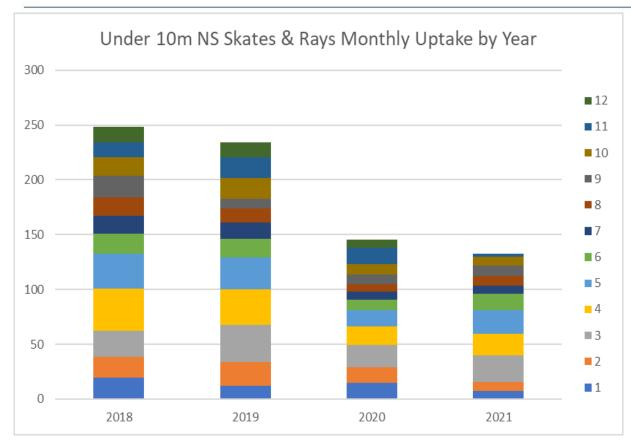
Trades of around 50t in to increase CL.

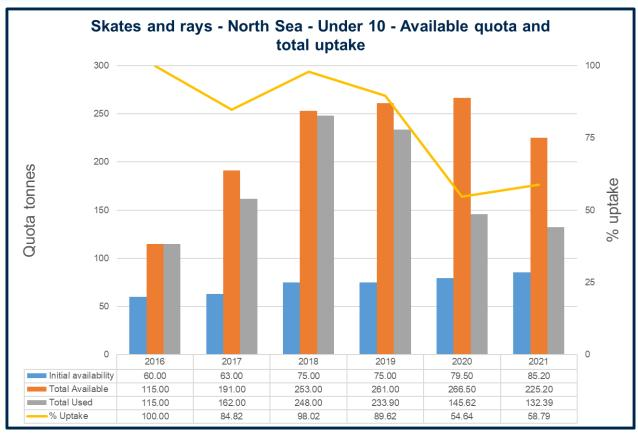
Not the uptake any info on this? Worth trading in next year?

Catch limit 10t (since June)



Under 10m NS Skates & Rays





Current catch limit – 3t

Current 2021 availability – 251.6t Uptake to date – 132.39 Total landed in Oct – 7.9t

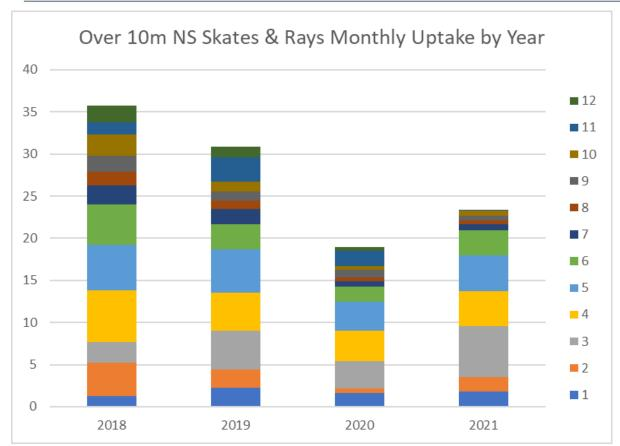
By 65 fishers – top landing 1.6t

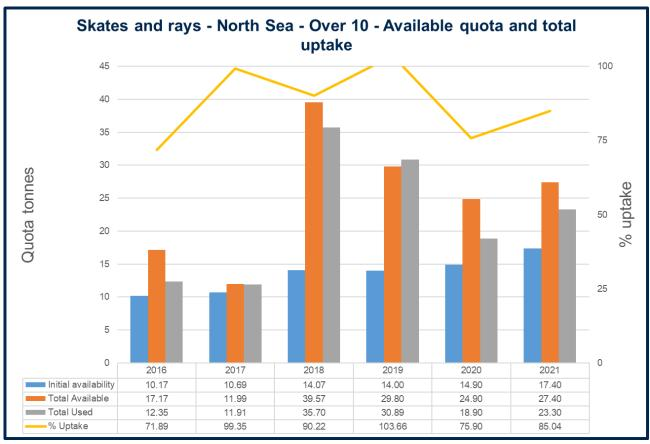
31 fishers in Nov so far landed total of 2.5t

Top landing 0.8t



Over 10m NS Skates & Rays



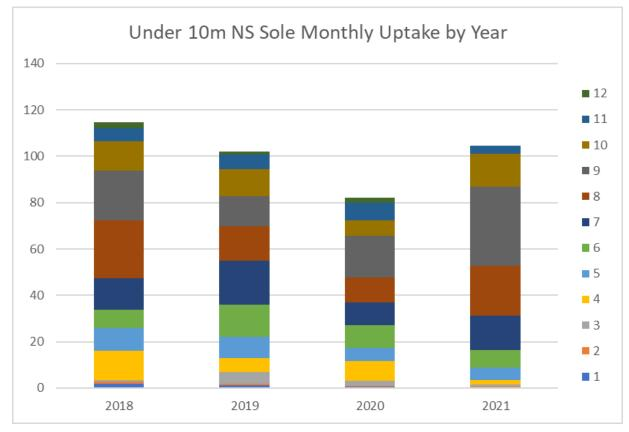


Current catch limit – 3t

Current 2021 availability – 27.4t Uptake to date – 23.4t

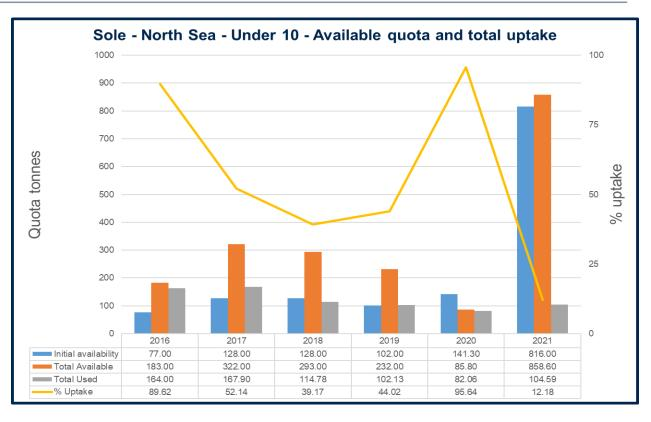
Total landed in Oct – 0.6t 5 fishers in Oct – 2 so far in Nov (0.05t)

Under 10m NS Sole



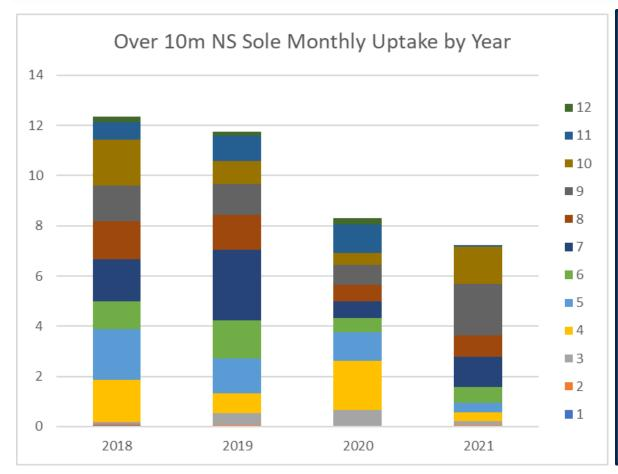
Current catch limit – 8t

2021 availability – 816t Current Availability - 858.6t Uptake to date – 104.59t



Highest landing in Oct – 1.57t Total landed in Oct – 14.1t (86 fishers) Nov so far – 3.66t (52 fishers)

Over 10m NS Sole





Current catch limit – 6t

2021 availability – 240t. Uptake to date – 7.23t

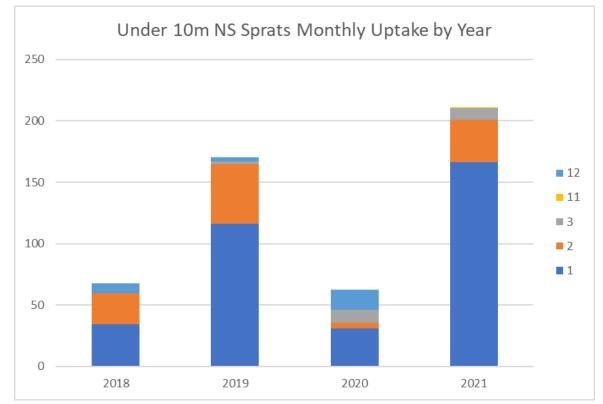
...ambitious for our seas and coasts

Total landed in Oct – 1.48t (6 fishers)

Top landing in Oct – 1t

Nov so far 0.05t

Under 10m NS Sprats



Current catch limit – 60t weekly

O10m allocation 44.8t - none caught since 2016. (0.03t)

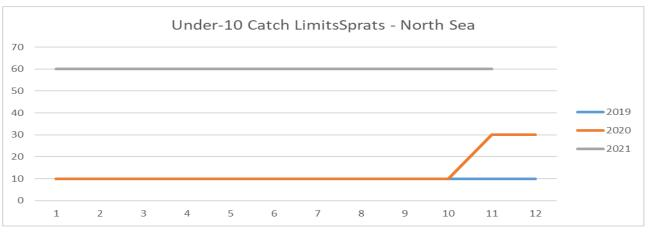
...ambitious for our seas and coasts

Current availability – 1335t Uptake to date (July – Nov) – 0.02t

Stock runs July – July so season has only started Envisaging the bulk of the uptake will be Dec – Jan

We have made a huge effort to swap in as much NS sprat stock as possible to maximise fishing opportunities for you this year.

When would you like the catch limits to go up? What weekly catch limit would you like to see?





Please remember you can get in touch with us regarding catch limits at:

inshorequotamanager@marinemanagement.org.uk





Useful Links

Uptake Statistics

https://www.gov.uk/government/statistical-data-sets/quota-use-statistics

Catch limits

Under-10m https://www.gov.uk/government/publications/current-catch-limits-10-metres-and-under-pool

Over-10m https://www.gov.uk/government/publications/current-catch-limits-over-10-metre-non-sector-pool

Trading

https://www.gov.uk/government/publications/fishing-quota-trading-andswaps

Catch limit consultation (front page of MMO website during last 7-10 days of each month)

https://www.gov.uk/government/organisations/marine-management-organisation

