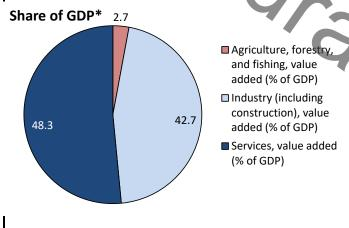
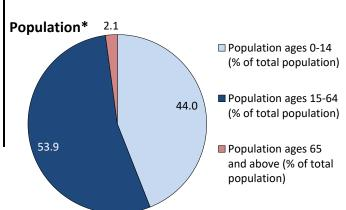
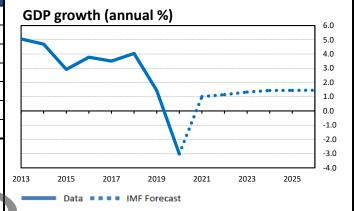
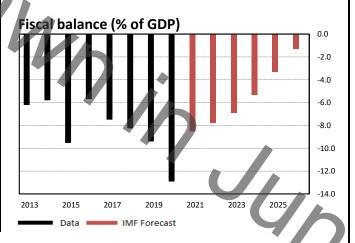
Economic Overview						
Nominal GDP (\$US bn)	19.3					
Real annual GDP Growth (%)	-3.0					
GDP per capita (\$US)	1,023.2					
Annual inflation rate (%)	15.7					
Unemployment rate (%)	-					
Fiscal balance (% of GDP)	-12.9					
Current account balance (% of GDP)	10.4					

Due to the method of estimating value added, pie chart may not add up to 100%



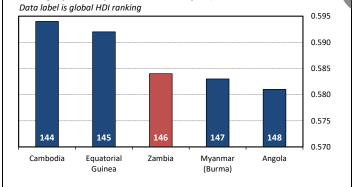


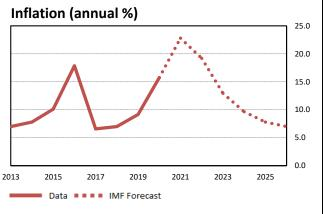


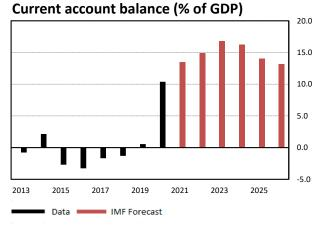


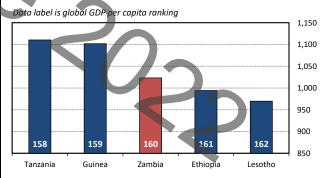


(1= highly developed, 0= undeveloped)









GDP per capita (\$US)

Factsheet updated October 2021. Next update April 2022. Zambia Most data refers to 2020 (*indicates the most recent available) (all forecast from Oct 2021 IMF data									
Macroeconomy		Population			Trade & Investment † for latest statistics, see DIT factsheets https://www.gov.uk/government/collections/trade-and-investment-factsheets				
Real annual GDP growth (%)	-3.0	Population (millions)			18.88	Current account balance (% of GDP)		10.4	
GDP at Purchasing Power Parity (\$U\$ bn)	63.4	Population growth rate (% change)			3.040	Current account	2.0		
GDP at Purchasing Power Parity per capita (\$)	3,358.0	Urban population (%)			44.6	Total exports of g	8.3		
GDP at PPP as a share of world (%)	0.0	Development				Total imports of g	6.0		
Government Finance		Human Capital Index score for 2020 (min 0, max 1)			0.40	Exports of goods	3		
General government net debt (% of GDP)	126.7	Human Development Index (min 0, max 1)*			0.58	Imports of goods	80		
General government gross debt (% of GDP)	128.7	Life expectancy at birth (years)*			63.9	Exports of service	56		
Fiscal balance (% of GDP)	-12.9	Literacy rates (%)*			86.7	Imports of service	26		
General government revenue (% of GDP)	19.0	Income inequality (equality 0, inequality 100)*			57.1	Exports + imports	74.1		
General government expenditure (% of GDP)	31.9	Internet users (% population)*			19.0	Inward direct inv	0.75		
Current health expenditure (% of GDP)*	4.9	Net aid received per capita (\$US)*			54.7	Inward direct inv	19.1		
Public education expenditure (% of GDP)*	4.6	Infant mortality (per 1,000 live births)			42.4				
Military expenditure (% of GDP)*	1.2	Fertility Rate*			4.56	CO ₂ emissions per capita (tonnes)*		0.4	
Foreign Exchange reserves (\$US bn)*	1.2	Personal remittances, received (% of GDP)			0.70	Pump price for petrol (\$US per litre)*		1.40	
Energy		Net ODA received (% of GNI)			4.26	Energy use per ca	-		
Oil production (thousand barrels per day)	-	Poverty headcount ratio at \$1.90 per day*			58.70	Food imports (%	8.7		
Gas production (bn cubic metres per year)	-	Poverty headcount ratio at \$3.20 per day*			75.40	Forest area (% of	60.3		
Net energy imports (% of energy use)*	-	A			Agricultural land	32.1			
Forecast and comparison with other countries/territories									
		Value		Gl	obal Ranking (1-1	85)	Comparator countries/terri	tories in 2020	
Indicator	2020	2021 forecast	2026 forecast	2020	2021 forecast	2026 forecast	comparator countries/term	101103 111 2020	
Population (million)	18.9	19.5	22.5	63	61	58	Below Romania, Above Kazakhstan	UK rank is 21	
Nominal GDP (\$US bn)	19.3	21.7	26.5	111	108	109	Below Bosnia and Herzegovina, Above Libya	UK rank is 5	
GDP/capita (\$US)	1,023	1,115	1,243	160	159	160	Below Lower middle income Economy Average (\$2555.38)	UK rank is 22	
Real annual GDP growth (%)	-3.0	1.0	1.5	78	163	165	Below Lower Middle Income Economy Average (-2.9%)	UK rank is 161	
General government gross debt (% of GDP)	128.7	101.0	102.9			orld Economic Outlook Vorld Energy, UNCTAD			
Fiscal balance (% of GDP)	-12.9	-8.5	-1.3	balance of Fayments and on international number bevelopment indicators.					
Annual inflation rate (%)	15.7	22.8	7.0	Factsheets for 185 countries and a detailed sources page can be found on the Economics Unit SharePoint (FCDO users only): Foreign, Commonwealth & Development Office					
Unemployment rate (%)	-	-	-	https://www.gov.uk/government/collections/fco-economic-factsheets					
Compiled by the FCDO Economics and Evaluation Directorate using data from external sources. Contact Sophie. Appleyard@fco.gov.uk for more information about this factsheet.									