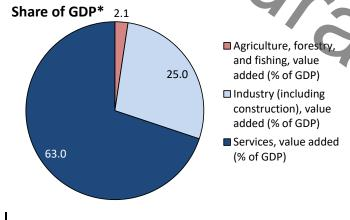
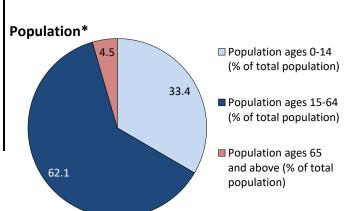
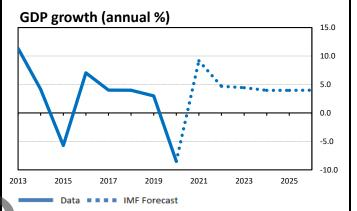
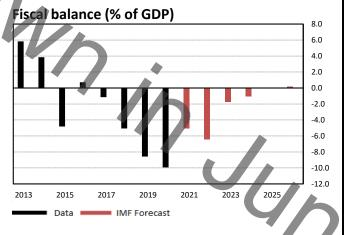
Economic Overview						
Nominal GDP (\$US bn)	15.1					
Real annual GDP Growth (%)	-8.5					
GDP per capita (\$U\$)	6,420.2					
Annual inflation rate (%)	1.9					
Unemployment rate (%)	-					
Fiscal balance (% of GDP)	-9.9					
Current account balance (% of GDP	-10.6					
Annual inflation rate (%) Unemployment rate (%) Fiscal balance (% of GDP)	1.9 - -9.9					

Due to the method of estimating value added, pie chart may not add up to 100%



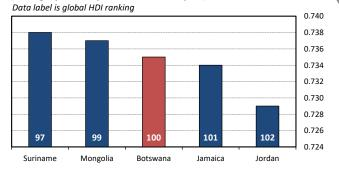


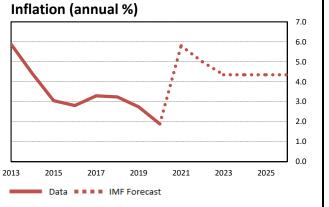


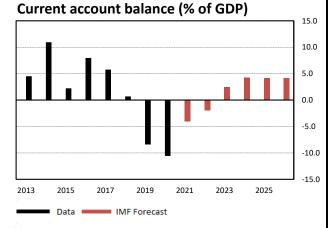


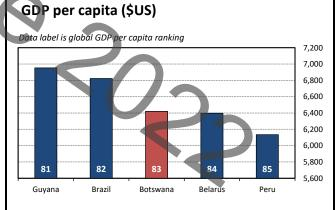


(1= highly developed, 0= undeveloped)









Factsheet updated October 2021. Next update April 2022. Botswana Most data refers to 2020 (*indicates								tes the most recent available) (all forecasts from Oct 2021 IMF data)	
Macroeconomy		Population				Trade & Investment † for latest statistics, see DIT factsheets https://www.gov.uk/government/collections/trade-and-investment-factsheets			
Real annual GDP growth (%)	-8.5	Population (millions)			2.35	Current account balance (% of GDP)		-10.6	
GDP at Purchasing Power Parity (\$U\$ bn)	36.4	Population growth rate (% change)			2.089	Current account l	-1.6		
GDP at Purchasing Power Parity per capita (\$)	15,492.5	Urban population (%)			70.9	Total exports of g	4.7		
GDP at PPP as a share of world (%)	0.0	Development				Total imports of g	7.3		
Government Finance		Human Capital Index score for 2020 (min 0, max 1)			0.41	Exports of goods	-		
General government net debt (% of GDP)	15.5	Human Development Index (min 0, max 1)*			0.74	Imports of goods	34		
General government gross debt (% of GDP)	19.5	Life expectancy at birth (years)*			69.6	Exports of services to UK (£m)†		5	
Fiscal balance (% of GDP)	-9.9	Literacy rates (%)*			-	Imports of service	447		
General government revenue (% of GDP)	27.0	Income inequality (equality 0, inequality 100)*			53.3	Exports + imports	79.6		
General government expenditure (% of GDP)	37.0	Internet users (% population)*			61.0	Inward direct investment flow (\$US bn)*		0.26	
Current health expenditure (% of GDP)*	5.8	Net aid received per capita (\$US)*			29.9	Inward direct investment stocks (\$US bn)*		5.0	
Public education expenditure (% of GDP)*	-	Infant mortality (per 1,000 live births)			32.3				
Military expenditure (% of GDP)*	3.5	Fertility Rate*			2.84	CO ₂ emissions per capita (tonnes)*		3.6	
Foreign Exchange reserves (\$US bn)*	4.9	Personal remittances, received (% of GDP)			0.29	Pump price for petrol (\$US per litre)*		0.71	
Energy		Net ODA received (% of GNI)			0.41	Energy use per ca	-		
Oil production (thousand barrels per day)	-	Poverty headcount ratio at \$1.90 per day*			14.50	Food imports (%	12.7		
Gas production (bn cubic metres per year)	-	Poverty headcount ratio at \$3.20 per day*			36.50	Forest area (% of	26.9		
Net energy imports (% of energy use)*	-	46			Agricultural land	45.6			
Forecast and comparison with other countries/territories									
		Value Global Rank			obal Ranking (1-1	85)	Comparator countries/terr	itories in 2020	
Indicator	2020	2021 forecast	2026 forecast	2020	2021 forecast	2026 forecast			
Population (million)	2.3	2.4	2.7	139	137	134	Below The Gambia, Above Gabon	UK rank is 21	
Nominal GDP (\$US bn)	15.1	17.6	23.8	122	119	110	Below Gabon, Above Malta	UK rank is 5	
GDP/capita (\$US)	6,420	7,350	9,823	83	82	0.2	Below Upper middle income Economy Average (\$6867.6)	UK rank is 22	
Real annual GDP growth (%)	-8.5	9.2	4.0	152	10		Below Upper Middle Income Economy Average (3.5%)	UK rank is 161	
General government gross debt (% of GDP)	19.5	22.8	21.9	•		orld Economic Outlook Vorld Energy, UNCTAD	S W		
Fiscal balance (% of GDP)	-9.9	-5.0	0.2	balance of Fayments and on international number development indicators.					
Annual inflation rate (%)	1.9	5.8	4.4	Factsheets for 185 countries and a detailed sources page can be found on the Economics Unit SharePoint (FCDO users only): Foreign, Commonwealth & Development Office					
Unemployment rate (%)	-	-	-	https://www.gov.uk/government/collections/fco-economic-factsheets					
Compiled by the FCDO Economics and Evaluation Directorate using data from external sources. Contact Sophie. Appleyard@fco.gov.uk for more information about this factsheet.									