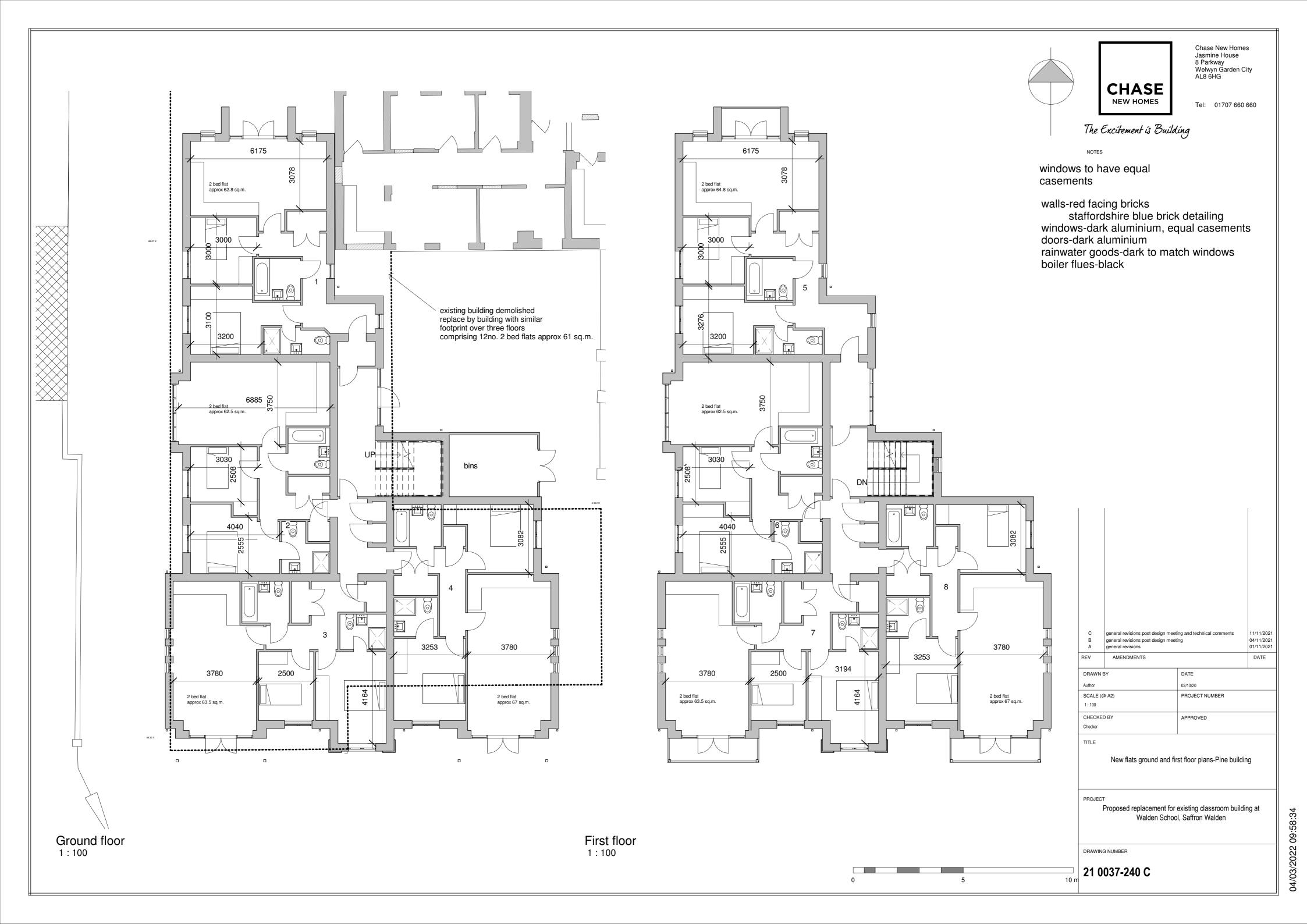
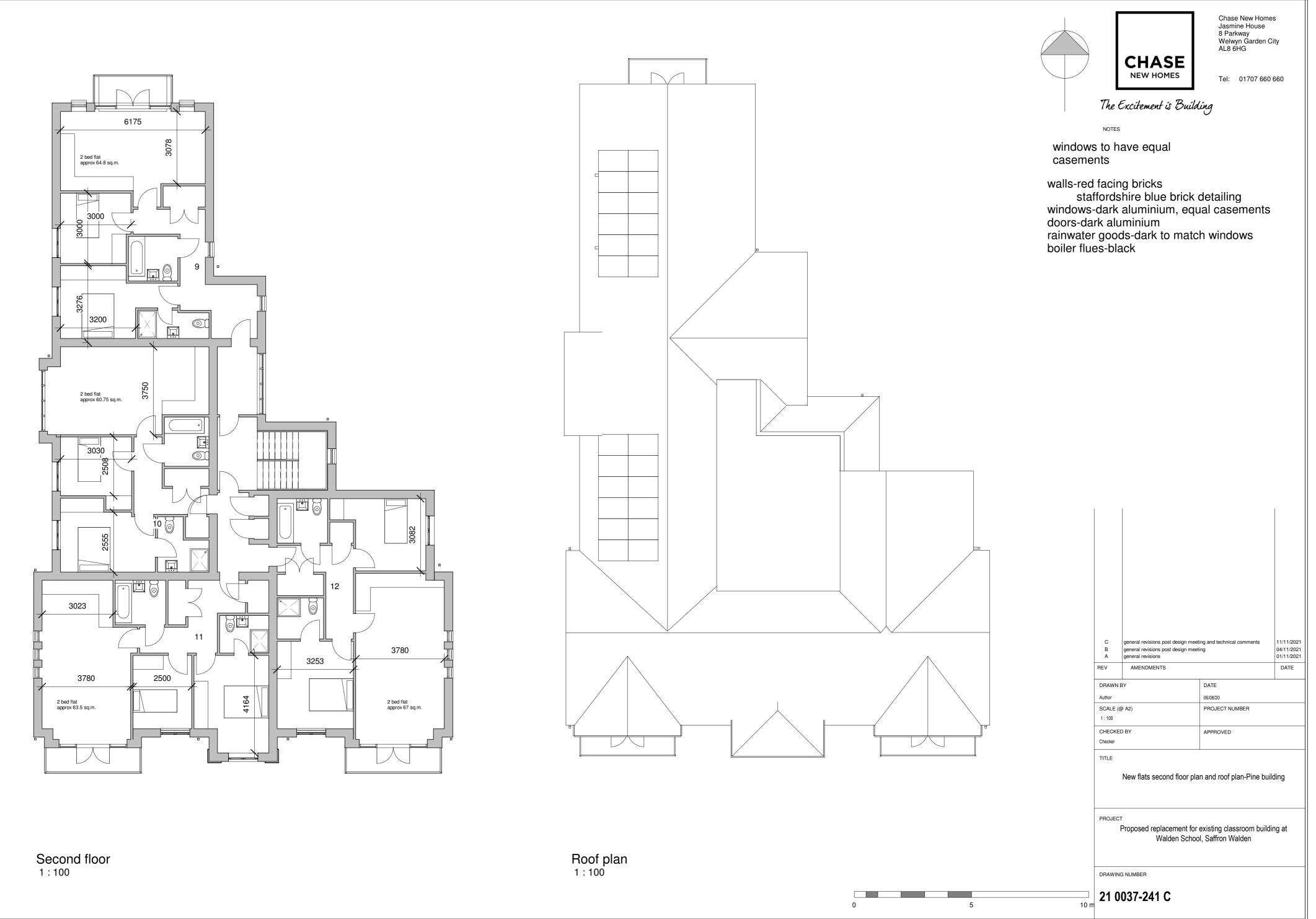
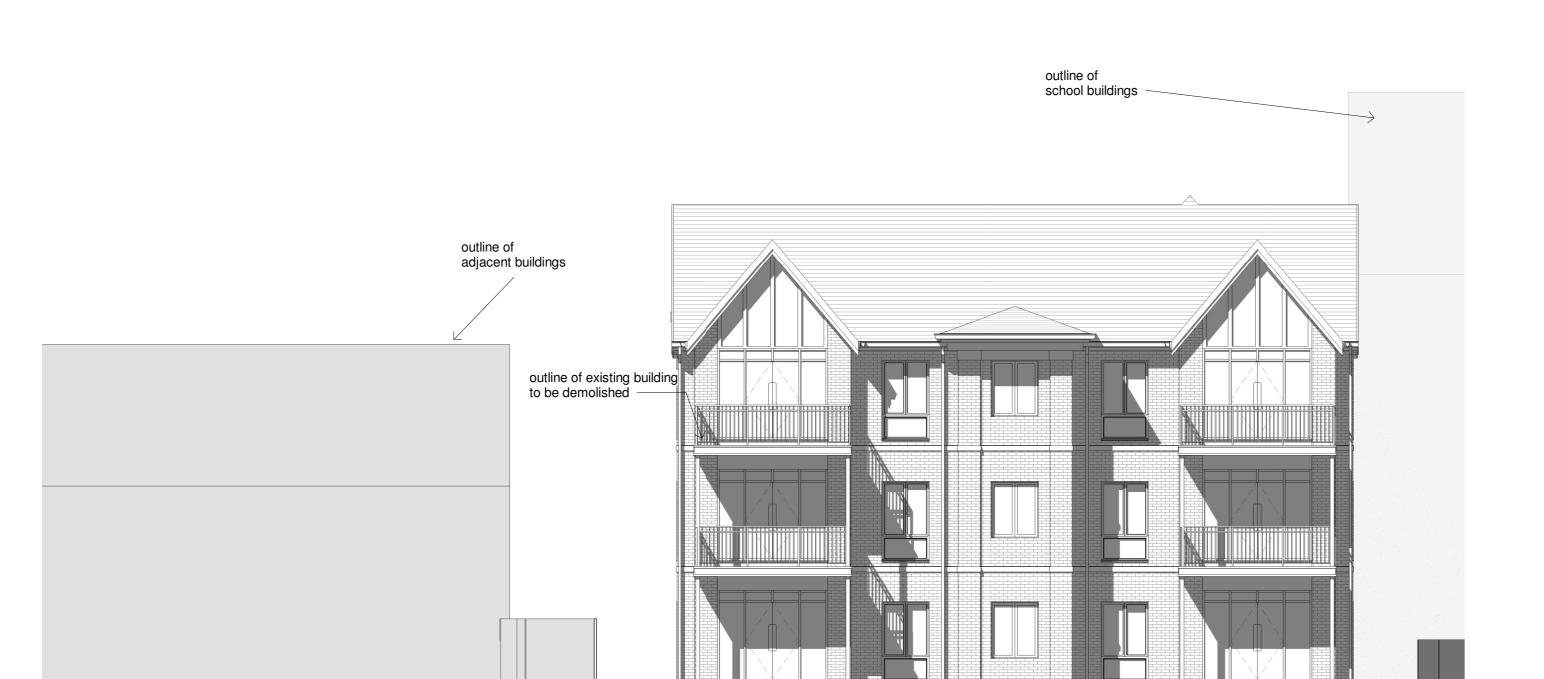
8. NEW FLATS SOUTH OF MAIN BUILDING-PINE BUILDING

New flats ground and first floor plans-Pine building	21 0037-240
New flats second floor plan and roof plan-Pine building	21 0037-241
New flats south and north elevation-Pine building	21 0037-242
New flats east and west elevations-Pine building	21 0037-243
Typical section through flat building-Pine building	21 0037-244





04/03/2022 09:58:34



CHASE NEW HOMES

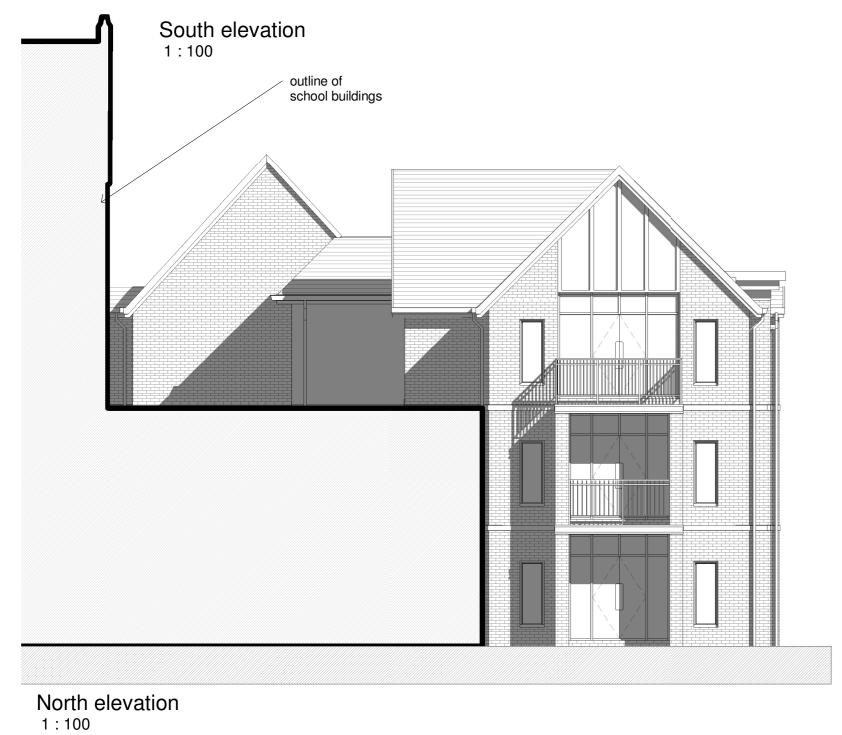
Chase New Homes Jasmine House 8 Parkway Welwyn Garden City AL8 6HG

Tel: 01707 660 660

The Excitement is Building

windows to have equal casements

walls-red facing bricks
staffordshire blue brick detailing
windows-dark aluminium, equal casements
doors-dark aluminium
rainwater goods-dark to match windows
boiler flues-black



South elevation view

10 m

eneral revisions post design meeting and technical comments	11/11/2021	
eneral revisions post design meeting	04/11/2021	l
eneral revisions	01/11/2021	
AMENDMENTS	DATE	l

DRAWN BY	DATE
Author	06/03/20
SCALE (@ A2)	PROJECT NUMBER
1:100	
CHECKED BY	APPROVED
Checker	

TITLE

New flats south and north elevation-Pine building

Proposed replacement for existing classroom building at Walden School, Saffron Walden

DRAWING NUMBER

21 0037-242 C

West elevation
1:100



windows to have equal casements

walls-red facing bricks
staffordshire blue brick detailing
windows-dark aluminium, equal casements
doors-dark aluminium
rainwater goods-dark to match windows
boiler flues-black



Chase New Homes Jasmine House 8 Parkway Welwyn Garden City AL8 6HG

Tel: 01707 660 660

The Excitement is Building

NOTES



North elevation view

general revisions post design meeting and technical comments
general revisions post design meeting
general revisions

11/11/2021
04/11/2021
01/11/2021

AMENDMENTS

DATE

 DRAWN BY
 DATE

 Author
 06/03/20

 SCALE (@ A2)
 PROJECT NUMBER

 1:100
 CHECKED BY

 APPROVED

TITLE

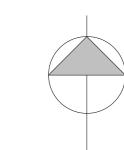
New flats east and west elevations-Pine building

PROJ

Proposed replacement for existing classroom building at Walden School, Saffron Walden

DRAWING NUMBER

21 0037-243 C





Chase New Homes Jasmine House 8 Parkway Welwyn Garden City AL8 6HG

Tel: 01707 660 660

The Excitement is Building

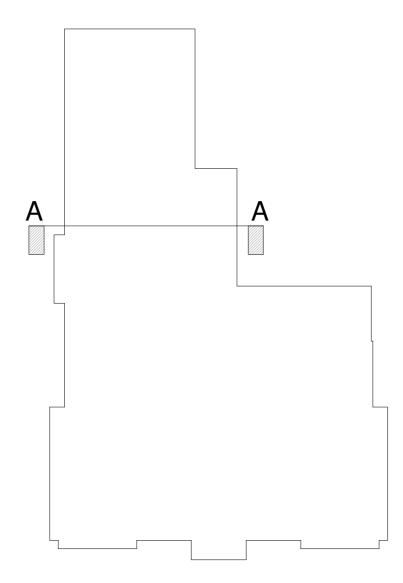
NOTES

windows to have equal casements

walls-red facing bricks
staffordshire blue brick detailing
windows-dark aluminium, equal casements
doors-dark aluminium
rainwater goods-dark to match windows
boiler flues-black



Typical section A-A



Section plan 1:200

REV	AMENDMENTS		DATE
		DATE	
Author		11/23/21	

DIAWINDI	DATE
Author	11/23/21
SCALE (@ A2) As indicated	PROJECT NUMBER
CHECKED BY Checker	APPROVED

TITLE

Typical section through flat building-Pine building

PROJEC

Proposed replacement for existing classroom building at Walden School, Saffron Walden

DRAWING NUMBER

21 0037-244

0 5 10 m