

Protecting and improving the nation's health

SARS-CoV-2 variant data update, England

Version 9

23 July 2021

This briefing provides an update on previous data located in technical and variant data update briefings and updates up to 9 July 2021.

Contents

Data on individual variants	5
Alpha	5
Beta	9
Gamma	13
Zeta	17
Eta	20
VUI-21FEB-04 (B.1.1.318)	23
Theta	26
Kappa	29
VUI-21APR-03 (B.1.617.3)	32
VUI-21MAY-01 (AV.1)	35
VUI-21MAY-02 (C.36.3)	38
Lambda (C.37, VUI-21JUN-01)	41
Sources and acknowledgments	46
Data sources	46
Variant Technical Group	46

Surveillance data overview

This document includes routine data on variants of concern and under investigation. Delta (VOC-21APR-02, B.1.617.2) is detailed in technical briefing 19.

There are 4 variants of concern and 10 variants under investigation (Table 1).

B.1.621 has been designated a VUI on 21 July 2021, previously being a signal in monitoring. This VUI is described in the technical briefing.

Table 1. Variant lineage and designation as of 21 July 2021 (provisionally extinct variants removed)

WHO nomenclature as of 19 July 2021	Lineage	Designation	Status
Alpha	B.1.1.7	VOC-20DEC-01	VOC
Beta	B.1.351	VOC-20DEC-02	VOC
Gamma	P.1	VOC-21JAN-02	VOC
Delta	B.1.617.2, AY.1 and AY.2	VOC-21APR-02	VOC
Zeta	P.2	VUI-21JAN-01	VUI
Eta	B.1.525	VUI-21FEB-03	VUI
	B.1.1.318	VUI-21FEB-04	VUI
Theta	P.3	VUI-21MAR-02	VUI
Карра	B.1.617.1	VUI-21APR-01	VUI
	B.1.617.3	VUI-21APR-03	VUI
	AV.1	VUI-21MAY-01	VUI
	C.36.3	VUI-21MAY-02	VUI
Lambda	C.37	VUI-21JUN-01	VUI
	B.1.621	VUI-21JUL-01	VUI
	B.1.1.7 with E484K	VOC-21FEB-02	*Monitoring
Epsilon	B.1.427/B.1.429		Monitoring
	B.1.1.7 with S494P		Monitoring
	A.27		Monitoring
lota	B.1.526		Monitoring

WHO nomenclature as of 19 July 2021	Lineage	Designation	Status
	B.1.1.7 with Q677H		Monitoring
	B.1.620		Monitoring
	B.1.214.2		Monitoring
	R.1		Monitoring
	B.1 with 214insQAS		Monitoring
	AT.1		Monitoring
	Lineage A with R346K, T478R and E484K		Monitoring
	Delta like variant with E484A		Monitoring
	P.1 + N501T and E484Q		Monitoring
	B.1.629		Monitoring
	B.1.619		Monitoring
	C.1.2		Monitoring

^{*}VOC-21FEB-02 (B.1.1.7 with E484K). This clade of B.1.1.7 with E484K has not been detected in England since 1 March 2021. There is transmission outside of the UK according to international sequencing data. It is no longer included in the data update but monitoring of international data will continue.

Data on individual variants

Alpha

This variant was designated VUI 202012/01 (B.1.1.7) on detection and on review redesignated as VOC-20DEC-01 (202012/01, B.1.1.7) on 18 December 2020. This was named Alpha by the World Health Organization (WHO) on 31 May 2021.

International epidemiology

GISAID includes data on sequences available internationally. As of 16 July 2021, 728,150 sequences of Alpha are listed from over 150 countries or territories on GISAID, excluding the UK.

Epidemiology

Table 1. Number of confirmed and provisional Alpha cases, by region of residence as of 19 July 2021

Region	Confirmed case number	Provisional case number	Total case number	Case proportion
East Midlands	16,121	487	16,608	7.3%
East of England	19,743	179	19,922	8.8%
London	40,151	769	40,920	18.1%
North East	14,806	114	14,920	6.6%
North West	41,997	1,753	43,750	19.3%
South East	23,989	119	24,108	10.7%
South West	8,118	52	8,170	3.6%
West Midlands	18,311	1,297	19,608	8.7%
Yorkshire and Humber	35,947	887	36,834	16.3%
Unknown region	1,317	20	1,337	0.6%
Total	220,500	5,677	226,177	n/a

Genotyping is used to identify variants Alpha, Beta, Delta and Gamma. Genotyping targets were updated in mid-May 2021 to prioritise the accurate identification of Delta over Alpha.

Figure 1. Confirmed and provisional Alpha cases by specimen date and region of residence as of 19 July 2021 (Find accessible data used in this graph in underlying data.)

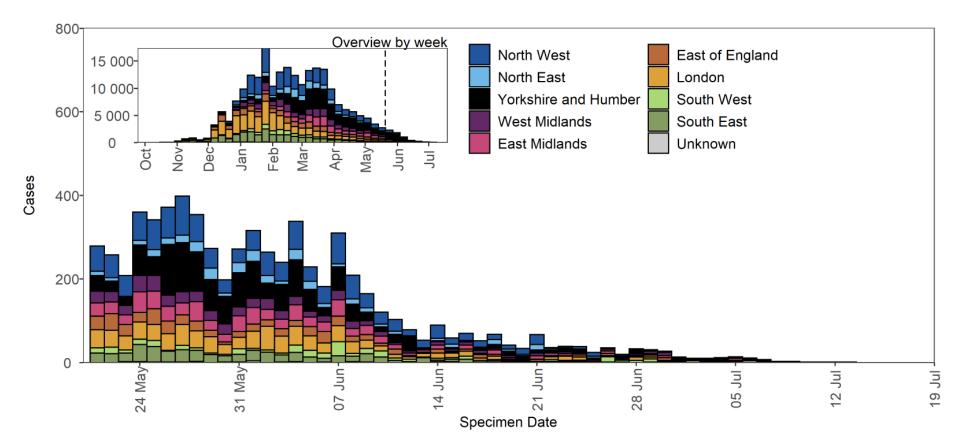


Figure 2. Confirmed and provisional Alpha cases by specimen date and detection method as of 19 July 2021 (Find accessible data used in this graph in underlying data.)

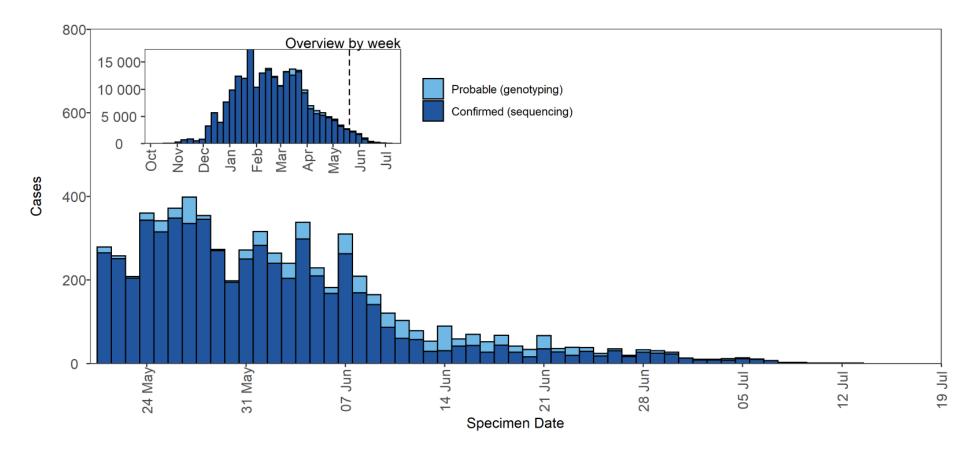
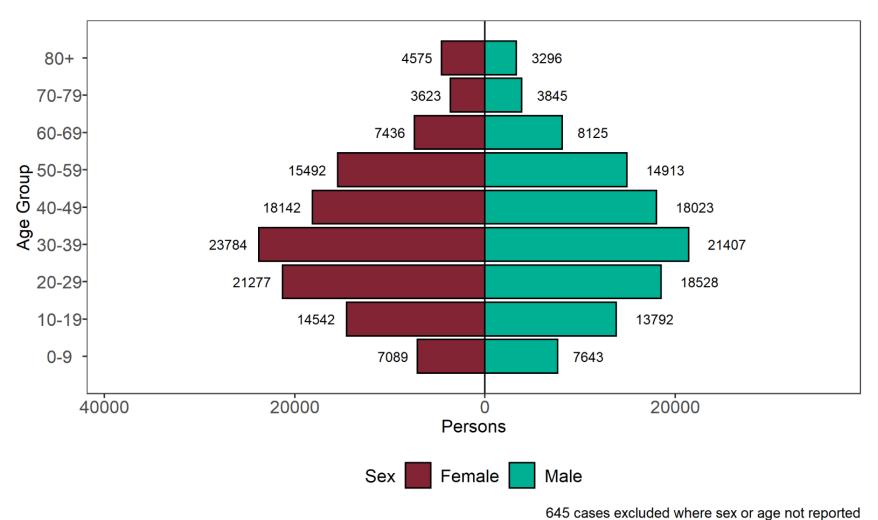


Figure 3. Age and sex pyramid of Alpha cases as of 19 July 2021 (Find accessible data used in this graph in underlying data.)



Beta

B.1.351 was initially detected in South Africa. This variant was designated variant under investigation on detection and on review re-designated as VOC-20DEC-02 (B.1.351) on 24 December 2020. It was named Beta by WHO on 31 May 2021.

International epidemiology

GISAID includes data on sequences available internationally. As of 16 July 2021, 26,535 sequences of Beta, are listed from over 96 countries or territories, excluding the UK.

Epidemiology

Table 2. Number of confirmed and provisional Beta cases by region of residence as of 19 July 2021

¹ Genotyping is used to identify variants Alpha, Beta, Delta and Gamma. Genotyping targets were updated in mid-May 2021 to prioritise the accurate identification of Delta over Alpha.

Region	Confirmed case number	Provisional case number	Total case number	Case proportion
East Midlands	46	3	49	5.1%
East of England	82	3	85	8.8%
London	414	31	445	45.9%
North East	18	6	24	2.5%
North West	80	9	89	9.2%
South East	111	7	118	12.2%
South West	31	1	32	3.3%
West Midlands	64	1	65	6.7%
Yorkshire and Humber	32	7	39	4.0%
Unknown region	20	3	23	2.4%
Total	898	71	969	n/a

Figure 4. Confirmed and provisional Beta cases by specimen date and region of residence as of 19 July 2021 Larger plot includes last 60 days only. (Find accessible data used in this graph in underlying data.)

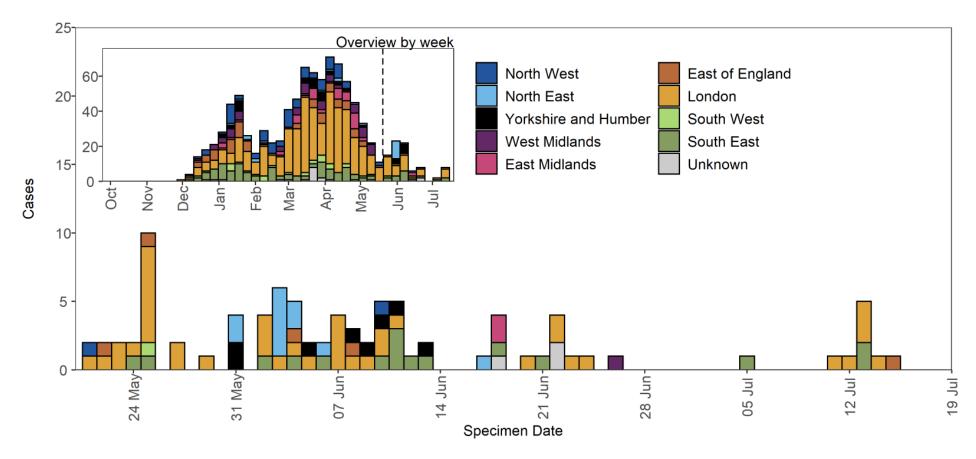


Figure 5. Confirmed and provisional Beta cases by specimen date and detection method as of 19 July 2021 Larger plot includes last 60 days only. (Find accessible data used in this graph in underlying data.)

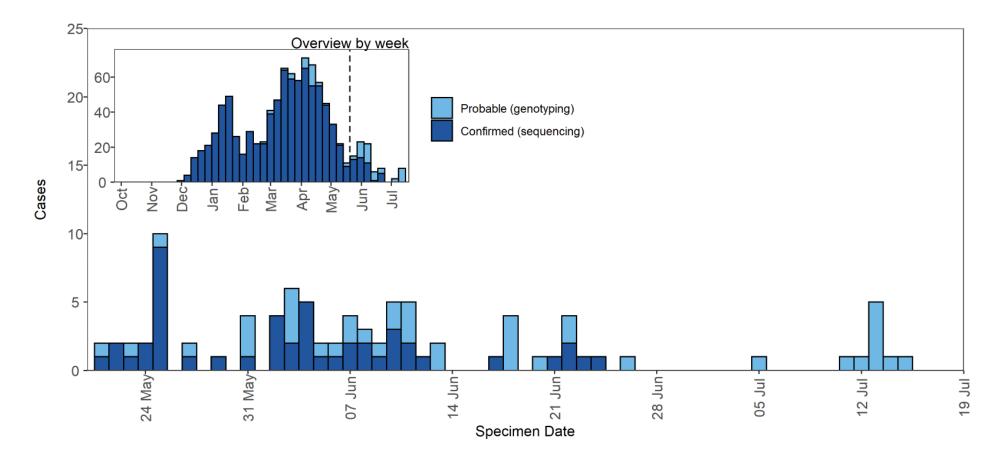
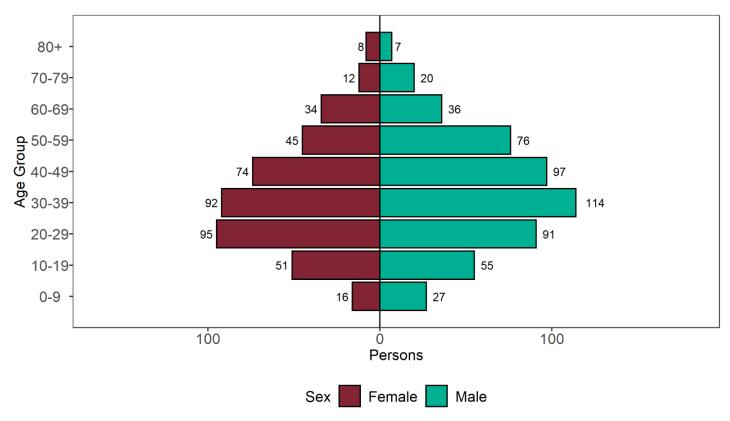


Figure 6. Age and sex pyramid of Beta cases as of 19 July 2021 (Find accessible data used in this graph in underlying data.)



Gamma

First identified in Japan amongst travellers from Brazil. The P.1 lineage is a descendant of B.1.1.28. This variant was designated variant under investigation on detection and on review re-designated as VOC-21JAN-02 (P.1) on 13 January 2021. This was named Gamma by WHO on 31 May 2021.

International epidemiology

GISAID includes data on sequences available internationally. As of 16 July 2021, 52,747 sequences (excluding the UK) of Gamma from 64 countries.

Table 3. Number of confirmed and provisional Gamma cases, by region of residence as of 19 July 2021

Region	Confirmed case number	Provisional case number	Total case number	Case proportion
East Midlands	3	0	3	1.3%
East of England	13	0	13	5.6%
London	112	22	134	58.0%
North East	0	4	4	1.7%
North West	9	1	10	4.3%
South East	27	4	31	13.4%
South West	10	2	12	5.2%
West Midlands	7	1	8	3.5%
Yorkshire and Humber	2	8	10	4.3%
Unknown region	6	0	6	2.6%
Total	189	42	231	n/a

¹ Genotyping is used to identify variants Alpha, Beta, Delta and Gamma. Genotyping targets were updated in mid-May 2021 to prioritise the accurate identification of Delta over Alpha.

Figure 7. Confirmed and provisional Gamma cases by specimen date and region of residence as of 19 July 2021 Larger plot includes last 60 days only. (Find accessible data used in this graph in underlying data.)

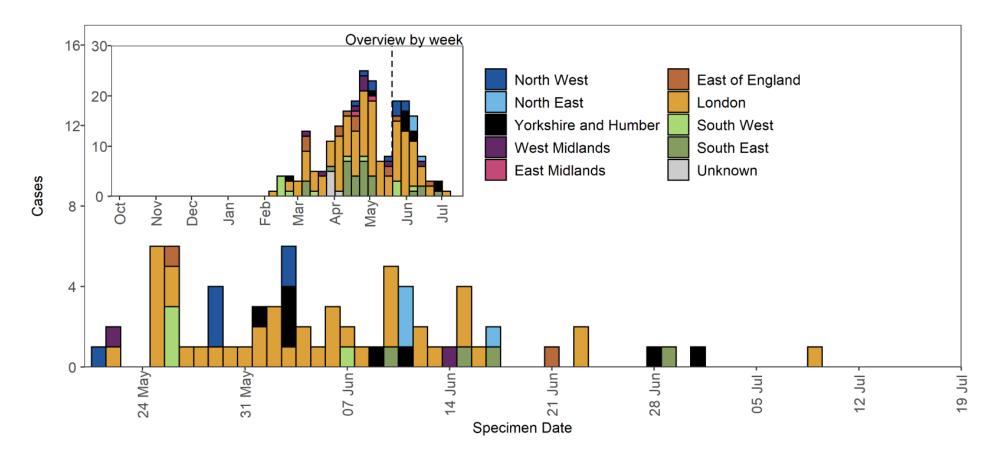


Figure 8. Confirmed and provisional Gamma cases by specimen date and detection method as of 19 July 2021 Larger plot includes last 60 days only. (Find accessible data used in this graph in underlying data.)

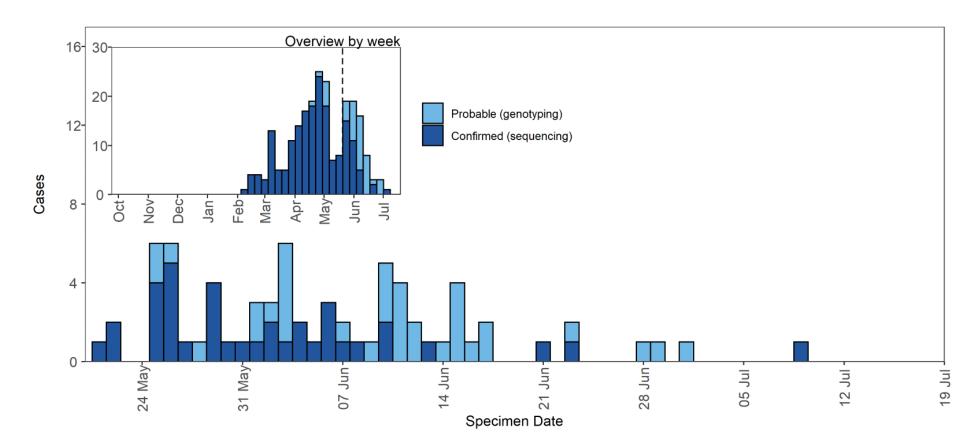
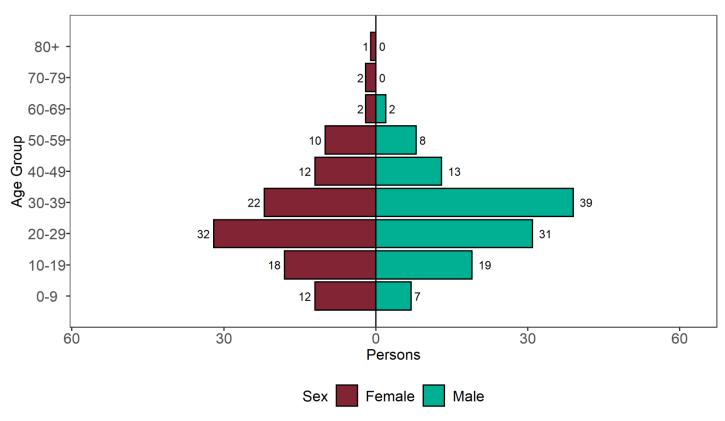


Figure 9. Age and sex pyramid of Gamma cases as of 19 July 2021 (Find accessible data used in this graph in underlying data.)



Zeta

First identified in Brazil, the P.2 lineage is a descendant of B.1.1.28. This variant was designated VUI-21JAN-01 (P.2) on 13 January 2021. It was first sequenced in the UK in November 2020. This was named Zeta by WHO on 31 May 2021.

International epidemiology

GISAID includes data on sequences available internationally. As of 16 July 2021, 4,376 sequences (excluding the UK) of Zeta from 39 countries.

Table 4. Number of confirmed and provisional Zeta cases, by region of residence as of 19 July 2021

Region	Total case number	Case proportion
East Midlands	1	1.9%
East of England	2	3.7%
London	14	25.9%
North East	0	0.0%
North West	12	22.2%
South East	6	11.1%
South West	7	13.0%
West Midlands	1	1.9%
Yorkshire and Humber	11	20.4%
Total	54	n/a

Figure 10. Confirmed and provisional Zeta cases by specimen date and region of residence as of 19 July 2021 Larger plot includes last 60 days only. (Find accessible data used in this graph in underlying data.)

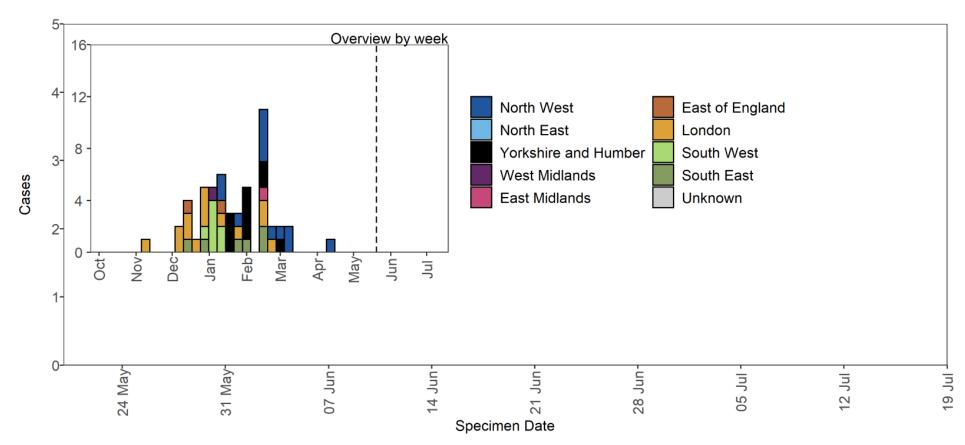
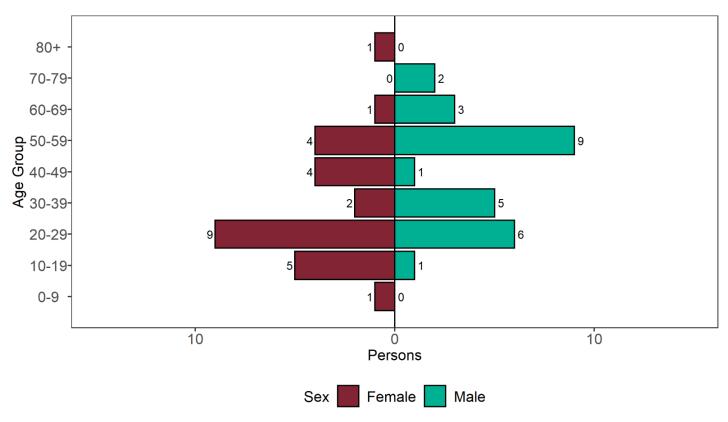


Figure 11. Age and sex pyramid of Zeta cases as of 19 July 2021 (Find accessible data used in this graph in underlying data.)



Eta

B.1.525 was identified as a geographically dispersed cluster in UK on 2 February 2021. This variant was designated VUI-21FEB-03 (B.1.525) on 12 February 2021. The earliest sample date for VUI-21FEB-03 (B.1.525) in England was 15 December 2020. This was named Eta by WHO on 31 May 2021. Genotyping data is not collected for this variant.

International epidemiology

GISAID includes data on sequences available internationally. As of 16 July 2021, 6,434 sequences of Eta are listed, from 70 countries or territories, excluding the UK.

Table 5. Number of confirmed and provisional Eta cases, by region of residence as of 19 July 2021

Region	Total case number	Case proportion
East Midlands	10	2.3%
East of England	30	6.8%
London	157	35.4%
North East	5	1.1%
North West	77	17.4%
South East	80	18.1%
South West	18	4.1%
West Midlands	35	7.9%
Yorkshire and Humber	20	4.5%
Unknown region	11	2.5%
Total	443	n/a

Figure 12. Confirmed and provisional Eta cases by specimen date and region of residence as of 19 July 2021 Larger plot includes last 60 days only. (Find accessible data used in this graph in underlying data.)

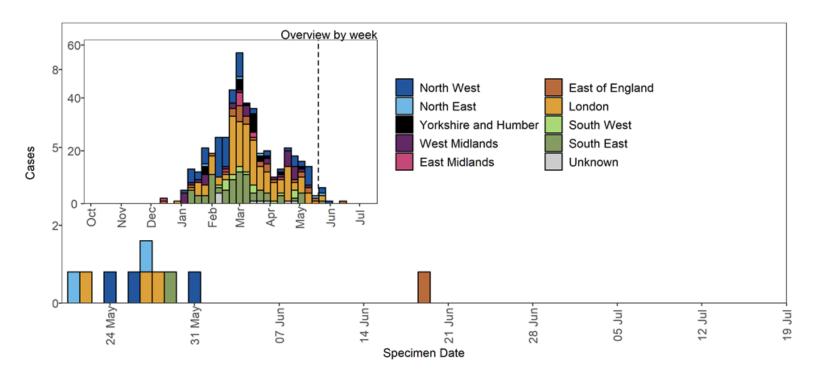
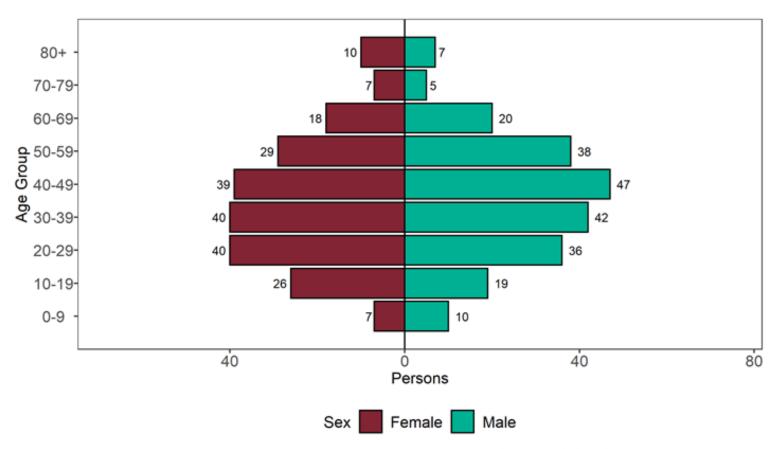


Figure 13. Age and sex pyramid of Eta cases as of 19 July 2021 (Find accessible data used in this graph in underlying data.)



VUI-21FEB-04 (B.1.1.318)

B.1.1.318 was identified in England in mid-February 2021 through routine horizon scanning for the development of new clusters of genomes containing E484K. This analysis identified an initial cluster of 6 cases containing E484K and other spike mutations, designated VUI-21FEB-04 (B.1.1.318) on 23 February 2021.

International epidemiology

GISAID includes data on sequences available internationally. As of 16 July 2021, 256 international VUI-21FEB-04 sequences from 23 countries, excluding the UK have been identified on GISAID.

Table 6. Number of confirmed and provisional VUI-21FEB-04 (B.1.1.318) cases by region of residence as of 19 July 2021

Region	Total case number	Case proportion
East Midlands	11	3.8%
East of England	36	12.3%
London	111	38.0%
North East	2	0.7%
North West	50	17.1%
South East	50	17.1%
South West	1	0.3%
West Midlands	13	4.5%
Yorkshire and Humber	11	3.8%
Unknown region	7	2.4%
Total	292	n/a

Figure 14. Confirmed and provisional VUI-21FEB-04 cases by specimen date and region of residence as of 19 July 2021 Larger plot includes last 60 days only. (Find accessible data used in this graph in underlying data.)

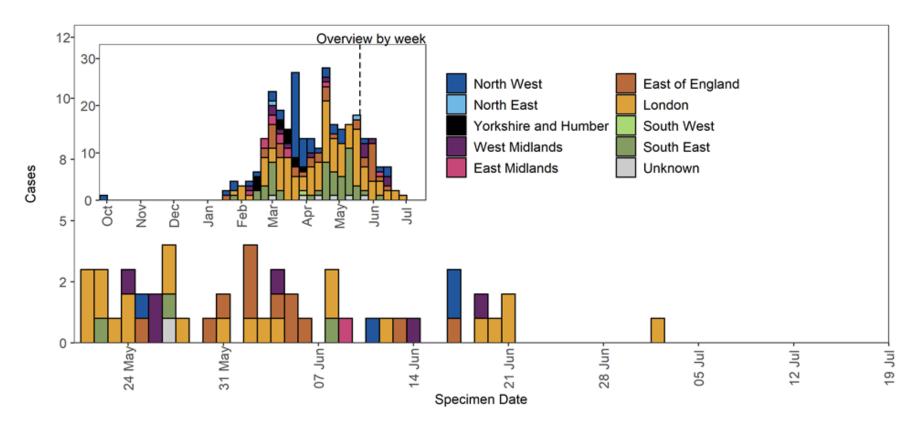
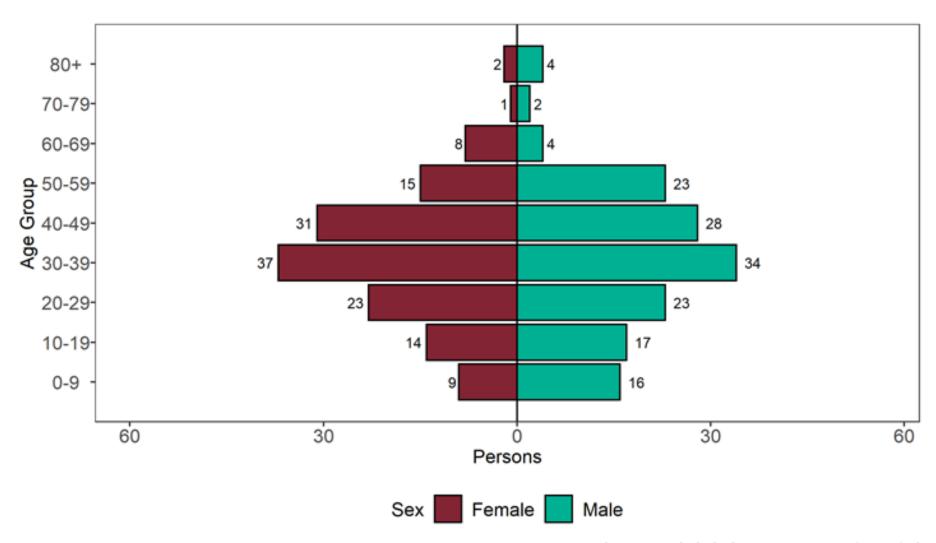


Figure 15. Age and sex pyramid of VUI-21FEB-04 cases as of 19 July 2021 (Find accessible data used in this graph in underlying data.)



Theta

P.3 was identified on 9 March 2021 in a report of 33 genomes from the Philippines with 13 lineage defining mutations. This variant shares important mutations with other variants of concern, including E484K, N501Y, and P681H. Based on its genomic profile, Public Health England designated P.3 as VUI-21MAR-02 on 11 March 2021. This variant arises from B.1.1.28, which is the same parent lineage of P.1 and P.2 in Brazil. Phylogenetic analysis of P.3 shows diversity indicating circulation prior to detection. This variant was named Theta by WHO on 31 May 2021.

International epidemiology

GISAID includes data on sequences available internationally. As of 16 July 2021, 271 sequences of Theta have been identified in GISAID, excluding the UK: Angola (1), Australia (4), Canada (2) China (2), Germany (10), Hong Kong (11), Japan (5), Malaysia (9), Netherlands (7), New Zealand (3), Norway (2), Philippines (195), Singapore (3), South Korea (1), and US (16).

Table 7. Number of confirmed and provisional Theta cases by region of residence as of 19 July 2021

Region	Total case number	Case proportion
East Midlands	0	0.0%
East of England	1	14.3%
London	2	28.6%
North East	0	0.0%
North West	1	14.3%
South East	0	0.0%
South West	2	28.6%
West Midlands	0	0.0%
Yorkshire and Humber	1	14.3%
Total	7	n/a

Figure 16. Confirmed and provisional Theta cases by specimen date and region of residence as of 19 July 2021 Larger plot includes last 60 days only. (Find accessible data used in this graph in underlying data.)

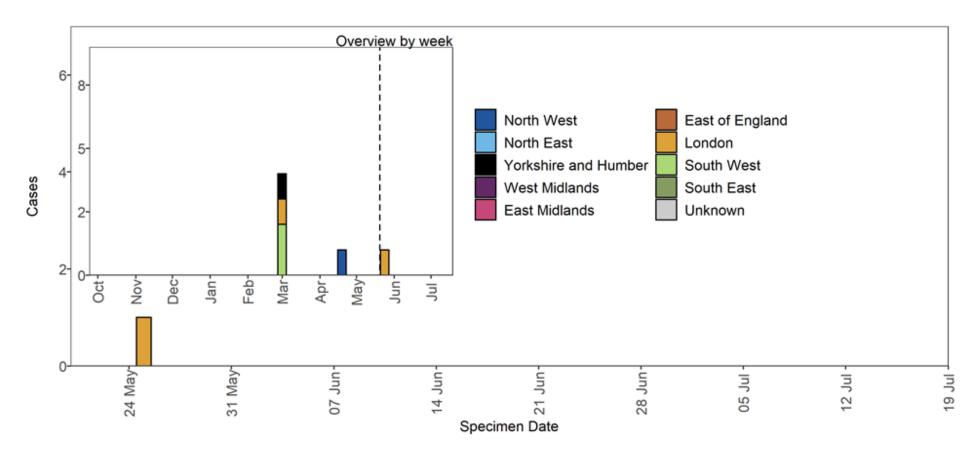
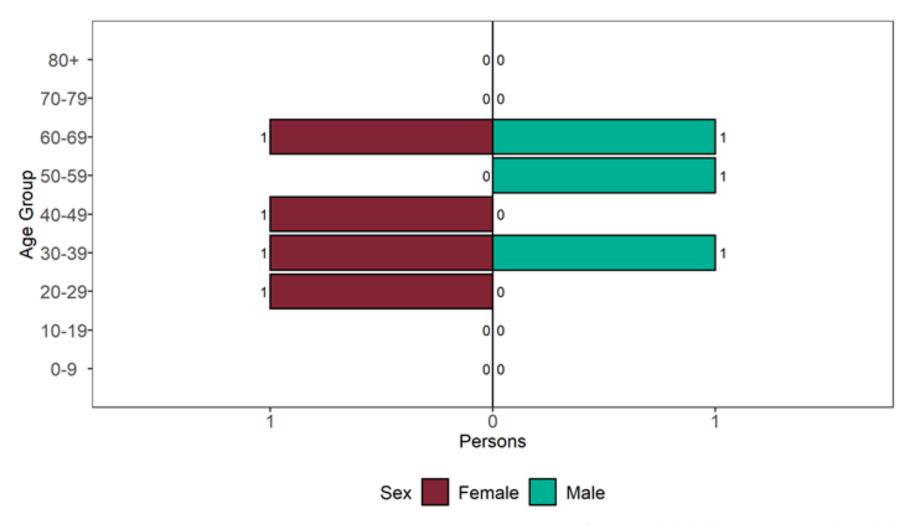


Figure 17. Age and sex pyramid of Theta cases as of 19 July 2021 (Find accessible data used in this graph in underlying data.)



Kappa

B.1.617 lineage was escalated to a variant under investigation on 1 April 2021. B.1.617.1 was escalated to a separate variant under investigation on 27 April 2021 (VUI-21APR-01). This variant was named Kappa by WHO on 31 May 2021.

International epidemiology

GISAID includes data on sequences available internationally. As of 16 July 2021, 5,117 Kappa sequences from 47 countries (excluding the UK) have been identified in GISAID.

Table 8. Number of confirmed and provisional Kappa (B.1.617.1) cases by region of residence as of 19 July 2021

Region	Total case number	Case proportion
East Midlands	50	11.2%
East of England	31	7.0%
London	197	44.2%
North East	5	1.1%
North West	32	7.2%
South East	42	9.4%
South West	14	3.1%
West Midlands	48	10.8%
Yorkshire and Humber	18	4.0%
Unknown region	9	2.0%
Total	446	n/a

Figure 18. Confirmed and provisional Kappa cases by specimen date and region of residence as of 19 July 2021 Larger plot includes last 60 days only. (Find accessible data used in this graph in underlying data.)

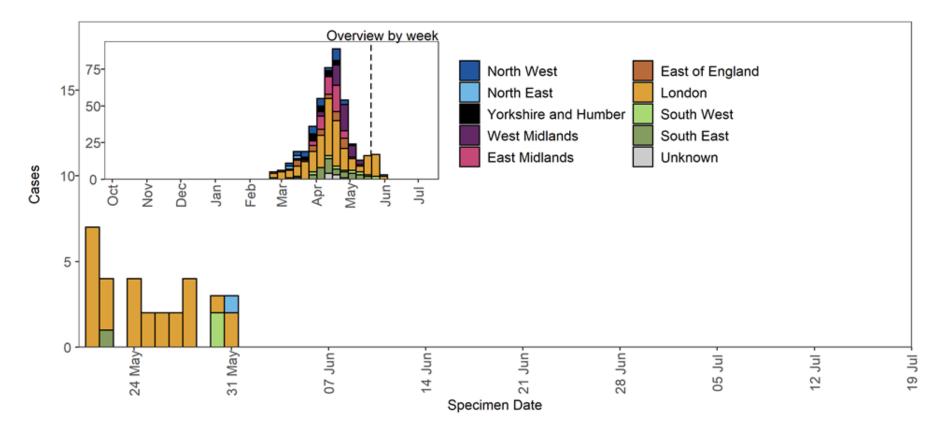
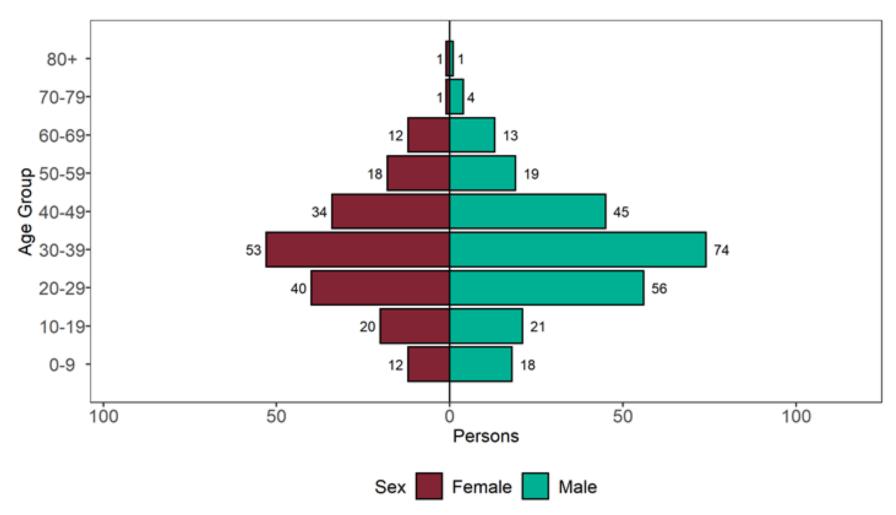


Figure 19. Age and sex pyramid of Kappa cases as of 19 July 2021 (Find accessible data used in this graph in underlying data.)



VUI-21APR-03 (B.1.617.3)

B.1.617 lineage was escalated to a variant under investigation on 1 April 2021. VUI-21APR-03 (B.1.617.3) was escalated to a variant under investigation on 28 April 2021.

International epidemiology

GISAID includes data on sequences available internationally. As of 16 July 2021, 199 sequences of VUI-21APR-03 from the following countries (excluding the UK) have been identified in GISAID: India (184), Japan (1), Malawi (7), Russia (2), Singapore (1), US (4).

Table 9. Number of confirmed and provisional VUI-21APR-03 (B.1.617.3) cases by region of residence as of 19 July 2021

Region	Total case number	Case proportion
East Midlands	0	0.0%
East of England	0	0.0%
London	5	38.5%
North East	0	0.0%
North West	6	46.2%
South East	2	15.4%
South West	0	0.0%
West Midlands	0	0.0%
Yorkshire and Humber	0	0.0%
Total	13	n/a

Figure 20. Confirmed and provisional VUI-21APR-03 cases by specimen date and region of residence as of 19 July 2021 Larger plot includes last 60 days only. (Find accessible data used in this graph in underlying data.)

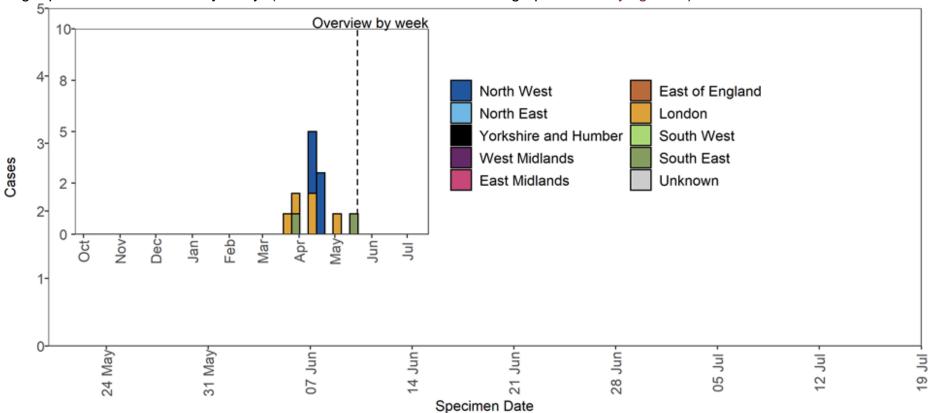
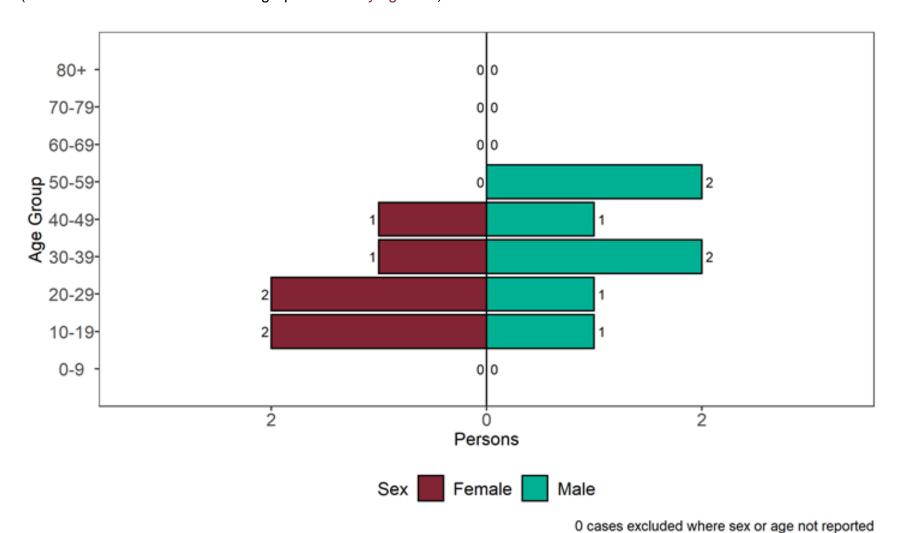


Figure 21. Age and sex pyramid of VUI-21APR-03 cases as of 19 July 2021 (Find accessible data used in this graph in underlying data.)



VUI-21MAY-01 (AV.1)

AV.1 was first detected in UK sequences and designated under investigation on 14 May 2021 as VUI-21MAY-01 based on its mutation profile and apparent localised cluster in Yorkshire and Humber.

International epidemiology

GISAID includes data on sequences available internationally. Excluding the UK, as of 16 July 2021, five sequences of VUI-21MAY-01 from France have been identified in GISAID.

Table 10. Number of confirmed and provisional VUI-21MAY-01 (AV.1) cases by region of residence as of 19 July 2021

Region	Total case number	Case proportion
East Midlands	7	3.8%
East of England	11	6.0%
London	1	0.5%
North East	1	0.5%
North West	7	3.8%
South East	0	0.0%
South West	0	0.0%
West Midlands	4	2.2%
Yorkshire and Humber	152	82.6%
Unknown region	1	0.5%
Total	184	n/a

Figure 22. Confirmed and provisional VUI-21MAY-01 cases by specimen date and region of residence as of 19 July 2021 Larger plot includes last 60 days only. (Find accessible data used in this graph in underlying data.)

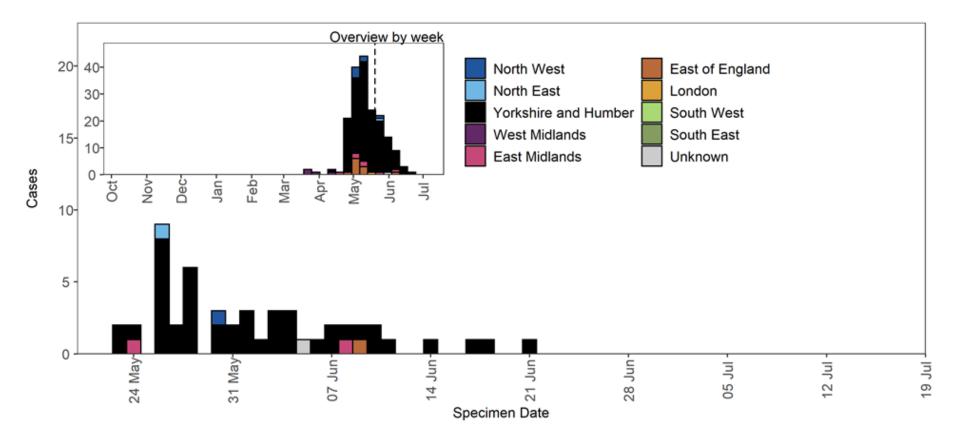
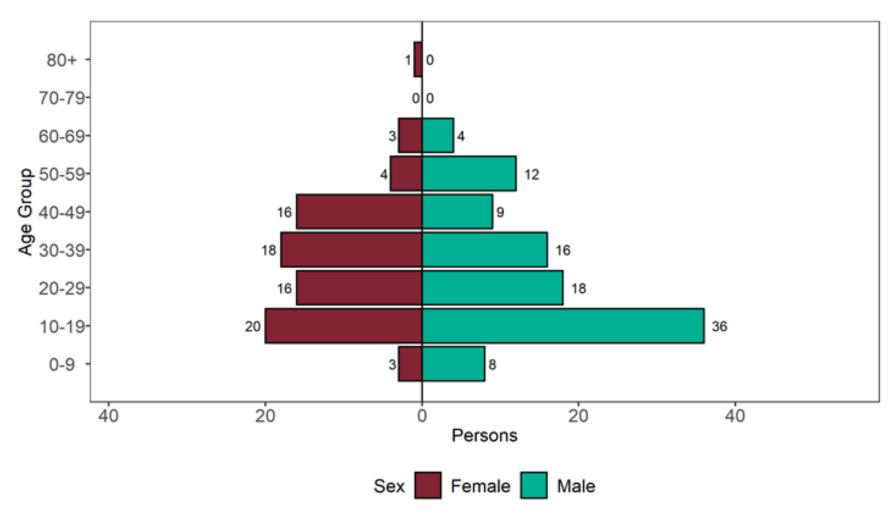


Figure 23. Age and sex pyramid of VUI-21MAY-01 cases as of 19 July 2021 (Find accessible data used in this graph in underlying data.)



VUI-21MAY-02 (C.36.3)

C.36.3 was designated a variant under investigation on 24 May 2021 (VUI-21MAY-02) based on its mutation profile and increased importation from a widening international area.

International epidemiology

GISAID includes data on sequences available internationally. As of 16 July 2021, 1,531 sequences of VUI-21MAY-02 from 48 countries (excluding the UK) have been identified in GISAID.

Table 11. Number of confirmed and provisional VUI-21MAY-02 (C.36.3) cases by region of residence as of 19 July 2021

Region	Total case number	Case proportion
East Midlands	8	5.7%
East of England	22	15.7%
London	41	29.3%
North East	1	0.7%
North West	14	10.0%
South East	13	9.3%
South West	4	2.9%
West Midlands	10	7.1%
Yorkshire and Humber	25	17.9%
Unknown region	2	1.4%
Total	140	n/a

Figure 24. Confirmed and provisional VUI-21MAY-02 cases by specimen date and region of residence as of 19 July 2021 Larger plot includes last 60 days only. (Find accessible data used in this graph in underlying data.)

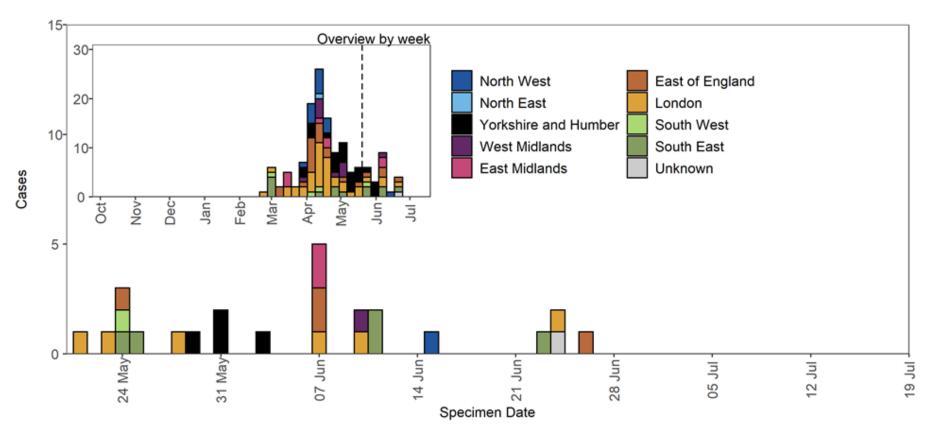
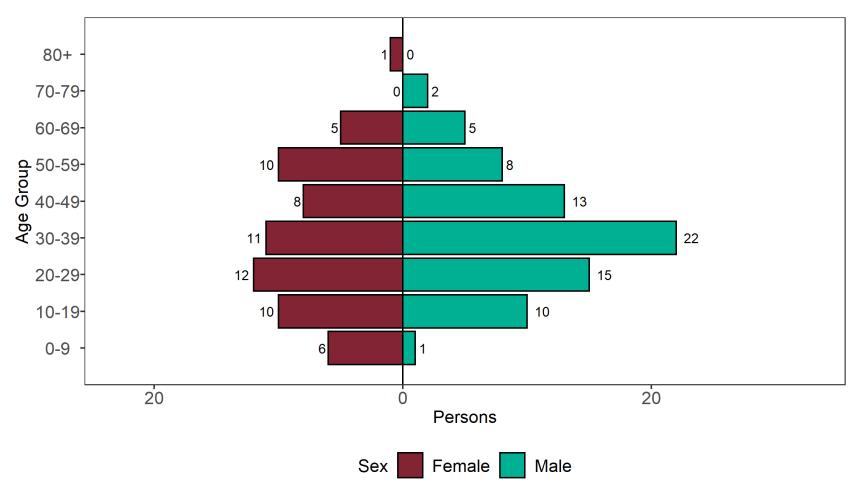


Figure 25. Age and sex pyramid of VUI-21MAY-02 cases as of 19 July 2021 (Find accessible data used in this graph in underlying data.)



Lambda (C.37, VUI-21JUN-01)

Lambda was identified through international variant horizon scanning and was made a signal in monitoring by Public Health England on 14 April 2021 (lineage B.1.1.1 at the time). On 14 June 2021, WHO designated lineage C.37 as Lambda, a new variant of interest based on evidence of continued emergence and suspected phenotypic implications. Lambda was designated a variant under investigation (VUI-21JUN-01) by Public Health England on 23 June 2021.

Lambda carries a number of mutations with suspected phenotypic implications, such as a potentially increased transmissibility or possible increased resistance to neutralising antibodies¹. It is characterised by mutations in the spike protein, including G75V, T76I, del247/253, L452Q, F490S, D614G and T859N. However, there is currently limited evidence on how impactful these genomic changes are. Further robust studies into the phenotypic impacts are necessary to better understand its impact on countermeasures and to control the spread. Further studies are also required to validate the continued effectiveness of vaccines.² The risk assessment for Lamba is here.

International epidemiology

As of 16 July 2021, 2,777 sequences on GISAID have been identified as VUI-21JUN-01 from Argentina (92), Aruba (2), Australia (1), Belgium (4), Bolivia (1), Brazil (3), Canada (7), Chile (993), Colombia (20), Denmark (4), Ecuador (62), France (21), Germany (95), Israel (25), Italy (5), Mexico (100), Netherlands (2), Peru (561), Portugal (2), Saint Kitts and Nevis (10), Spain (72), Switzerland (9), US (685), and Uruguay (1).

¹ Romero PE and others (2021). Novel sublineage within B.1.1.1 currently expanding in Peru and Chile, with a convergent deletion in the ORF1a gene.

 $^{(\}Delta 3675-3677)$ and a novel deletion in the Spike gene ($\Delta 246-252$, G75V, T76I, L452Q, F490S, T859N). Virologica.org, 24 Apr 2021.

² Weekly epidemiological update on COVID-19 to 15 June 2021

Lambda: international genomic surveillance data

Lambda is highly prevalent in several South American countries, particularly in Peru and Chile. Lower prevalence of this variant has been reported in North America and Europe (Figure 26).

Although sequencing in many countries is limited, Lambda currently represents a low proportion of the available global genomic dataset (Figure 27).

Figure 26. Prevalence of Lambda mapped, based on uploads to GISAID in the last 90 days.

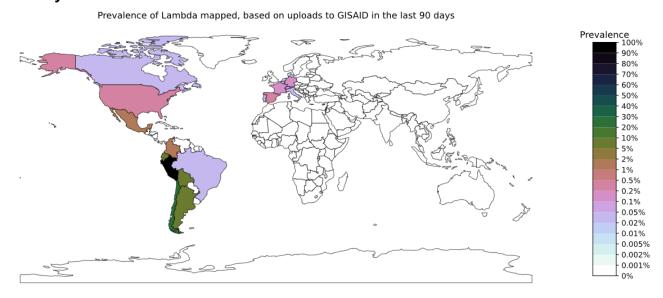
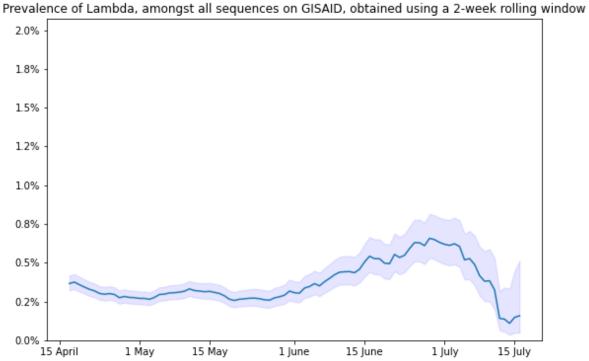


Figure 27. Prevalence of Lambda, amongst all sequences on GISAID, obtained using a 2-week rolling window.



Epidemiology

There have been a small number of primarily travel-related Lambda cases (8) in the United Kingdom (UK) between 23 February and 18 June 2021 (as of 19 July 2021). Six cases were in London, one in the South West, and one in the West Midlands. Six cases have a history of travel overseas and 2 cases have not provided information. No deaths have been reported within 28 days. Cases are managed in line with the approach for emerging variants with review of contact tracing, additional data collection, testing of identified contacts, and consideration of targeted case finding as required where there is evidence of community transmission.

Table 12. Number of confirmed and provisional Lambda cases by region of residence as of 19 July 2021

Region	Total case number	Case proportion
East Midlands	0	0.0%
East of England	0	0.0%
London	6	75.0%
North East	0	0.0%
North West	0	0.0%
South East	0	0.0%
South West	1	12.5%
West Midlands	1	12.5%
Yorkshire and Humber	0	0.0%
Total	8	n/a

Figure 28. Confirmed and provisional Lambda cases by specimen date and region of residence as of 19 July 2021 Larger plot includes last 60 days only. (Find accessible data used in this graph in underlying data.)

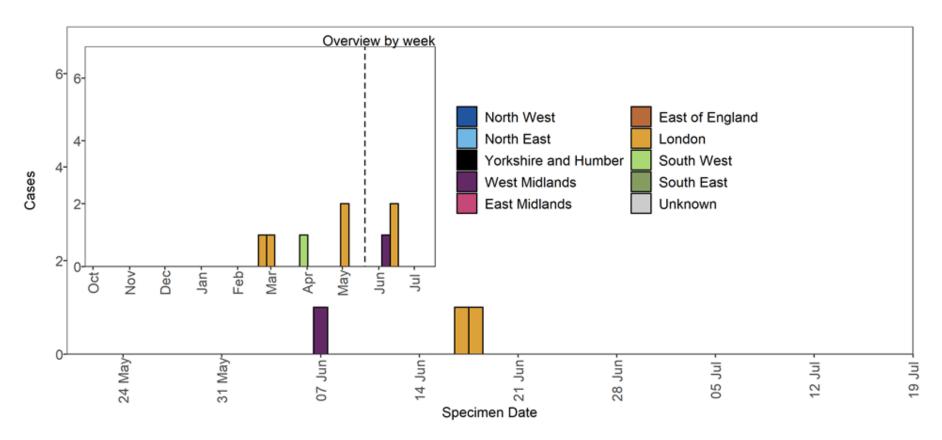
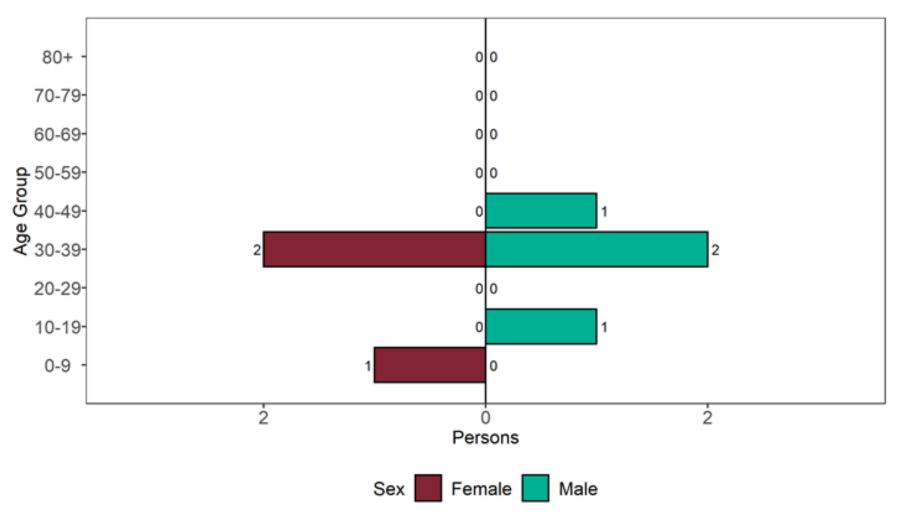


Figure 29. Age and sex pyramid of Lambda cases as of 19 July 2021 (Find accessible data used in this graph in underlying data.)



Sources and acknowledgments

Data sources

Data used in this investigation is derived from the COG-UK data set, the PHE Second Generation Surveillance System (SGSS), NHS Test and Trace, the Secondary Uses Service (SUS) data set and Emergency Care Data Set (ECDS). Data on international cases are derived from reports in GISAID, the media and information received via the International Health Regulations National Focal Point (IHRNFP) and Early Warning and Response System (EWRS).

Repository of human and machine-readable genomic case definitions

A repository containing the up-to-date genomic definitions for all VOC and VUI as curated by Public Health England was created 5 March 2021. The repository can be accessed on GitHub. They are provided to facilitate standardised VOC and VUI calling across sequencing sites and bioinformatics pipelines and are the same definitions used internally at Public Health England. Definition files are provided in YAML format so are compatible with a range of computational platforms. The repository will be regularly updated. The genomic and biological profiles of VOC and VUI are also detailed on first description in prior technical briefings.

Variant Technical Group

Authors of this report

PHE Genomics Cell

PHE Outbreak Surveillance Team

PHE Epidemiology Cell

PHE Contact Tracing Cell Data Team

PHE International Cell

Variant Technical Group Membership

The PHE Variant Technical Group includes representation from the following organisations: PHE, DHSC, BEIS, Public Health Wales, Public Health Scotland, Public Health Agency Northern Ireland, Imperial College London, London School of Hygiene and Tropical Medicine, University of Birmingham, University of Cambridge, University of Edinburgh, University of Liverpool, the Wellcome Sanger Institute.

Acknowledgements

The authors are grateful to those teams and groups providing data for this analysis including: the Lighthouse Laboratories, COG-UK, the Wellcome Sanger Institute, the PHE Epidemiology Cell, Contact Tracing, Genomics and Outbreak Surveillance Teams.

About Public Health England

Public Health England exists to protect and improve the nation's health and wellbeing, and reduce health inequalities. We do this through world-leading science, research, knowledge and intelligence, advocacy, partnerships and the delivery of specialist public health services. We are an executive agency of the Department of Health and Social Care, and a distinct delivery organisation with operational autonomy. We provide government, local government, the NHS, Parliament, industry and the public with evidence-based professional, scientific and delivery expertise and support.

Public Health England Wellington House 133-155 Waterloo Road London SE1 8UG Tel: 020 7654 8000

Website: www.gov.uk/phe

Twitter: @PHE_uk

Facebook: www.facebook.com/PublicHealthEngland

Contact: All enquiries should be addressed to phe.enquiries@phe.gov.uk

© Crown copyright 2021



You may re-use this information (excluding logos) free of charge in any format or medium, under the terms of the Open Government Licence v3.0. To view this licence, visit OGL. Where we have identified any third party copyright information you will need to obtain permission from the copyright holders concerned.

Published: July 2021

PHE gateway number: GOV-9045



PHE supports the UN Sustainable Development Goals

