

# North West: lower tier local authority watchlist – epidemiological charts

Produced 11 January 2021

#### **NOTES**

- This data is provided by Public Health England for the purpose of monitoring and supporting the management of Covid-19 infections in Local Authorities.
- The reports are produced using 2019 ONS population data
- If you would like to know the weekly trend for the case rate charts and persons tested chart please see Lower-tier local authority watchlist.

# Weekly case rate per 100,000 population by local authority: 31 Dec to 06 Jan 2021

North West COVID-19 cases: 31 Dec to 06 Jan 2021 Weekly case rates per 100,000 population by local authority

Rank	Local Authority	Case Rate (per 100,000)	Number of cases (1 week)
1	Knowsley	1263.4	1906
2	Halton	1220.9	1580
3	Carlisle	1125.3	1223
4	Sefton	988.0	2731
5	Burnley	981.8	873
6	Liverpool	960.2	4782
7	Wirral	915.1	2965
8	Pendle	877.2	808
9	Warrington	768.0	1613
10	St. Helens	763.6	1379
11	Eden	736.1	392
12	Blackburn with Darwen	731.5	1095
13	Hyndburn	676.2	548
14	Allerdale	629.1	615
15	Ribble Valley	624.1	380
16	Barrow-in-Furness	574.2	385
17	Cheshire West and Chester	562.3	1929
18	Copeland	538.3	367
19	West Lancashire	519.7	594

Rank	Local Authority	Case Rate (per 100,000)	Number of cases (1 week)
20	Rossendale	514.8	368
21	Wigan	457.9	1505
22	Lancaster	451.3	659
23	Cheshire East	450.1	1729
24	Manchester	447.1	2472
25	Trafford	440.3	1045
26	South Ribble	436.9	484
27	Bury	435.6	832
28	Salford	426.5	1104
29	Stockport	418.8	1229
30	Rochdale	415.4	924
31	Wyre	401.5	450
32	Preston	381.5	546
33	Oldham	371.6	881
34	Tameside	365.6	828
35	Bolton	345.3	993
36	Chorley	345.1	408
37	South Lakeland	330.2	347
38	Blackpool	305.5	426
39	Fylde	287.2	232





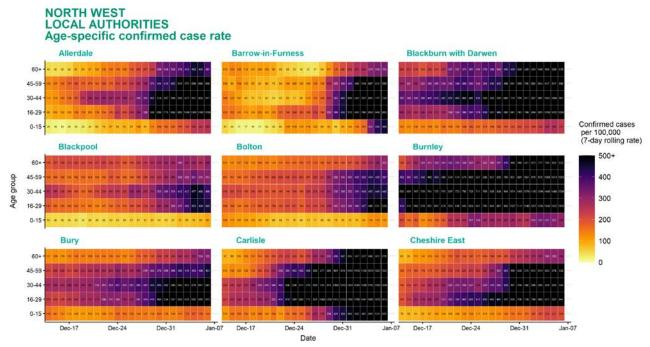
Data from SGSS; Pillar 1 and 2 testing. Figure by Outbreak Surveillance Team, Public Health England.

Contains National Statistics data including 2019 population estimates Å© Crown copyright and database right 2020

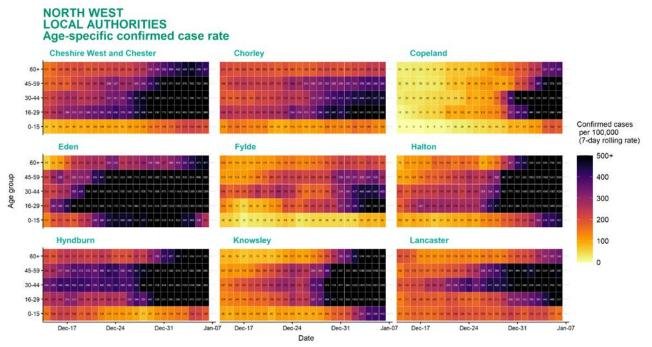
#### Age-stratified heatmap of weekly case rate for North West : 14 Dec to 06 Jan 2021



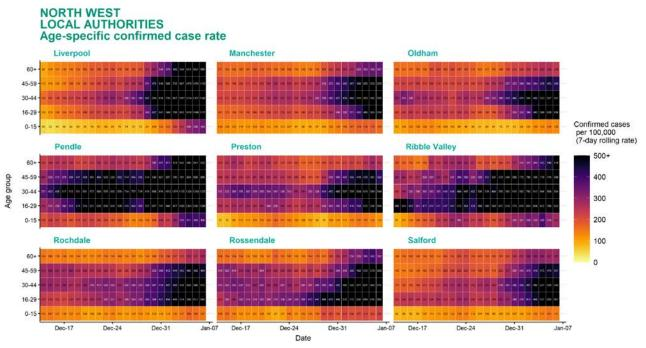
Source: Case data from SGSS. Produced by Outbreak Surveillance Team, PHE Contains National Statistics data © Crown copyright and database right 2020



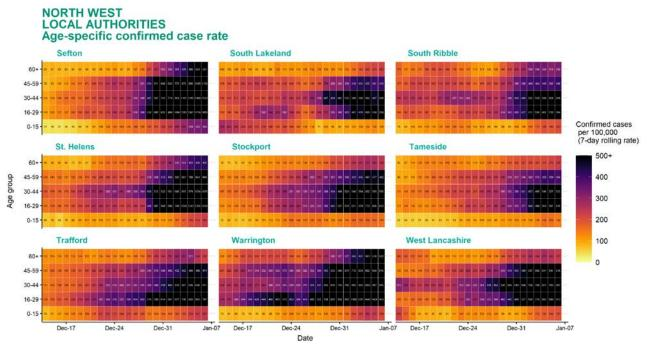
Source: Case data from SGSS. Produced by Outbreak Surveillance Team, PHE Contains National Statistics data Å© Crown copyright and database right 2020



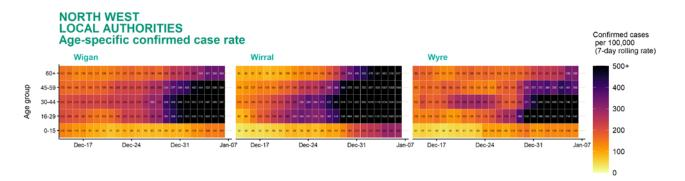
Source: Case data from SGSS. Produced by Outbreak Surveillance Team, PHE Contains National Statistics data Å© Crown copyright and database right 2020



Source: Case data from SGSS. Produced by Outbreak Surveillance Team, PHE Contains National Statistics data A® Crown copyright and database right 2020



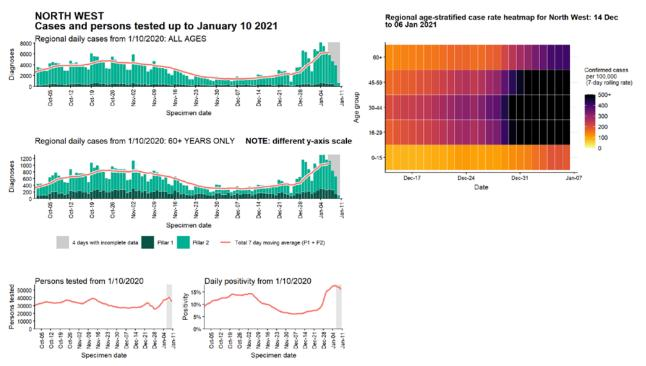
Source: Case data from SGSS. Produced by Outbreak Surveillance Team, PHE Contains National Statistics data Å© Crown copyright and database right 2020



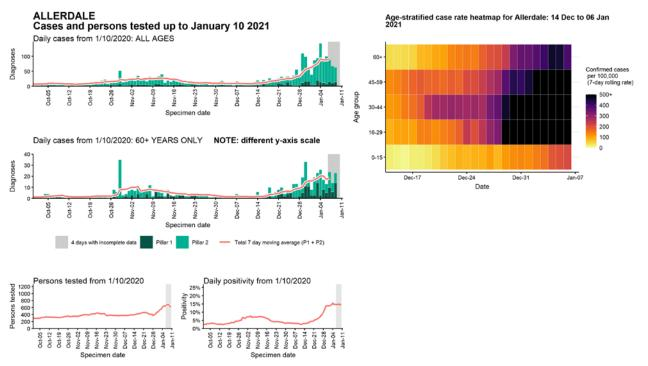
Date

Source: Case data from SGSS. Produced by Outbreak Surveillance Team, PHE
Contains National Statistics data A® Crown copyright and database right 2020

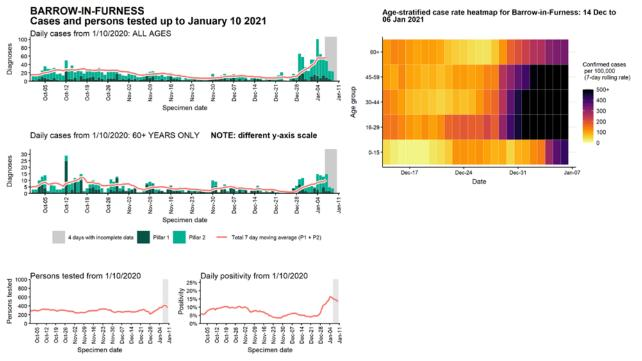
### Regional case numbers, testing numbers and positivity, North West: 01 Oct to 10 Jan 2021



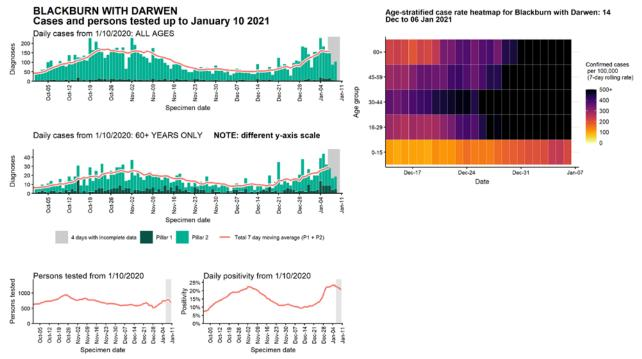
# Case numbers, testing numbers and positivity, Allerdale : 01 Oct to 10 Jan 2021



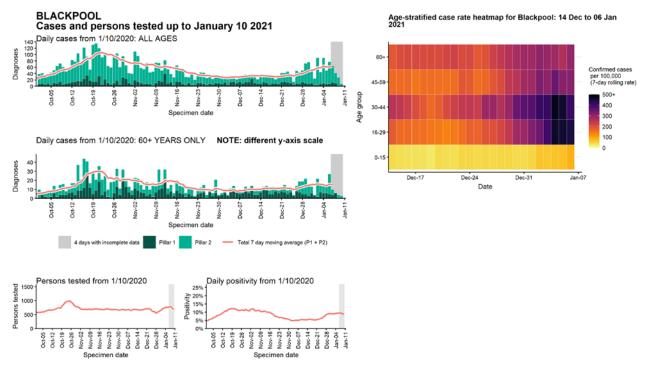
### Case numbers, testing numbers and positivity, Barrow-in-Furness : 01 Oct to 10 Jan 2021



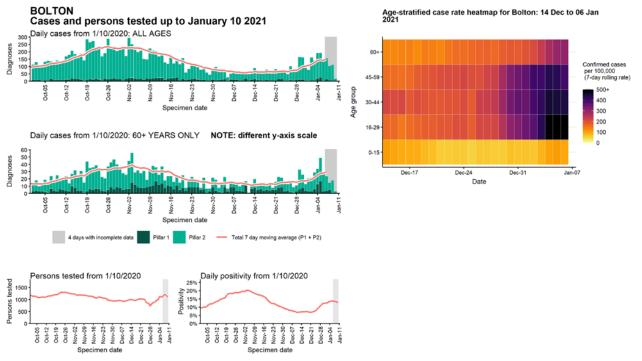
#### Case numbers, testing numbers and positivity, Blackburn with Darwen: 01 Oct to 10 Jan 2021



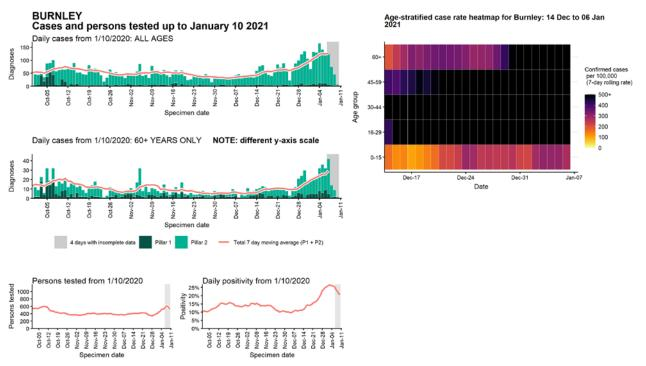
### Case numbers, testing numbers and positivity, Blackpool : 01 Oct to 10 Jan 2021



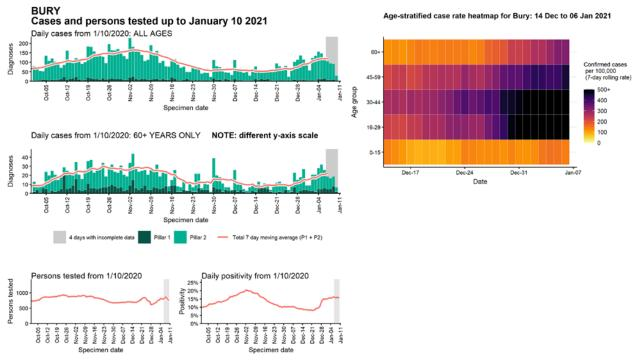
#### Case numbers, testing numbers and positivity, Bolton : 01 Oct to 10 Jan 2021



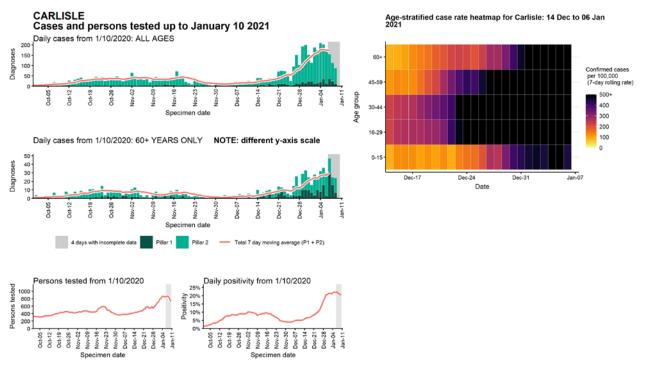
#### Case numbers, testing numbers and positivity, Burnley: 01 Oct to 10 Jan 2021



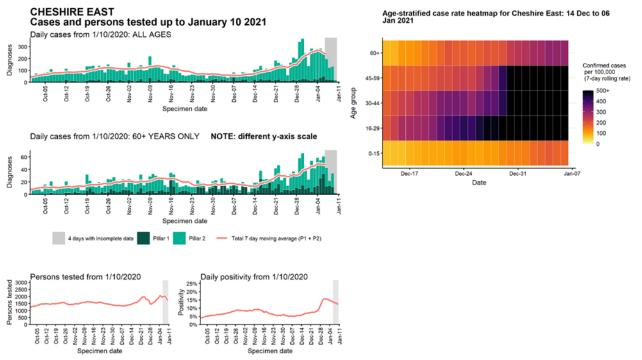
# Case numbers, testing numbers and positivity, Bury : 01 Oct to 10 Jan 2021



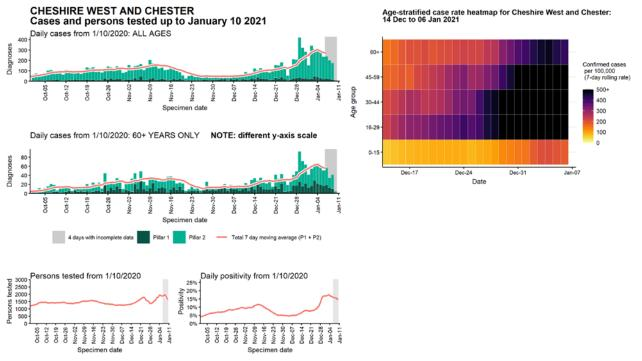
# Case numbers, testing numbers and positivity, Carlisle : 01 Oct to 10 Jan 2021



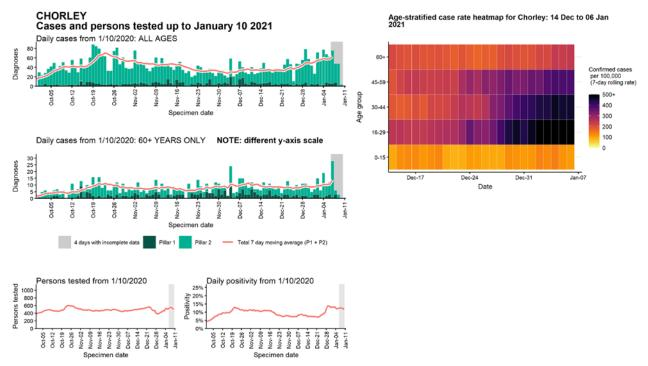
# Case numbers, testing numbers and positivity, Cheshire East: 01 Oct to 10 Jan 2021



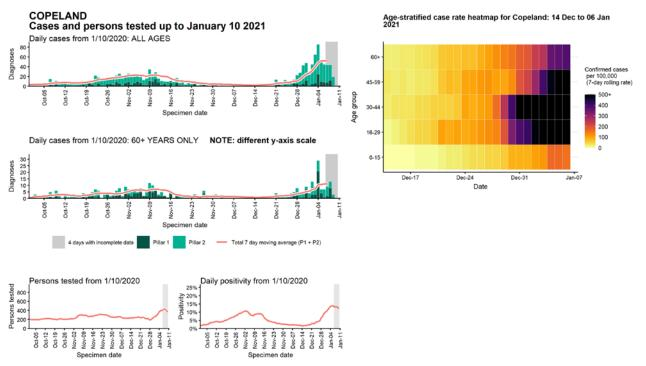
### Case numbers, testing numbers and positivity, Cheshire West and Chester: 01 Oct to 10 Jan 2021



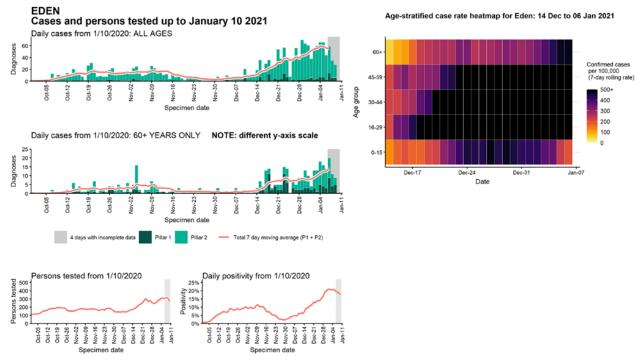
#### Case numbers, testing numbers and positivity, Chorley: 01 Oct to 10 Jan 2021



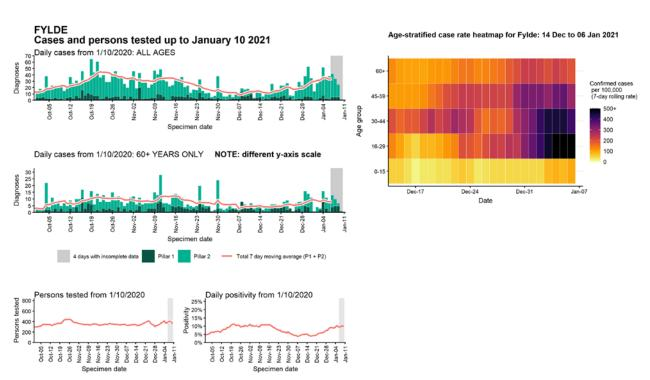
# Case numbers, testing numbers and positivity, Copeland : 01 Oct to 10 Jan 2021



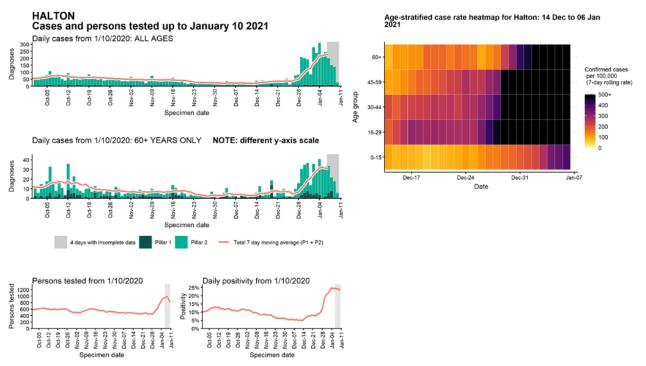
#### Case numbers, testing numbers and positivity, Eden: 01 Oct to 10 Jan 2021



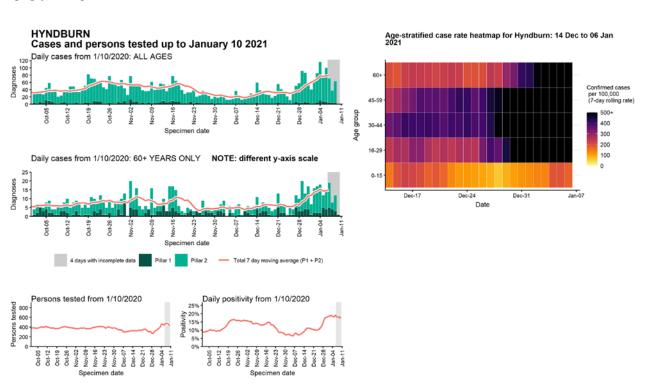
### Case numbers, testing numbers and positivity, Fylde: 01 Oct to 10 Jan 2021



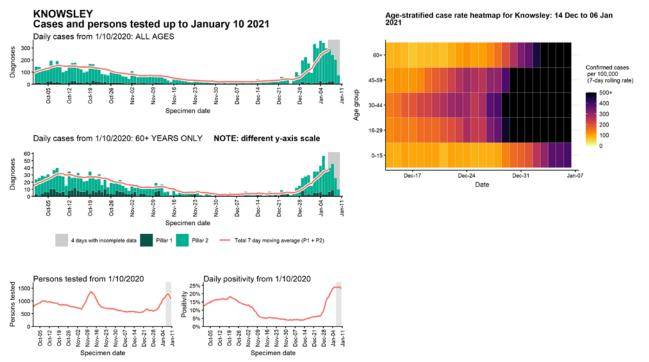
#### Case numbers, testing numbers and positivity, Halton: 01 Oct to 10 Jan 2021



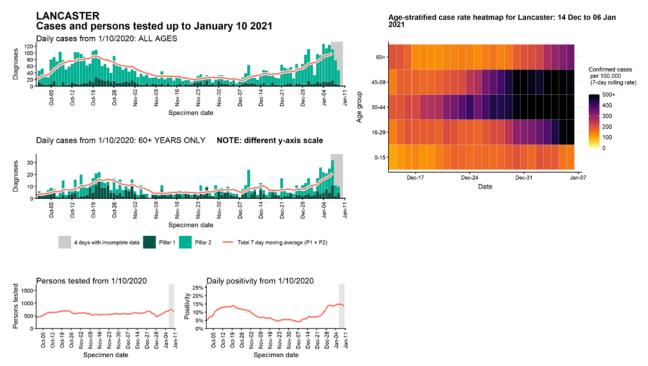
# Case numbers, testing numbers and positivity, Hyndburn : 01 Oct to 10 Jan 2021



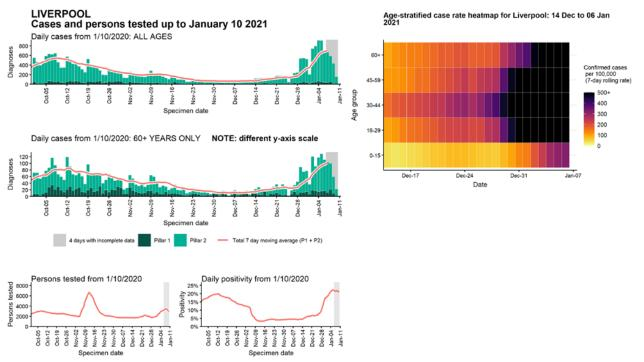
#### Case numbers, testing numbers and positivity, Knowsley: 01 Oct to 10 Jan 2021



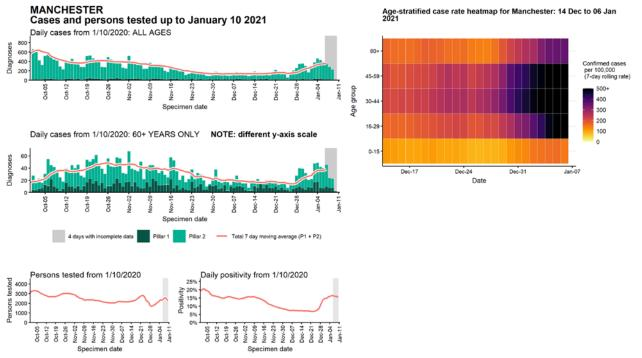
#### Case numbers, testing numbers and positivity, Lancaster : 01 Oct to 10 Jan 2021



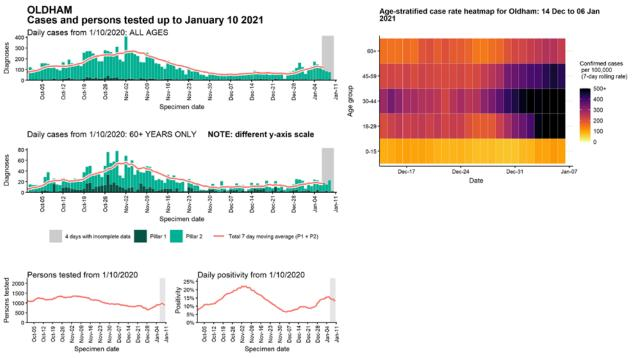
#### Case numbers, testing numbers and positivity, Liverpool : 01 Oct to 10 Jan 2021



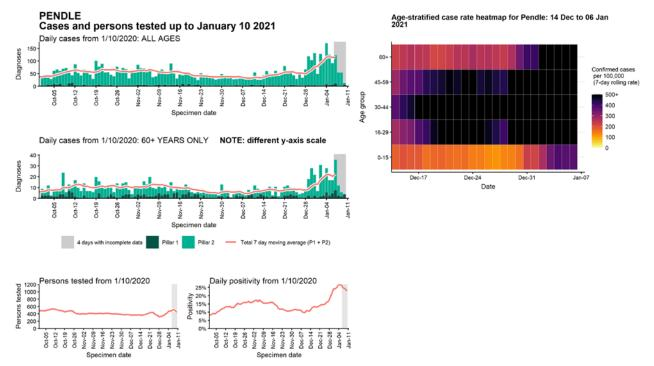
#### Case numbers, testing numbers and positivity, Manchester: 01 Oct to 10 Jan 2021



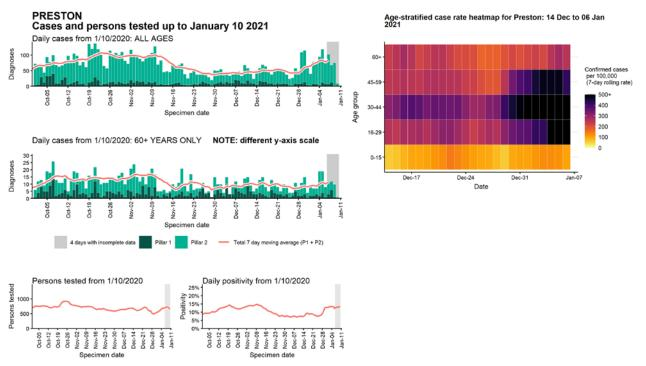
#### Case numbers, testing numbers and positivity, Oldham: 01 Oct to 10 Jan 2021



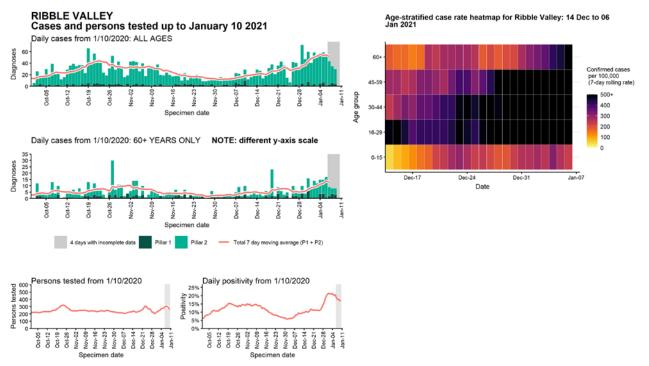
#### Case numbers, testing numbers and positivity, Pendle : 01 Oct to 10 Jan 2021



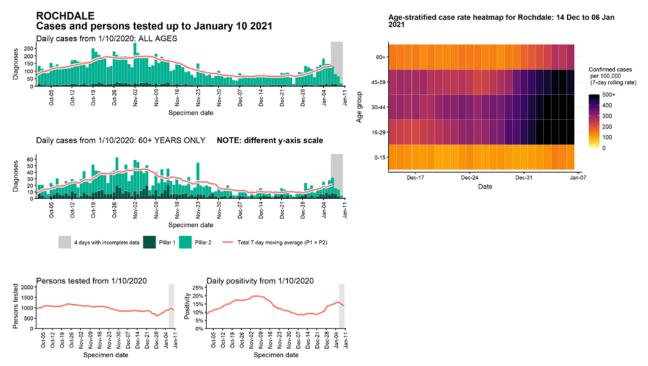
#### Case numbers, testing numbers and positivity, Preston: 01 Oct to 10 Jan 2021



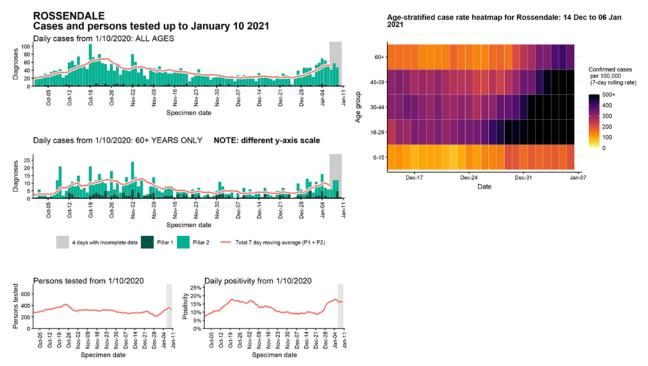
# Case numbers, testing numbers and positivity, Ribble Valley: 01 Oct to 10 Jan 2021



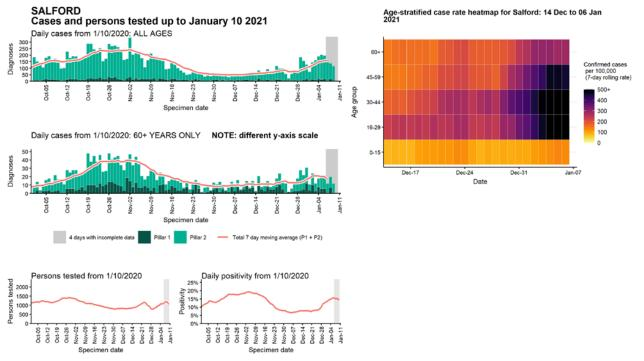
### Case numbers, testing numbers and positivity, Rochdale : 01 Oct to 10 Jan 2021



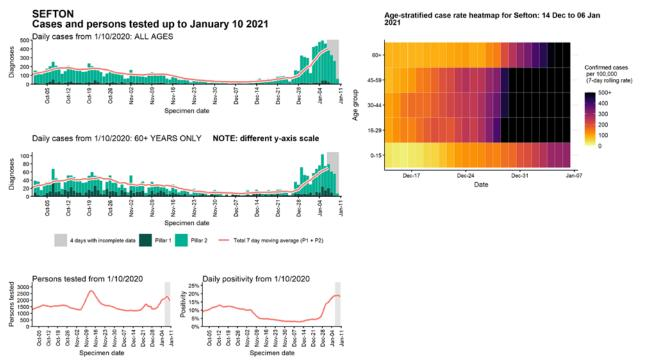
# Case numbers, testing numbers and positivity, Rossendale : 01 Oct to 10 Jan 2021



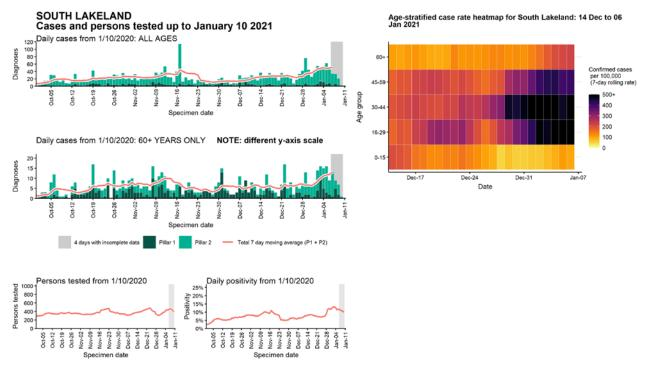
#### Case numbers, testing numbers and positivity, Salford : 01 Oct to 10 Jan 2021



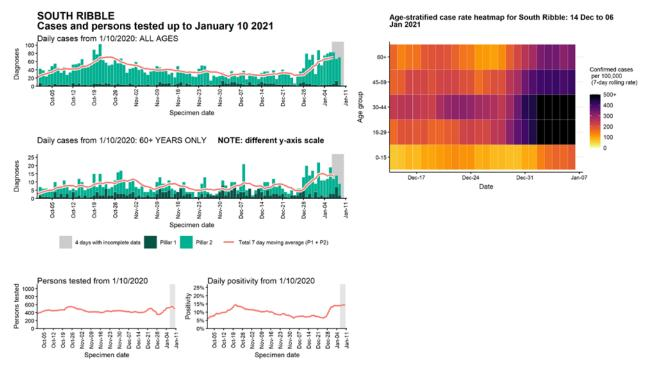
### Case numbers, testing numbers and positivity, Sefton : 01 Oct to 10 Jan 2021



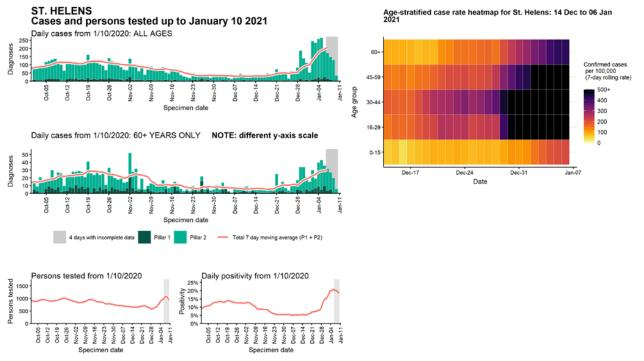
### Case numbers, testing numbers and positivity, South Lakeland: 01 Oct to 10 Jan 2021



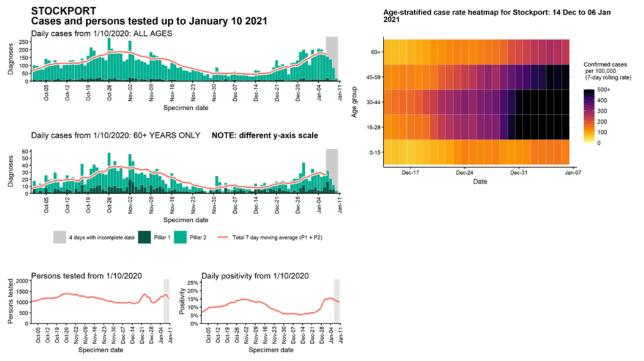
# Case numbers, testing numbers and positivity, South Ribble : 01 Oct to 10 Jan 2021



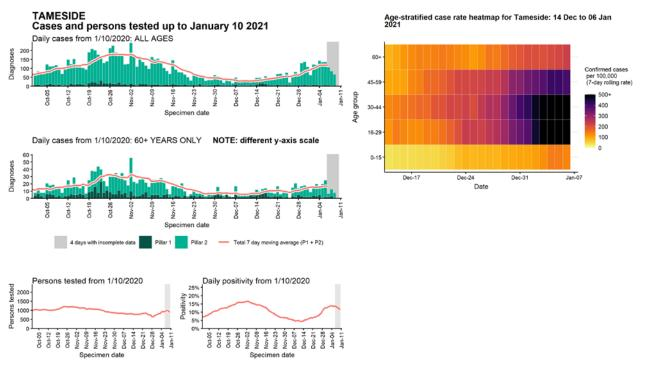
# Case numbers, testing numbers and positivity, St. Helens : 01 Oct to 10 Jan 2021



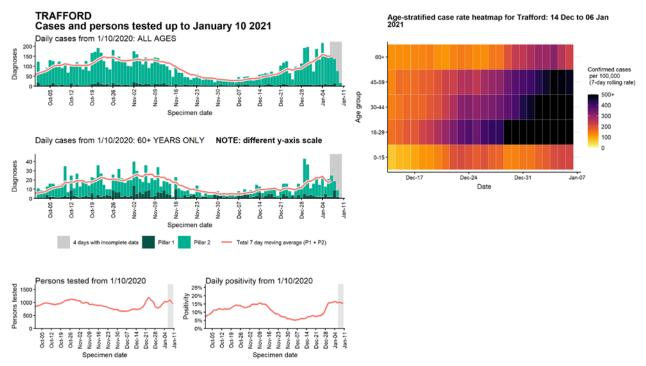
## Case numbers, testing numbers and positivity, Stockport : 01 Oct to 10 Jan 2021



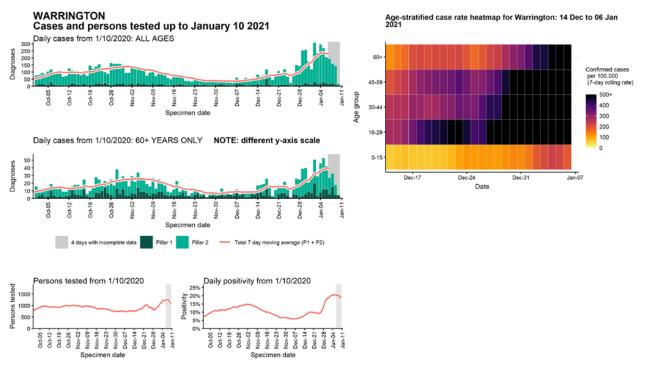
# Case numbers, testing numbers and positivity, Tameside : 01 Oct to 10 Jan 2021



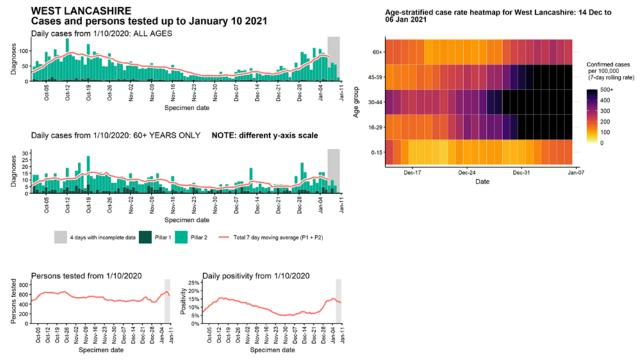
### Case numbers, testing numbers and positivity, Trafford : 01 Oct to 10 Jan 2021



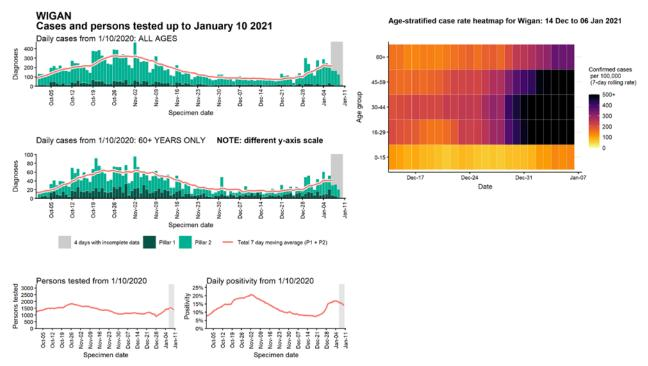
### Case numbers, testing numbers and positivity, Warrington: 01 Oct to 10 Jan 2021



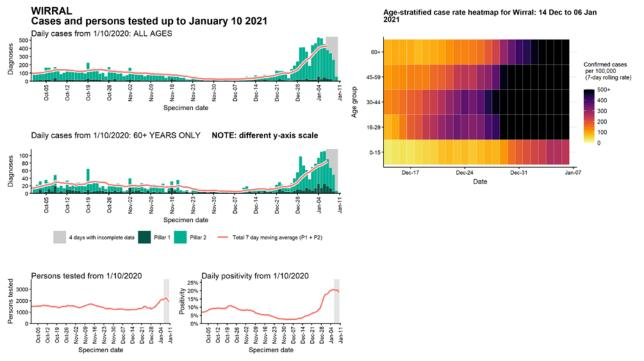
#### Case numbers, testing numbers and positivity, West Lancashire : 01 Oct to 10 Jan 2021



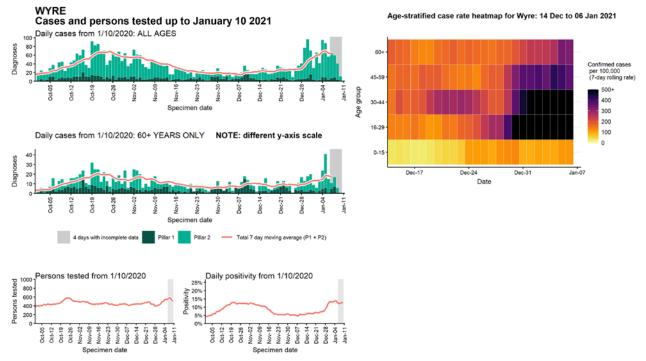
### Case numbers, testing numbers and positivity, Wigan : 01 Oct to 10 Jan 2021



# Case numbers, testing numbers and positivity, Wirral: 01 Oct to 10 Jan 2021



# Case numbers, testing numbers and positivity, Wyre : 01 Oct to 10 Jan 2021



#### © Crown copyright 2020

#### www.gov.uk/dhsc

This publication is licensed under the terms of the Open Government Licence v3.0 except where otherwise stated. To view this licence, visit <a href="mailto:nationalarchives.gov.uk/doc/open-government-licence/version/3">nationalarchives.gov.uk/doc/open-government-licence/version/3</a>

Where we have identified any third party copyright information you will need to obtain permission from the copyright holders concerned.

