WWW Public Health England

National Ambulance

Syndromic Surveillance System: England

15 December 2020

In This Issue:

Key messages

Data summary Indicators by

syndrome:

COVID-19-like

traumatic

arrest

Chest pain

poisoning

out

Syndromic indicators at a glance

Total syndromic calls

Breathing problems

Heat/cold exposure Falls/ back injuries -

Cardiac/ respiratory

Overdose/ ingestion/

Unconscious/ passing

Introduction to charts Notes and further information

Acknowledgements

Year: 2020 Week: 50

Key messages

Data to: 13 December 2020

COVID-19-like and breathing problem ambulance calls increased during week 50 (figures 2 and 3).

Note: during the COVID-19 pandemic, patients with COVID-19 symptoms are generally advised to initially access a COVID-19 test through the national COVID-19 testing programme. This is likely to result in lower numbers of patients accessing health advice as monitored through syndromic surveillance systems. Syndromic data should therefore be interpreted with some caution and in the context of other COVID-19 monitoring data sources. Please see the <u>notes for information</u> about the NASS COVID-19-like syndromic indicator including important caveats around the interpretation of this indicator.

A Cold Watch System operates in England from 1 November to 31 March each year. As part of the Public Health England Cold Weather Plan for England the PHE Real-time Syndromic Surveillance Team will be monitoring the impact of cold weather on syndromic surveillance data during this period.

Cold weather alert level (current reporting week): 1/2 Winter preparedness / alert & readiness

http://www.metoffice.gov.uk/weather/uk/coldweatheralert/

Syndromic indicators at a glance:

Indicator		Calls*	Trend [†]	Level [‡]
COVID-19-like		10,113	increasing	-
Breathing problems		10,728	increasing	below baseline levels
Heat/ cold exposure		58	no trend	similar to baseline levels
Falls/ back injuries - traumatic		14,982	increasing	similar to baseline levels
Cardiac	Cardiac/ respiratory arrest	2,293	increasing	similar to baseline levels
	Chest pain	9,764	no trend	below baseline levels
Overdose/ ingestion/ poisoning		3,342	no trend	similar to baseline levels
Unconscious/ passing out		6,911	increasing	below baseline levels

* Number of syndromic calls received by PHE in the reporting week

[†] Trend is defined as the overall activity over the last few weeks

 ‡ Current activity in comparison to historical baselines, which have been constructed using data from 1 January 2018

Day	Trusts*	Week 50
Monday	10	15,585
Tuesday	10	14,878
Wednesday	10	15,140
Thursday	10	15,552
Friday	10	16,166
Saturday	10	14,822
Sunday	10	14,105
Total	(max) 10	106,248

Data summary:

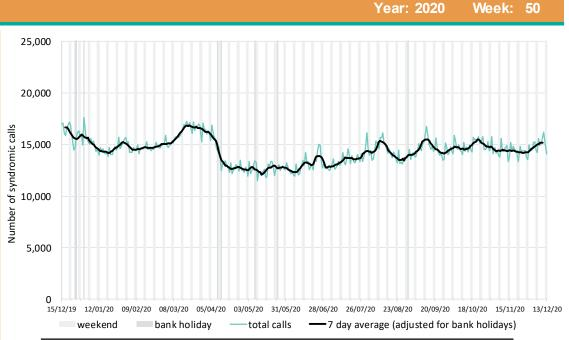
Daily total syndromic counts and number of English ambulance trusts for which data is included in this bulletin.

* Ambulance Trusts (England) submitting daily syndromic surveillance data included in report

15 December 2020

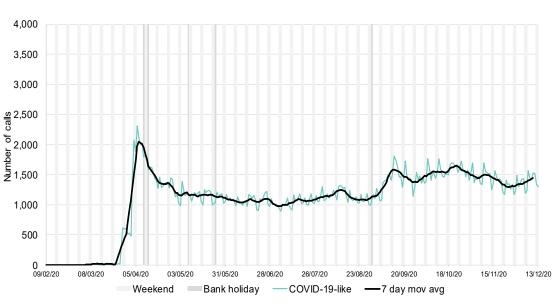
1: Total syndromic calls.

The total number of syndromic calls recorded each day, all ages, England.



2: 'COVID-19-like' calls.

Daily number of calls (and 7-day moving average*) that use the 'pandemic/epidemic/ outbreak' chief complaint category, England. This is related to patients reporting COVID-19-like symptoms but is not a count of COVID-19 cases. **Please see the notes section for further information and caveats about this indicator**.



Intentionally left blank

* 7-day moving average adjusted for bank holidays.

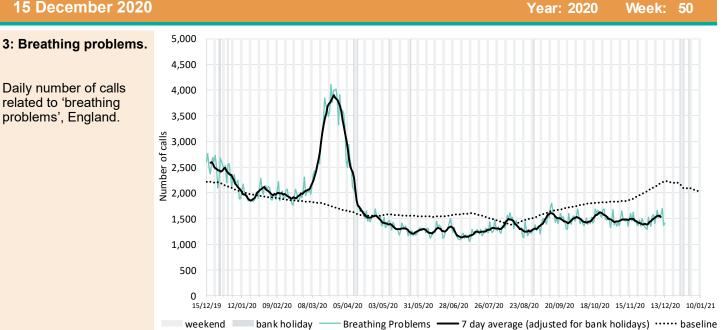
Ambulance

15 December 2020

Daily number of calls

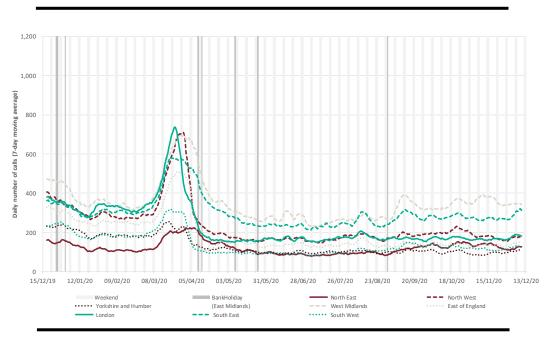
related to 'breathing problems', England.

Ambulance



3a: Breathing problems calls by PHE Centre.

Number of daily breathing problems calls by PHE Centre, shown as a 7-day moving average*. Please note: East Midlands is not included as no breathing problems calls are received.



Intentionally blank

* 7-day moving average adjusted for bank holidays.

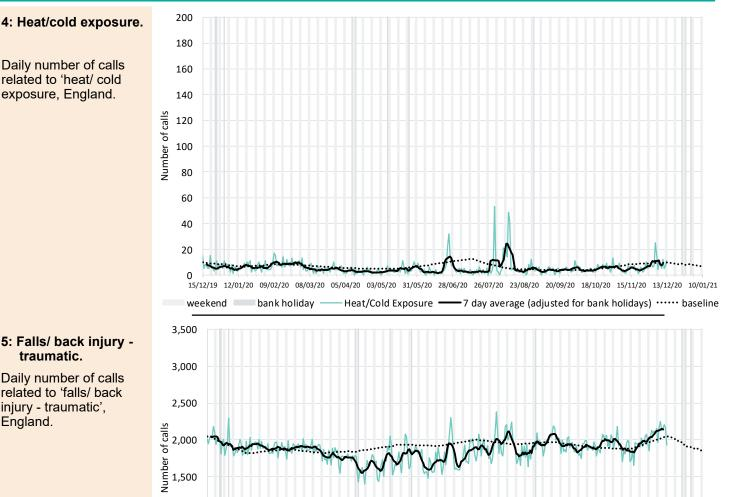
鯋 Public Health England

15 December 2020

Ambulance

Year: 2020 Week: 50

7 day average (adjusted for bank holidays) ······ baseline



5: Falls/ back injury traumatic.

Daily number of calls related to 'falls/ back injury - traumatic', England.

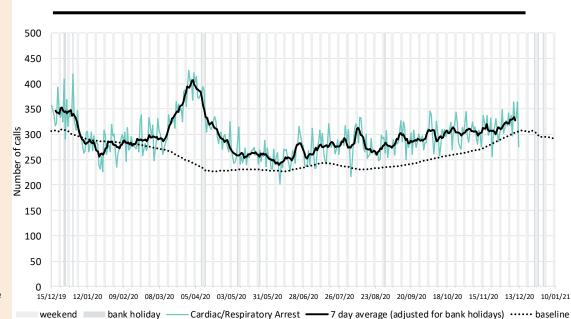
1,000

500

0

weekend

bank holiday



Falls/Back Injuries - Traumatic

15/12/19 12/01/20 09/02/20 08/03/20 05/04/20 03/05/20 31/05/20 28/06/20 26/07/20 23/08/20 20/09/20 18/10/20 15/11/20 13/12/20 10/01/21

6: Cardiac/respiratory arrest.

Daily number of calls related to 'cardiac/ respiratory arrest', England.



15 December 2020

7: Chest pain.

Daily number of calls related to 'chest pain', England.

8: Overdose/ingestion/ poisoning.

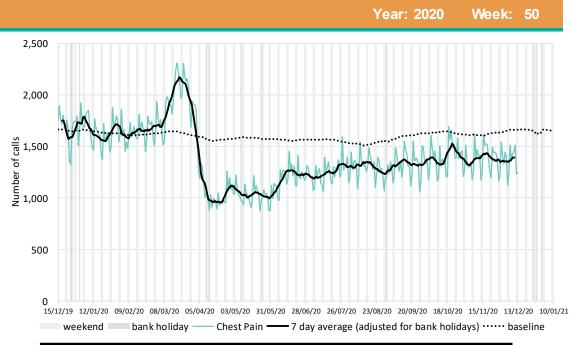
Daily number of calls related to 'overdose/ ingestion/ poisoning', England.

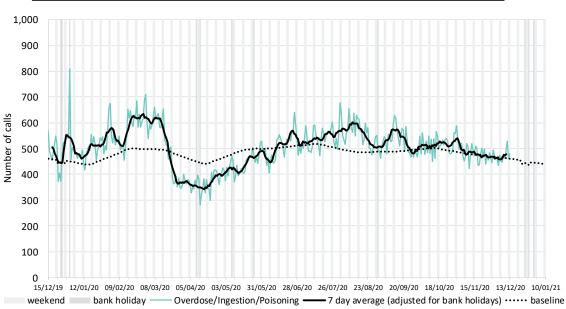
9: Unconscious/ passing out.

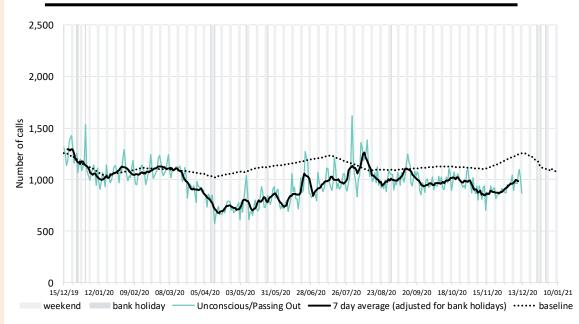
Daily number of calls related to 'unconscious', England.

* 7-day moving average adjusted for bank holidays.









Ambulance

15 December 2020 Year: 2020 Week: 50					
COVID-19-like ambulance calls:	• During March 2020 ambulance trusts started using a 'Pandemic/Epidemic/Outbreak' triage card to assess potential COVID-19 patients. Calls using this 'Pandemic' triage are now presented in this bulletin as ' COVID-19-like ' calls.				
	• When the Pandemic triage was introduced the number of syndromic indicator calls e.g. breathing problems decreased, reflecting the increased use of the pandemic triage.				
	• Please note that these ambulance calls are not an absolute count of COVID-19 cases assessed by ambulance trusts: not all ambulance trusts use the Pandemic triage card; other chief complaint categories and local codes are also used to triage potential COVID-19 patients.				
	• The 'COVID-19-like' call data presented in this bulletin should therefore be used to monitor trends in calls and not numbers.				
Introduction to charts:	• A 7-day moving average (adjusted for bank holidays) is overlaid on the daily data reported in each chart, unless specified.				
	• Baselines have been constructed using historical data since 1 January 2018 however they currently exclude data from 2020 due to the COVID-19 pandemic affecting ambulance services patient health care seeking behaviour.				
Notes and further information:	• National ambulance syndromic surveillance (NASS) call data are analysed by the Real- time Syndromic Surveillance Team (ReSST) on a daily basis to identify national and regional trends. A statistical algorithm underpins each syndromic surveillance system, routinely identifying activity that has increased significantly or is statistically significantly high for the time of year. Results from these daily analyses are assessed by the ReSST, along with analysis by age group, and anything deemed of public health importance is alerted by the team.				
	Coverage:				
	 Total syndromic calls includes all calls where the chief presenting complaint can be mapped to one of the syndromic indicators monitored by Public Health England. 				
	Some indicators are not routinely presented in this report.				
	• Total syndromic calls is lower than the total number of calls received by ambulance trusts.				
	Description of included NASS indicators:				
	Breathing Problems: persons finding it difficult to breathe.				
	Heat/Cold Exposure: heat or cold exposure.				
	 Falls/Back Injuries - traumatic: persons falling or having a back injury. 				
	 Cardiac/Respiratory Arrest: persons who have stopped or have ineffective breathing or/and no pulse. 				
	Chest Pain: persons experiencing chest pain or chest discomfort.				
	Overdose/Ingestion/Poisoning: overdoses, ingestion of a substance or poisoning.				
Acknowledgements:	Unconscious/Passing out: persons who are unconscious, not alert or fainting.				
	We would like to thank:				
	 North East, North West, Yorkshire, East Midlands, West Midlands, East of England, London, South East Coast, South Central, and South Western NHS Ambulance Trusts for submitting anonymised, daily data to the National Ambulance Syndromic Surveillance system. 				
	• The Association of Ambulance Chief Executives for their support in establishing NASS.				
Contact ReSST: syndromic.surveillance	Produced by: PHE Real-time Syndromic Surveillance Team				
@phe.gov.uk	Web. https://www.gov.uk/government/collections/syndromic-surveillance-systems-and-analyses				

Web: https://www.gov.uk/government/collections/syndromic-surveillance-systems-and-analyses