

# North East: lower tier local authority watchlist – epidemiological charts

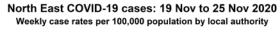
Produced 30 November 2020

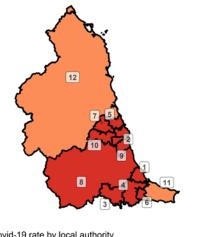
#### **NOTES**

- This data is provided by Public Health England for the purpose of monitoring and supporting the management of Covid-19 infections in Local Authorities.
- The reports are produced using 2019 ONS population data
- If you would like to know the weekly trend for the case rate charts and persons tested chart please see Lower-tier local authority watchlist.

# Weekly case rate per 100,000 population by local authority: 19 Nov to 25 Nov 2020

Rank	Local Authority	Case Rate (per 100,000)	Number of cases (1 week)
1	Hartlepool	265.8	249
2	South Tyneside	265.6	401
3	Darlington	247.2	264
4	Stockton-on- Tees	241.7	477
5	North Tyneside	240.0	499
6	Middlesbrough	221.3	312
7	Newcastle upon Tyne	216.6	656
8	County Durham	212.4	1126
9	Sunderland	209.9	583
10	Gateshead	201.9	408
11	Redcar and Cleveland	194.7	267
12	Northumberland	189.8	612



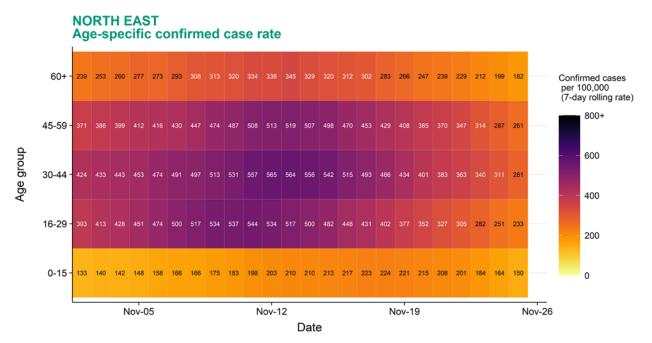




Data from SGSS; Pillar 1 and 2 testing. Figure by Outbreak Surveillance Team, Public Health England.

Contains National Statistics data including 2019 population estimates © Crown copyright and database right 2020

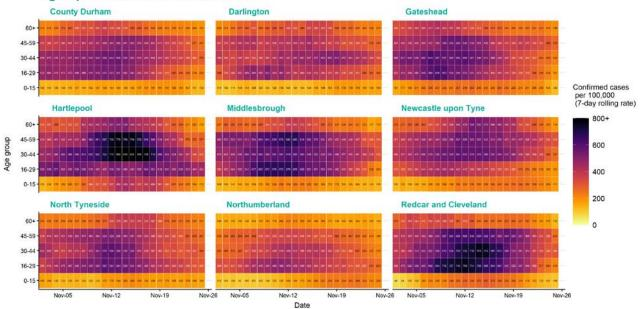
# Age-stratified heatmap of weekly case rate for North East : 02 Nov to 25 Nov 2020



Source: Case data from SGSS. Produced by Outbreak Surveillance Team, PHE Contains National Statistics data © Crown copyright and database right 2020

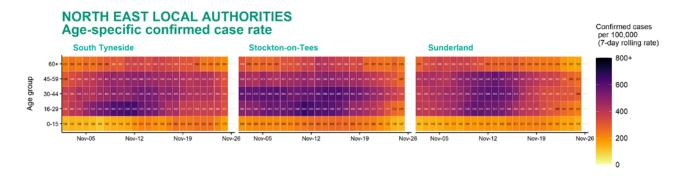
# Age-stratified heatmap of weekly case rate by local authority for North East: 02 Nov to 25 Nov 2020

### NORTH EAST LOCAL AUTHORITIES Age-specific confirmed case rate



Source: Case data from SGSS. Produced by Outbreak Surveillance Team, PHE
Contains National Statistics data © Crown copyright and database right 2020

# Age-stratified heatmap of weekly case rate by local authority for North East: 02 Nov to 25 Nov 2020



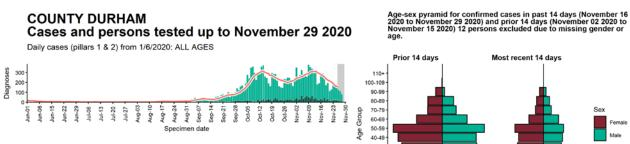
Date

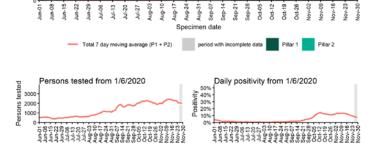
Source: Case data from SGSS. Produced by Outbreak Surveillance Team, PHE

Contains National Statistics data © Crown copyright and database right 2020

#### Daily cases, persons tested and positivity, County Durham: 01 June to 29 Nov 2020

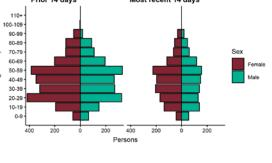
NOTE: different y-axis scale





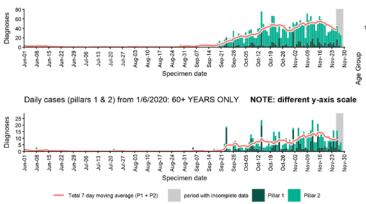
Daily cases (pillars 1 & 2) from 1/6/2020: 60+ YEARS ONLY

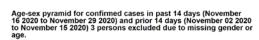
**COUNTY DURHAM** 

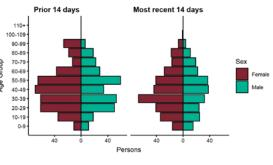


# Daily cases, persons tested and positivity, Darlington : 01 June to 29 Nov 2020

### DARLINGTON Cases and persons tested up to November 29 2020 Daily cases (pillars 1 & 2) from 1/6/2020: ALL AGES







Persons tested from 1/6/2020

Daily positivity from 1/6/2020

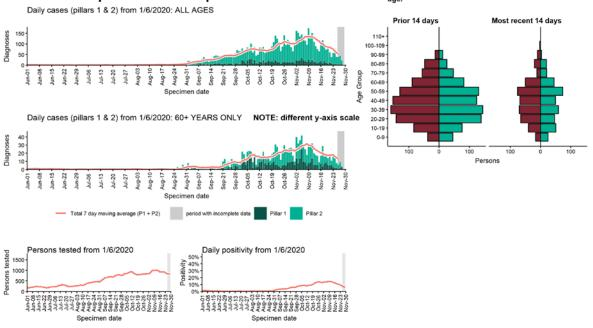
All 4005

Daily positivity from 1/6/2020

# Daily cases, persons tested and positivity, Gateshead : 01 June to 29 Nov 2020

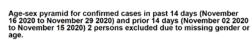
### GATESHEAD Cases and persons tested up to November 29 2020

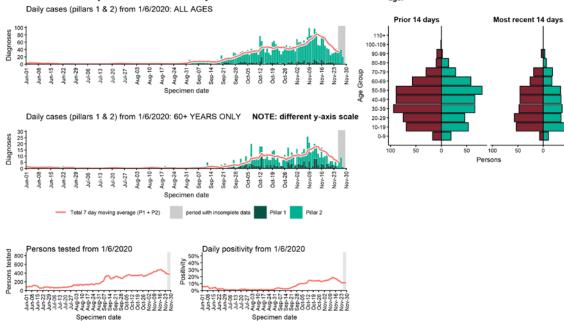
Age-sex pyramid for confirmed cases in past 14 days (November 16 2020 to November 29 2020) and prior 14 days (November 02 2020 to November 15 2020) 3 persons excluded due to missing gender or age.



# Daily cases, persons tested and positivity, Hartlepool : 01 June to 29 Nov 2020

#### HARTLEPOOL Cases and persons tested up to November 29 2020

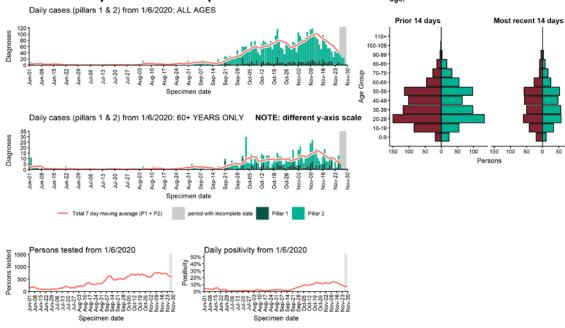




# Daily cases, persons tested and positivity, Middlesbrough: 01 June to 29 Nov 2020

### MIDDLESBROUGH Cases and persons tested up to November 29 2020

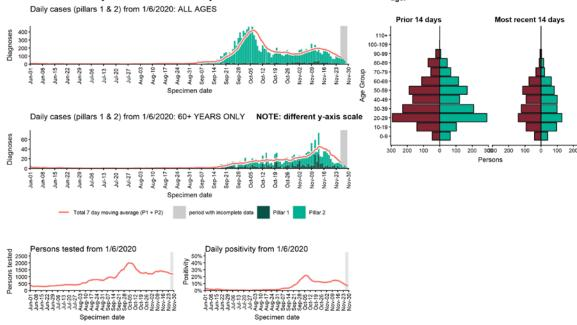
Age-sex pyramid for confirmed cases in past 14 days (November 16 2020 to November 29 2020) and prior 14 days (November 02 2020 to November 15 2020) 6 persons excluded due to missing gender or age.



# Daily cases, persons tested and positivity, Newcastle upon Tyne : 01 June to 29 Nov 2020

#### NEWCASTLE UPON TYNE Cases and persons tested up to November 29 2020

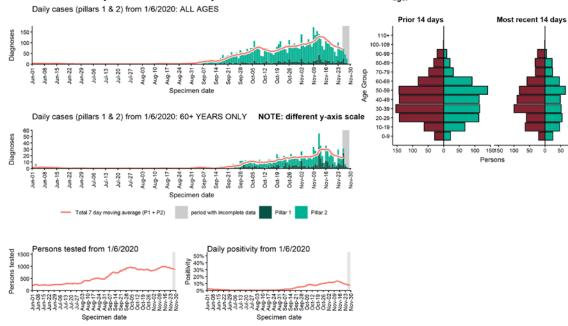




# Daily cases, persons tested and positivity, North Tyneside : 01 June to 29 Nov 2020

### NORTH TYNESIDE Cases and persons tested up to November 29 2020

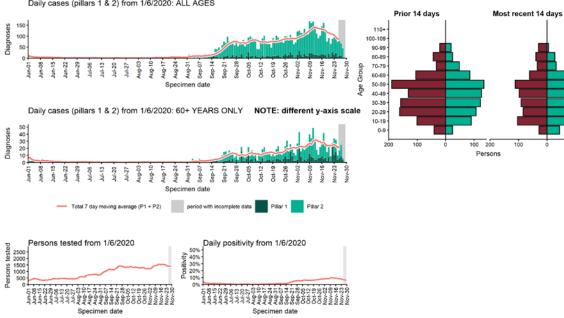
Age-sex pyramid for confirmed cases in past 14 days (November 16 2020 to November 29 2020) and prior 14 days (November 02 2020 to November 15 2020) 3 persons excluded due to missing gender or age.



# Daily cases, persons tested and positivity, Northumberland : 01 June to 29 Nov 2020

# NORTHUMBERLAND Cases and persons tested up to November 29 2020 Daily cases (pillars 1 & 2) from 1/6/2020: ALL AGES

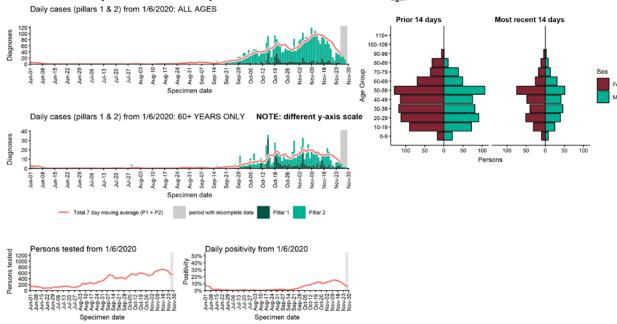
Age-sex pyramid for confirmed cases in past 14 days (November 16 2020 to November 29 2020) and prior 14 days (November 02 2020 to November 15 2020) 5 persons excluded due to missing gender or age.



# Daily cases, persons tested and positivity, Redcar and Cleveland : 01 June to 29 Nov 2020

### REDCAR AND CLEVELAND Cases and persons tested up to November 29 2020

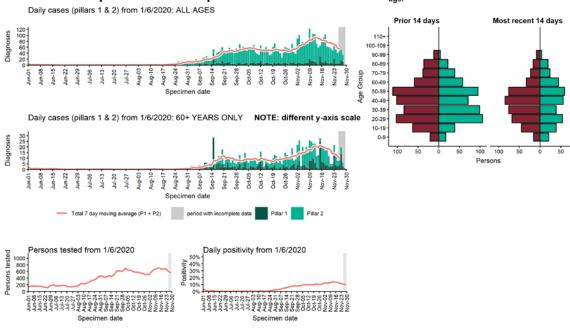




# Daily cases, persons tested and positivity, South Tyneside : 01 June to 29 Nov 2020

#### SOUTH TYNESIDE Cases and persons tested up to November 29 2020

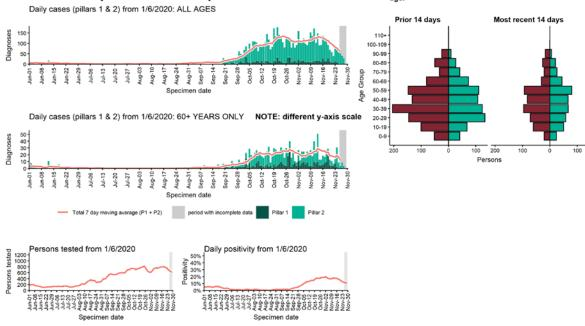
Age-sex pyramid for confirmed cases in past 14 days (November 16 2020 to November 29 2020) and prior 14 days (November 02 2020 to November 15 2020) 8 persons excluded due to missing gender or age.



# Daily cases, persons tested and positivity, Stockton-on-Tees: 01 June to 29 Nov 2020

### STOCKTON-ON-TEES Cases and persons tested up to November 29 2020

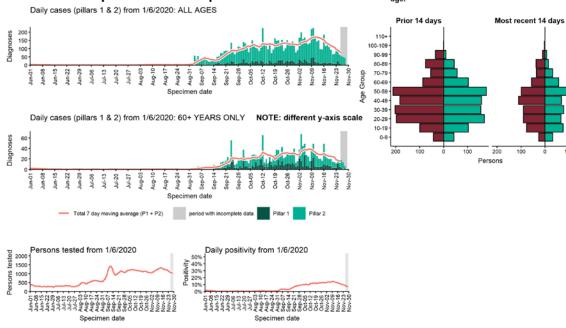
Age-sex pyramid for confirmed cases in past 14 days (November 16 2020 to November 29 2020) and prior 14 days (November 02 2020 to November 15 2020) 8 persons excluded due to missing gender or age.



# Daily cases, persons tested and positivity, Sunderland : 01 June to 29 Nov 2020

### SUNDERLAND Cases and persons tested up to November 29 2020

Age-sex pyramid for confirmed cases in past 14 days (November 16 2020 to November 29 2020) and prior 14 days (November 02 2020 to November 15 2020) 7 persons excluded due to missing gender or age.



#### © Crown copyright 2020

#### www.gov.uk/dhsc

This publication is licensed under the terms of the Open Government Licence v3.0 except where otherwise stated. To view this licence, visit <a href="mailto:nationalarchives.gov.uk/doc/open-government-licence/version/3">nationalarchives.gov.uk/doc/open-government-licence/version/3</a>

Where we have identified any third party copyright information you will need to obtain permission from the copyright holders concerned.

