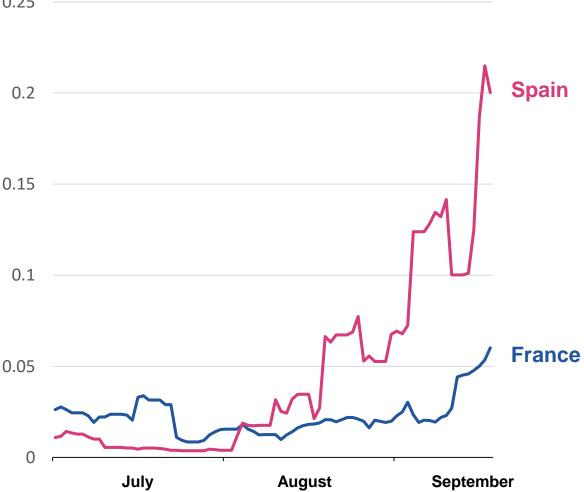


September

### Daily fatalities per 100,000 population

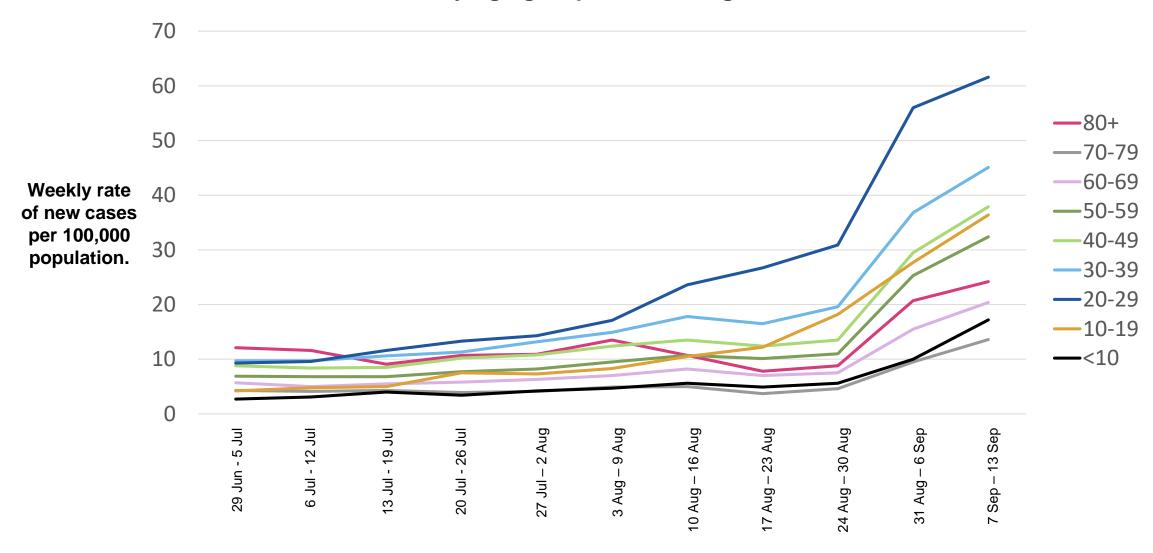
(seven day average)



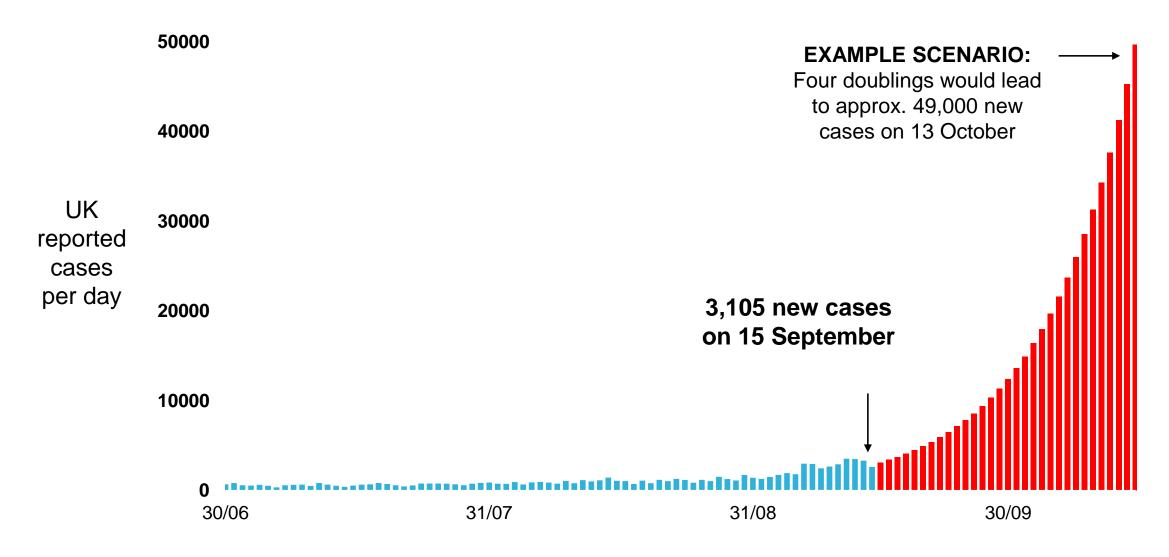
August

July

# England, estimate of weekly rate of new cases per 100,000 population, by age group from testing data.



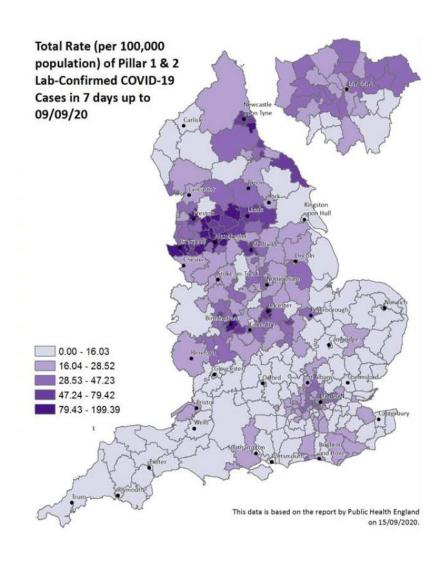
#### If doubling occurred every seven days what would it look like?

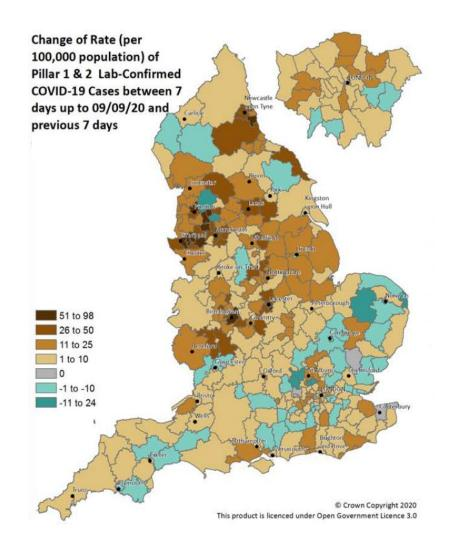


## Fewer than 8% of people overall have developed antibodies to the virus

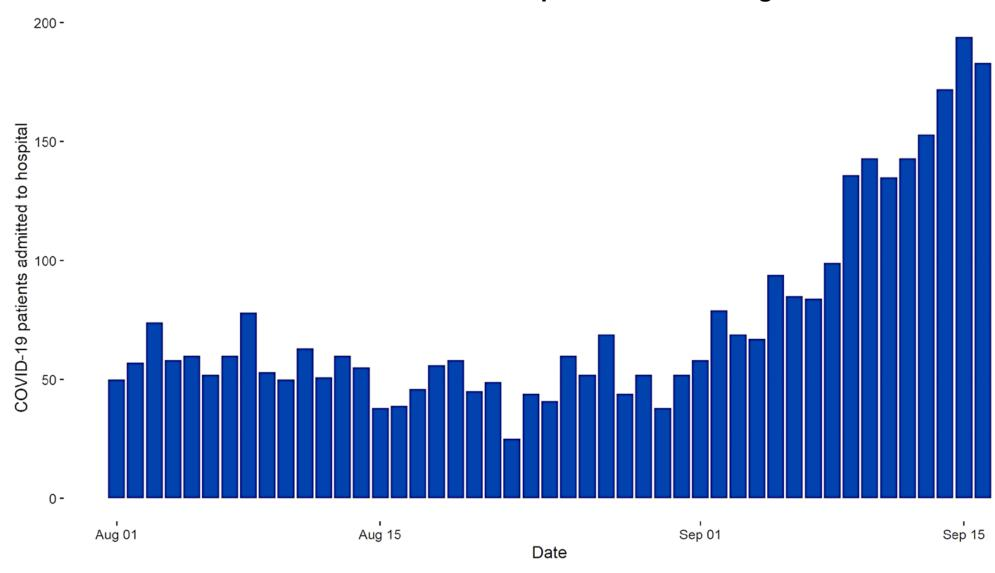
Study	ONS	REACT-2, Round 1	Biobank	NHSBT
Testing period	26 April – 8 Sept	20 June – 13 July	27 May – 6 July	16 Aug
Percentage of people testing positive for antibodies to SARS-CoV-2	6.2 %	6.0 %	7.1 %	5.5 %

#### Geographical spread of COVID-19 in England





# Estimated new COVID-19 inpatient cases in England



#### **Progress on vaccines**

Over 240 vaccine candidates globally

Over 40 in clinical trials

9 in large Phase 3 or 2/3 trials

> London School of Hygiene and Tropical Medicine: Vaccine landscape

#### **UK has also committed to join COVAX:**

An international initiative supporting discovery, manufacture and fair distribution of Covid-19 vaccines worldwide

## **Vaccines with UK Supply Agreements**

Vaccine Type	Vaccine Developer	
mRNA	BioNTech/ Pfizer	
Adenoviral	Oxford/ AstraZeneca	
	Janssen	
Protein Adjuvant	Novavax	
1 Totom 7 Kajavant	GlaxoSmithKline/ Sanofi Pasteur	
Inactivated Whole Virus	Valneva	
Prophylactic neutralising antibodies	AstraZeneca	