## The weekly surveillance report in England

Coronavirus (COVID-19)

weekly data: **09 September 2020** to **15 September 2020** 

Breakdown of testing by Pillars of the UK Government's COVID-19 testing programme:

**Pillar 1 + 2** 

combined data from both Pillar 1 and Pillar 2 of the UK Government's COVID-19 testing programme

Pillar 1

data from swab testing in PHE labs and NHS hospitals for those with a clinical need, and health and care workers

Pillar 2 data from swab testing for the wider population, as set out in government guidance

Pillar 4

data from swab testing for PHE, the Office for National Statistics (ONS), research, academic, and scientific partners

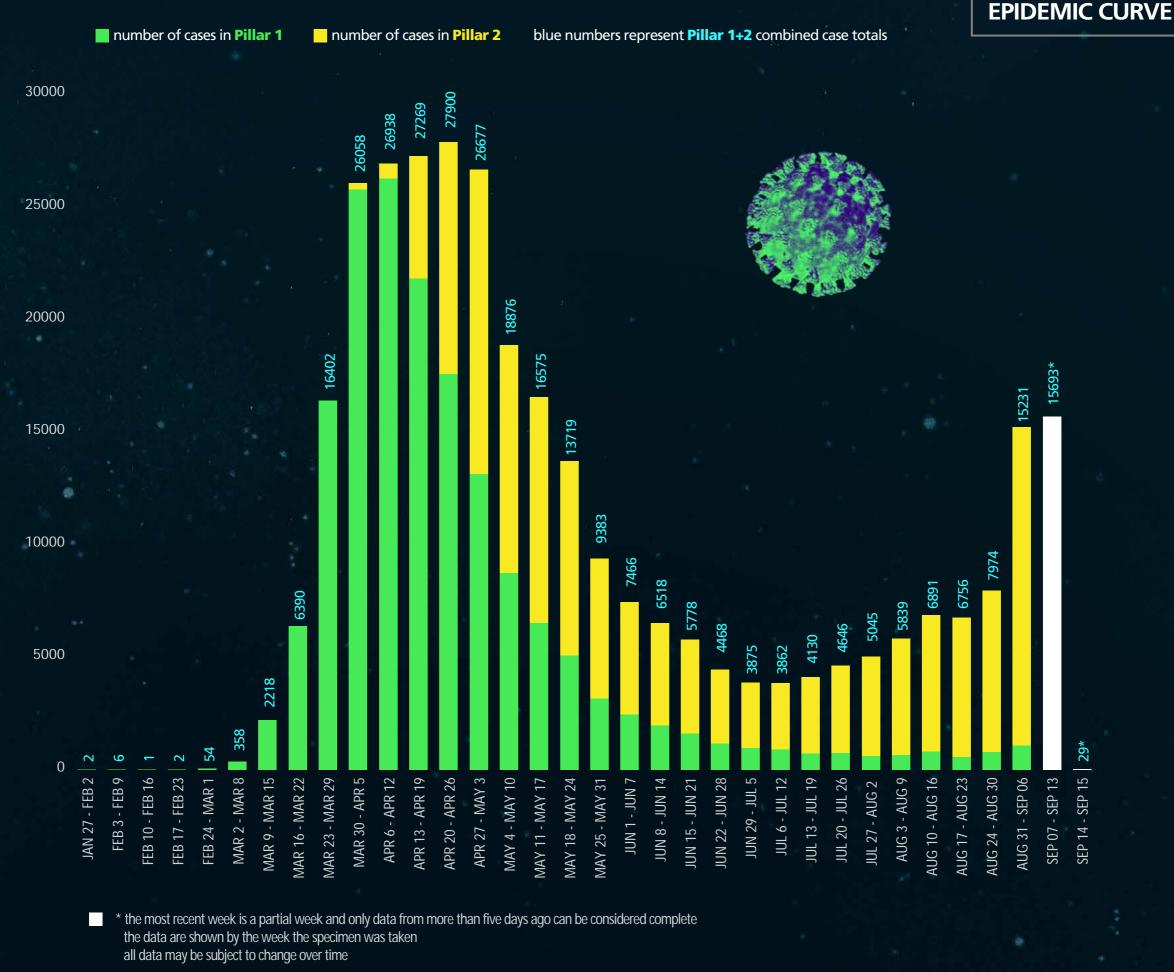
## **Cases data**

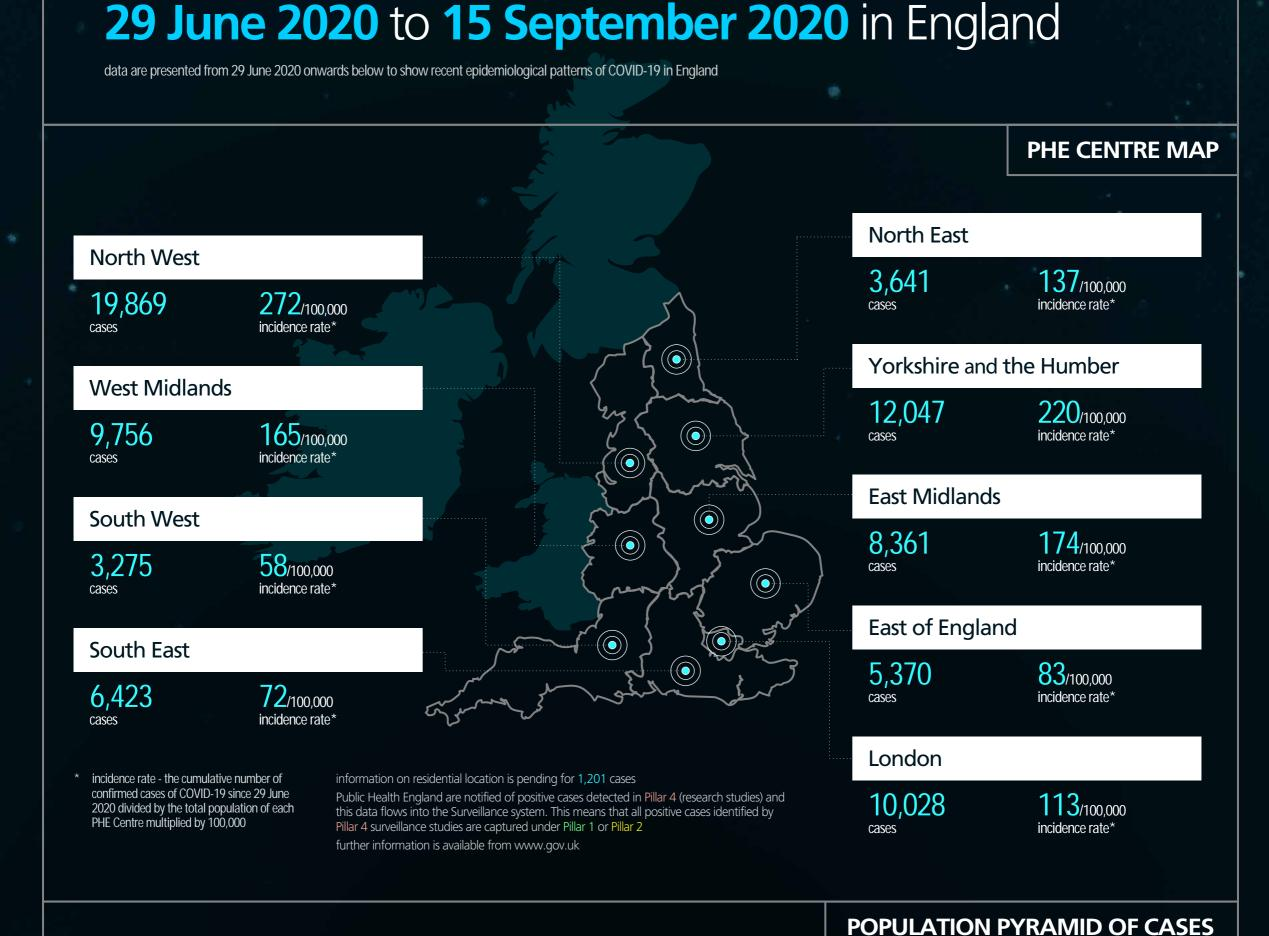
total number of COVID-19 cases since 30 January 2020 (Pillar 1+2) 323,029

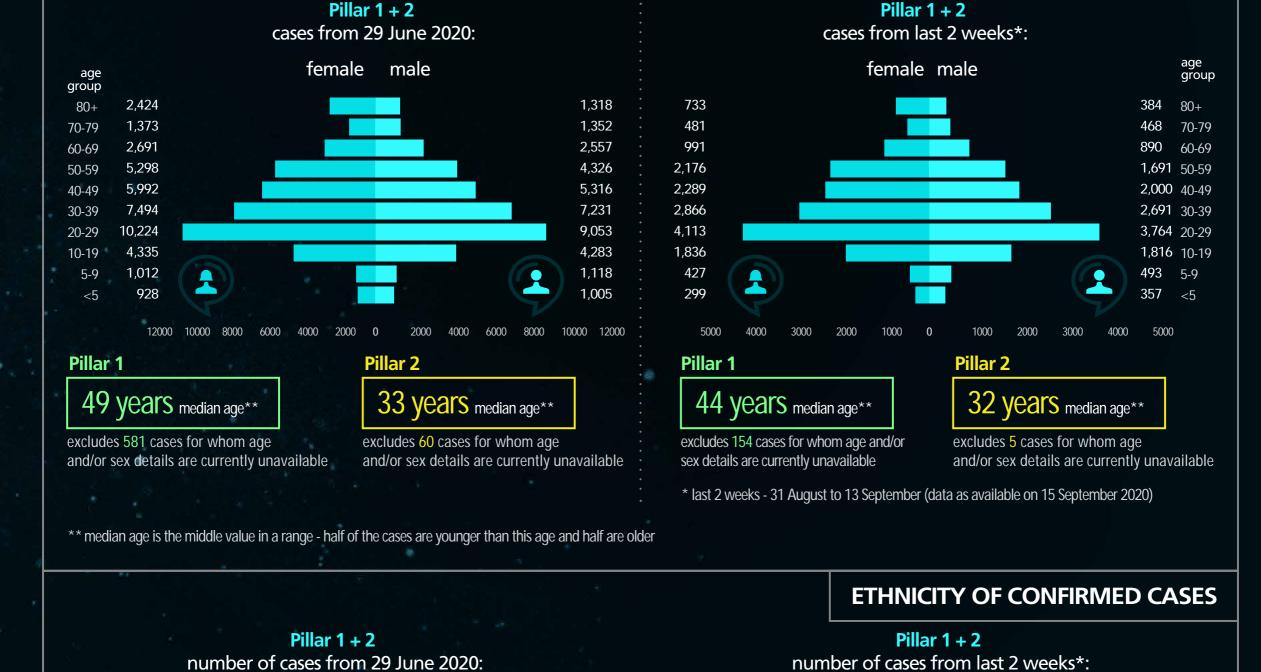
cumulative data from:

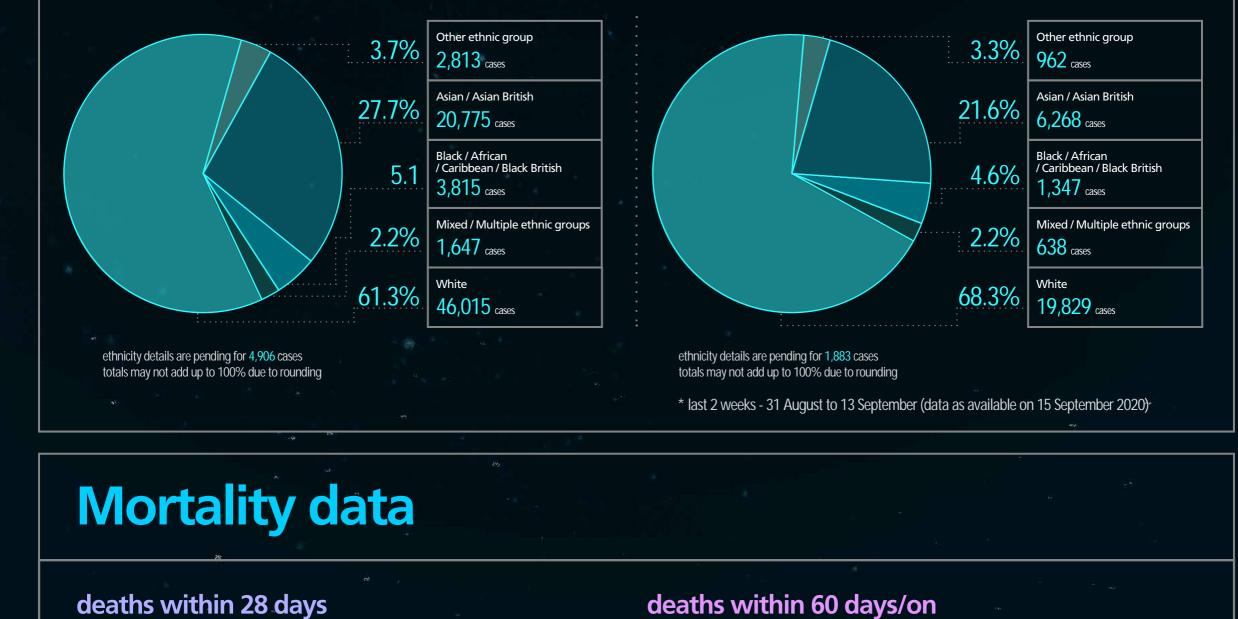
number of COVID-19 cases since 29 June 2020 (Pillar 1+2) number of COVID-19 cases reported from this week: 09 - 15 September 2020 (Pillar 1+2)

18,660











total no. of deaths since 30 January 2020

number of COVID-19 deaths since 29 June 2020

a death in a person with a laboratory-confirmed positive COVID-19 test and who died within (equal to or less than)

28 days of the first positive specimen date

deaths within 28 days, (Pillar 1+2)

deaths within 60 days/on death certificate, (Pillar 1+2) number of COVID-19 deaths since 29 June 2020

a death in a person with a laboratory-confirmed positive COVID-19

test and who either died within 60 days of the first specimen date or who died more than 60 days after the first specimen date, only if

total no. of deaths since 30 January 2020

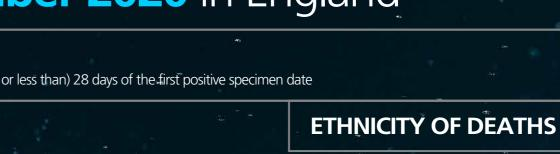
deaths within 60 days/on death certificate, (Pillar 1+2)

death certificate

COVID-19 is mentioned on the death certificate

deaths within 60 days/on death certificate, (Pillar 1+2) deaths within 28 days, (Pillar 1+2) number of COVID-19 deaths reported from this week: 09 - 15 September 2020 number of COVID-19 deaths reported from this week: 09 - 15 September 2020 cumulative data from: 29 June 2020 to 15 September 2020 in England deaths within 28 days a death in a person with a laboratory-confirmed positive COVID-19 test and who died within (equal to or less than) 28 days of the first positive specimen date

**POPULATION PYRAMID OF DEATHS** 



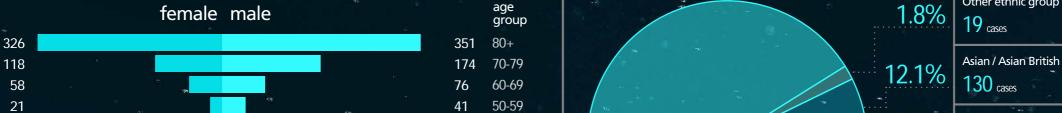
**Pillar 1 + 2** 

number of deaths:

Other ethnic group

Black / African / Caribbean / Black British

40 cases



693

297

23

<5

+08

70-79

60-69 50-59

40-49

30-39

20-29

40-49



**Pillar 1 + 2** 

number of deaths:

female male

10

784

223

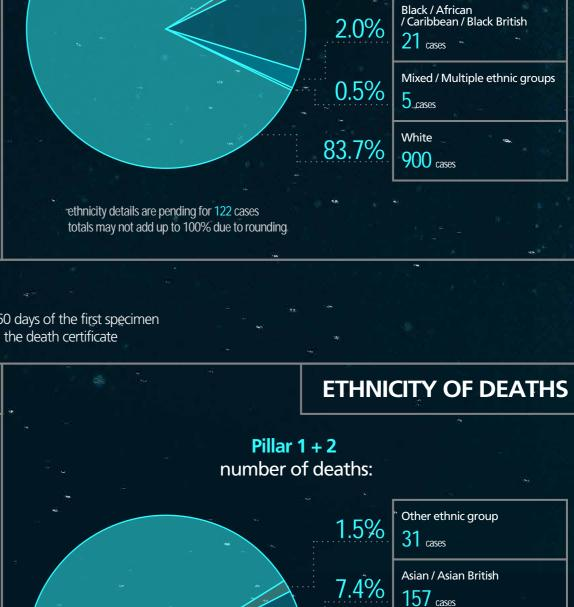
99

28

20

<10

<5









1.9%

