Freedom of Information Statistics in Central Government for Q2 2020

This bulletin presents headline statistics for Freedom of Information (FOI) requests in central government for April to June 2020, including key breakdowns by monitored body.

Key statistics:

From April to June 2020 there were **9,205 FOI requests received** across all monitored bodies*. This represents the lowest number of FOI requests received in any quarter since Q4 2008 (8,764) and is a decrease of 1,932 (-17.3%) from the same quarter in 2019.

Across all monitored bodies, **84% of requests were responded to in time,** down from 92% from the same period in 2019. This represents the lowest percentage of requests responded to in time since Q1 2005 (83%).

Of the 9,205 FOI requests received, 6,648 were resolvable. Of these, **37% were granted in full,** down from 42% from the same period in 2019 and its lowest ever reported level. **36% were withheld in full,** down from 37% for the same period in 2019. The remaining resolvable requests were not yet processed or were partially withheld.

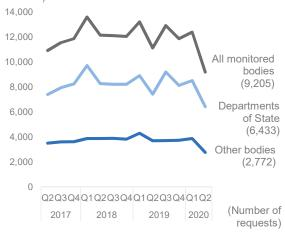
Of the 3,273 requests withheld in full or in part, 33% were withheld due to the cost of response exceeding the limit, 2% were withheld as vexatious or repeated, and the remaining 65% fell under other exemptions.

Coronavirus (COVID-19)

These data are affected by the coronavirus (COVID-19) pandemic in the UK. Take caution when interpreting these data and comparing them with previous time periods. More information is available in the notes section on page 11.

* A full list of monitored bodies included in these statistics is provided on page 9

Volume of FOI requests by quarter since Q2 2017 (see Table 2) $% \left(\frac{1}{2}\right) =0$



Number of monitored bodies by their percentage of responses to requests in time since Q2 2019 (see Table 4)







Q2 April to June 2020 Published 16 September 2020 Next publication in December 2020

Contacts

Lead Statistician: George Ball Email: <u>foistatistics@cabinetoffice.gov.uk</u>

Press enquiries: Ria Provin Tel: 078 0287 2657 Email: <u>Ria.Provin@cabinetoffice.gov.uk</u>

Contents

Introduction 2 Volume of requests 3 Timeliness of response 4 Outcomes of requests 5-7 Use of exemptions 8 Scope of monitoring 9 Notes 10-11

Introduction

The FOI Act 2000¹ and the associated Environmental Information Regulations² 2004 allow individuals to request information from public bodies.

This bulletin presents FOI statistics for 39 central government bodies, including all major Departments of State, and a number of other bodies with significant regulatory, policy-making or information handling functions. A listing of all monitored bodies and associated acronyms is included in the section on scope at the end of this bulletin.

The quarterly statistics report on:

- The initial handling of FOI requests
- The number received during the quarter
- The timeliness of issuing a substantive response
- The rates of disclosure of requested information
- The exemptions applied when withholding information

Corrections and Revisions

Monitored bodies review the figures provided in the quarterly monitoring, and may make internal revisions to the statistics after publication. The revised figures are then included in the annual end of year monitoring. As a result, the quarter to quarter statistics will not always sum to the annual figures. Where departments have made revisions to quarterly figures these will be noted in the statistical tables published in the annual report.

Further analysis and methodology

Summary information on the scope and methodology of monitoring is available at the end of this bulletin, with full details available in the quality and methodology information document³ published on the gov.uk website, along with previous versions of this bulletin: <u>https://www.gov.uk/government/collections/government-foi-statistics</u>

National Statistics

Freedom of Information statistics are designated National Statistics in accordance with the Statistics and Registration Service Act 2007. National Statistics status means that official statistics meet the highest standards of trustworthiness, quality, and public value.

All official statistics should comply with the Code of Practice for Official Statistics⁴. They are awarded National Statistics status following an assessment by the UK Statistics Authority's regulatory arm. The Authority considers whether the statistics meet the highest standards of Code compliance, including the value they add to public decisions and debate. FOI statistics were most recently assessed by the Authority during 2016, with continuing designation granted in June 2017.

Request for Feedback

We always welcome user feedback on our publications. We can be contacted at: <u>foistatistics@cabinetoffice.gov.uk</u>

¹ Full text of the FOI Act: <u>www.legislation.gov.uk/ukpga/2000/36/contents</u>

² Full text of the EIR regulations: www.legislation.gov.uk/uksi/2004/3391/made

³ Quality and Methodology Information Document:

https://assets.publishing.service.gov.uk/government/uploads/system/uploads/attachment_data/file/6095 15/FOI_Statistics_Quality_and_Methodology_Information_document.pdf

⁴ Code of Practice for Official Statistics: https://www.statisticsauthority.gov.uk/wp-content/uploads/2018/02/Code-of-Practice-for-Statistics.pdf

Volumes See Tables 1, 2

From April to June 2020 there were **9,205 FOI**

requests received across all monitored bodies. *. This represents the lowest number of FOI requests received in any quarter since Q4 2008 (8,764) and is a decrease of 1,932 (-17.3%) from the same quarter in 2019. The majority (6,433) of these requests were at Departments of State, with the remaining 2,772 being received by other monitored bodies.

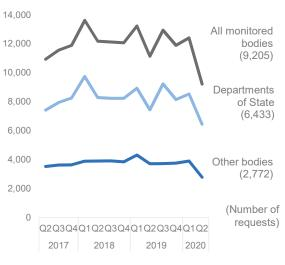
The Department for Health and Social Care, the Ministry of Defence, the Ministry of Justice, and the Home Office accounted for just under half (49%) of requests to Departments of State; while the Health and Safety Executive and the National Archives accounted for almost half of requests to other monitored bodies (47%).

The majority (28/39) of monitored bodies saw a decrease in the number of FOI requests received, compared to the same period in 2019.

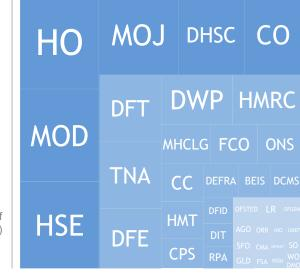
The Department for Health and Social Care had the largest increase in requests (+451) amongst all monitored bodies compared to the same period in 2019, followed by the Cabinet Office (+208) and the Office for National Statistics (+128). The National Archives had the largest decrease across the same period (-431). The Ministry of Justice (-430) and Department for Work and Pensions (-415) saw similarly large drops in volume of requests.

Statistical Note

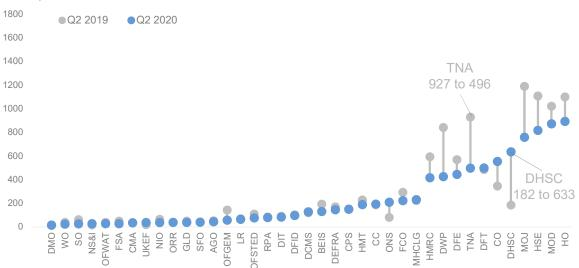
Comparisons are made to the same period in the previous year rather than the previous quarter due to consistent differences in the volume of requests per quarter each year. Volume of FOI requests by quarter since Q2 2017 (see Table 2)



Proportion of FOI requests across all monitored bodies in Q2 April to June 2020 (see Table 1)



Volume of FOI requests across all monitored bodies in Q2 April to June 2020 compared to Q2 April to June 2019 (see Table 2)



Timeliness

See Tables 3, 4

Timeliness

The FOI Act requires public bodies to respond to requests for information in a timely manner.

'In time' responses are those processed within the statutory deadline (20 working days) or subject to a permitted deadline extension, including:

- Additional time for public interest tests under the FOI act.
- Extensions under the Environmental Information Regulations for complex requests.
- 10 additional working days for archival records from the National Archives.

Across all monitored bodies, 84% of requests were responded to in time, down from 92% from the same period in 2019 and is the lowest reported percentage since Q1 2005 (83%).

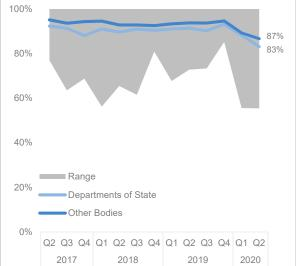
- Across all Departments of State 83% of requests were responded to in time, down from 91% from the same period in 2019.
- Across all other monitored bodies 87% of requests were responded to in time, down from 94% from the same period in 2019.

Statistical Note

Where monitored bodies only receive a small number of requests they can demonstrate higher variability in guarterly statistics.

4 FOI Statistics Bulletin Q2 April to June 2020

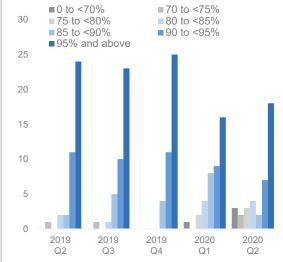
Percentage of responses to FOI requests in time across all monitored bodies since Q2 2017 (see Table 4)



Departments of State: Timeliness of response to FOI requests (see Table 3)

	Met 20-day deadline	Permitted e	xtension	Lat respo					
WO		1009	%						
NIO	100%								
SO	100%								
DFID		88%			12%				
MHCLG		88%			12%				
DEFRA		94%							
AGO		95%							
MOJ	94% 5%								
DFT	87% 5% 7%								
HO	86% 6% 8%								
HMT		81%			14%				
DCMS		74%		11%	15%				
DHSC		79%		6%	16%				
BEIS	7	71%		12%	17%				
DFE		77%			20%				
MOD		73%		6%	21%				
UKEF	51%		23%		26%				
DIT	57%	57% 15% 28%							
FCO	53% 12% 35%								
CO	60%			369	%				
DWP	55%			45%					
0	% 20%	40%	60%	80%	1009				

Number of monitored bodies by their percentage of responses to requests in time since Q2 2019 (see Table 4)



Other monitored bodies: Timeliness of response to FOI requests (see Table 3)

	Met 20-c	day deadline	Permitted e	extension	Late response				
DMO	-		100	%					
OFSTED			100	%					
ORR		100%							
CMA			100	%					
LR			98%	, D					
OFGEM			89%			9%			
GLD			97%						
CPS		95%							
ONS			96%			1%			
OFWAT			96%						
CC			95%						
RPA			95%			5%			
FSA			81%		12%	8%			
SFO			92%			8%			
NS&I			92%			8%			
HMRC			89%			11%			
HSE			78%		20				
TNA		51%		24%	24%				
0	%	20%	40%	60%	80%	100			



Outcomes of FOI requests

Important Note: Additional measures for FOI outcomes

This bulletin provides additional statistics on FOI request outcomes.

Prior to the Q4 2018 bulletin only the headline measure was presented where 'procedural refusals' within the statistics are classified as resolvable requests that have been fully withheld. 'Resolvable requests' are defined as all those where it is possible to make a substantive decision on whether to release the requested information. They exclude requests which are lapsed or 'on-hold', where the information is not held, and where it was necessary to provide advice and assistance since in each of these cases it would not have been possible to resolve the request in the form it was asked.

FOI requests that have been refused for being vexatious or repeated, along with those refused on cost grounds are treated and included in these statistics as resolvable requests that have been 'fully-withheld'. These types of refusals are referred to as 'procedural refusals' in these statistics.

To better understand the impact on the statistics of classifying 'procedural refusals' as resolvable requests that have been 'fully-withheld', additional statistics are now presented on page 7 that excludes 'procedural refusals' from resolvable requests and requests that have been 'fully-withheld'.

The headline statistics for 'resolvable' requests and their outcomes continues to include 'procedural refusals' as requests that have been 'fully-withheld'.

FOI outcomes: Headline measure classifying procedural refusals as resolvable requests that have been 'fully-withheld'

Outcomes

See Table 5, and dataset

9,205 "non-routine"* requests were received in April to June 2020. Of these:

6,648 (72%) were resolvable.

Resolvable requests are those where it was possible to give a substantive decision on whether to release the requested information. Of these:

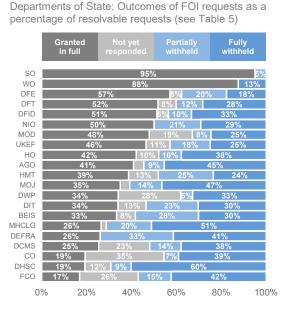
- 2,476 were granted in full.
- 3,273 were withheld in full** or in part, where:
- 57 were vexatious, as defined in Section 14 of the Act.
- 24 were repeated, as defined in Section 14 of the Act.
- 1,065 had a cost of response which exceeded the limit as defined in Section 12 of the Act.
- 2,127 involved information subject to one of the exemptions and exceptions listed under Sections 22-44.
- 899 were not yet processed.

2,555 (28%) requests were not resolvable. Of these:

- 662 requests required further clarification prior to responding, and monitored bodies provided "advice and assistance" on how to reformulate the request.
- 1,893 involved information not held by the responding body.
- 2 (0.0%) were on hold at the time of monitoring.

** Fully withheld requests" includes requests which were refused because it was estimated that the cost of complying with the request would exceed the appropriate limit or because the request was considered vexatious or repeated. Please note that requests refused on these grounds may include refusals where information is not held. Outcomes of FOI requests received in Q2 April to June 2020 (see Table 5 and dataset)

Total received
9,205Total received
9,205Resolvable
6,648Not resolvable
2,555Not yet
processed
899Granted in full
2,476Partially
withheid
883Fully withheid
2,390Advice &
AssistanceNot held
1,893Not yet
processed
899Granted in full
2,476Partially
withheid
883Fully withheid
2,390Advice &
AssistanceNot held
1,893Not yet
processed
899Granted in full
2,476Exemptions
2,127Cost
1,065Advice &
652Not held
1,893Vexatious, 57Repeated, 24On hold, 2



Other monitored bodies: Outcomes of FOI requests as a percentage of resolvable requests (see Table 5)

	Granted in full	Not ye respone		Partia withh			[∓] ully thheld		
LR		84	4%				12%		
ORR		74%				11%	15%		
DMO		69%		31%					
ONS		65%				14% 21%			
FSA		61%	9	%	17%	13%			
OFGEM		57%			2	27%	9%		
OFWAT	5	55%			35% 109				
CMA	43%		%	36%					
GLD	42%			39%			16%		
HSE	34%		24%	13% 29%					
CPS	34%	5	%		55%	b			
HMRC	34%	6	%		55%	, 0			
TNA	32%		30%		15%	6 23%			
RPA	30%		42	%			24%		
NS&I	27%		50% 23%				23%		
OFSTED	25%	15%	15% 60%						
SFO	25%	19%	56%						
CC	20%	30%	0		4	7%			
0	% 20%	400	%	60%		80%	100		

Cabinet Office National Statistics

6 FOI Statistics Bulletin Q2 April to June 2020

^{*} See definition on page 10

FOI outcomes: Additional measure excluding procedural refusals from resolvable requests that have been 'fully-withheld'

Outcomes

See Table 5, and dataset

9,205 "non-routine"* requests were received in April to June 2020. Of these:

5,502 (60%) were resolvable excluding procedural refusals.

Of these:

- 2,476 were granted in full.
- 2,127 were withheld in full or in part, involving information subject to one of the exemptions and exceptions listed under Sections 22-44.
- 899 were not yet processed.

1,146 (12%) were procedural refusals. Of these:

- 57 were vexatious, as defined in Section 14 of the Act.
- 24 were repeated, as defined in Section 14 of the Act.
- 1,065 had a cost of response which exceeded the limit as defined in Section 12 of the Act.

3,342 (28%) requests were not resolvable. Of these:

- 662 requests required further clarification prior to responding, and monitored bodies provided "advice and assistance" on how to reformulate the request.
- 1,893 involved information not held by the responding body.
- 2 (0.0%) were on hold at the time of monitoring.

Outcomes of FOI requests received in Q2 April to June 2020 (see Table 5 and dataset)

Total received 9,205 Resolvable excluding procedural refusals 5.502 Fully withheld Partially excluding procedural Granted in full withheld 2.476 Granted in full Cost 2.476 1,065 Vexatious, 57

Departments of State: Outcomes of FOI requests as a percentage of resolvable requests (see Table 5)

	Granted in full	Not yet responded	Parti with			ılly held
so		95'	%			5%
WO		88%				13%
DFID		70%		7%	14%	9%
NIO		63%		26	%	11%
DFE		62%	5	% 2	2%	11%
MOD		58%		23%	109	
DFT	57%			13%	2	21%
UKEF		57%	13	%	22%	9%
HO		4%	13%	13%		20%
MOJ	489		<u>6% 20</u>		26	
HMT	47%		16%		0%	8%
AGO	45%		10%		40%	
DIT	42%	1	6%	29%		13%
DWP	41%		34%			18%
BEIS	39%	10%		3%		18%
DHSC	36%	229		7%		5%
DCMS	35%		2%	19)%	14%
DEFRA	32%		40%		28	%
MHCLG	31%	24%			3%	4 = 0 (
FCO CO	25% 23%	<u>39%</u> 42%		229 8%	⁄₀ 27	<u>15%</u> %
0%		40%	60%		80%	100

Other monitored bodies: Outcomes of FOI requests as a percentage of resolvable requests (see Table 5)

	Granted in full	Not respo			Partially withheld			Fully withheld	
LR	84%							12%	
ORR		74%	6				11%	15%	6
DMO		69%					3	1%	
ONS		65%				14%	6	20%	
FSA	64%					9%	18%	69	%
CPS	61%				8	% 10	%	21%	
OFGEM	58%					6 28% 7			7%
OFWAT	55%				35% 10%)%
CMA	43%			21%	6 36%				
HMRC	42%		5% 8	3%	45%				
GLD	42%				39% 16%				, 0
NS&I	35%					65%			
HSE	35%		24%	0	1:	3%	28%		
TNA	32%		30%	D	15%			23%	
OFSTED	31%	1	8%			51	%		
RPA	30%		42% 24%				24%		
SFO	28%	21	%			52	%		
CC	22%		32%				42%		
0% 20%		4(40% 60%		6 80%			100	

* See definition on page 10

Exemptions

See Table 8 and dataset

Exemptions

Under the FOI Act, public bodies can only refuse to provide requested information that they hold if the information falls under one of the specific exemptions within the Act.

Of the 3,273 requests withheld in full or in part, 33% were withheld due to the cost of response exceeding the statutory limit, 2% as vexatious or repeated, and the remaining 65% concerned exempt information. Of these, Section 40 (covering personal information) was by far the most commonly cited, as in previous quarters.

Section 21

A Section 21 exemption can be used under the FOI Act when information is reasonably available by other means. Requests where a Section 21 exemption was the sole exemption used are reported separately because the FOI Act is not meant to act as a means to access data in the public domain.

Across all monitored bodies 640 requests subject to a Section 21 exemption were reported.

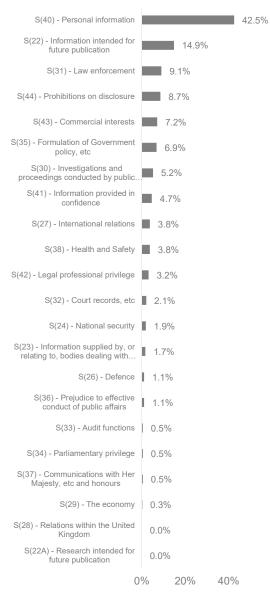
Statistical Notes

Percentages for exemptions may sum to more than 100 as each request may cite multiple exemptions. Requests exempted under Section 21 are not counted in any other figures.

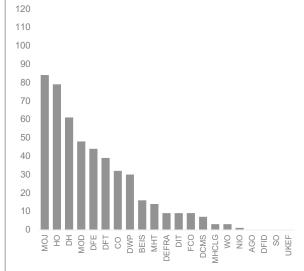
¹ Note that exceptions under EIRs are not included here

8 FOI Statistics Bulletin Q2 April to June 2020

Use of exemptions¹ in Q2 April to June 2020, as a percentage of all exempted requests (see dataset)

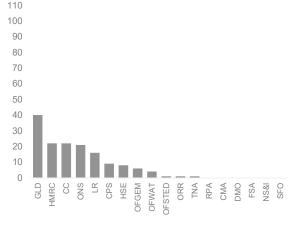


Departments of State: Volume of requests subject to a Section 21 exemption in Q2 April to June 2020 (see Table 8)



Other monitored bodies: Volume of requests subject to a Section 21 exemption Q2 April to June 2020 (see Table 8)

120



Scope of monitoring

Bodies included in centrally monitored statistics

Ke	ey		Rural Payments Agency (RPA)		Defence Electronics and Components Agency
Departments of State (N=22)	Bodies included in monitoring by parent department (N=23)	Animal and Plant Health Agency			
Other Monitored bodies (N=13)	Bodies monitored seperately from parent department (N=5)	Department for Environment Food and Rural Affairs (DEFRA)	Centre for Environment, Fisheries and	Ministry of Defence (MOD)	
	Unmonitored bodies (N=22)		Rural Affairs		
	Crown Prosecution Service (CPS)		Veterinary Medicines Directorate		
Attorney General's Office (AGO)	Serious Fraud Office (SFO)	Department for International Development (DFID)			
	Crown Prosecution Service Inspectorate	Department for International Trade (DIT)			
	Advisory Conciliation and Arbitration Service		Driver and Vehicle Licensing Agency	Ministry of Justice (MOJ)	
	Companies House		Driver and Vehicle Standards Agency		
Business, Energy and Industrial	Insolvency Service	Department for Transport (DFT)	Maritime and Coastguard Agency		Criminal Injuries Compensation Authority
Strategy (BEIS)	Met Office		Vehicle Certification Agency	Northern Ireland Office (NIO)	
	UK Intellectual Property Office				
	UK Space Agency	Department for Work and Pensions (DWP)	Health and Safety Executive (HSE)	UK Export Finance (UKEF)	
	Crown Commercial Service	(2007)		Scotland Office (SO)	
Cabinet Office (CO)	Government Equalities Office	Department for Health and Social	Medicines and Healthcare Products Regulatory Authority	Wales Office (WO)	
	Government Property Agency	Care (DHSC)	Public Health England	HM Revenue and Customs (HMRC)	Valuation Office
Ministry of Housing, Communities and Local Government (MHCLG)	Planning Inspectorate Queen Elizabeth II Conference	Foreign and Commonwealth Office	FCO Services	Charity Commission (CC)	Competitions and Marketing Authority (CMA)
Department for Digital, Culture	Centre	(FCO)	Wilton Park Executive	Food Standards Agency (FSA)	Government Legal Department (GLD)
Media and Sport (DCMS)	Education and Skills Funding		Debt Management Office (DMO)	The National Archives (TNA)	
	Agency Standards and Testing Agency		Office for Budget Responsibility	Office for Standards in Education, Children's Service and Skills (OFSTED)	Office of Gas and Electricity Markets (OFGEM)
Department for Education (DFE)	Teaching Regulation Agency	HM Treasury (HMT)	Government Internal Audit Agency	Office of Rail and Road (ORR)	Land Registry (LR)
	Institute for Apprenticeships and Technical Education		National Infrastructure Commission	Water Services Regulation Authority (OFWAT)	National Savings and Investments (NS&I)

9 FOI Statistics Bulletin Q2 April to June 2020

Notes

See the quality and methodology information document¹ for further detail

Defining the scope of FOI monitoring

Section 1 of the Freedom of Information Act 2000² states that (subject to certain conditions):

'Any person making a request for information to a public authority is entitled-

- (a) to be informed in writing by the public authority whether it holds information of the description specified in the request, and
- (b) if that is the case, to have that information communicated to him'

Regulation 5 of the Environmental Information Regulations 2004³ states that (subject to certain conditions):

'A public authority that holds environmental information shall make it available on request.'

Following their introduction on 1 April 2005, the above provisions apply to all relevant requests for information made to public authorities, no matter how routine and straightforward they may be.

Government departments supply large amounts of information, both on request and proactively, as an established and routine part of their business. This includes information released in the form of leaflets, correspondence exchanges, reports and other published material, and through websites and departmental FOI Publication Schemes. All information released on request is covered by the Freedom of Information Act, however it would be both uninformative and fundamentally unfeasible to count all such activity in departmental FOI monitoring returns.

The statistics in this bulletin therefore relate to all 'non-routine' information requests that government departments have received, and those routine information requests that are handled under Section 21. Essentially, this means that departments' statistics should only count those requests where:

- 1. It was necessary to take a considered view on how to handle the request under the terms of the Freedom of Information Act, and
- 2. Departmental Freedom of Information officer(s) were informed of the request and logged it in their case management systems.

More information can be found in our quality and methodology information document:

https://www.gov.uk/government/statistics/foi-statistics-supporting-documents

Defining a request

The full definition of an 'information request' for the purposes of inclusion in the Cabinet Office's monitoring returns is shown below:

'[An information request for monitoring purposes is one ...]

1. Which meets the criteria in section 8 of the Freedom of Information Act and if the request falls under the Environmental Information Regulations it includes requests made in any form or context, including oral requests; and

2. Which is a request for information that is not already reasonably accessible to the applicant by other means; and

- (i) Which results in the release of one or more documents (in any media) or inclusion of extracts of documents in the information released; or
- (ii) Results in information being withheld under an exemption or exception from the right of access (either the Freedom of Information Act or the Environmental Information Regulations); or
- (iii) The request is not processed because the department estimates the cost of complying would exceed the appropriate limit in accordance with section 12 of the Freedom of Information Act; or
- (iv) The request is not processed because the department is relying on the provisions of section 14 of the Freedom of Information Act; or
- (v) Where a search is made for information sought in the request and it is found that none is held.'

Consistency of the statistics

The definition shown above has been widely disseminated to FOI officers in government. It is necessary to apply a definition of this sort to set a clear boundary to the coverage of our monitoring, and thereby obtain meaningful information from the process.

However there is considerable variation in the way these bodies are structured and managed, and in the mechanisms that they have put in place to meet their

¹ Quality and Methodology Information Document: https://assets.publishing.service.gov.uk/government/uploads/system/uploads/attachment_data/file/609515/FOI_Statistics_Quality_and_Methodology_Information_document.pdf ² Full text of the FOI Act: www.legislation.gov.uk/ukpga/2000/36/contents ³ Full text of the EIR regulations: http://www.legislation.gov.uk/uksi/2004/3391/made

Notes (continued)

See the quality and methodology information document¹ for further detail

obligations under the FOI Act. For example, some bodies operate a centralised Freedom of Information secretariat that co-ordinates responses to all information requests received. Others give a greater degree of autonomy to individual work areas in the handling of information requests.

Because of these differences, there could be a degree of inconsistency in the way in which bodies have interpreted and applied the definition of an 'information request' for monitoring purposes. However, the statistics effectively count those requests which have been dealt with by each monitored body formally under the FOI Act. As such, the statistics report on how many such requests for information each monitored body has received and how they have implemented the Act's requirements in providing responses. Direct comparisons between the statistics for different monitored bodies can therefore be made on this basis.

In summary:

- These statistics cover both 'non-routine' information requests, and 'routine' information requests which are answered under a Section 21 exemption. This does not give a representative picture of all requests for information received in government.
- (ii) There is likely to be a degree of inconsistency between monitored bodies' interpretations of the definition of an 'information request' for monitoring purposes. This should be borne in mind when using these statistics.

Coverage

The statistics in this bulletin have been derived from monitoring returns completed by Freedom of Information officers in government departments during August 2020.

The formal monitoring work covers a total of 39 central government bodies, including major Departments of State. The monitored bodies which are not Departments of State nonetheless have significant policy-making, regulatory or information-handling functions.

The Freedom of Information Act 2000 applies in England and Wales, Northern Ireland and Scotland (with exceptions, see below).

The Freedom of Information (Scotland) Act 2002 applies to public bodies over which the Scottish Parliament has devolved jurisdiction, and as such lies outside the scope of the monitoring work on which this bulletin is based. However, Scottish parts of UK-wide bodies which are ordinarily under the remit of the Scottish Parliament act (such as the Forestry Commission) are subject to the UKwide 2000 act rather than Scottish Government's 2002 Act. A full list of the bodies covered by the monitoring statistics in 2019 can be found on page 8.

The Northern Ireland Office, Scotland Office and the Wales Office are included in these statistics as they fall under the jurisdiction of the UK-wide 2000 act. However, data is not collected from the Welsh Government or Northern Ireland Executive.

Statistics on FOI requests made to the Scottish Government can be found here: <u>http://www.gov.scot/About/Information/FOI/Reporting</u>. Note that there are several differences in the UK and Scottish FOI Acts which mean that the figures are not directly comparable.

Users and uses of the statistics

The main users of these statistics are departmental FOI teams responsible for coordinating responses and requests, Ministers and officials with responsibility for developing information access policy, and other non-governmental bodies and individuals with an interest in the accessibility of government information. The statistics are used to monitor the implementation of the FOI Act by central government, both as a whole and by each individual body included in the figures

Coronavirus (COVID-19)

The impact of the coronavirus (COVID-19) pandemic will have affected a number of the statistics captured in this quarterly bulletin and in particular those on 'Timeliness' and 'Volumes'. These impacts will vary by organisation. Caution is advised when interpreting these statistics and in comparing them with previous time periods.

¹ Quality and Methodology Information Document: https://assets.publishing.service.gov.uk/government/uploads/system/uploads/attachment_data/file/609515/FOI_Statistics_Quality_and_Methodology_Information_document.pdf