The weekly surveillance report in England

Pillar 2

data from swab testing for the

wider population, as set out in

government guidance

Pillar 4

data from swab testing for PHE, the Office

for National Statistics (ONS), research,

academic, and scientific partners

Coronavirus (COVID-19)

combined data from both Pillar 1 and

Pillar 2 of the UK Government's

COVID-19 testing programme

Pillar 1 + 2

weekly data: 02 September 2020 to 08 September 2020

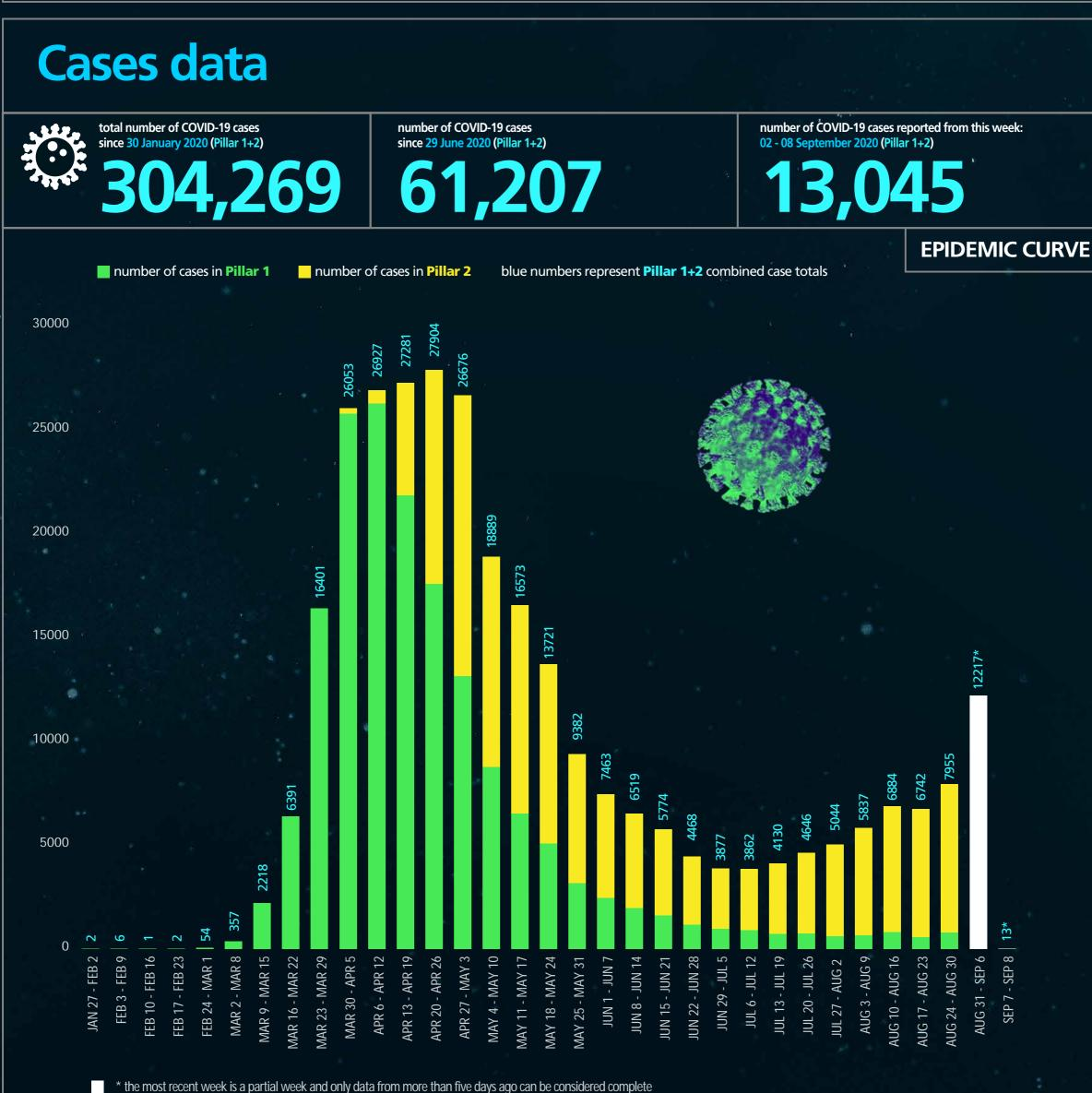
data from swab testing in PHE labs and NHS

hospitals for those with a clinical need, and

Breakdown of testing by Pillars of the UK Government's COVID-19 testing programme:

Pillar 1

health and care workers



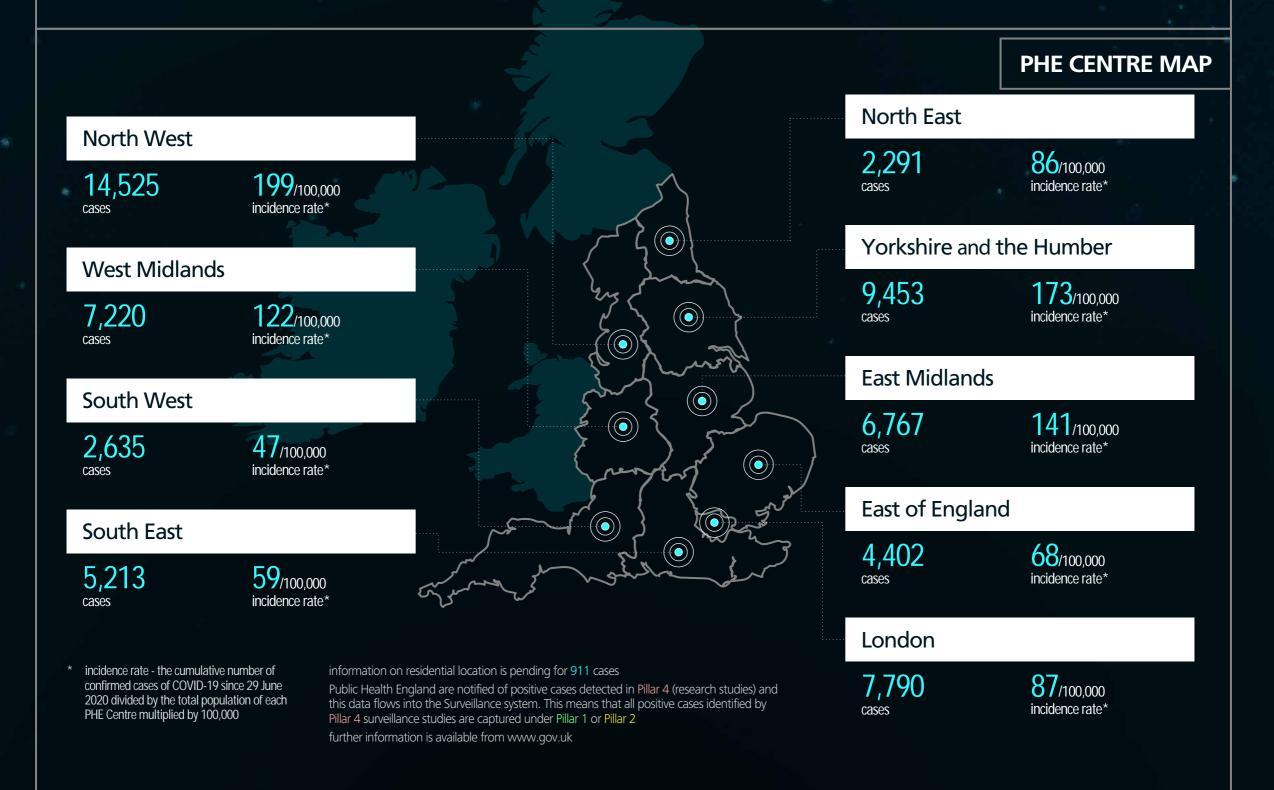
the data are shown by the week the specimen was taken

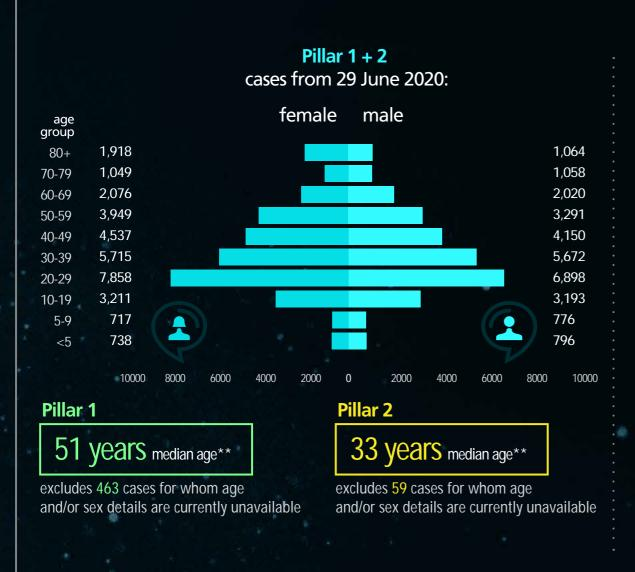
all data may be subject to change over time

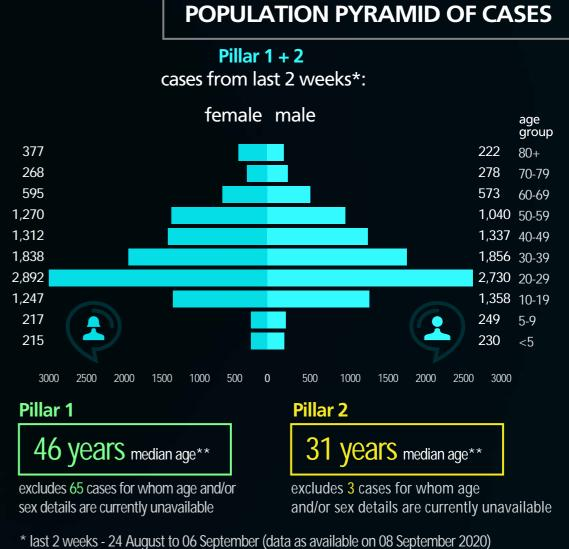
cumulative data from:

29 June 2020 to 08 September 2020 in England

data are presented from 29 June 2020 onwards below to show recent epidemiological patterns of COVID-19 in England



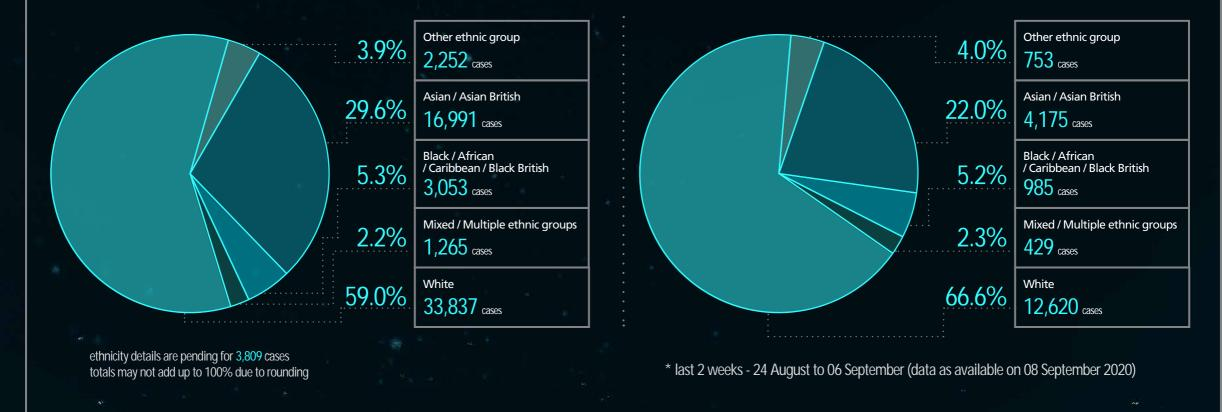




** median age is the middle value in a range - half of the cases are younger than this age and half are older

ETHNICITY OF CONFIRMED CASES

Pillar 1 + 2 number of cases from 29 June 2020: Pillar 1 + 2 number of cases from last 2 weeks*:



Mortality data

deaths within 28 days

a death in a person with a laboratory-confirmed positive COVID-19 test and who died within (equal to or less than) 28 days of the first positive specimen date

deaths within 28 days, (Pillar 1+2)

deaths within 28 days, (Pillar 1+2)

deaths within 28 days, (Pillar 1+2)

number of COVID-19 deaths since 29 June 2020

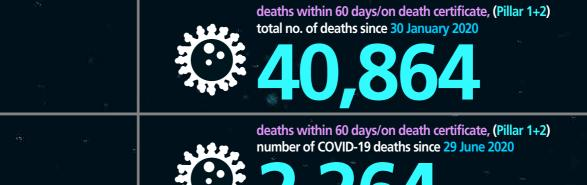
number of COVID-19 deaths reported from this week: 02 - 08 September 2020

1980 1980 1992 - 1994 1994 - 1994 - 1994 1994 - 1994 - 1994 1994 - 1994 - 1994 - 1994 - 1994 - 1994 - 1994 - 1994 - 1994

total no. of deaths since 30 January 2020

deaths within 60 days/on death certificate

a death in a person with a laboratory-confirmed positive COVID-19 test and who either died within 60 days of the first specimen date or who died more than 60 days after the first specimen date, only if COVID-19 is mentioned on the death certificate



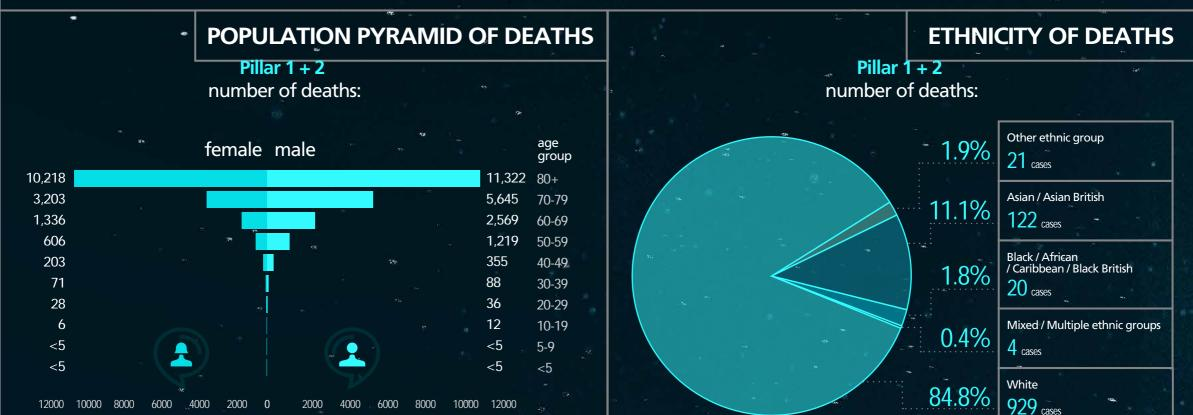
2,264

deaths within 60 days/on death certificate, (Pillar 1+2) number of COVID-19 deaths reported from this week: 02 - 08 September 2020

cumulative data from: 29 June 2020 to 08 September 2020 in England

deaths within 28 days

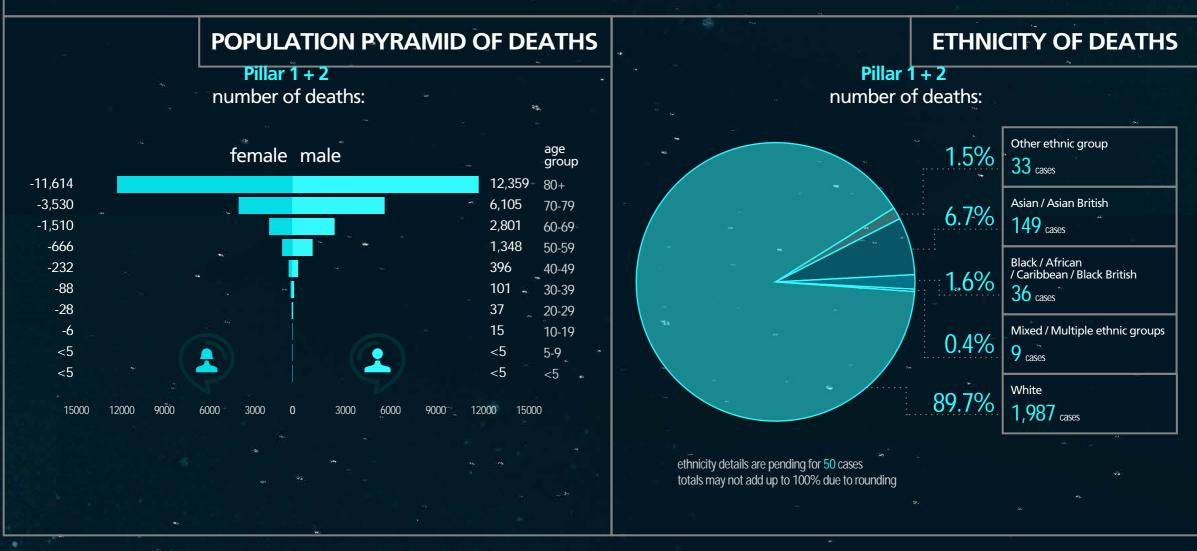
a death in a person with a laboratory-confirmed positive COVID-19 test and who died within (equal to or less than) 28 days of the first positive specimen date



ethnicity details are pending for 34 cases totals may not add up to 100% due to rounding

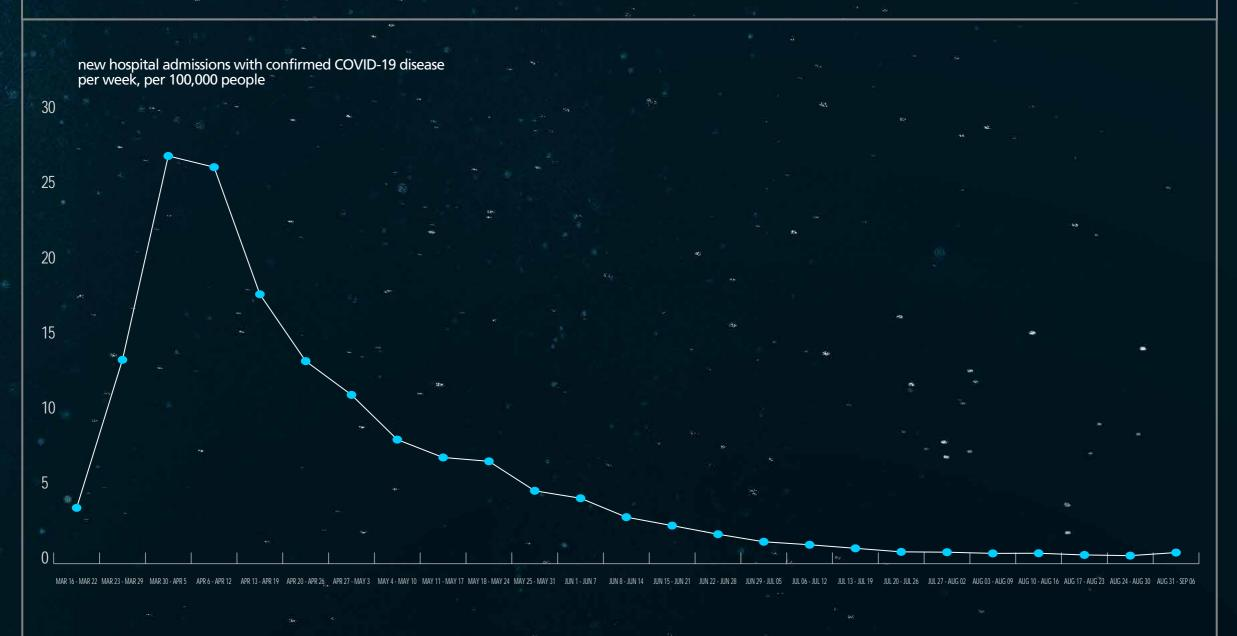
deaths within 60 days/on death certificate a death in a person with a laboratory-confirmed positive COVID-19 test and who either died within 60 days of the first specimen

a death in a person with a laboratory-confirmed positive COVID-19 test and who either died within 60 days of the first specimer date or who died more than 60 days after the first specimen date, only if COVID-19 is mentioned on the death certificate

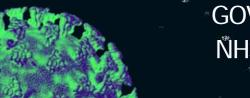


16 March 2020 to 06 September 2020 in England

source: PHE Covid-19 Hospitalisations in England Surveillance System



further epidemiological data are available in the weekly surveillance report that accompanies this summary



GOV.UK/coronavirus NHS.UK/coronavirus

STAY ALERT CONTROL THE VIRUS SAVE LIVES