UK Digital Health Segment

Bioscience and Health technology Sector Statistics 2019

Headlines

Office for Life Sciences

Largest segment in Med tech by employment

Segment Characteristics

10% life science industry businesses

life science industry employment

5%

2% life science industry turnover

largest segment by employment for all of life science industry



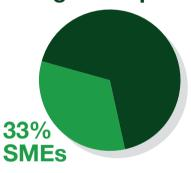
of businesses formed in the last 10 years



the largest number of businesses for all of life science industry

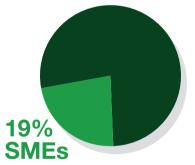
Segment Employment

67% Large Companies



Segment Turnover

81% Large Companies



Largest Sub-segments by Employment

Hospital
Information
Systems

E-health – data
analytics
Telemed/

Telediag

Top 3 segments account for

62% of all employment in the Digital Health segment

Largest Sub-segments by Turnover

Hospital
Information
Systems

Professional
mobile apps

E-health – data
analytics

Top 3 segments account for

68% of all

turnover in the Digital Health segment

£1.7bn Turnover

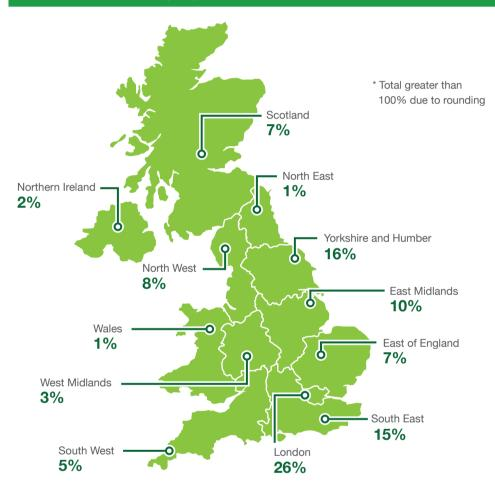




What is the Digital Segment?

Businesses involved in making products for hospitals and consumers with both a digital and medical element, from mobile medical devices and apps to hospital information systems.

Distribution of Employment Across UK



London, Yorkshire & The Humber and the South East account for:

ii 57% of employment■ 65% of turnover

Year-On-Year Growth - 2010 to 2019

+34% Employment

+40%
Turnover

Overall the Digital Health segment increased employment by 3,300, and turnover by £0.49bn.