

Annual Statistics of Scientific Procedures on Living Animals Great Britain 2019



Annual Statistics of Scientific Procedures on Living Animals, Great Britain 2019

Presented to Parliament pursuant to section 21(7) and 21A(1) of the Animals (Scientific Procedures) Act 1986

Ordered by the House of Commons to be printed 16 July 2020



© Crown copyright 2020

This publication is licensed under the terms of the Open Government Licence v3.0 except where otherwise stated. To view this licence, visit <u>nationalarchives.gov.uk/doc/open-government-licence/version/3</u>.

Where we have identified any third party copyright information you will need to obtain permission from the copyright holders concerned.

This publication is available at www.gov.uk/official-documents.

Any enquiries regarding this publication should be sent to us at FLPOAU@homeoffice.gov.uk

ISBN 978-1-5286-2042-0

CCS0420464448 7/20

Printed on paper containing 75% recycled fibre content minimum Printed in the UK by the APS Group on behalf of the Controller of Her Majesty's Stationery Office.





Annual Statistics of Scientific Procedures on Living Animals, Great Britain, 2019

This report contains statistics on regulated scientific procedures performed using living animals under the Animals (Scientific Procedures) Act 1986 (ASPA).

Key results

In 2019, 3.40 million procedures were carried out in Great Britain involving living animals. This is a decrease of 3% on last year, and the lowest number of procedures since 2007.





Around half of all procedures were experimental procedures (1.73 million), whilst the other half were for the creation and breeding of genetically altered (GA) animals (1.67 million).

The majority (93%) of procedures (both for experimental and breeding purposes) used mice, fish, or rats. These species have been the most used for the past decade.



57%

Over half (57%) of experimental procedures were for the purpose of basic research, most commonly focusing on the the immune system, the nervous system, and cancer.

Contents

1	Summary statistics
2	Introduction3
3	Total procedures4
4	Experimental procedures6
5	Creation and breeding of genetically altered animals16
6	Establishment and project licences20
7	Further information21
8	Annex A: Table 1.223

Date published: 16 July 2020

Frequency of release: Annual

Forthcoming releases:

<u>Available on GOV.UK Statistics</u>
release calendar

Home Office responsible statistician: Daniel Shaw

Press enquiries: pressoffice@homeoffice.gov.uk
020 7035 3535

Public enquiries:

FLPOAU@homeoffice.gov.uk

3.40 million

procedures were carried out in Great Britain involving living animals in 2019

Experimental procedures

1.73 million

procedures carried out for experimental purposes.



1.67 million

procedures for the creation and breeding of GA animals.

Creation and breeding of GA animals



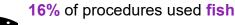
These procedures involve using animals in scientific studies for purposes such as: basic research and the development of treatments, safety testing of pharmaceuticals and other substances, specific surgical training and education, environmental research and species protection.

This refers to the breeding of animals whose genes have mutated or have been modified. These animals are used to produce GA offspring for use in experimental procedures but are not themselves used in experimental procedures.

Species



61% of procedures used mice





9% of procedures used rats



87% were for creation/breeding of

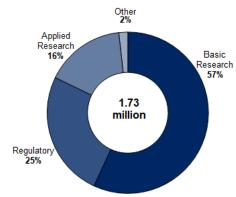


12% were for creation/breeding of fish



1% were for creation/breeding of rats



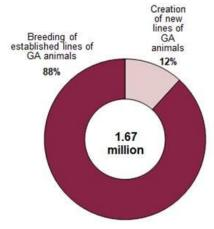


Over half of experimental procedures were for basic research. The top three areas targeted in this research were the immune system, the nervous system and oncology (cancer).



91% of all experimental procedures were assessed as sub-threshold, mild or moderate in severity.

4% were assessed as severe and 5% were non-recovery.



Most procedures in this category were for maintenance of already established GA lines, with 12% of procedures for the creation of new lines.



98% of all procedures for creation and breeding were assessed as sub-threshold, mild or moderate in severity.

2% were assessed as severe and 0.07% were non-recovery.

Purpose of procedures

2 Introduction

Purpose of this release

This publication meets the requirements of section 2 of the 1986 Act to publish, and lay before Parliament, annual statistics on the use of **protected animals** in **regulated procedures**.

Coverage of this release

These statistics cover England, Scotland, and Wales. For Northern Ireland, the Department of Health separately collects and publishes information on NI regulated procedures under devolved arrangements.

'Number of procedures' is not 'number of animals'

The number of procedures carried out in a year does not equal the number of animals

Protected animals

Any living vertebrate, other than man, and any living cephalopod.

This includes embryos after two thirds of gestation (although these are not included as countable procedures), and fish and amphibian larvae after they become capable of free feeding.

Regulated procedures

Any procedure applied to a protected animal for an experimental or other scientific purpose, or for an educational purpose, that may have the effect of causing an animal pain, suffering, distress or lasting harm equivalent to, or higher than, that caused by the introduction of a needle in accordance

that have been used in procedures that year. This is because some animals may be used more than once i.e. 're-used', in certain circumstances. These instances are counted as separate, additional, procedures. As a result, the number of procedures is usually slightly higher than the number of animals used.

The statistics in this release and the accompanying data tables relate to the number of procedures, not the number of animals used, unless specified (i.e. data tables 1.3, 2.1, 2.2 and 2.3 relate to the number of animals).

Accompanying data tables and user guide

The accompanying data tables for this report can be found on the <u>statistics of scientific</u> <u>procedures webpage</u>.

The data tables have been published online only (except for Table 1.2) which can be viewed in annex A. Since the 2018 publication, the principal data tables have been expanded to include data from 2014 with filters to allow users to view and extract the data as they wish. Within the notes section for the data tables you will find further instructions on how to use the filters. The tables that have been expanded include data from 2014 as not all data pre-2014 are comparable. See the accompanying <u>user guide</u> for further information.

3 Total procedures

Key results

O

1987

1991

1995

- In 2019, there were 3.40 million procedures completed on living animals in Great Britain. This is a decrease of 3% from last year, and the lowest number of procedures since 2007.
- Procedures for creation and breeding have decreased by 3% and experimental procedures have decreased by 4%.

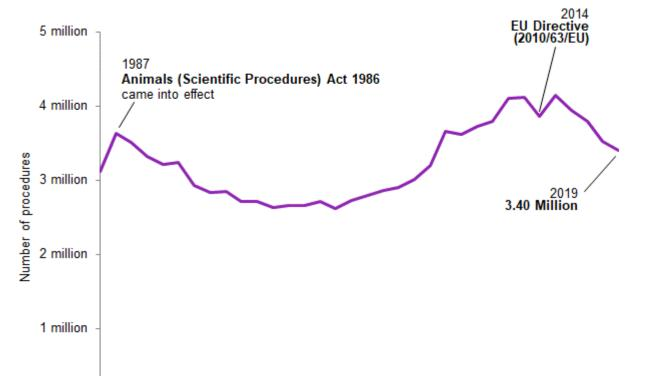


Figure 1. Total scientific procedures in Great Britain, 1986 to 2019

Source: Home Office, <u>Annual Statistics of Scientific Procedures on Living Animals, Great Britain 2019</u>: data tables, Table 1.1. See the user guide for links to all data pre-2007.

2004

2007

2011

2015

2019

2000

As shown in Figure 1, the number of procedures carried out decreased from 1987 until 2001, to a low of 2.62 million. This was mainly due to a reduction in the use of rodents, rabbits and birds (although there was an increase in procedures involving fish).

After 2001, procedures increased, reaching a peak of 4.14 million in 2015, but has decreased since to 3.40 million in 2019. This is the lowest number of procedures carried out in a single year since 2007.

The number of procedures carried out on living animals is determined by several factors, including the focus of scientific and medical endeavours, the economic climate and global trends in new technologies or fields of research.

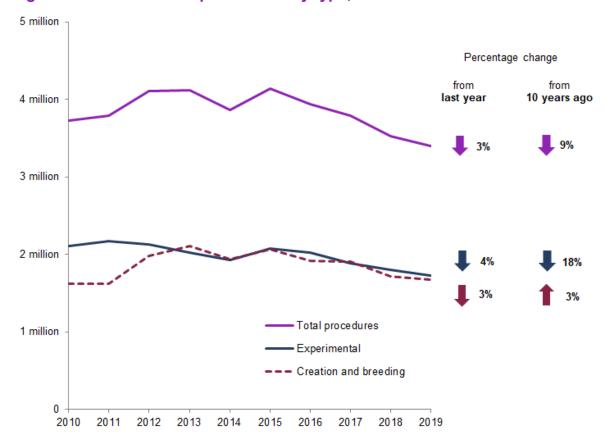


Figure 2. Total scientific procedures by type, 2010 to 2019

Source: Home Office, <u>Annual Statistics of Scientific Procedures on Living Animals, Great Britain 2019</u>: data tables, Table 1.2 and <u>Annual Statistics of Scientific Procedures on Living Animals, Great Britain 2017</u>: time series tables, Table 1

Experimental procedures involve using animals in scientific studies for purposes such as: basic research and the development of treatments, safety testing of pharmaceuticals and other substances, education, specific surgical training and education, environmental research and species protection.

Procedures for creation and breeding involve the breeding of animals whose genes have mutated or have been modified. These animals are used to produce genetically altered offspring for use in experimental procedures but are not themselves used in experimental procedures.

As shown in Figure 2, the total number of procedures was rising prior to 2013, mainly due to the increase in procedures for the creation and breeding of GA animals. This increase in the earlier part of the decade can mainly be attributed to the availability of new technology which led to new research opportunities. However, more recently, the number of procedures for the creation and breeding of GA animals has been decreasing, with a decrease of 3% compared to last year.

In contrast, the number of experimental procedures remained stable during the earlier part of the last decade but has decreased since 2015 similarly to procedures for creation and breeding of GA animals.

4 Experimental procedures

Key results

- Of the 1.73 million experimental procedures, the majority (86%; 1.49 million) used mice, fish, or rats.
- Over half (57%) of all experimental procedures were carried out for basic research purposes (984,000 procedures). The most common areas focused on in this research were: the immune system (21%), the nervous system (21%), and cancer (oncology;15%).
- In 2019, 91% of all experimental procedures were assessed as sub-threshold,
 mild or moderate in severity, the remainder were non-recovery or severe.

This section covers only experimental procedures. That is, procedures that involve using animals in scientific studies for purposes such as: basic biological research, medical studies and development of treatments, training and education, environmental research, preservation of species, and safety testing of pharmaceuticals and other substances. The animals used in experimental procedures may be genetically altered.

4.1 Species

The proportions of species used for experimental procedures as shown in Figure 3 have remained mostly stable for the past decade.

For most species, small year-on-year variations can be attributed to technological developments and changes in the types and stages of projects being carried out in any reporting year.

Specially protected species
Other 1%
Birds 8%

1.73
million

Fish 16%

Figure 3. Experimental procedures by species, 2019

Source: Home Office, <u>Annual Statistics of Scientific Procedures on Living Animals, Great Britain 2019</u>: data

tables, Table 1.2

Notes: Specially protected species are Cats, Dogs, Horses and Primates.

Mice, fish and rats in experimental procedures

The majority of experimental procedures used mice, fish, or rats; together these species were used in 86% of experimental procedures in 2019.

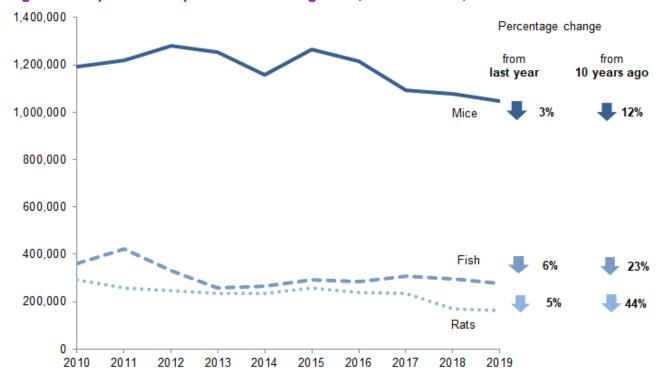


Figure 4. Experimental procedures using mice, fish and rats, 2010 to 2019

Source: Home Office, <u>Annual Statistics of Scientific Procedures on Living Animals, Great Britain 2019</u> data tables: Table 1.2 and <u>Annual Statistics of Scientific Procedures on Living Animals, Great Britain 2017</u>: time series tables, Table 2.2

As shown in Figure 4, in line with the overall decrease in experimental procedures, the use of mice, fish and rats has decreased in the last year. The use of rats in experimental procedures has decreased by 5% since 2018 and has almost halved compared to their use 10 years ago. In 2019, over half of experimental procedures involving rats (56%) were for regulatory testing (e.g. tests evaluating the safety and efficacy of substances such as pharmaceuticals).

The majority of experimental procedures involving mice in 2019 (70%) were for basic research. More specifically, most of the basic research that involved the use of mice focused on the immune system, oncology (cancer), and the nervous system.

The majority of experimental procedures involving fish in 2019 (67%) were for basic research. Most basic research that involved the use of fish focused on the nervous system and animal behaviour/biology.

Specially protected species in experimental procedures

'Specially protected species' refers to cats, dogs, horses, and primates. These species were used in 1% of experimental procedures (18,000) in 2019.

Cats, dogs, horses and primates are subject to additional protection under Section 5C of the 1986 Act. Licence holders using specially protected species must demonstrate that no other species are suitable for the purposes of the licence and must adhere to additional licence conditions.

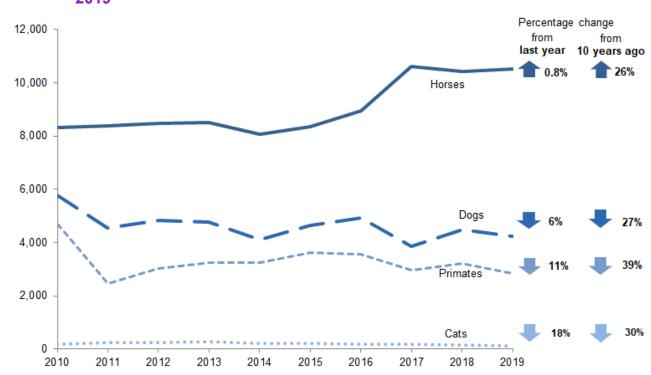


Figure 5. Experimental procedures involving specially protected species, 2010 to 2019

Source: Home Office, <u>Annual Statistics of Scientific Procedures on Living Animals, Great Britain 2019</u> data tables: Table 1.2 and <u>Annual Statistics of Scientific Procedures on Living Animals, Great Britain 2017</u>: time series tables, Table 2.2.

The total number of procedures involving specially protected species has decreased over the past decade from 19,000 in 2010 to 18,000 in 2019. Most notable is the decrease in procedures involving primates and dogs; both of which have decreased 39% and 27% respectively. In 2019, the majority (85% and 71% respectively) of experimental procedures that used primates and dogs were for regulatory procedures, mainly for testing the safety of products and devices for human medicine, dentistry, and veterinary medicine.

The species of primates that were used in experimental procedures in 2019 were cynomolgus monkeys (2,600 procedures), rhesus monkeys (120 procedures) and marmosets and tamarins (110 procedures). The only primates used in regulatory procedures were cynomolgus monkeys.

The number of procedures involving horses had remained relatively stable over the past decade until the increase in 2017. The figure for 2019 has remained at a similar level to 2017, with the majority (77%) of procedures using horses carried out for the routine production of blood-based products. Blood-based products are used for a variety of diagnostic purposes.

The number of experimental procedures that used cats has decreased by 18% in the last year and 30% compared to 10 years ago. There were 130 experimental procedures that used cats in 2019.

Use of endangered species

Information was collected on whether any endangered species, as listed in <u>Annex A of Council Regulation</u> (EC) No 338/97, were used.

Of the 3,043 returns, 2 reported the use of endangered animals in 2019, all involving wild birds used in research for the conservation of the species.

Place of birth of primates

The place of birth of primates used in experimental procedures for the first time can be found in Table 2.2 of the data tables. The place of birth of all other species used in experimental procedures for the first time in each year since 2014 can be found in Table 2.1 of the data tables.

Table 2.2 shows that of the 2,200 primates used for the first time in experimental procedures, all marmosets and tamarins (80) and rhesus monkeys (70) were born in the UK at a licensed establishment, whereas 96% of cynomolgus monkeys were born in either Africa or Asia (1,900 of 2,000 monkeys).

The generation of non-human primates used for the first time in experimental procedures can be found in Table 2.3. of the data tables.

4.2 Genetic status

Of the 1.73 million experimental procedures completed in 2019, over half (58%) used animals that were not genetically altered.

Basic research: aims to expand our knowledge of the structure, functioning and behaviour of living organisms and the environment.

Applied research: attempts to address diseases through prevention and development of treatments. Within the data tables, this is shown as 'Translational/Applied research'.

Regulatory testing:

procedures carried out to satisfy legal requirements, including: ensuring substances are produced to legal specification; evaluating the safety or effectiveness of pharmaceuticals and other substances.

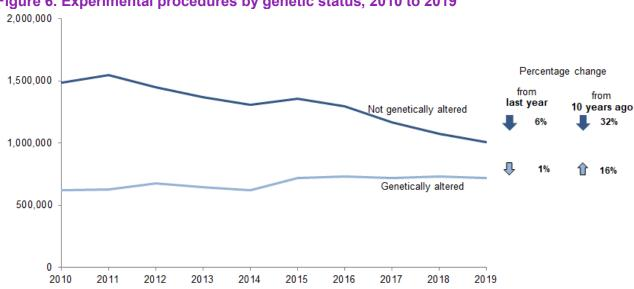


Figure 6. Experimental procedures by genetic status, 2010 to 2019

Source: Home Office, Annual Statistics of Scientific Procedures on Living Animals, Great Britain 2019: data tables, Table 4 and Annual Statistics of Scientific Procedures on Living Animals, Great Britain 2017: time series tables, Table 3.2

As shown in Figure 6, in line with the overall decrease in experimental procedures, the number of experimental procedures involving non-GA animals has decreased by 32% over the last decade, falling by 6% in the last year.

The use of GA animals in experimental procedures has increased over the last decade by 16%. However, their use has remained stable over the past four years, decreasing by 1% since last year. This stability does not correspond with the overall decrease seen in the

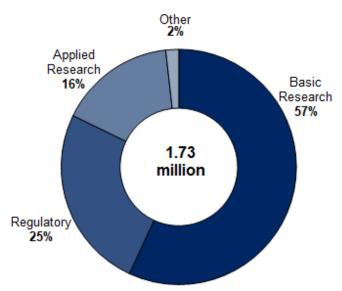
number of procedures for the creation and breeding of GA animals (as can be seen in figure 2).

Further information regarding the genetic status of GA animals used in experimental procedure in 2019 can be found in Table 4 of the data tables.

4.3 Purpose

Experimental procedures accounted for half (51%) of the 3.40 million procedures in 2019 Figure 7 shows the purpose of these procedures.

Figure 7. Experimental procedures by purpose, 2019



Source: Home Office, <u>Annual Statistics of Scientific Procedures on Living Animals, Great Britain 2019</u>: data tables, Table 1.2

Notes: Experimental procedures carried out for higher education or training, the preservation of species and for the protection of the national environment accounted for 2% and therefore are not visible.

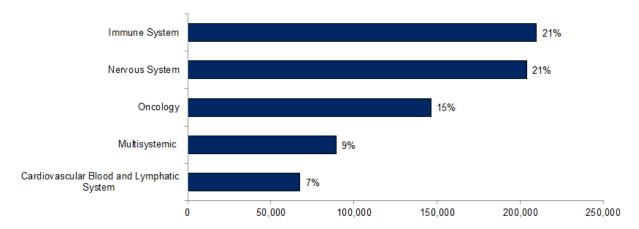
As shown in Figure 7, over half (57%) of the experimental procedures carried out in 2019 were for **basic research**. A further 25% were conducted for **regulatory testing** purposes, and the remainder were mostly for **applied research** (16%).

The proportions shown in Figure 7 have remained stable since 2014 when the data was first collected using these purpose classifications. The experimental purpose classifications prior to 2014 are not directly comparable.

Basic research

In 2019, 984,000 experimental procedures were carried out for basic research purposes. The most common areas focused upon in this research, as shown in Figure 8, were: the nervous system (21%), the immune system (21%), and cancer (oncology; 15%).

Figure 8. Most common areas focused upon in experimental procedures for basic research, 2019



Source: Home Office, Annual Statistics of Scientific Procedures on Living Animals, Great Britain 2019: data

tables, Table 5

Notes: Research is classified as multisystemic when numerous body organs and systems are targeted.

The distribution of purposes for basic research has remained mostly similar since 2014. Studies into the immune system, the functioning and disease of the nervous system and cancer including its development and control mechanisms (oncology) have been reported within the top five most common areas for basic research in each year since 2014.

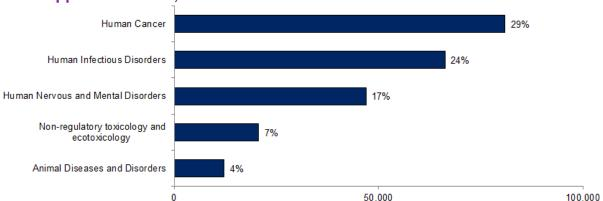
For data on all purposes for basic research by species, see Table 5 of the data tables.

Applied research

There were 277,000 experimental procedures for applied research (16% of all experimental procedures). Applied research attempts to address diseases through prevention and development of treatments and, as shown in Figure 9, the most common areas of research were human cancer (29%), human infectious disorders (24%), and human nervous and mental disorders (17%).

Almost all of the experimental procedures for applied research focusing on human cancer used mice (99.5%). Almost all (99.6%) experimental procedures for applied research focusing on the human nervous and mental disorders used mice, rats, or fish.

Figure 9. Most common areas focused upon in experimental procedures for applied research, 2019



Source: Home Office, <u>Annual Statistics of Scientific Procedures on Living Animals, Great Britain 2019</u>: data tables, Table 6

Notes: Non-regulatory toxicology and ecotoxicology covers toxicology, method development and investigations prior to regulatory studies.

Similar to basic research, the distribution of purposes for applied research has also remained similar since 2014, with human infectious disorders, cancer, and nervous and mental disorders consistently being within the top five most common areas of applied research in each year.

For data on all purposes for applied research by species, see Table 6 of the data tables.

Regulatory

There were 437,000 procedures carried out for regulatory purposes in 2019 (25% of all experimental procedures). Regulatory procedures are carried out to satisfy the legal requirements necessary to enable materials, products and devices to be licensed for use. Regulatory procedures are usually carried out during the final stages of research and development and focusses on safety and efficacy.

Of the 437,000 regulatory procedures in 2019, the most common legislative requirements were legislation on medicinal products for human (41%) or veterinary use (32%). No procedures were carried out for cosmetics testing.

The majority (94%) of regulatory procedures were undertaken to satisfy UK and/or EU legislation.

Routine production: covers studies carried out for manufacturing processes requiring regulatory approval.

Toxicity and other safety testing: studies for safety evaluation of products and devices for human medicine, dentistry, and veterinary medicine.

Quality control: the testing of quality control parameters of a product, and any controls carried out during the manufacturing process for registration purposes, to satisfy any other national or international requirements or to satisfy the in-house policy of the manufacturer.

Other efficacy and tolerance testing: efficacy testing of biocides and pesticides is covered under this category as well as the tolerance testing of additives in animal nutrition.

Figure 10 shows that the proportion of each purpose of regulatory procedures carried out in 2019 were relatively similar for routine production, toxicity and other safety testing and quality control reasons.

Figure 10. Experimental procedures for regulatory purposes by sub-purpose, 2019

Routine production 35% Toxicity and other safety testing

Quality control Other efficacy and tolerance testing 0 100,000 200,000

Source: Home Office, Annual Statistics of Scientific Procedures on Living Animals, Great Britain 2019: data tables, Table 7.1

In contrast to their predominant use in experimental procedures for basic research and applied research, mice were used in just under a third (30%) of all regulatory procedures, although were the most commonly used species. The second most common species used in regulatory procedures were domestic chicken which were used in 26% (115,000) of all regulatory procedures. More specifically, 97,000 regulatory procedures using domestic chicken in 2019 were for the routine production of 'other' products, such as antigens for vaccines.

Techniques of special interest

Information was collected on whether any procedures were related to techniques of interest to the Home Office (i.e. areas related to Home Office policies). The areas of interest include testing of alcohol, tobacco and household products. An additional area of interest is ascites methods of monoclonal antibody production, because a non-animal alternative exists. No ascites methods of monoclonal antibody production were used.

In 2019, there were 67 experimental procedures (regulatory (toxicity) testing for industrial chemicals legislation) which involved the testing of household product ingredients. There was no re-use of animals for these procedures, therefore 67 animals were used. Of the 67 animals 26 rats were used in procedures that were assessed as mild, 37 rats were used in procedures that were moderate, and 4 mice and 4 rats were used in procedures that were assessed as severe.

Rodenticide trials

'Rodenticides' are a category of pest control chemicals intended to kill rodents. Rodenticide trials are field trials of such chemicals and are occasionally undertaken by commercial companies that produce them to assess how safe and effective they are when used.

Of the 3,043 returns, nine reported that rodenticide trials occurred in 2019. We ask data suppliers only to indicate whether field trials of rodenticide substances occurred, as these trials are conducted in semi-field situations where the number of animals is not accurately known as the colonies are not intensively managed.

4.4 Severity

The severity (i.e. pain, distress or suffering) experienced by animals in procedures has been recorded since 2014. There are five severity assessments:

Sub-threshold: When a procedure was authorised under a project licence but did not actually cause suffering above the threshold of regulation, i.e. was less than the level of pain, suffering, distress or lasting harm that is caused by inserting a hypodermic needle according to good veterinary practice.

Non-recovery (under general anaesthesia): When the entire procedure was carried out under general anaesthesia without recovery.

Mild: Any pain or suffering experienced by an animal was, at worst, only slight or transitory and minor so that the animal returns to its normal state within a short period of time.

Moderate: The procedure caused a significant and easily detectable disturbance to an animal's normal state, but this was not life threatening. Most surgical procedures carried out under general anaesthesia and with good post-operative analgesia (i.e. pain relief) would be classed as moderate.

Severe: The procedure caused a major departure from the animal's usual state of health and well-being. This would usually include long-term disease processes where assistance with normal activities such as feeding and drinking were required, or where significant deficits in behaviours/activities persist. It includes animals found dead unless an informed decision can be made that the animal did not suffer severely prior to death.

Severity assessments measure harms to an animal during a procedure and generally reflect the peak severity of the entire procedure; they do not include harms caused to animals as a result of non-procedural events such as transport and housing.

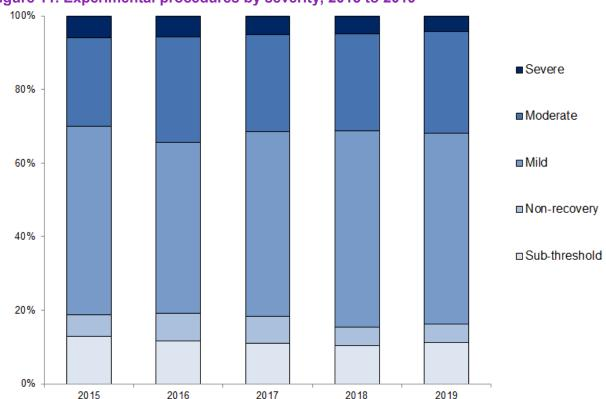


Figure 11. Experimental procedures by severity, 2015 to 2019

Source: Home Office, <u>Annual Statistics of Scientific Procedures on Living Animals, Great Britain 2019</u>: data tables, Table 3.1

Over half (52%) of experimental procedures in 2019 were mild. The proportions of severity assessments for procedures reported in 2019 were similar to those seen in previous years, as shown in Figure 11. Since 2015, sub-threshold procedures have accounted for around 10% of experimental procedures, whilst severe and non-recovery procedures have each accounted for less than 10%.

The severity assessment of experimental procedures varies according to the purpose. However, as shown in Figure 12, the most common severity assessment was mild for each purpose of experimental procedure.

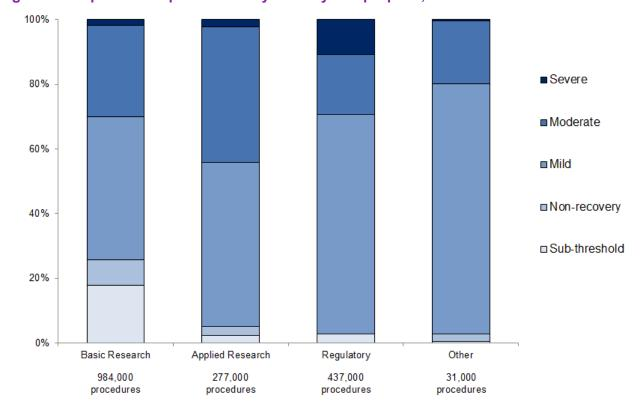


Figure 12. Experimental procedures by severity and purpose, 2019

Source: Home Office, <u>Annual Statistics of Scientific Procedures on Living Animals, Great Britain 2019</u>: data tables, Table 3.1

Neuromuscular blocking agents and anaesthesia

Neuromuscular blocking agents (NMBA) are used for muscle relaxation during some types of experimental procedure such as nerve stimulation under anaesthesia.

The use of NMBA was recorded in 24 of the 3,043 returns. Of these, 21 returns reported that use of NMBA was whilst the animal was under general anaesthesia.

5 Creation and breeding of genetically altered animals

Key results

- Almost all (over 99%) of the 1.67 million procedures for the creation and breeding of GA animals involved mice, fish and rats.
- Most procedures counted under creation and breeding (88%) were for the maintenance of already established GA lines.
- The majority (74%) of procedures for creation and breeding in 2019 were assessed as sub-threshold in severity.

This section covers only procedures counted under the creation and breeding of GA animals. That is, the breeding of animals whose genes have mutated or have been modified.

5.2. Species

Almost all (over 99%) of the procedures for the creation and breeding of GA animals involved mice (87%), fish (12%), or rats (0.5%). Other species used for creation and breeding of GA animals include: amphibians, ungulates (including pigs), and birds – but together they accounted for 0.2% of these procedures.

No specially protected species (horses, dogs, cats, or primates) were used in procedures counted under creation and breeding of GA animals.

Genetic status

Of the 1.67 million procedures for creation and breeding that used GA animals in 2019, the majority (83%) used GA animals with no harmful phenotype (i.e. the animals did not appear or behave any differently from non-GA animals).

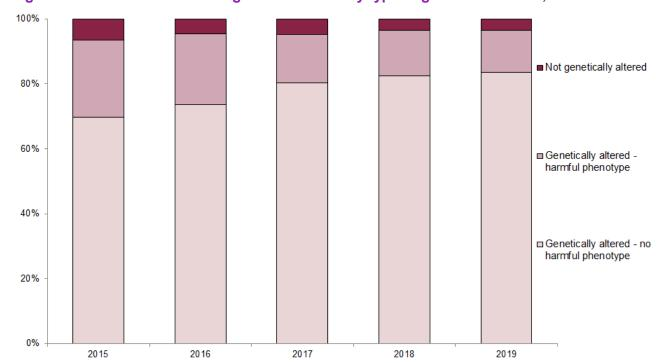


Figure 13. Creation and breeding of GA animals by type of genetic alteration, 2015 to 2019

Source: Home Office, <u>Annual Statistics of Scientific Procedures on Living Animals, Great Britain 2019</u>: data tables, Table 8

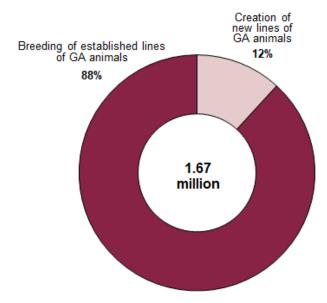
As shown in Figure 13, there has been an increase in proportion of animals used for creation and breeding that are genetically altered without a harmful phenotype (rising from 70% of all creation and breeding in 2015 to 83% in 2019).

There were some animals that were bred with the intention of producing GA animals, but resulted in non-GA animals being born (4% of animals in this category in 2019). In addition, some animals used for the creation of a new genetic line will also have been genetically normal animals (e.g. those used for superovulation).

5.3. Purpose

As shown in Figure 14, of the total 1.67 million procedures for the creation and breeding of GA animals, 88% were for the maintenance of already established GA lines, with the remainder of procedures for the creation of new lines.

Figure 14. Creation and breeding of GA animals by purpose, 2019



Source: Home Office, <u>Annual Statistics of Scientific Procedures on</u> Living Animals, Great Britain 2019: data tables, Tables 8, 9.1 and 10

Of the 197,000 procedures that were for the creation of new GA lines, almost all (94%) were to create new GA lines to be used in basic research. More specifically, these animals were bred to be used in procedures focusing on multisystemic research (39,000 breeding procedures), the

immune system (39,000 breeding procedures), and nervous system (31,000 breeding procedures).

Creation: includes the natural breeding of different stains to produce a new strain and procedures that use standard techniques such as vasectomy for the generation of novel transgenic or mutant lines of GA animals. The birth of a GA animal counts as creation when the line is new and before is it 'established' (i.e. stable and characterised).

Breeding: the production of GA animals of an established line that has been bred for at least two generations. Breeding procedures also include other techniques applied to the animal after birth e.g. genotyping but not any techniques applied as part of an experiment or study.

5.4 Severity

Animals in this category were not used in regulated experimental procedures. As such, the severity experienced by GA animals created and bred are assessed as follows:

- The observable characteristics (phenotype) of the animals, e.g. development of congenital disease (i.e. diseases present at birth) or tumours.
- In the case of animals that have no harmful phenotype but that have been biopsied specifically for genotyping (the process of taking a sample of tissue (a biopsy) and then testing it to determine the genetic make-up of an animal.), the biopsy procedures will generally be assessed as mild.
- The animals assessed as severe in this category are largely animals within breeding
 colonies that were found dead and where the death of the animal was either a result of
 its phenotype or, more commonly, unexplained (all animals found dead are reported
 as severe unless an informed decision can be made that the animal did not suffer
 severely prior to death).
- A small number of the animals used to create new lines of GA animals will have been subjected to surgical procedures (classed as moderate) or the injection of drugs (classed as mild).

Nearly three quarters (74%) of procedures counted under creation and breeding in 2019 were assessed as sub-threshold.

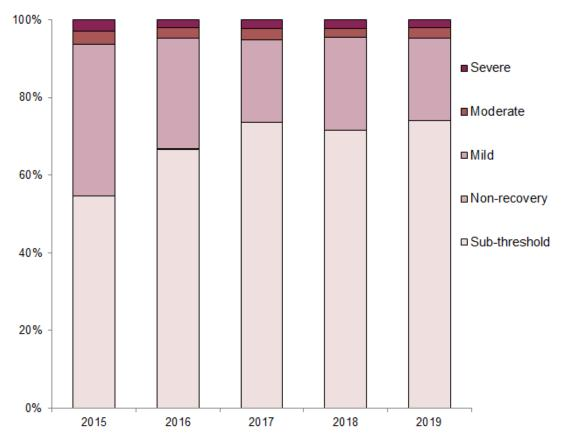


Figure 15. Creation and breeding of GA animals by severity, 2015 to 2019

Source: Home Office, <u>Annual Statistics of Scientific Procedures on Living Animals, Great Britain 2019</u>: data tables, Table 8.

Notes: For each year, non-recovery procedures have accounted for less than 1% and are therefore not visible on the chart.

As shown in Figure 15, overall, the proportion of sub-threshold creation and breeding procedures has increased and mild procedures have decreased since 2015, whereas the proportion of severe and moderate procedures has remained relatively stable.

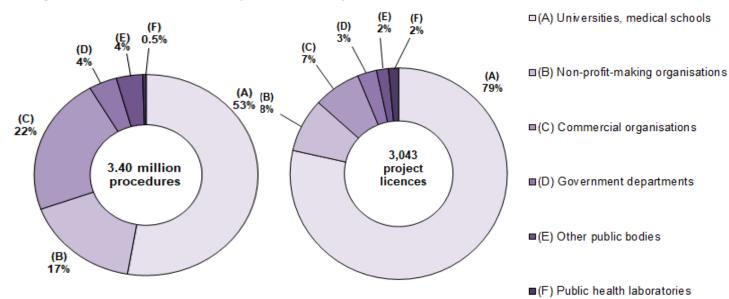
Home Office Inspectors believe that the change in sub-threshold and mild procedures from 2015 does not reflect a true change in severity and initially, many creation and breeding procedures reported as 'mild' should have been reported as 'sub-threshold'. Therefore, the change in severity assessment reflects data suppliers improved familiarity and understanding of severity classifications. As shown in Figure 15, the severity assessments for creation and breeding in 2019 have remained similar to 2018.

6 Establishment and project licences

All projects and establishments seeking to conduct regulated procedures on living animals must be licensed under Animals (Scientific Procedures) Act 1986 (ASPA).

During 2019, there were 160 establishment licences 8 of which did not have any active project licences in 2019 and 3,043 project licences in force.

Figure 16. Procedures and project licences by establishment, 2019



Source: Home Office, <u>Annual Statistics of Scientific Procedures on Living Animals, Great Britain 2019</u>: data tables, Table 11

As shown in Figure 16, the majority of project licences are held by those conducting research at universities or medical schools (79%) although half of all procedures took place at these universities or medical schools. In contrast, 7% of project licences are held within commercial organisations although they conducted 22% of all procedures carried out in 2019. This is due to commercial organisations conducting large programmes of work involving repetitive procedures and tests under fewer project licences.

7 Further information

Accompanying user guide

See the accompanying <u>user guide</u> for information including:

- · background information on the data collection
- uses of the statistics, and links to related statistics
- details on methodology and data quality issues.

Data quality

The UK Statistics Authority has designated these statistics as National Statistics, in accordance with the Statistics and Registration Service Act 2007, signifying compliance with the Code of Practice for Statistics.

National Statistics Status

National Statistics status means that our statistics meet the highest standards of trustworthiness, quality, and public value, and it is our responsibility to maintain compliance with these standards.

The designation of these statistics as National Statistics was confirmed in 2007 following a compliance check by the Office for Statistics Regulation. The statistics last underwent a full assessment of compliance against the Code of Practice in 2012.

Since the latest review by the Office for Statistics Regulation, we have continued to comply with the Code of Practice for Statistics, and have made the following improvements:

- Easier, more intuitive data entry with pop-up messages alerting suppliers to incompatible combinations of data being entered;
- Each year, we consult with colleagues in the Animals in Science Regulation Unit to ensure the collection remains suitable for its purpose.

Revisions

It is standard practice across all Home Office statistical releases to incorporate revisions to previous years' data in the latest release. Corrections and revisions follow the Home Office's statement of compliance with the Code of Practice.

The time series data tables published in the 2019 statistical report include any revisions that have been made to previously published data for the years 2014 to 2018. Since the 2018 publication the following has been revised:

What has changed	Number of procedures affected
Purpose changed from Basic Research to Regulatory use.	20,408
Creation of new genetic line changed from no to yes	369
Purposes changed from Basic Research to Protection of the natural environment in the interests of the health or welfare of human beings or animals	709
Number of Mice used increased	+ 287

Changes in legislation and definitions

Prior to 1986, figures were recorded for the number of 'experiments' on living animals, under the Cruelty to Animals Act 1876. In 1986, the Animals (Scientific Procedures) Act was introduced, and required all 'scientific procedures' to be recorded. This new, broader term largely explains the increase in figures directly after 1986 (see Figure 1).

At the beginning of 2013, an EU Directive (2010/63/EU) came into effect, and as a result changed the way in which the data was collected under UK law from 2014 onwards. All figures for procedures (1986 onwards) are comparable as the definition of a procedure is unchanged. As a result of the change in methodology, the 2014 data is subject to data quality issues (see the user guide for further information).

Additional statistics for animal use in Great Britain

The annual statistics release covers regulated procedures on living animals, under the Animals (Scientific Procedures) Act (ASPA) 1986. This comprises of procedures carried out using animals for experimental purposes, and procedures counted under creation/breeding of genetically altered (GA) animals (i.e. the use of GA animals to create offspring for use in experimental procedures). The use of non-GA animals for breeding, to produce non-GA offspring for use in experimental procedures, is covered under the 1986 Act but is not included in the annual statistics. The annual statistics also do not include the use of other animals 'used' specifically in the support of the production and use of animals in experimental procedures or e.g. sentinel animals for the monitoring of disease within the facilities. This data on breeding an genotyping of animals for 2017 was published by the Home Office in November 2018 on GOV.UK.

Feedback and enquiries

We welcome feedback on the annual statistics release. If you have any feedback or enquiries about this publication, please contact the Fire, Licensing and Public Order Analysis Unit, the Home Office Unit which produced the statistics, via FLPOAU@homeoffice.gov.uk.

Icon credit

The mouse icon used on the summary statistics page was made by Freepik.

Table 1.2: Number of procedures by species of animal and purpose of the procedure, Great Britain 2014 to 2019

Year Arrival Grup, Special Strategy Total Imposition of the Arrival Grup, Special Strategy Total Imposition of the Arrival Grup, Special Strategy Total Imposition of the Arrival Grup, Special Strategy Total Imposition of the Arrival Strategy Total Imposition of the Arrival Strategy Total Imposition of the Arrival Strategy Year (17,124) Total Imposition of the Arrival Strategy Year (17,124) Total Imposition of the Arrival Strategy Year (17,124) Year					Experime	mental purpose of	procedure (exclud	ntal purpose of procedure (excluding creation & breeding)	eding)					
Total Total <th< th=""><th>Year</th><th>Animal Group</th><th></th><th></th><th>Translational/ Applied research</th><th>Protection of the natural environment</th><th>Preservation of species</th><th>Higher education or training</th><th></th><th>Regulatory</th><th>Total experimental procedures</th><th>Creation & breeding of GA animals not used in experimental procedures</th><th>Total procedures</th><th>% of total procedures</th></th<>	Year	Animal Group			Translational/ Applied research	Protection of the natural environment	Preservation of species	Higher education or training		Regulatory	Total experimental procedures	Creation & breeding of GA animals not used in experimental procedures	Total procedures	% of total procedures
Marrantal Marrantal Marrantal 77,14 (19) 71,14 (19)	2019	Total	*Total - all species	984.316	277,303	29.343	311	1.249	0	437.124	1.729.646	1.671.871	3,401,517	100.0
Marryand Relificable convenience 36.86 3.3.55 149 0 67.8 0 91,72 62.89 0 91,72 10.89 9.0 11.00 10.83 Marryand Marryand Humant (Sylvino) (Mascordate) anumant 107 3.08 0 0 1,71 1.583 0 1.583 0 0 1.71 1.583 0 1.583 0	2019	Mammal	Mouse (Mus musculus)	736,474	178,798	138	0	200	0	132,849	1,048,759	1,458,790	2,507,549	73.7
Minimum Experimental policy of control of an interval policy of a control of a co	2019	Mammal	Rat (Rattus norvegicus)	36,895	33,255	149	0	628	0	91,742	162,669	8,400		5.0
Mannant Hantatie (Spriat) (Bockochetta granta) 107 365 0 1,171 1,583 0 1,583 Mannant Hantatie (Spriat) (Bockochetta granta) 107 365 0 0 1,171 1,583 0 1,583 Mannant Hantatie (Spriat) (Cortical grantal) 221 0 0 0 271 1,583 0 0 Mannant Hantatie (Spriat) (Cortical grantal) 383 1 6 0 0 0 0 1,138 0 0 Mannant Christopal (Cortical Grantal) 420 633 1 6 0 <td>2019</td> <td>Mammal</td> <td>Guinea-pig (Cavia porcellus)</td> <td>096</td> <td>2,039</td> <td>0</td> <td>0</td> <td>75</td> <td>0</td> <td>3,857</td> <td>6,931</td> <td>0</td> <td>6,931</td> <td>0.2</td>	2019	Mammal	Guinea-pig (Cavia porcellus)	096	2,039	0	0	75	0	3,857	6,931	0	6,931	0.2
Mamman Homoglian Chande (Chandes (Chandes))))) 271 0 0 271 0	2019	Mammal	Hamster (Syrian) (Mesocricetus auratus)	107	305	0	0	0	0	1,171	1,583	0	1,583	0.0
Mammal Other Codering (above Approximation) 271 0 271 0 271 0 271 0 271 0 271 0 271 0 271 0 271 0	2019	Mammal	Hamster (Chinese) (Cricetulus griseus)	0	0	0	0	0	0	0	0	0	0	0.0
Mammal Other Conforcing (other Condentie) 86.65 16 0 <td>2019</td> <td>Mammal</td> <td>Mongolian Gerbil (Meriones unguiculatus)</td> <td>271</td> <td>0</td> <td>0</td> <td>0</td> <td>0</td> <td>0</td> <td>0</td> <td>271</td> <td>0</td> <td>271</td> <td>0.0</td>	2019	Mammal	Mongolian Gerbil (Meriones unguiculatus)	271	0	0	0	0	0	0	271	0	271	0.0
Mammal Exhibit (Optical control) Season of the control contro	2019	Mammal	Other rodent (other Rodentia)	828	30	16	0	0	0	0	904	0	904	0.0
Maximal Carticle is called supply carticles cartivals 131 0 0 0 0 0 131 0 4.055 Maximal Adminish 142 333 0 0 0 0 0 0 4.055 0 4.055 Maximal Charle (spice founds) 142 333 0	2019	Mammal	Rabbit (Oryctolagus cuniculus)	949	809	0	0	0	0	8,631	10,188	0	10,188	0.3
Mammal Design (Color Data) 420 633 0 0 0 105 105 105 Mammal Other Cannot (but of Marmal) Other Cannot (but of Marmal) 142 33 0 0 0 14 428 0 105 Mammal Cherr (Maste putoris fund) 75 33 0 0 0 14 428 0 125 Mammal Cherr (Maste putoris fund) 25 26 124 0	2019	Mammal	Cat (Felis catus)	131	0	0	0	0	0	0	131	0	131	0.0
Mammal Fortier (Aucheite particals) 142 33 0 0 172 0 172 Mammal Fortier (Aucheite particals) 142 333 0 0 0 1 428 0 428 Mammal Fortier (Aucheite particals) 652 21,39 1,647 0 0 0 0 428 0 428 Mammal Fortier (Aucheite particle) 652 21,13 1,647 0 23,13 4,760 0 1,71 0 436 0 1,05 Mammal Fortier (Aucheite particle) 2,64 0<	2019	Mammal	Beagle (Canis lupus familiaris)	420	633	0	0	0	0	3,002	4,055	0	4,055	0.1
Mammal Fertile Lating (Author Rate) and Lating Author) 75 333 0 0 11 428 0 428 0 428	2019	Mammal	Other dog (other Canis)	142	30	0	0	0	0	0	172	0	172	0.0
Mammal Other cannot control co	2019	Mammal	Ferret (Mustela putorius furo)	75	333	0	0	6	0	11	428	0	428	0.0
Mammal Horizona and characterial decirates) 622 1,47 0 0 8,157 10,512	2019	Mammal	Other carnivore (other Camivora)	63	70	237	2	0	0	0	372	0	372	0.0
Mammal Opinional organizations) 256 2129 16 0 2313 4,760 145 4,905 Mammal Opinional organizations of capt of capt a segggraps functs) 36 2.18 3.15 80 3.17 0 4,756 53.286 4.1 5.586 <t< td=""><td>2019</td><td>Mammal</td><td>Horse and other equid (Equidae)</td><td>622</td><td>86</td><td>1,647</td><td>0</td><td>0</td><td>0</td><td>8,157</td><td>10,512</td><td>0</td><td>10,512</td><td>0.3</td></t<>	2019	Mammal	Horse and other equid (Equidae)	622	86	1,647	0	0	0	8,157	10,512	0	10,512	0.3
Mammal Scheet (Capria ageggacus Nincus) 36 0 15 53 0 53 Mammal Scheet (Capria ageggacus Nincus) 36 2.18 3.17 0 0 4.173 5.326 4.1 5.377 Mammal Cattle (Box pringerius) 860 3.14 839 0 0 0 1.1 5.966 0 5.966 Primate Ammoset and tamarin 25 165 0 0 0 2.426 2.616 0 1.1 5.966 0 5.966 0 5.966 0 5.966 0 <td>2019</td> <td>Mammal</td> <td>Pig (Sus scrofa domesticus)</td> <td>265</td> <td>2,129</td> <td>16</td> <td>0</td> <td>37</td> <td>0</td> <td>2,313</td> <td>4,760</td> <td>145</td> <td></td> <td>0.1</td>	2019	Mammal	Pig (Sus scrofa domesticus)	265	2,129	16	0	37	0	2,313	4,760	145		0.1
Mammal Shee (Post pringer) 2,965 2,218 3,317 0 0 44,736 53,266 41 53,277 Mammal Cattle (Bost intrigents) 860 3,154 839 0 0 41,356 5,966 0 5,966 0 5,966 0 5,966 0 5,966 0 5,966 0 110 0 5,966 0 5,966 0 110 0 5,966 0 110 0 2,616 0 5,966 0 1,10 5,966 0 1,10 5,966 0 2,616 0 2	2019	Mammal	Goat (Capra aegagrus hircus)	36	0	2	0	0	0	15	53	0	23	0.0
Mammal Cattle (Bas pringenius) B60 3,154 839 0 1,113 5,966 0 5,966 Primate Mammal Chances at national strain control. Application of the analysis of the control of	2019	Mammal	Sheep (Ovis aries)	2,965	2,218	3,317	0	0	0	44,736	53,236	41	53,277	1.6
Primate primate Marmoset and tament 43 67 0 0 0 110	2019	Mammal	Cattle (Bos primigenius)	860	3,154	839	0	0	0	1,113	5,966	0	5,966	0.2
Primate Primate Primate Arbonnolus monkey (Macaca fascicularis) 25 165 0 2,426 2,616 0 2,616 Primate Primate Primate Arbonnolus monkey (Macaca fascicularis) R year of the manument of the Arbonnolus monkey (Macaca mulatia) 74 50 0 0 2,616 0 2,616 Primate Pr	2019	Primate	Marmoset and tamarin	43	29	0	0	0	0	0	110	0	110	0.0
Primate Rhess monkey (Meacea mulatta) 74 50 0 0 124 124 Mammal Other us monked (Meacea mulatta) 524 6 5 0 0 0 124 0 124 Brid Domestic formula (other Mammale) 5.056 2,144 149 0 0 0 12,952 12,156 124,078 124 Brid Domestic formula (other Means) 4,742 2.56 749 196 0 0 0 12,4078 188 1 124,078 188 1 0 124,078 188 1	2019	Primate	Cynomolgus monkey (Macaca fascicularis)	25	165	0	0	0	0	2,426	2,616	0	2,616	0.1
Mammal Other mammal (abther mammale) 524 6 6 0 0 0 14,802 12,4078 12,4078 Bird Downer mammal (abther mamm	2019	Primate	Rhesus monkey (Macaca mulatta)	74	20	0	0	0	0	0	124	0	124	0.0
Bird Domestic fowt (Safus obmesticus) 50.66 2,144 149 0 0 114,603 121,952 2,126 124,078 Bird Obal (Sofurity) 388 0 0 0 0 0 388 0 388 0 388 0 388 0 388 0 0 388 0 0 388 0 0 388 0 </td <td>2019</td> <td>Mammal</td> <td>Other mammal (other Mammalia)</td> <td>524</td> <td>9</td> <td>5</td> <td>0</td> <td>0</td> <td>0</td> <td>0</td> <td>535</td> <td>_</td> <td>536</td> <td>0.0</td>	2019	Mammal	Other mammal (other Mammalia)	524	9	5	0	0	0	0	535	_	536	0.0
Bird Outer Incl Cotamix Cotamix 388 0 0 0 0 0 0 388 0 0 388 0 0 388 0 0 388 0 0 388 0 0 388 0 0 388 0 0 0 0 0 0 0 0 0	2019	Bird	Domestic fowl (Gallus domesticus)	5,056	2,144	149	0	0	0	114,603	121,952	2,126	124	3.6
Bird Other bird (other Aves) 4,742 255 749 196 0 2,400 8,342 0 8,342 Amphilian Repaile (Reposite) Repaile (Reposite) Repaire (Revised Revised	2019	Bird	Quail (Cotumix cotumix)	388	0	0	0	0	0	0	388	0	388	0.0
Replie Replie Replie (Reptile) Replie (Reptile) Replie (Reptile) 0 148 0 0 148 0 0 148 0 0 148 0 0 148 0	2019	Bird	Other bird (other Aves)	4,742	255	749	196	0	0	2,400	8,342	0	8,342	0.2
Amphibian Rane (empodrate and piplens) 148 0 0 0 148 0 148 Amphibian Xeno (seevil and topicals) 5,232 0 0 0 0 0 1,647 6,739 1,647 6,789 Amphibian Xeno (seevil and topicals) 345 0 0 0 0 349 0 349 0 349 0 349 0 349 0 349 0 0 349 0 <th< td=""><td>2019</td><td>Repile</td><td>Reptile (Reptilia)</td><td>0</td><td>0</td><td>0</td><td>0</td><td>0</td><td>0</td><td>0</td><td>0</td><td>0</td><td>0</td><td>0.0</td></th<>	2019	Repile	Reptile (Reptilia)	0	0	0	0	0	0	0	0	0	0	0.0
Amphibian Xenopus (laevis and tropicalis) 5,232 0 0 0 0 5,232 1,647 6,879 Amphibian Obbrer amphibian (other Amphibia) 345 0 0 0 0 0 349 0 349 0 348 0 349 0 349 0 0 349 0 0 349 0 0 349 0 0 349 0 0 349 0 0 349 0 0 349 0 0 349 0	2019	Amphibian	Rana (temporaria and pipiens)	148	0	0	0	0	0	0	148	0	148	0.0
Amphibian Other amphibian (other <i>Amphibia</i>) 345 0 0 0 0 349 Amphibian Other amphibian (other <i>Amphibia</i>) 143,599 42,842 1,796 0 0 0 7 188,244 199,728 387,972 1 Fish Other fish (other Piceses) Quality of Piceses) 42,047 8,086 20,283 109 0	2019	Amphibian	Xenopus (laevis and tropicalis)	5,232	0	0	0	0	0	0	5,232	1,647		0.2
Fish Zebrifish (Danio Perio) 143.599 42.842 1,796 0 0 0 7 188.244 199,728 387,972 1 Fish Open companies (Application of Cephralopoda) 42.047 8.086 20,283 109 0 0 0 993 91,609 C phalalopod Cephralopod Cephralopod 0 0 0 0 0 0 0	2019	Amphibian	Other amphibian (other Amphibia)	345	0	0	4	0	0	0	349	0	349	0.0
Fish Other fish (other Pisces) 42,047 8,086 20,283 109 0 <td>2019</td> <td>Fish</td> <td>Zebrafish (Danio rerio)</td> <td>143,599</td> <td>42,842</td> <td>1,796</td> <td>0</td> <td>0</td> <td>0</td> <td>7</td> <td>188,244</td> <td>199,728</td> <td></td> <td>11.4</td>	2019	Fish	Zebrafish (Danio rerio)	143,599	42,842	1,796	0	0	0	7	188,244	199,728		11.4
Cephalopod (Cephalopod (Cephalopod (Cephalopod O) 0 0 0 0 0 0 0 0 0 0 0 0 0 0 0 0 0 0	2019	Fish	Other fish (other Pisces)	42,047	8,086	20,283	109	0	0	20,091	90,616	866		2.7
	2019	Cephalopod	Cephalopod (Cephalopoda)	0	0	0	0	0	0	0	0	0	0	0.0