Public Health England

National Ambulance

Syndromic Surveillance System: England

08 July 2020	Year: 2020 Week:	27		
n This Issue:	Key messages Data to: 05 July 2020			
Key messages				
Syndromic indicators at a glance	During week 27, COVID-19-like ambulance calls decreased slightly (figure 2	<u>?</u>).		
Data summary	Please see the notes for information about the COVID-19-like syndromic indicator			
Indicators by syndrome:	including important caveats around the interpretation of this indicator.	tion of this indicator.		
Total syndromic calls				
COVID-19-like				
Breathing problems				
Heat/cold exposure	A Heat-Health Watch system operates in England from 1 June to 15 September each year. As part			
Falls/ back injuries - traumatic	of the Heatwave Plan for England, the PHE Real-time Syndromic Surveillance team will be routinely monit the public health impact of hot weather using syndromic surveillance data during this period. Heat-health watch level (current reporting week): Level 1: Summer preparedness	loring		
Cardiac/ respiratory arrest	http://www.metoffice.gov.uk/weather/uk/heathealth/			

Syndromic indicators at a glance:

Indicator		Calls*	Trend [†]	Level [‡]
COVID-19-like		6,765	decreasing	-
Breathing problems		8,041	no trend	below baseline levels
Heat/ cold exposure		26	no trend	below baseline levels
Falls/ back injuries - traumatic		11,355	no trend	below baseline levels
Cardiac	Cardiac/ respiratory arrest	1,773	no trend	similar to baseline levels
	Chest pain	8,277	no trend	below baseline levels
Overdose/ ingestion/ poisoning		3,563	no trend	similar to baseline levels
Unconscious/ passing out		6,128	no trend	below baseline levels
Unconscious/ passing out		6,128	no trend	below baseline levels

* Number of syndromic calls received by PHE in the reporting week

[†] Trend is defined as the overall activity over the last few weeks

[‡] Current activity in comparison to historical baselines, which have been constructed using data from 1 January 2018

	Day	Trusts*	Week 27
	Monday	10	13,310
	Tuesday	10	12,668
	Wednesday	10	12,696
	Thursday	9	11,434
	Friday	10	12,506
	Saturday	10	12,779
	Sunday	10	13,112
	Total	(max) 10	88,505

* Ambulance Trusts (England) submitting daily syndromic surveillance data included in report

Chest pain

out

Overdose/ ingestion/ poisoning

Unconscious/ passing

Introduction to charts Notes and further information Acknowledgements

Ambulance

Year: 2020 Week:

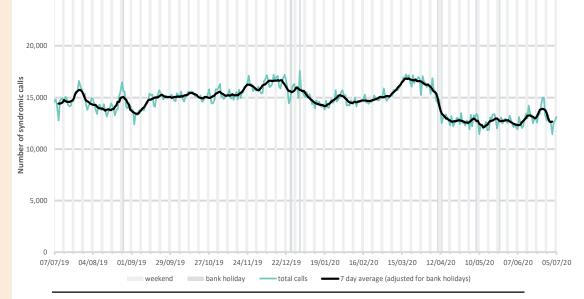


1: Total syndromic calls.

25,000

08 July 2020

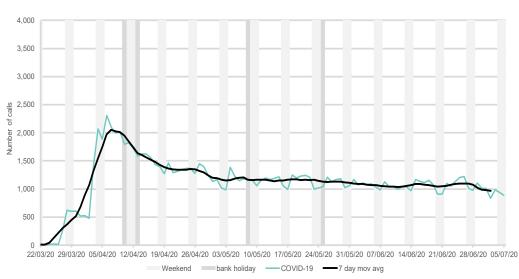
The total number of syndromic calls recorded each day, all ages, England.



2: 'COVID-19-like' calls.

Daily number of calls (and 7-day moving average*) that use the 'pandemic/epidemic/ outbreak' chief complaint category, England. This is related to patients reporting COVID-19-like symptoms but is not a count of COVID-19 cases. Please see the notes section for further information and caveats about this indicator.

Intentionally left blank



08 July 2020

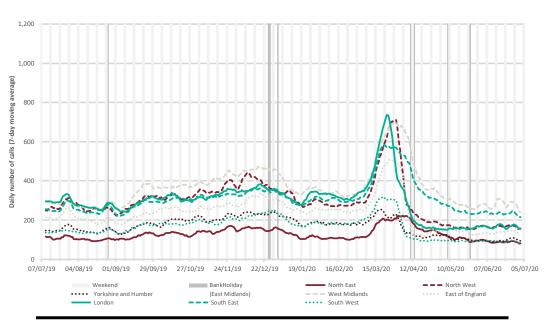
3: Breathing problems.

Daily number of calls related to 'breathing problems', England.



3a: Breathing problems calls by PHE Centre.

Number of daily breathing problems calls by PHE Centre, shown as a 7-day moving average*. Please note: East Midlands is not included as no breathing problems calls are received.



Intentionally blank

* 7-day moving average adjusted for bank holidays.

Ambulance

Year: 2020 Week: 27

08 July 2020

4: Heat/cold exposure.

200

180

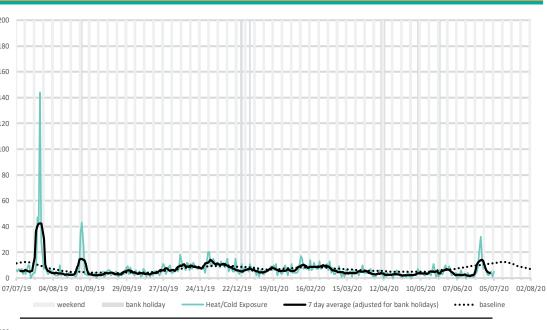
160

140

Daily number of calls related to 'heat/ cold exposure, England.

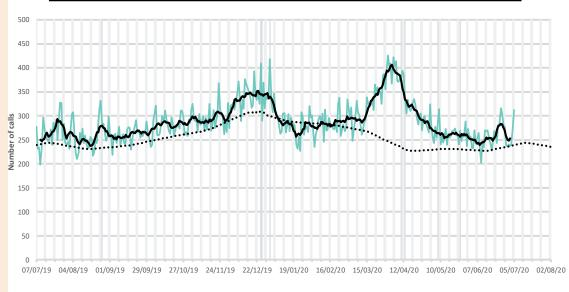
5: Falls/ back injury traumatic.

Daily number of calls related to 'falls/ back injury - traumatic', England.





- Falls/Back Injuries - Traumatic 7 day average (adjusted for bank holidays) ••••• baseline weekend bank holiday -



Cardiac/Respiratory Arrest

-

7 day average (adjusted for bank holidays)

6: Cardiac/respiratory arrest.

Daily number of calls related to 'cardiac/ respiratory arrest', England.

* 7-day moving average adjusted for bank holidays.

weekend

bank holiday

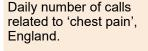
Ambulance

Year: 2020 Week: 27

••••• baseline

08 July 2020

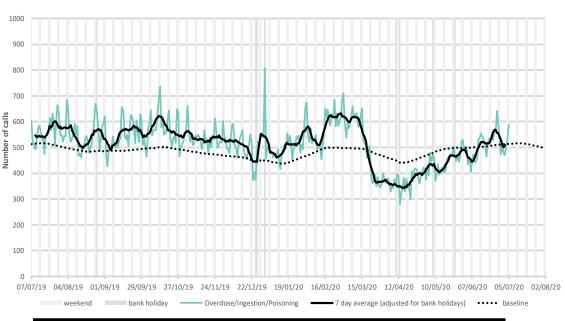
7: Chest pain.

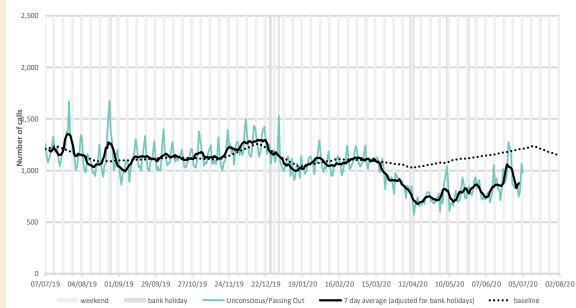




8: Overdose/ingestion/ poisoning.

Daily number of calls related to 'overdose/ ingestion/ poisoning', England.





9: Unconscious/ passing out.

Daily number of calls related to 'unconscious', England.

* 7-day moving average adjusted for bank holidays.

Ambulance

08 July 2020	Year: 2020 Week: 27				
COVID-19-like ambulance calls:	 During March 2020 ambulance trusts started using a 'Pandemic/Epidemic/Outbreak' triage card to assess potential COVID-19 patients. Calls using this 'Pandemic' triage are now presented in this bulletin as 'COVID-19-like' calls. 				
	• When the Pandemic triage was introduced the number of syndromic indicator calls e.g. breathing problems decreased, reflecting the increased use of the pandemic triage.				
	• Please note that these ambulance calls are not an absolute count of COVID-19 cases assessed by ambulance trusts: not all ambulance trusts use the Pandemic triage card; other chief complaint categories and local codes are also used to triage potential COVID-19 patients.				
	• The 'COVID-19-like' call data presented in this bulletin should therefore be used to				
Introduction to charts:	monitor trends in calls and not numbers.				
	 A 7-day moving average (adjusted for bank holidays) is overlaid on the daily data reported in each chart, unless specified. 				
	 Baselines have been constructed using historical data since 1 January 2018. 				
	• National ambulance syndromic surveillance (NASS) call data are analysed by the Real- time Syndromic Surveillance Team (ReSST) on a daily basis to identify national and regional trends. A statistical algorithm underpins each syndromic surveillance system, routinely identifying activity that has increased significantly or is statistically significantly high for the time of year. Results from these daily analyses are assessed by the ReSST, along with analysis by age group, and anything deemed of public health importance is alerted by the team.				
Notes and further information:					
	Coverage:Total syndromic calls includes all calls where the chief presenting complaint can be				
	mapped to one of the syndromic indicators monitored by Public Health England.				
	 Some indicators are not routinely presented in this report. 				
	• Total syndromic calls is lower than the total number of calls received by ambulance trusts.				
	Description of included NASS indicators:				
	 Breathing Problems: persons finding it difficult to breathe. 				
	Heat/Cold Exposure: heat or cold exposure.				
	 Falls/Back Injuries - traumatic: persons falling or having a back injury. 				
Acknowledgements:	 Cardiac/Respiratory Arrest: persons who have stopped or have ineffective breathing or/and no pulse. 				
	Chest Pain: persons experiencing chest pain or chest discomfort.				
	Overdose/Ingestion/Poisoning: overdoses, ingestion of a substance or poisoning.				
	Unconscious/Passing out: persons who are unconscious, not alert or fainting.				
	We would like to thank:				
	•North East, North West, Yorkshire, East Midlands, West Midlands, East of England, London, South East Coast, South Central, and South Western NHS Ambulance Trusts for submitting anonymised, daily data to the National Ambulance Syndromic Surveillance system.				
	 The Association of Ambulance Chief Executives for their support in establishing this system. 				
Contact ReSST: syndromic.surveillance	Produced by: PHE Real-time Syndromic Surveillance Team				
@phe.gov.uk	Web. https://www.gov.uk/government/collections/syndromic-surveillance-systems-and-analyses				