Testing and new cases (UK)



Testing

Includes tests carried out and posted out. Some people are tested more than once.

197,007 tests as of 11 June

6,240,801 tests in total

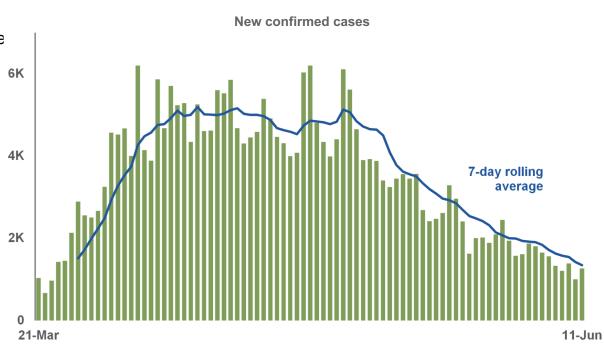


Confirmed cases

Only includes cases tested positive. There are more cases than confirmed here.

1,266 cases confirmed as of 11 June

291,409 cases confirmed in total







Data from Hospitals



462

Estimated admissions with COVID-19 (England, Wales, Northern Ireland)

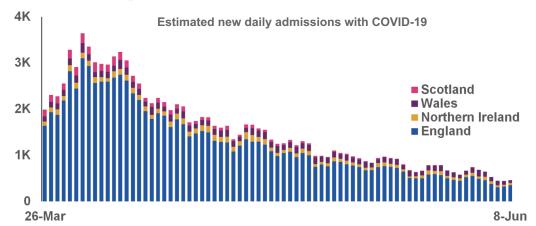
on 8 June Down from 658 on 1 June

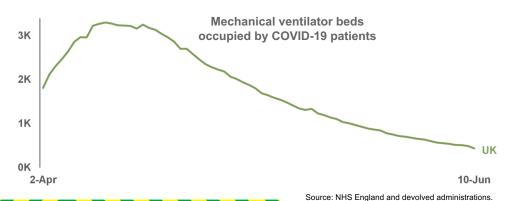


Mechanical ventilator beds occupied with COVID-19 patients (UK)

on 10 June
Down from 604 on 3 June

Definitions vary across the devolved administrations. See statistical notes for more information.









Further details on data sources can be found here:
https://www.gov.uk/government/collections/slides-and-datasets
to-accompany-coronavirus-press-conferences

People in Hospital with COVID-19 (UK)



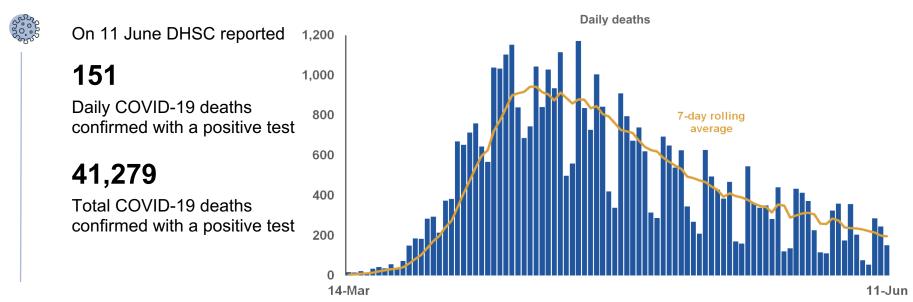
5,911 people are in hospital with COVID-19, down from 7,309 this time last week. Scotland Northern Ireland North East & Yorkshire 4K 4K 4K 2K 2K 2K 0K 0K 19-Mar 09-Jun 20-Mar 10-Jun 20-Mar 10-Jun Midlands North West Wales 4K 4K 4K Change to reporting method 2K 2K 2K 20-Mar 10-Jun 20-Mar 10-Jun 10-Jun 20-Mar South West South East East of England London 4K 4K 4K 4K 2K 2K 2K 2K 0K 10-Jun 20-Mar 20-Mar 20-Mar 20-Mar 10-Jun 10-Jun 10-Jun





Daily COVID-19 deaths confirmed with a positive test (UK)

The numbers presented here from the Department for Health and Social Care relate to deaths where COVID-19 was confirmed with a positive test.



Weekly registered deaths from the Office for National Statistics include cases where COVID-19 is mentioned on the death certificate but was not confirmed with a test. On 29 May, ONS reported 50,107 cumulative registered deaths from COVID-19. This was 11,514 more than the DHSC figure for the same date.





Department of Health &

Social Care

Contact tracing first week (England)

28 May to 3 June 2020



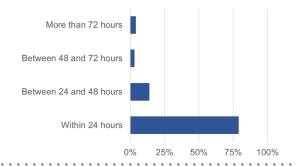
2 8,117

people testing positive for coronavirus had their case transferred to the contact tracing system



were reached and asked to provide contacts

Time taken for people to provide details of recent contacts



26 **31,794**

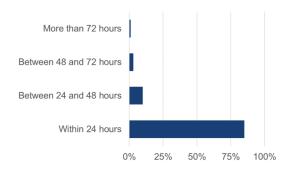
recent contacts were identified through the Test and Trace Service



26,985 (85%)

of those contacts were reached and were asked to selfisolate

Time taken for contacts reached to self-isolate







Source: Department of Health and Social Care, NHS Test and Trace. Further details on data sources can be found here:

https://www.gov.uk/government/statistics/nhs-test-and-tracestatistics-england-28-may-to-3-june-2020

This is corrected from the version published on 18th June

Annex: Statistical notes

Testing and new cases (UK)

Tests: The <u>number of tests</u> includes; (i) tests processed through our laboratories, and (ii) tests sent to individuals at home or to satellite testing locations. Tests processed through laboratories are counted at the time of processing in the laboratory and not when they are issued to people. Tests sent to individuals at home or to satellite testing locations are counted when tests are dispatched and not at the time of processing in the laboratory. Testing under Pillar 3 has been included from 1 June.

Cases: <u>Cases</u> are reported when lab tests are completed. This may be a few days after initial testing. Chart date corresponds to the date tests were reported as of the 24 hours before 9am that day. Only includes cases tested positive. There are more cases than confirmed here. There may be a small percentage of cases where the same person has had more than one positive test result for COVID-19.

For more information please see: https://www.gov.uk/guidance/coronavirus-covid-19-information-for-the-public

Data from hospitals

Estimated daily admissions with COVID-19 (UK): England data captures people admitted to hospital who already had a confirmed COVID-19 status at point of admission, and adds those who tested positive in the previous 24 hours whilst in hospital. Inpatients diagnosed with COVID-19 after admission are assumed to have been admitted on the day prior to their diagnosis. England data were revised on 8 June to reflect a methodology change in calculating estimated admissions and has resulted in historical revisions of the full time series. Northern Ireland data includes suspected and confirmed COVID-19 admissions by admission date. Wales data includes confirmed and suspected cases, and is the number of admissions to the hospital in the previous 24 hour period up to 9am. The status of COVID/non-COVID is as at the time of reporting not at time of admission. Data for Scotland provides the profile of admissions into hospital for patients who tested positive for COVID-19 in the 14 days prior to admission to hospital, on the day of their admission or during their stay in hospital. The data are published weekly by Public Health Scotland: https://beta.isdscotland.org/find-publications-and-data/population-health/covid-19/covid-19-statistical-report/

Ventilator beds with COVID-19 patients (UK): Reporting on bed capacity has shifted from ventilator bed capacity to the number of ventilator beds occupied with COVID-19 patients. The data shows the overall number of Mechanical Ventilation beds that are occupied by COVID patients, by nation. This measure includes both Nightingale hospitals and Dragon's Heart/Ysbyty Calon y Ddraig field hospital. The trends in these graphs are impacted by both reserved and devolved policies. For Wales mechanical ventilator beds cover invasive ventilated beds in a critical care setting, plus those outside of a critical care environment. Scottish figures include people in ICU with confirmed or suspected COVID-19, and may include a small number of patients who are not on mechanical ventilation. England figures include the number of COVID patients in beds which are capable of delivering mechanical ventilation. Northern Ireland figures include the number of COVID patients in beds which are capable of delivering mechanical ventilation.

Annex: Statistical notes

People in hospital with COVID-19 (UK)

Community hospitals are included in figures for Wales from 23 April onwards. England and Scottish data includes confirmed cases, Northern Ireland and Welsh data includes confirmed and suspected cases. Due to the way Northern Ireland report, the UK figure is calculated by taking the most recent day for Great Britain plus the previous day for Northern Ireland. National data may not be directly comparable as data about COVID-19 patients in hospitals is collected differently across nations. From 22 May, a change in reporting resulted in some patients in Wales being reclassified as COVID patients. Prior to this date, some COVID positive patients who had been in hospital for 14 days and recovered were reported as non COVID patients. Northern Ireland data were revised on 30 May to reflect a methodology change for calculating the number of COVID inpatients.

Daily COVID-19 deaths confirmed with a positive test (UK)

Figures on <u>deaths</u> relate to those who have tested positive for COVID-19. The 7-day rolling average (mean) of daily deaths is plotted on the last day of each seven day period. UK deaths are reported when paperwork is filed, rather than time of death. Deaths are reported in the 24 hours up to 5pm on the previous day. On 1 June the deaths data have been revised to include an additional 445 deaths in England from the period 26 April – 31 May. The published daily series has been revised to show when these deaths were reported. For more information please see: https://www.gov.uk/guidance/coronavirus-covid-19-information-for-the-public

NHS Test and Trace (England)

Figures on Test and Trace reflect the first week of operation of the contact tracing service. They are collected from management information systems at the NHS Test and Trace service. The numbers include contact tracing undertaken online, by local Health Protection Teams and by contact tracing staff. The number of people providing contacts includes people who have tested positive for coronavirus who have provided details of their recent contacts or have been investigated as part of an outbreak. Those that did not provide contacts includes people who the service could not reach, people who were contacted but did not provide information and people whose cases are being managed as part of active outbreak investigations (for example in Care Homes). Contacts are people who have been identified as being in close contact with someone who has tested positive for coronavirus. This includes people identified by local public health protection teams during outbreak investigations. However, the number of contacts identified as part of an outbreak investigation is not always available. Investigations which are ongoing may not be included. Contacts who have not been reached or agreed to self isolate includes people who the service is unable to reach, situations where there has been no response to reminders and people who have refused to comply with advice to self-isolate. For further information please see: https://www.gov.uk/government/statistics/nhs-test-and-trace-statistics-england-28-may-to-3-june-2020

Further information and data

UK - COVID-19 in the UK

Welsh Government - NHS activity and capacity during the COVID-19 pandemic

Scottish Government - COVID-19 daily data for Scotland

Northern Ireland - COVID-19 statistics