

National Ambulance

Syndromic Surveillance System: England

Data to: 26 April 2020

29 April 2020 Year: 2020 Week: 17

In This Issue:

Key messages

Syndromic indicators at a glance

Data summary

Indicators by syndrome:

Total syndromic calls

Breathing problems

Heat/cold exposure

Falls/ back injuries - traumatic

Cardiac/ respiratory arrest

Chest pain

Overdose/ ingestion/ poisoning

Unconscious/ passing out

Introduction to charts

Notes and further information

Acknowledgements

Key messages

During week 17 ambulance calls for breathing problems decreased further, and are now at baseline levels.

Please note: during week 17 indicator graphs, trends and levels are based on data received from 9 ambulance trusts that have reported consistently during the week.

Syndromic indicators at a glance:

| Indicator | | Calls* | Trend [†] | Level [‡] |
|----------------------------------|-----------------------------|--------|--------------------|----------------------------|
| Breathing problems | | 10,218 | decreasing | similar to baseline levels |
| Heat/ cold exposure | | 21 | no trend | similar to baseline levels |
| Falls/ back injuries - traumatic | | 11,533 | increasing | below baseline levels |
| Cardiac | Cardiac/ respiratory arrest | 2,015 | decreasing | above baseline levels |
| | Chest pain | 6,511 | no trend | below baseline levels |
| Overdose/ ingestion/ poisoning | | 2,469 | increasing | below baseline levels |
| Unconscious/ passing out | | 4,947 | increasing | below baseline levels |

^{*} Number of syndromic calls received by PHE in the reporting week

Data summary:

Daily total syndromic counts and number of English ambulance trusts for which data is included in this bulletin.

| Day | Trusts* | Week 17 |
|-----------|----------|---------|
| Monday | 10 | 13,206 |
| Tuesday | 10 | 12,185 |
| Wednesday | 10 | 12,455 |
| Thursday | 10 | 12,722 |
| Friday | 10 | 13,027 |
| Saturday | 9 | 11,388 |
| Sunday | 9 | 10,982 |
| Total | (max) 10 | 85,965 |

^{*} Ambulance Trusts (England) submitting daily syndromic surveillance data included in report

[†] Trend is defined as the overall activity over the last few weeks

[‡] Current activity in comparison to historical baselines, which have been constructed using data from 1 January 2018

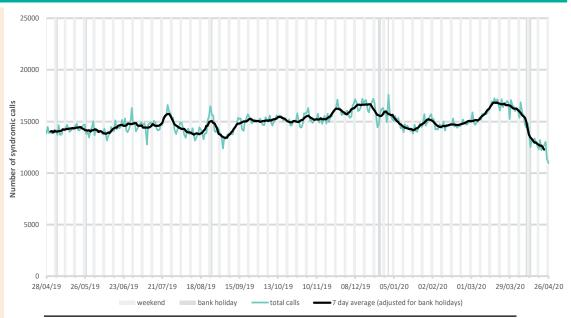


Ambulance

29 April 2020 Year: 2020 Week: 17

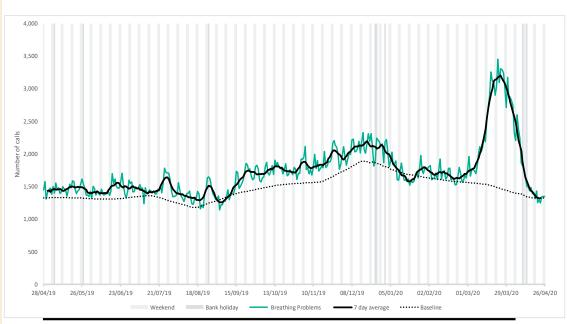
1: Total syndromic calls.

The total number of syndromic calls recorded each day, all ages, England.



2: Breathing problems.

Daily number of calls related to 'breathing problems', England.



Intentionally blank

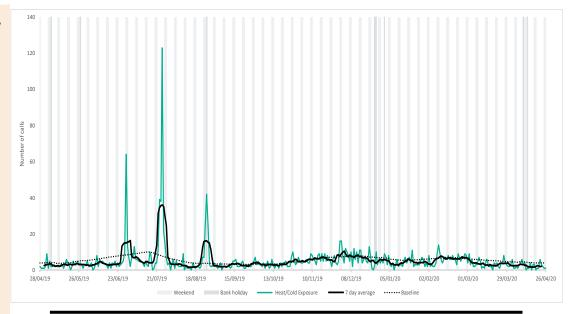
^{* 7-}day moving average adjusted for bank holidays.



29 April 2020 Year: 2020 Week: 17

3: Heat/cold exposure.

Daily number of calls related to 'heat/ cold exposure, England.



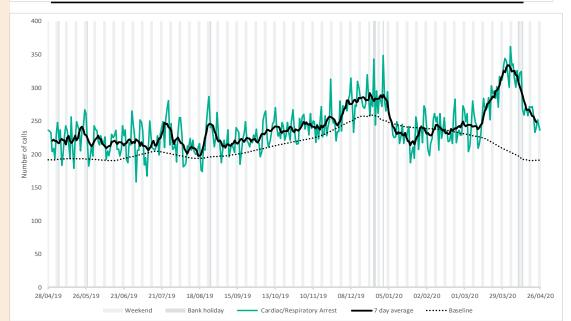
4: Falls/ back injury - traumatic.

Daily number of calls related to 'falls/ back injury - traumatic', England.



5: Cardiac/respiratory arrest.

Daily number of calls related to 'cardiac/ respiratory arrest', England.



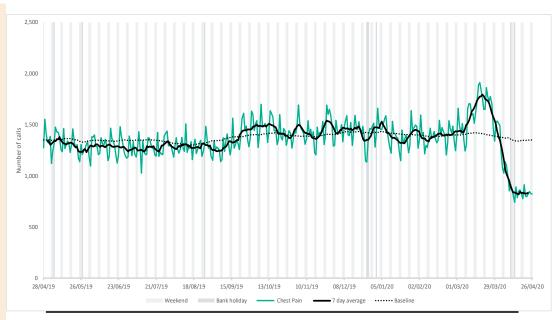
* 7-day moving average adjusted for bank holidays.



29 April 2020 Year: 2020 Week: 17

6: Chest pain.

Daily number of calls related to 'chest pain', England.



7: Overdose/ ingestion/ poisoning.

Daily number of calls related to 'overdose/ ingestion/ poisoning', England.



8: Unconscious/ Passing out.

Daily number of calls related to 'unconscious', England.



* 7-day moving average adjusted for bank holidays.



29 April 2020 Year: 2020 Week: 17

Introduction to charts:

- A 7-day moving average (adjusted for bank holidays) is overlaid on the daily data reported in each chart, unless specified.
- Baselines have been constructed using historical data since 1 January 2018.
- National ambulance syndromic surveillance (NASS) call data are analysed by the Real-time Syndromic Surveillance Team (ReSST) on a daily basis to identify national and regional trends. A statistical algorithm underpins each syndromic surveillance system, routinely identifying activity that has increased significantly or is statistically significantly high for the time of year. Results from these daily analyses are assessed by the ReSST, along with analysis by age group, and anything deemed of public health importance is alerted by the team

Notes and further information:

Coverage:

- Total syndromic calls includes all calls where the chief presenting complaint can be mapped to one of the syndromic indicators monitored by Public Health England.
- Some indicators are not routinely presented in this report.
- Total syndromic calls is lower than the total number of calls received by ambulance trusts.

Description of included NASS indicators:

- Breathing Problems: persons finding it difficult to breathe.
- Heat/Cold Exposure: heat or cold exposure.
- Falls/Back Injuries traumatic: persons falling or having a back injury.
- Cardiac/Respiratory Arrest: persons who have stopped or have ineffective breathing or/and no pulse.
- Chest Pain: persons experiencing chest pain or chest discomfort.
- Overdose/Ingestion/Poisoning: overdoses, ingestion of a substance or poisoning.
- Unconscious/Passing out: persons who are unconscious, not alert or fainting.

Acknowledgements:

We would like to thank:

- North East, North West, Yorkshire, East Midlands, West Midlands, East of England, London, South East Coast, South Central, and South Western NHS Ambulance Trusts for submitting anonymised, daily data to the National Ambulance Syndromic Surveillance system
- The Association of Ambulance Chief Executives for their support in establishing this system.

Contact ReSST: syndromic.surveillance @phe.gov.uk

National Ambulance Syndromic Surveillance System Bulletin.

Produced by: PHE Real-time Syndromic Surveillance Team 1st Floor, 5 St Philips Place, Birmingham, B3 2PW **Tel:** 0344 225 3560 > Option 4 > Option 2

Web: https://www.gov.uk/government/collections/syndromic-surveillance-systems-and-analyses