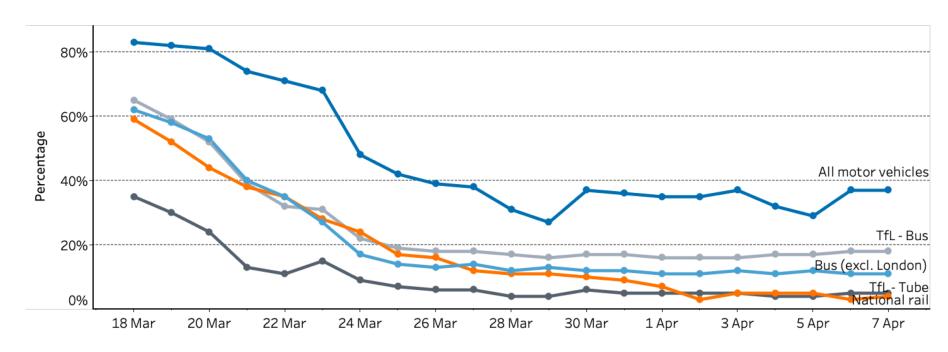


Transport use change

Transport use is down by more than 60% for all transport types compared to early February and has remained steady in the last week The percentage change in the use of all motor vehicles, National Rail, the London Underground (TfL), and bus travel (TfL)

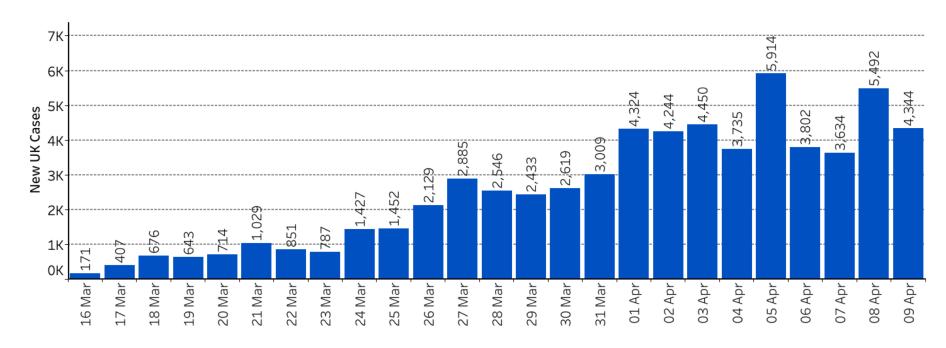


Source: Department for Transport



New UK Cases

Cases are reported when lab tests are completed. This may be a few days after initial testing. Testing capacity is increasing, which is resulting in a greater number of observed cases (Confidence: testing capacity constraints mean there are likely many more cases than currently recorded here)

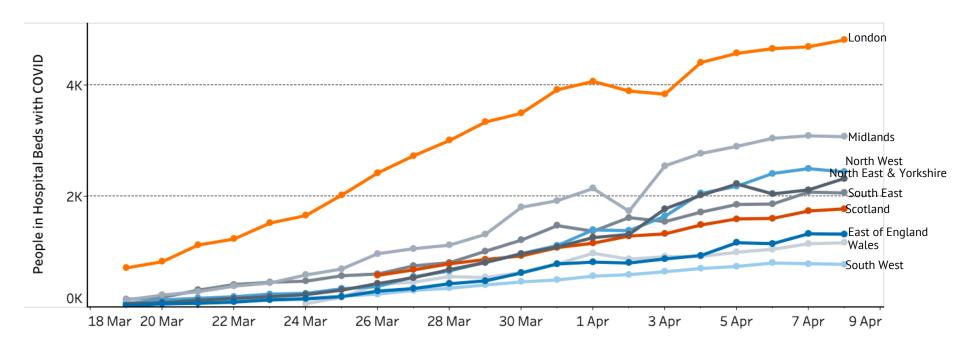


Source: Department of Health and Social Care; Confirmed cases for Pillar 1 only



People in Hospital Beds with COVID-19 (Great Britain)

Over the last 24 hours, the number of people in hospital with confirmed COVID-19 rose by 2% across Great Britain and by 10% in North East & Yorkshire (Confidence: a new categorisation has been added to an existing high quality administrative data set)

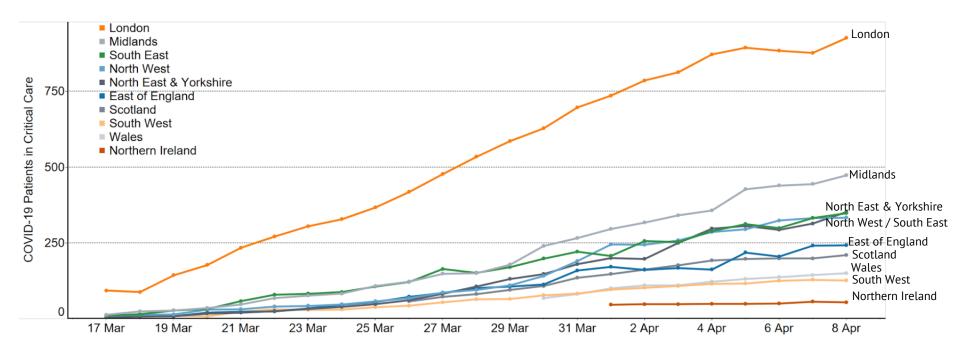


Source: NHSE, Welsh Gov., Scotland Gov.



COVID-19 Patients in Critical Care

Number of COVID-19 Patients in Critical Care increased 43% in the last 7 days, and 5% in the last 24 hours (Confidence: Variable quality - usually high but challenged by weekend staffing levels)

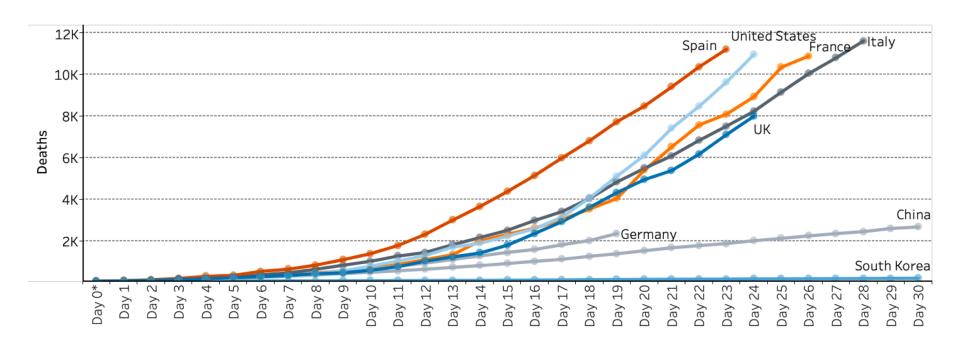


Source: NHSE, Welsh Gov., Scotland Gov., Northern Ireland Executive. This is corrected from the version published on 9th April



Global Death Comparison

Country data is aligned by stage of the outbreak. Day 0 equals the first day 50 deaths were reported (Confidence: deaths are reasonably accurate, but international reporting lags are unclear, so may not be comparing exactly like for like)



Source: Public Health England, Worldometer. Reporting of UK deaths may lag by up to several days