



Statistics on Race and the Criminal Justice System, 2018

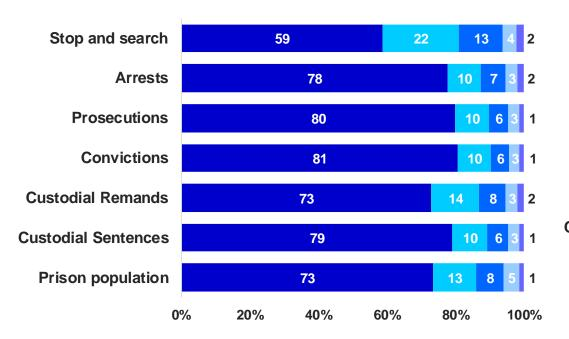
England and Wales

Ethnic groups:

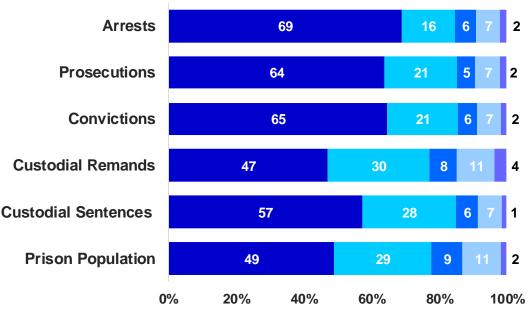
WhiteAsianChineseBlackMixedor Other

Overview

Adults (aged 18 and over)

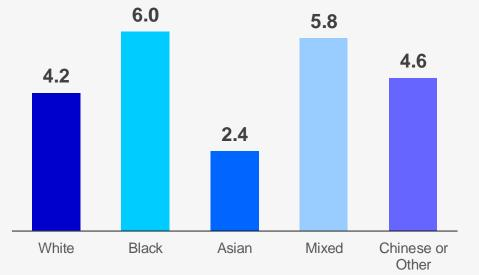


Children (aged 17 and under)

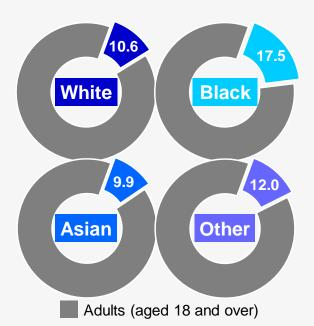


Victims of crime

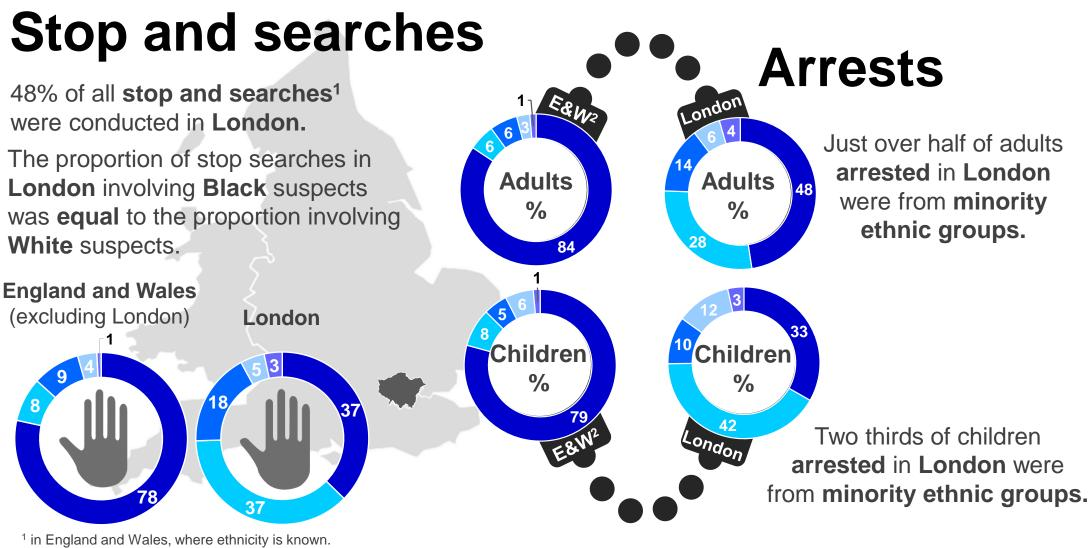
A lower proportion of **Asian** adults were a **victim** of **personal crime** in 2018/19.



In the **Black** ethnic group, a larger proportion of **homicide victims** were **children** compared to other ethnic groups.



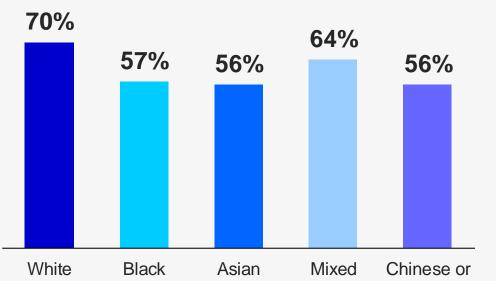
% of adults who were victims of personal crime in the past year (Crime Survey for England and Wales). % of homicide victims who were children, 2015/16 to 2017/18.



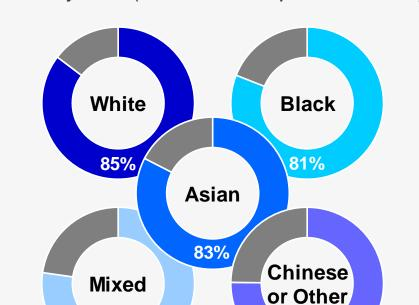
² England and Wales excluding London.

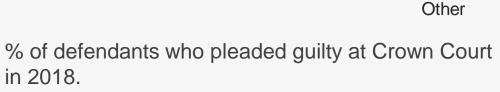
At the criminal courts

White defendants consistently had the highest guilty plea rate since 2012.

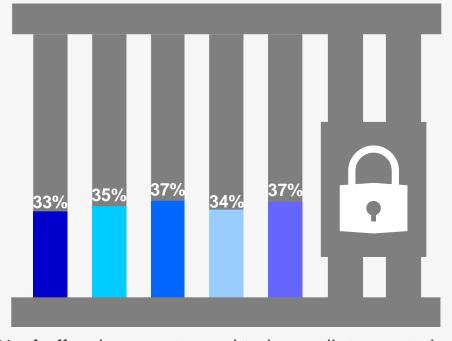


White defendants consistently had the highest conviction ratio for indictable offences over the last 5 years (with the exception of 2015).

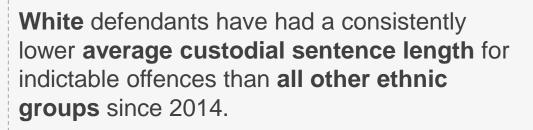




Custody rates for **indictable offences** have been converging for **all ethnic groups** over the last 5 years.



% of offenders sentenced to immediate custody.



75%

77%



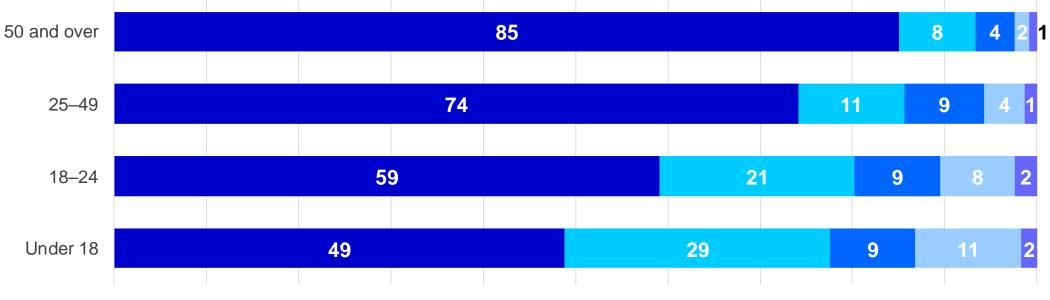
Average custodial sentence length in months.

Offenders in prison



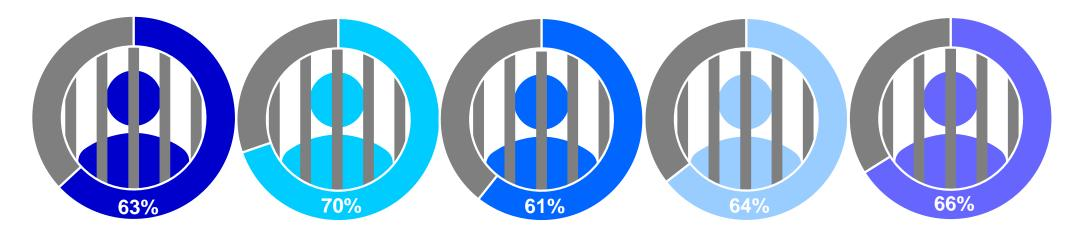


A greater number of **children in prison** were from **minority ethnic groups** as at 30 June 2018; 40% of prisoners **aged under 18** were **Black** or **Mixed** ethnicity.



% of inmates by age, rounded to nearest percentage.

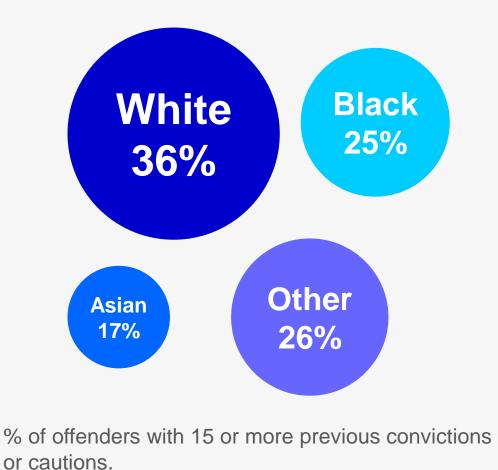
Black prisoners served a greater proportion of their determinate sentences in custody compared to all other ethnic groups in 2018.



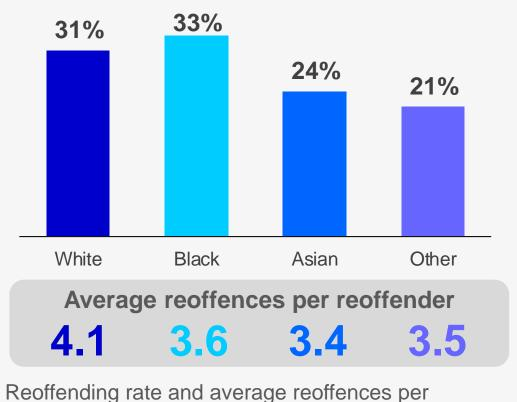
For prisons data, inmates recorded as Chinese have been included in the Asian ethnic group in line with the 2011 Census classification.

Offender characteristics

In 2018, a higher proportion of **White** offenders had a **long history of offending**.



The **Black** ethnic group had the highest **reoffending rate** and **White** reoffenders had the highest number of **reoffences per reoffender**.



reoffender (2016/17 offender cohort).

Practitioners

The proportion of **staff and practitioners** in criminal justice system organisations from **White** ethnic groups has slightly decreased over the last 5 years with equivalent increases seen across most minority ethnic groups.

