

Protecting and improving the nation's health

# Suspected and laboratory confirmed reported norovirus outbreaks in hospitals (England) and norovirus laboratory reports (England and Wales): weeks 14 to 17, 2019

Health Protection Report Volume 13 Number 17

Corrected version published 20 May 2019

#### Suspected and laboratory confirmed reported norovirus outbreaks in hospitals: outbreaks occurring in weeks 14 to 17, 2019 (England)

The hospital norovirus outbreak reporting scheme (HNORS) recorded 17 outbreaks occurring between weeks 14 and 17 2019, all of which led to ward/bay closure or restriction to admissions and 10 of which (59 per cent) were recorded as laboratory confirmed due to norovirus. From week 1 (week beginning 31 December 2018) to week 17 (week beginning 29 April 2019), 105 outbreaks have been reported. Ninety-seven per cent (102) of reported outbreaks resulted in ward/bay closures or restrictions to admissions and sixty-seven per cent (81) were laboratory confirmed as due to norovirus.

## Suspected and laboratory-confirmed reported norovirus outbreaks in hospitals in England, with regional breakdown: outbreaks occurring in weeks 1-17 2019

	Outbreaks between weeks 14-17/2019			Outbreaks between weeks 01-17/2019		
PHE Centre	Outbreaks	Ward/bay closure ∓	Lab confirmed	Outbreaks	Ward/bay closure <del>T</del>	Lab confirmed
East of England						
East Midlands	4	4	3	14	14	8
London						
North East				16	13	13
North West	4	4	1	22	22	18
South East	5	5	4	22	22	20
South West				11	11	9
West Midlands	4	4	2	13	13	6
Yorkshire and Humberside				7	7	7
Total	17	17	10	105*	102*	81*

Ŧ Note: not all outbreaks result in whole wards closures, some closures are restricted to bays only

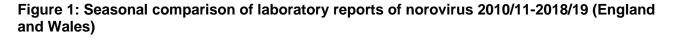
\* Note: not all outbreaks are reported in real time; therefore the cumulative number of outbreaks may be higher than the sum of this reporting period (weeks 14-17) and the totals published in the last reporting periods.

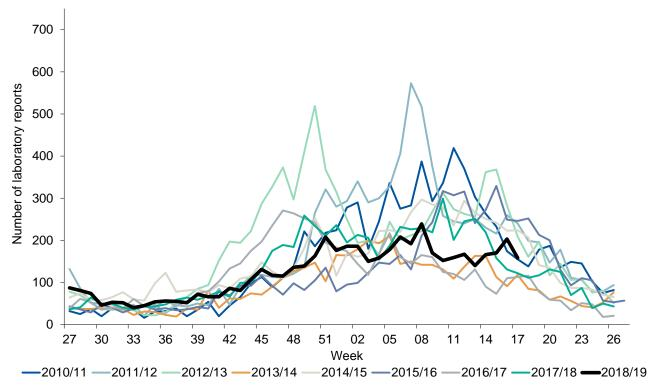
#### Norovirus laboratory reporting: data from SGSS (England and Wales)

From week 1, 2018 to week 17 2019 there were 5340 laboratory reports of norovirus. This is comparable to the average number of laboratory reports for the same period in the five years between 2014 and 2018 (5619).

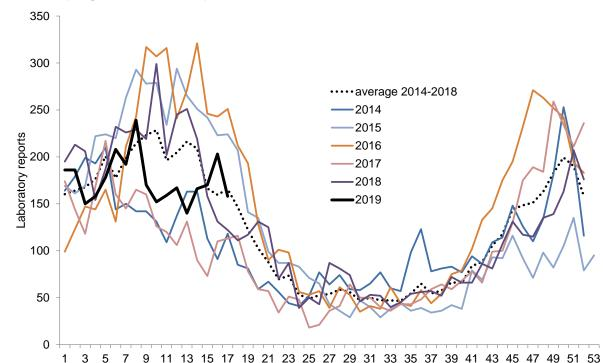
*Note*: Data from laboratory reporting are subject to a reporting delay and the number reported in the most recent weeks is likely to rise as further laboratory reports are received.

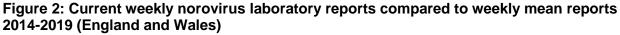
Suspected and laboratory confirmed reported norovirus outbreaks in hospitals (England) and norovirus laboratory reports: weeks 14 to 17 (England and Wales) Health Protection Report Volume 13 Number 17





*Note*. The norovirus season runs from week 27 in year 1 to week 26 in year 2, i.e. week 27 2016 – week 26 2017 July to June, in order to capture the winter peak in one season.





<sup>3 5 7 9 11 13 15 17 19 21 23 25 27 29 31 33 35 37 39 41 43 45 47 49 51 53</sup> Week number

Suspected and laboratory confirmed reported norovirus outbreaks in hospitals (England) and norovirus laboratory reports: weeks 14 to 17 (England and Wales) Health Protection Report Volume 13 Number 17

### About Public Health England

Public Health England exists to protect and improve the nation's health and wellbeing, and reduce health inequalities. We do this through world-class science, knowledge

and intelligence, advocacy, partnerships and the delivery of specialist public health services. We are an executive agency of the Department of Health, and are a distinct delivery organisation with operational autonomy to advise and support government, local authorities and the NHS in a professionally independent manner.

#### About Health Protection Report

*Health Protection Report* is a national public health bulletin for England and Wales, published by Public Health England. It is PHE's principal channel for the dissemination of laboratory data relating to pathogens and infections/communicable diseases of public health significance and of reports on outbreaks, incidents and ongoing investigations.

Public Health England, Wellington House, 133-155 Waterloo Road, London SE1 8UG Tel: 020 7654 8000 <u>www.gov.uk/phe</u> Twitter: @PHE\_uk Facebook: www.facebook.com/PublicHealthEngland

Queries relating to this document should be directed to: <u>noroOBK@phe.gov.uk</u>

© Crown copyright 2019

You may re-use this information (excluding logos) free of charge in any format or medium, under the terms of the Open Government Licence v3.0. To view this licence, visit <u>OGL</u> or email <u>psi@nationalarchives.gsi.gov.uk</u>. Where we have identified any third party copyright information you will need to obtain permission from the copyright holders concerned.

Published May 2019 PHE publications gateway number: 2018815



PHE supports the UN Sustainable Development Goals

