

EU Type Examination Certificate Number: 0120/SGS0297

Materiels De Controle Industriel

ZAC des Carrouges Chemin de Montreuil a Claye 93140 BONDY FRANCE

Instrument Identification: CONTAX 1M Series

Single phase, Active Import/Export (kWh), Electricity Meter

Instrument Traceable Number 0120/SGS0297

has been assessed and certified as meeting the requirements of

EU Directive 2014/32/EU

on Measuring Instruments Annex II, Module B

It is certified that the manufacturer's technical design and specimen for the above instrument has been examined and, based on the evidence submitted, it is considered that the instrument conforms to the requirements of Annex V of EU Directive 2014/32/EU

This certificate must be used in conjunction with a certificate covering the product verification as required in Annex II, Module D or Annex II, Module F

This certificate is valid until 11th October 2026

Certification is based on report number(s) SHES1601000434001 dated 10th October 2016 EMA228674 EMA238085

Authorised Signature

SGS United Kingdom Limited, Notified Body 0120 Unit 202B Worle Parkway, Weston-super-Mare, BS22 6WA, UK t +44 (0)1934 522917 f +44 (0)1934 522137 www.sgs.com

Contact Address SGS United Kingdom Ltd, Units 12A & 12B, South Industrial Estate, Bowburn, Durham, DH6 5AD, UK t +44 (0)191 377 2000 f +44 (0)191 377 2020 www.sqs.com

MID-B-06E Rev 9 EU Type Examination Cert.
Page 1 of 8



0120/SGS0297

Issue Number: 1 Dated: 31st May 2017

1. Technical Data

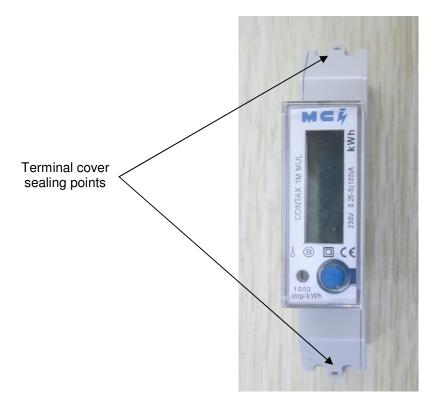
1. Technical Data	1
Manufacturer	MCI
Meter Types	CONTAX 1M MUL CONTAX 1M MUL MODBUS CONTAX 1M MUL DT MODBUS
Voltage Rating (Un)	230V
Current Rating (Imin – Iref (Imax))	0.25-5(30)A, 0.25-5(32)A, 0.25-5(40)A, 0.25- 5(45)A, 0.25-5(50)A, 0.25-5(60)A, 0.25- 5(80)A, 0.25-5(100)A
Frequency (Fn)	50Hz
Active Accuracy Class (kWh)	B (kWh)
Type of circuit	1p2w
Temperature Range	-25°C to +55°C
Software/ Firmware Version No's	CONTAX 1M MUL: V1.0 CONTAX 1M MUL MODBUS: V1.0 CONTAX 1M MUL DT MODBUS: V1.1
Identification Location	LCD & Nameplate
Bill Of Materials Numbers	CONTAX 1M MUL: D118018 CONTAX 1M MUL MODBUS: D118019 CONTAX 1M MUL DT MODBUS: D113022
IP Rating	IP51
Insulation Protective Class	Class II
LED Pulse Constant	100imp/kWh, 1000imp/kWh, 2000imp/kWh
Impulse Voltage Rating	6kV
AC Voltage Rating	4kV
Main Cover Sealing Type	Wire & Crimp
Integrity of meter	Inaccessible without breaking seal
Intended Location of the Meter	Indoor
Type of Register	LCD
Terminal Arrangement(s)	DIN
Location of Manufacturers Name & Address	Side of the meter and associated documentation



0120/SGS0297

Issue Number: 1 Dated: 31st May 2017

2. Photographs of Meter and Sealing Plan



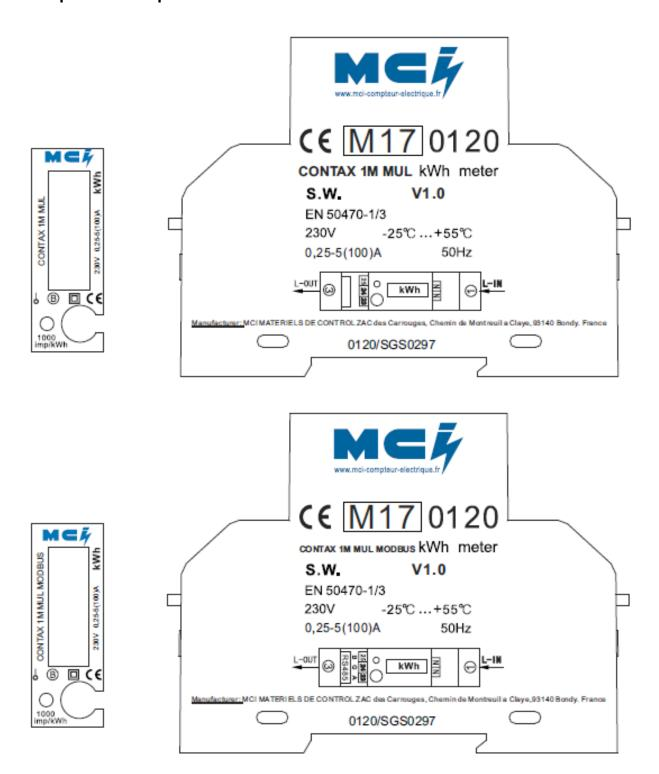




0120/SGS0297

Issue Number: 1 Dated: 31st May 2017

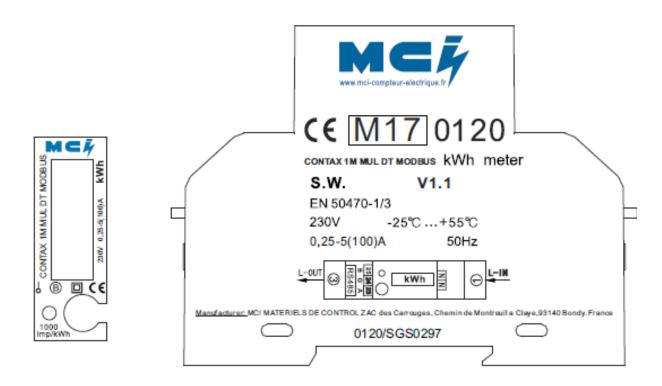
3. Examples of Nameplates





0120/SGS0297

Issue Number: 1 Dated: 31st May 2017





0120/SGS0297

Issue Number: 1 Dated: 31st May 2017

4. Calculation of the composite error/ MPE

During the type approval examination the influence factors for temperature, frequency and voltage are determined per load point. The table below represents the sum of the square values per load, determined via the following formula:-

 $\delta e(T, U, f) = \sqrt{(\delta e^2(T, I, \cos\varphi), \delta e^2(U, I, \cos\varphi), \delta e^2(f, I, \cos\varphi))}$

where

 $\delta e(T, I, \cos \varphi) =$ Additional error due to variation of the temperature at the same load $\delta e(U, I, \cos \varphi) =$ Additional error due to variation of the voltage at the same load Additional error due to variation of the frequency at the same load

	Influence Factors for Temperature, Voltage & Frequency					equency	
Current	PF Cos	-25℃	-10℃	5℃	30℃	40℃	55℃
lmin	1.0	0.58	0.38	0.23	0.11	0.21	0.45
ltr	1.0	0.50	0.40	0.21	0.10	0.24	0.44
10ltr	1.0	0.52	0.37	0.23	0.09	0.23	0.43
lmax	1.0	0.48	0.37	0.25	0.12	0.20	0.39
ltr	0.5ind	0.51	0.38	0.25	0.16	0.28	0.45
10ltr	0.5ind	0.53	0.39	0.23	0.13	0.25	0.44
lmax	0.5ind	0.49	0.39	0.27	0.19	0.26	0.42
ltr	0.8cap	0.55	0.39	0.24	0.15	0.27	0.47
10ltr	0.8cap	0.52	0.38	0.24	0.15	0.24	0.46
lmax	0.8cap	0.49	0.39	0.27	0.17	0.23	0.40

MID-B-06E Rev 9 EU Type Examination Cert.



0120/SGS0297

Issue Number: 1 Dated: 31st May 2017

5. Annex of Variants

Product Variant Identification Details:

Type Designation	Description of meter
CONTAX 1M MUL	230V, 0.25-5(30)A - 0.25-5(100)A, 100imp/kWh, 1000imp/kWh, 2000imp/kWh, Single Tariff
CONTAX 1M MUL MODBUS	230V, 0.25-5(30)A - 0.25-5(100)A, 100imp/kWh, 1000imp/kWh, 2000imp/kWh, Single Tariff + Modbus Module
CONTAX 1M MUL DT MODBUS	230V, 0.25-5(30)A - 0.25-5(100)A, 100imp/kWh, 1000imp/kWh, 2000imp/kWh, Multi-rate + Modbus Module

Modifications to the meter(s) described according to approval No.0120/SGS0297 must be notified to the issuing body to confirm the meter(s) continuing compliance to the relevant pattern approval standard(s).



0120/SGS0297

Issue Number: 1 Dated: 31st May 2017

6. Document Revision History

Issue	Date	Comments
1	31/05/2017	Initial Issue

"This document is issued by the Company subject to its General Conditions of Service available on request or accessible at http://www.sgs.com/en/Terms-and-Conditions.aspx and, for electronic format documents, subject to Terms and Conditions for Electronic Documents at www.sgs.com/terms-e-document.htm. Attention is drawn to the limitation of liability, indemnification and jurisdiction issues defined therein. Any holder of this document is advised that information contained hereon reflects the Company's findings at the time of its intervention only and within the limits of Client's instructions, if any. The Company's sole responsibility is to its Client and this document does not exonerate parties to a transaction from exercising all their rights and obligations under the transaction documents. This document cannot be reproduced except in full, without prior written approval of the Company. Any unauthorized alteration, forgery or falsification of the content or appearance of this document is unlawful and offenders may be prosecuted to the fullest extent of the law."

"Unless otherwise stated the results shown in this test certificate refer only to the sample(s) tested and such sample(s) are retained for 28 days only."

**	End of Document	**