

Ministry of Defence

Forces Help to Buy Quarterly Statistics Q3 2018-19

Published 31 January 2019

This quarterly statistical release provides summary statistics on applications, payments and purchases made under the Forces Help to Buy (FHTB) scheme. The March and September editions also provide statistics on the proportions of payments by region, and on the age of personnel using the scheme.

FHTB is an advance of salary scheme which was introduced in April 2014 and allows Regular Armed Forces personnel to borrow money in order to buy their first home or move to a new location.

Key Points and Trends

Since the Scheme began:

- 35,456 First Stage FHTB applications have been received.
- **20,154** of these applications have proceeded to the Second Stage.
- Payment has been made to around 16,900 applicants, totalling around £255 million, an average of approximately £15,000 per claim.

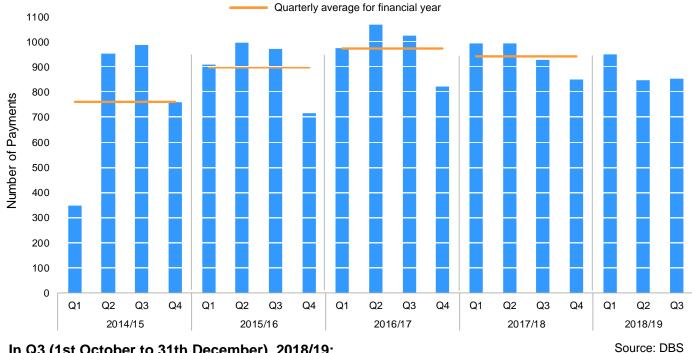


Figure 1: FHTB Payments - Q1 2014/15 to Q3 2018/19

In Q3 (1st October to 31th December) 2018/19:

- 1,980 First Stage applications were received.
- 1,050 Second Stage applications were received.
- 852 payments were made to Service personnel.

Responsible statistician: WDS Head of Branch

Email: DefStrat-Stat-WDS-Pubs-SAnlyst1@mod.gov.uk

Tel: 030 679 84458

Further information/mailing list: DefStrat-Stat-WDS-Pubs@mod.gov.uk Background quality report: www.gov.uk/government/organisations/ministry-of-defence/about/statistics

Would you like to be added to our contact list, so that we can inform you about updates to these statistics and consult you if we are thinking of making changes? You can subscribe to updates by emailing DefStrat-Stat-WDS-Pubs@mod.gov.uk

Contents

Introduction	Page 2
Applications	Page 3 — 4
Payments and Purchases	Page 5 — 6
Glossary	Page 7
Further information	Page 7 — 8

Supplementary tables containing all data presented in this publication can be found at: <u>https://www.gov.uk/government/collections/forces-help-to-buy-scheme-quarterly-statistics</u>

Introduction

The FHTB scheme was launched in April 2014 with the aim of supporting and encouraging home ownership amongst Service Personnel, whose level of home ownership has historically been lower than the rest of the UK population. Regular Service Personnel can borrow up to 50% of their gross annual salary (to a maximum of £25,000) to buy their first home, move to another or in exceptional circumstances extend an existing property.

First Stage applications are those which pass initial eligibility checks and Second Stage applications are those which pass detailed eligibility checks.

First and second stage application data and the values of FHTB payments are provided by Defence Business Services (DBS). The Service and Rank breakdowns are provided from Joint Personnel Administration (JPA). The two sets of data are 'as at' different dates in a month. DBS data is as at the end of the preceding month, and JPA data is produced according to when the last pay run for military personnel was completed. The pay run occurs in the middle of the month, and varies according to the month length.

Data on the proportion of payments that result in purchases of properties or extensions under the scheme are provided by Defence Business Services (DBS) on a quarterly basis. Some FHTB payments do not result in the purchase of a property or the extension of an existing property due, for example, to changes in personal circumstances or to the withdrawal of a party from a property chain.

These statistics were published on a monthly basis from March 2016 to November 2017.

Applications

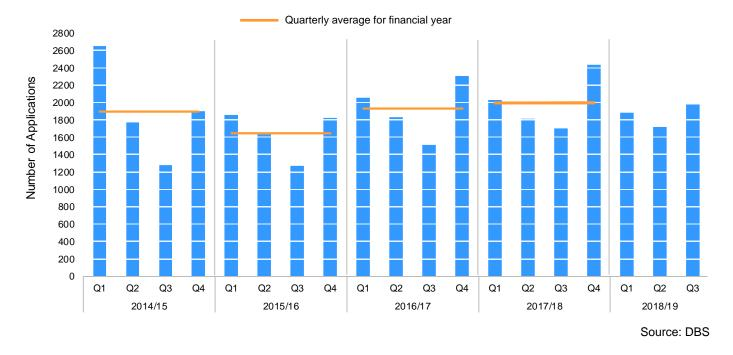


Figure 2: FHTB First Stage Applications — Q1 2014/15 to Q3 2018/19

Figure 2 shows a **16% increase** in the number of First Stage applications when comparing Q3 2017/18 (**1,700** applications) and the latest Q3 2018/19 (**1,980** applications).

The number of First Stage applications shows some seasonal variation. 2018/19 is the first financial year where there has been an increase in Q3 First Stage applications compared to Q2. This may be because the FHTB scheme was expected to close for new applications at the end of 2018 before an extension was announced in early December 2018. In previous years, lower numbers of applications were made in the third quarter (October to December) of each financial year.

Table 1: Quarterly average number of First Stage applications by financial year				
Financial year	2014/15	2015/16	2016/17	2017/18
Quarterly average number of First Stage applications	1,900	1,646	1,928	1,995

The quarterly average, which increased by **17%** between 15/16 and 16/17 financial years, has remained relatively stable to 17/18, rising just **3%** (see Figure 2 and Table 1). It should be noted that the average for 2014/15 is inflated by the high number of applications received when the scheme first opened.

Applications

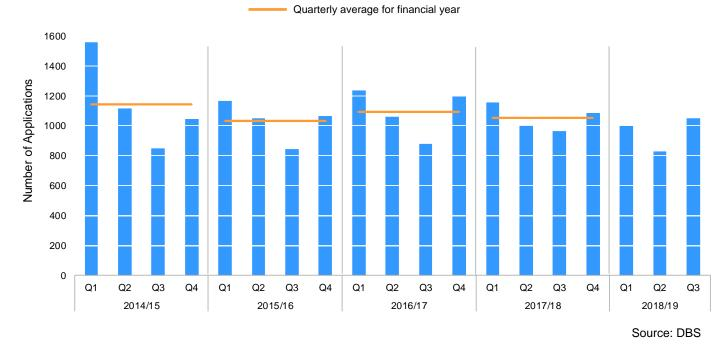


Figure 3: FHTB Second Stage Applications - Q1 2014/15 to Q3 2018/19

Figure 3 shows a **9% increase** in the number of Second Stage applications when comparing Q3 2017/18 (**965** applications) and the latest Q3 2018/19 (**1,050** applications).

The number of Second Stage applications also shows some seasonal variation. Figure 3 reveals that 2018/19 is the first financial year where there has been an increase in Q3 Second Stage applications compared to Q2. This may be because the FHTB scheme was expected to close for new applications at the end of 2018 before an extension was announced in early December 2018. In previous years, typically, lower numbers of applications are made in the third quarter (October to December) of each financial year.

Table 2: Quarterly average number of Second Stage
applications by financial yearFinancial year2014/152015/162016/172017/18Quarterly average number
of Second Stage
applications1,1421,0311,0931,053

By contrast, the quarterly averages for each financial year show that over the longer-term, the number of Second Stage applications has remained broadly stable (see Table 2 and Figure 3). However, it should be noted that the average for 2014/15 is inflated by the high number of applications received when the scheme opened.

Payments and Purchases

A total of **16,945** payments have been made under the FHTB scheme since it was introduced in April 2014.¹ With an average claim of approximately **£15,000**, this has resulted in expenditure of around **£255** million.

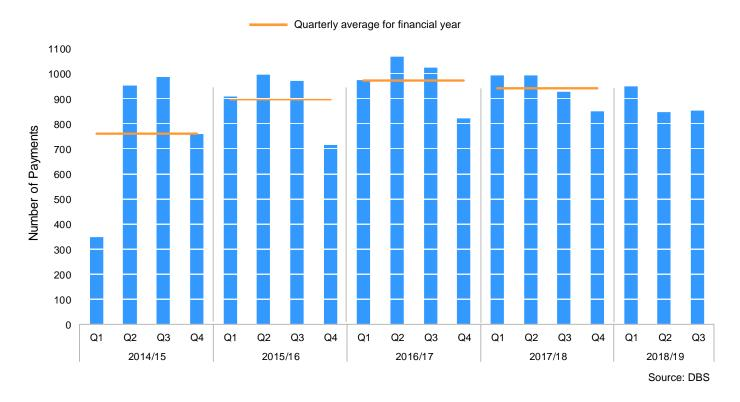


Figure 1: FHTB Payments - Q1 2014/15 to Q3 2018/19

Figure 1 shows a **8%** decrease when comparing Q3 2017/18 (**929** payments) and the latest Q3 2018/19 (**852** payments).

The number of payments made show some seasonal variation, with lower numbers of payments typically made in the fourth quarter (January to March) of each financial year (Figure 1).

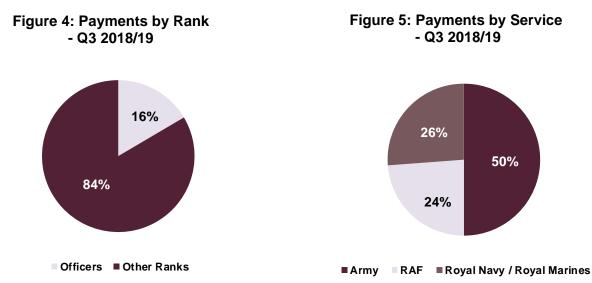
Table 3: Quarterly average number of payments				
Financial year	2014/15	2015/16	2016/17	2017/18
Quarterly average number of payments	762	899	973	941

The average number of payments each quarter was slightly lower in 2017/18 than in 2016/17 (see Table 3 and Figure 1), a change from the increases seen in previous years. However, it should be noted that the average for 2014/15 is reduced by the low number of payments made when the scheme opened.

¹As at 31st December 2018

In Q3 2018/19, **16%** of payments were made to Officers compared to **84%** of payments made to Other Ranks¹. This reflects the proportion of Officers (18%) and Other Ranks (82%) that make up the Regular Full-time trained strength population².

Half (**50%**) of the payments in Q3 2018/19 were made to Army personnel, **26%** made to Royal Navy/ Royal Marines personnel and **24%** made to RAF personnel¹. By comparison, Army personnel make up 55% of the Regular Full-time trained strength population, RN/RM personnel 22% and RAF 23%².



Source: JPA¹

It is estimated that at least **95%** of payments, as at 31 December 2018, have already resulted in a purchased property or extension. There is a small time lag between payments and loan repayments once a property has been purchased or extended. Some FHTB payments do not result in the purchase of a property or the extension of an existing property, due, for example, to changes in personal circumstance or to withdrawal of a party from a property chain.

¹JPA data is produced according to when the last pay run for military personnel was completed. The pay run occurs in the middle of the month, which varies according to the length of the month. Therefore the Officer/Rank and Service breakdowns represent the number of payments recorded between the pay runs in that month and the preceding month.

²Based on latest figures as at 1 October 2018 taken from the Defence Statistics publication (<u>https://www.gov.uk/government/statistics/quarterly-service-personnel-statistics-2018</u>). Due to rounding, percentages may not sum to 100%.

Glossary

• Forces Help to Buy (FHTB): FHTB is an advance of salary scheme which was introduced in April 2014 and allows Regular Armed Forces personnel to borrow money in order to buy their first home or move to a new location.

• Regular Armed Forces Personnel: Full time Service personnel excluding Full Time Reserve Service (FTRS) personnel.

- First Stage applications: Applications which pass initial eligibility checks.
- Second Stage applications: Applications which pass detailed eligibility checks.
- Defence Business Services (DBS): Organisation which provides corporate services, such as recruitment and payroll, across the Ministry of Defence.

• Joint Personnel Administration (JPA): The system used by the Armed Forces to deal with matters of pay, leave and other personnel administrative tasks. JPA replaced a number of single-Service IT systems and was implemented in April 2006 for RAF, November 2006 for Naval Service and April 2007 for Army.

Rounding

Payment figures in this publication have been rounded to the nearest £1 and the average payment rounded to the nearest £100. Percentages are calculated from unrounded data and rounded to the nearest whole number. Therefore, they may not sum to 100%.

Statistics quoted in the narrative may be rounded for clarity, with more precise figures available in the <u>accompanying tables</u>.

Further Information

Revisions

Corrections to the published statistics will be made if errors are found, or if figures change as a result of improvements to methodology or changes to definitions. When making corrections, we will follow the Ministry of Defence <u>Statistics Revisions and Corrections Policy</u>. All corrected figures will be identified by the symbol "r", and an explanation will be given of the reason for and size of the revision. Corrections which would have a significant impact on the utility of the statistics will be corrected as soon as possible, by reissuing the publication. Minor errors will also be corrected, but for convenience these corrections may be timed to coincide with the next release of the publication.

Contact Us

Defence Statistics welcome feedback on our statistical products. If you have any comments or questions about this publication or about our statistics in general, you can contact us as follows:

Defence Statistics WDS

Telephone: 020 7807 8792

Email: DefStrat-Stat-WDS-pubs@mod.gov.uk

If you require information which is not available within this or other available publications, you may wish to submit a Request for Information under the Freedom of Information Act 2000 to the Ministry of Defence. For more information, see:

https://www.gov.uk/make-a-freedom-of-information-request/the-freedom-of-information-act

Other contact points within Defence Statistics are:

Defence Expenditure Analysis	030 6793 4531	DefStrat-Econ-ESES-DEA-Hd@mod.gov.uk
Price Indices	030 6793 2100	DefStrat-Econ-ESES-PI-Hd@mod.gov.uk
Naval Service Manpower	023 9254 7426	DefStrat-Stat-Navy-Hd@mod.gov.uk
Army Manpower	01264 886175	DefStrat-Stat-Army-Hd@mod.gov.uk
RAF Manpower	01494 496 822	DefStrat-Stat-Air-Hd@mod.gov.uk
Tri-Service Manpower	020 7807 8896	DefStrat-Stat-Tri-Hd@mod.gov.uk
Civilian Manpower	020 7218 1359	DefStrat-Stat-Civ-Hd@mod.gov.uk
Health Information	030 6798 4423	DefStrat-Stat-Health-Hd@mod.gov.uk

If you wish to correspond by mail, our postal address is:

Defence Statistics (WDS) Ministry of Defence, Main Building Floor 3 Zone M Whitehall London SW1A 2HB

For general MOD enquiries, please call: 020 7218 9000