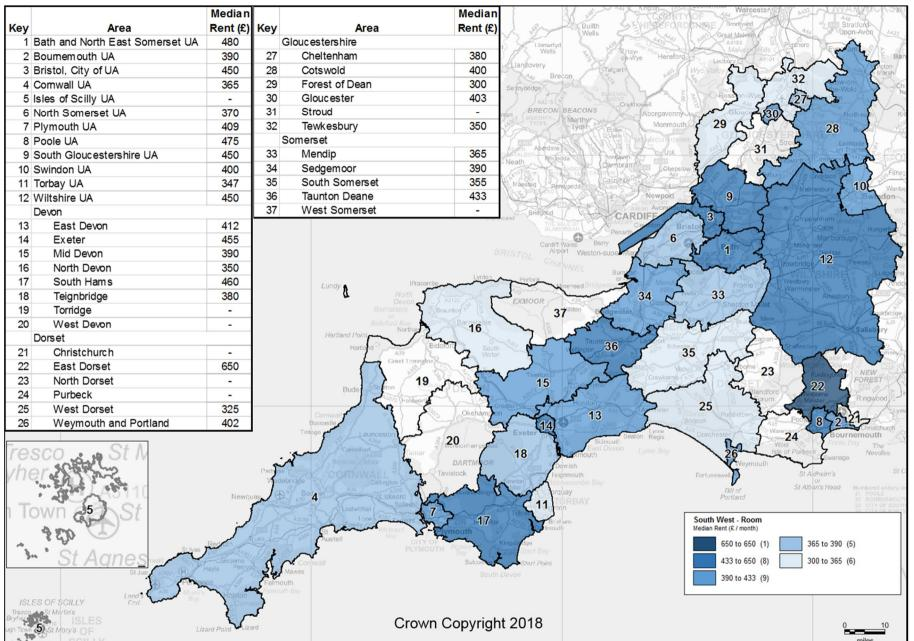
Private Rental Market Statistics, 'Room' monthly rents recorded between 1 October 2017 and 30 September 2018 for the South West



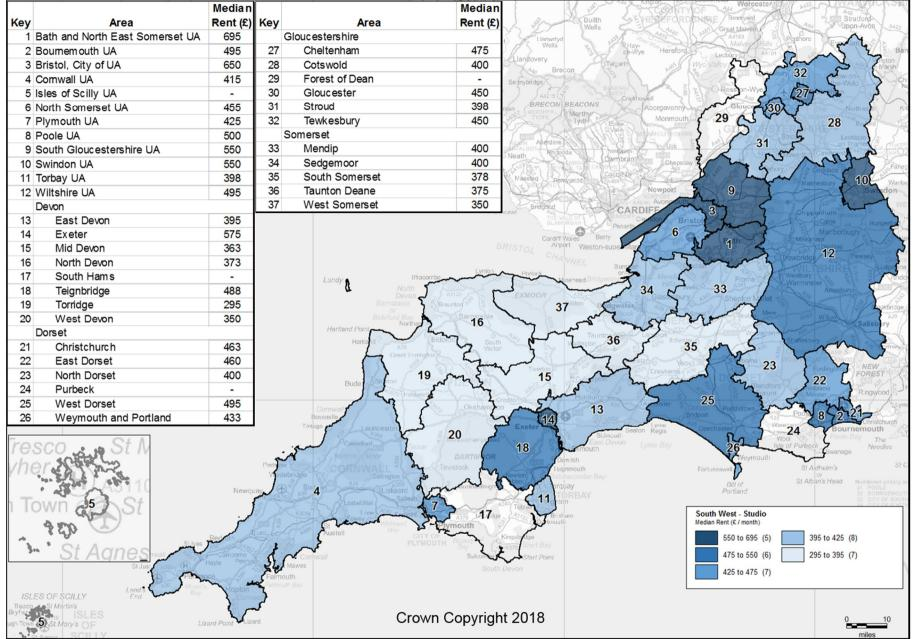
Statistics derived from fewer than five observations have been suppressed and denoted by '-'.

The data used to generate these statistics are based on a sample of rental information, collected by Rent Officers from landlords and letting agents.

Please note the legend labels are up to and not including the highest figure for each category. Although the highest median rent is included in the first category.

Private Rental Market Statistics, 'Studio' monthly rents recorded between 1 October 2017 and 30 September 2018 for the South West



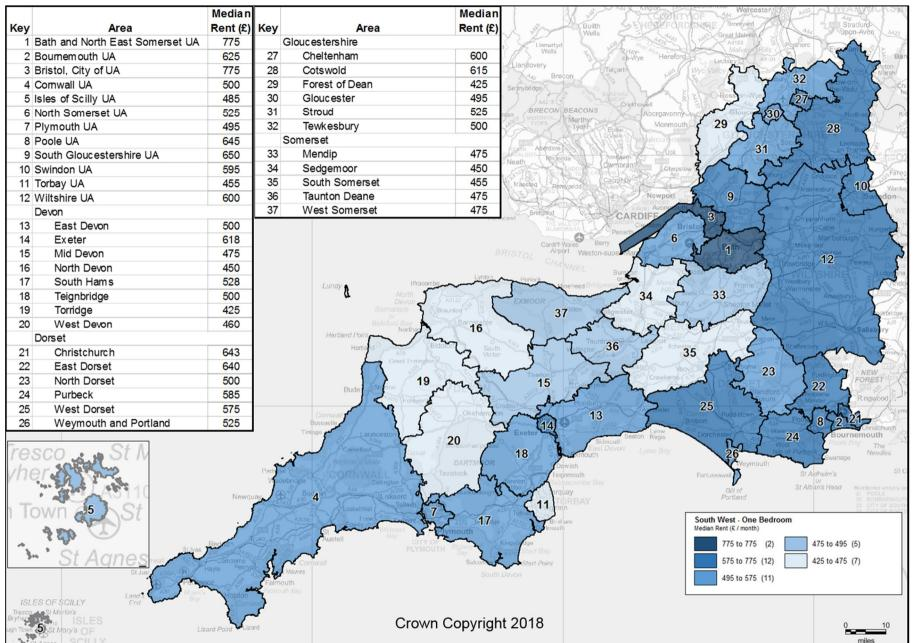


Statistics derived from fewer than five observations have been suppressed and denoted by '-'.

The data used to generate these statistics are based on a sample of rental information, collected by Rent Officers from landlords and letting agents.

Please note the legend labels are up to and not including the highest figure for each category. Although the highest median rent is included in the first category.

Private Rental Market Statistics, 'One Bedroom' monthly rents recorded between 1 October 2017 and 30 September 2018 for the South West

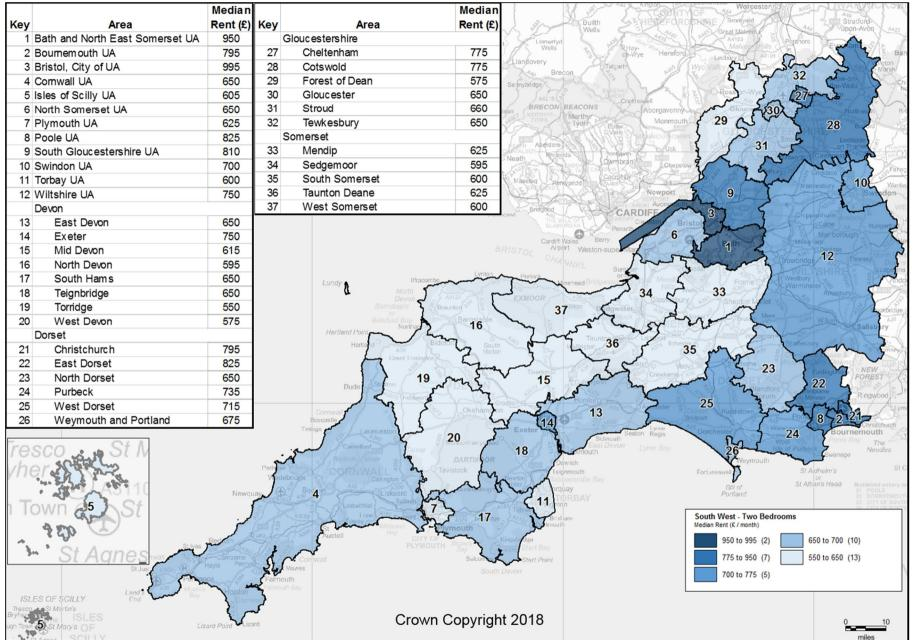


Statistics derived from fewer than five observations have been suppressed and denoted by '-'.

The data used to generate these statistics are based on a sample of rental information, collected by Rent Officers from landlords and letting agents.

Please note the legend labels are up to and not including the highest figure for each category. Although the highest median rent is included in the first category.

Private Rental Market Statistics, 'Two Bedrooms' monthly rents recorded between 1 October 2017 and 30 September 2018 for the South West

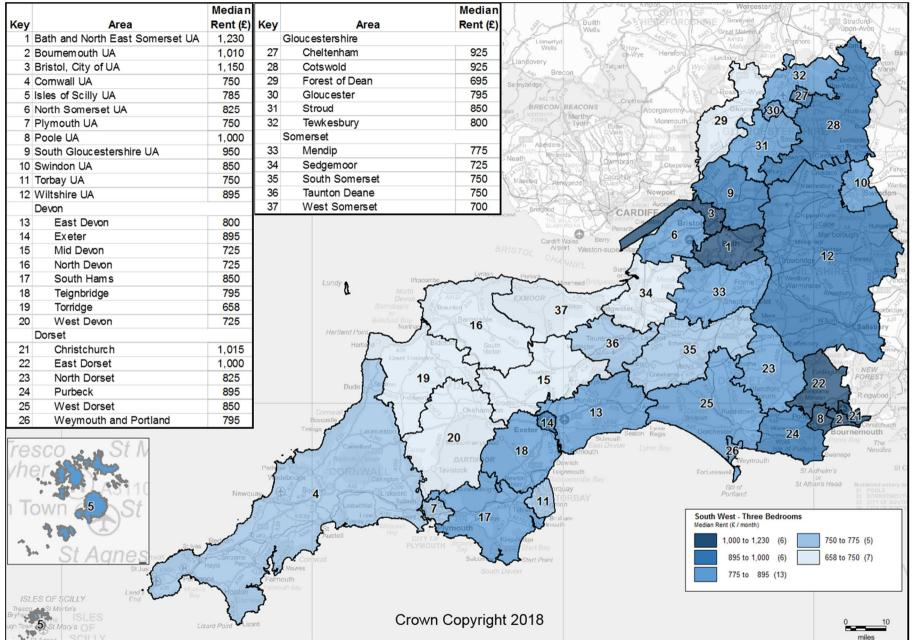


Statistics derived from fewer than five observations have been suppressed and denoted by '-'.

The data used to generate these statistics are based on a sample of rental information, collected by Rent Officers from landlords and letting agents.

Please note the legend labels are up to and not including the highest figure for each category. Although the highest median rent is included in the first category.

Private Rental Market Statistics, 'Three Bedrooms' monthly rents recorded between 1 October 2017 and 30 September 2018 for the South West

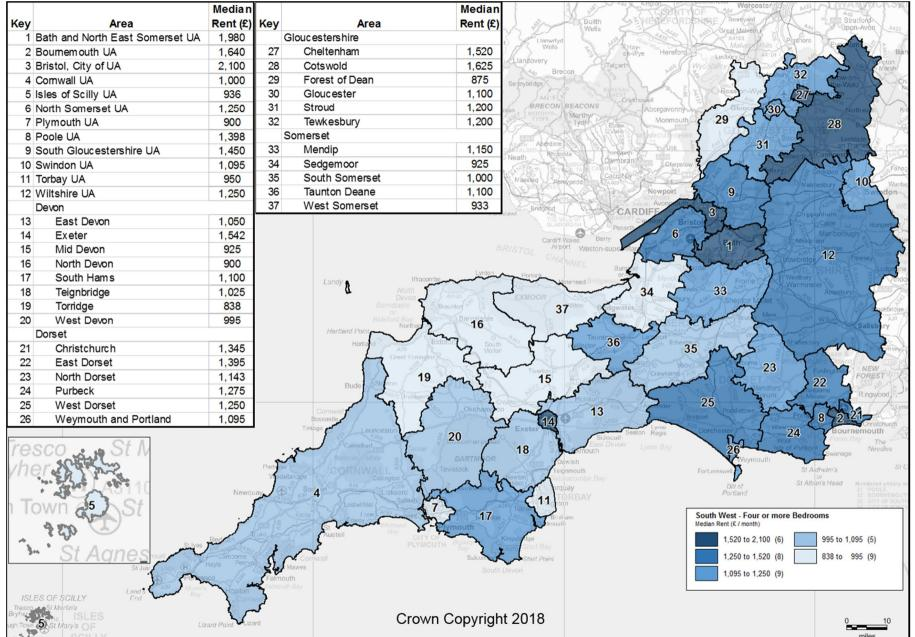


Statistics derived from fewer than five observations have been suppressed and denoted by '-'.

The data used to generate these statistics are based on a sample of rental information, collected by Rent Officers from landlords and letting agents.

Please note the legend labels are up to and not including the highest figure for each category. Although the highest median rent is included in the first category.

Private Rental Market Statistics, 'Four or more Bedrooms' monthly rents recorded between 1 October 2017 and 30 September 2018 for the South West



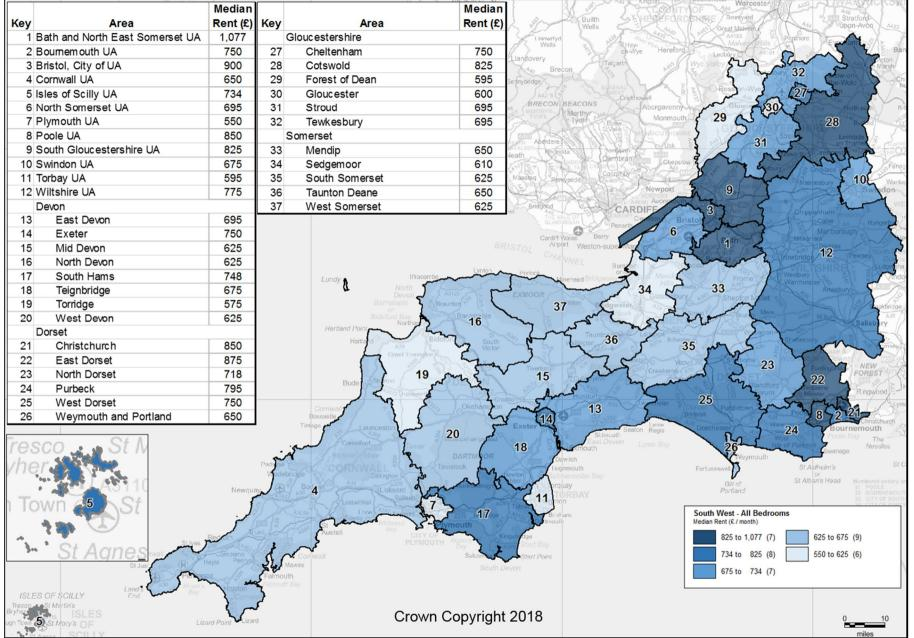
Statistics derived from fewer than five observations have been suppressed and denoted by '-'.

The data used to generate these statistics are based on a sample of rental information, collected by Rent Officers from landlords and letting agents.

Please note the legend labels are up to and not including the highest figure for each category. Although the highest median rent is included in the first category.

Private Rental Market Statistics, 'All Bedrooms' monthly rents recorded between 1 October 2017 and 30 September 2018 for the South West

Valuation Office



Statistics derived from fewer than five observations have been suppressed and denoted by '-'.

The data used to generate these statistics are based on a sample of rental information, collected by Rent Officers from landlords and letting agents.

Please note the legend labels are up to and not including the highest figure for each category. Although the highest median rent is included in the first category.