## Public Health England

Diarrhoea. Vomiting.

Eye problems. Heat/sun impact.

Insect bites.

Introduction to charts. Notes and further information. Acknowledgements.

# **Remote Health Advice**

#### Syndromic Surveillance System: England

14 August 2018		Year: 2018	Week: 32
<b>n This Issue:</b> Key messages.	Key messages	Data to:	12 August 2018
Syndromic indicators at a glance.	Nothing new to report during week 32.		
Data summary.			
Indicators by syndrome.			
Total calls.			
Cold/flu.			
Fever.	A Heat-Health Watch system operates in England from	1 luna ta 15 Santamba	r oach voar As part
Cough.	of the Heatwave Plan for England, the PHE Real-time	Syndromic Surveillance	team will be
Difficulty Breathing.	routinely monitoring the public health impact of hot wea during this period.	ather using syndromic su	irveillance data
Sore throat.	Heat-health watch level (current reporting week): Level 1/3 su http://www.metoffice.gov.uk/weather/uk/heathealth/	Immer preparedness/ heatwa	ve action

## Syndromic indicators at a glance:

Indicator	Trend	Level *
Cold/flu	no trend	similar to baseline levels
Fever	decreasing	similar to baseline levels
Cough	no trend	below baseline levels
Difficulty breathing	no trend	below baseline levels
Sore throat	decreasing	below baseline levels
Diarrhoea	no trend	below baseline levels
Vomiting	decreasing	below baseline levels
Eye problems	decreasing	below baseline levels
Heat/sun impact	decreasing	similar to baseline levels
Insect bites	no trend	above baselines levels

\*Since week 47 2014 new baselines have been introduced for comparison with previous years. Baselines use historical data from the NHS Direct surveillance system to estimate seasonal trend but with levels adjusted to reflect changes since the switch to using NHS 111 data in September 2013.

## Data summary:

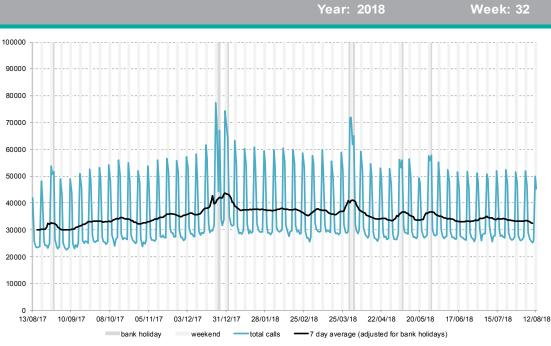
Year	Week	Total calls
2018	32	198,722

## With Public Health England

#### 14 August 2018

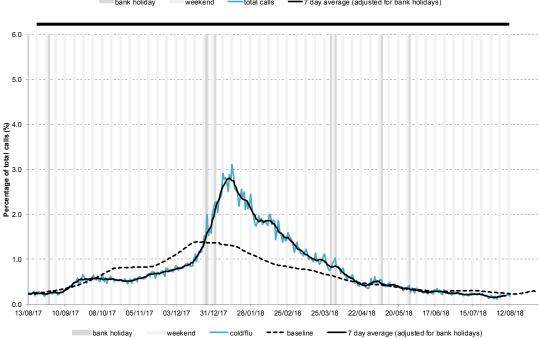
#### 1: Total calls.

The total number of syndromic calls recorded each day by NHS 111.



#### 2: Cold/flu

Daily 'cold/flu' calls as a percentage of total calls. Baselines are constructed from historical data since 2010, including data from NHS 111 and NHS Direct.



#### 3: Fever

Daily 'fever' calls as a percentage of total calls. Baselines are constructed from historical data since 2010, including data from NHS 111 and NHS Direct. 3.0

2.5

Percentage of total calls (%) 0.7 0.7 0.7 0.7

0.5

0.0



### Remote Health Advice

#### WW Public Health England

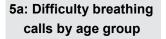
#### 14 August 2018

#### 4: Cough

Daily 'cough' calls as a percentage of total calls. Baselines are constructed from historical data since 2010, including data from NHS 111 and NHS Direct.

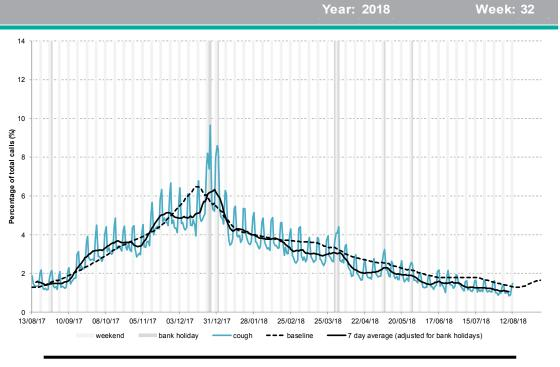
#### 5: Difficulty breathing

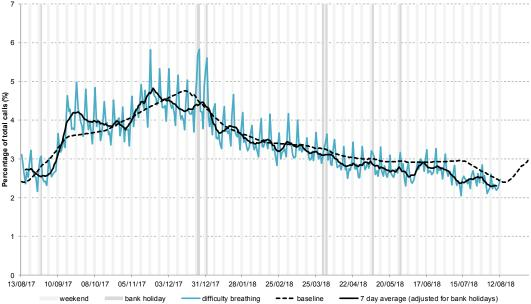
Daily 'difficulty breathing' calls as a percentage of total calls. Baselines are constructed from historical data since 2010, including data from NHS 111 and NHS Direct.



Difficulty breathing calls as a percentage of total calls within each age group, shown as a 7 day moving average adjusted for bank holidays.









## With Public Health England

#### 14 August 2018

#### 6: Sore throat

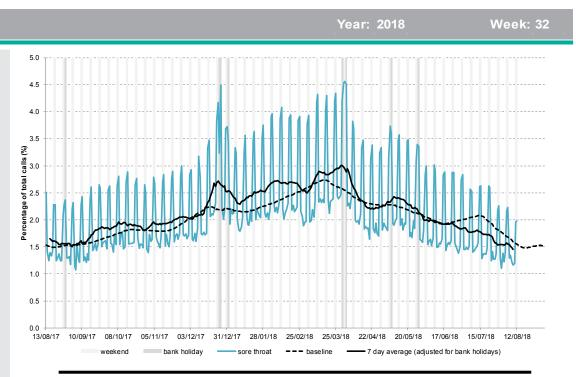
Daily 'sore throat' calls as a percentage of total calls. Baselines are constructed from historical data since 2013.

#### 7. Diarrhoea

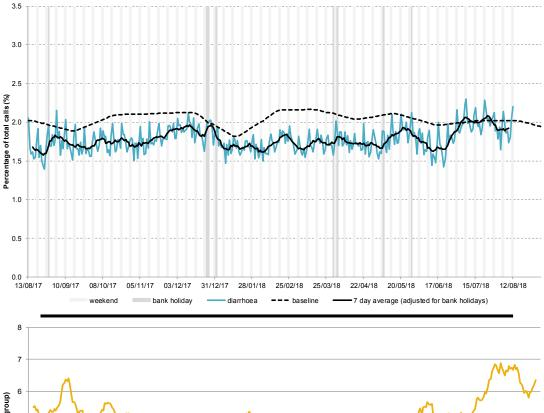
Daily 'diarrhoea' calls as a percentage of total calls. Baselines are constructed from historical data since 2010, including data from NHS 111 and NHS Direct.

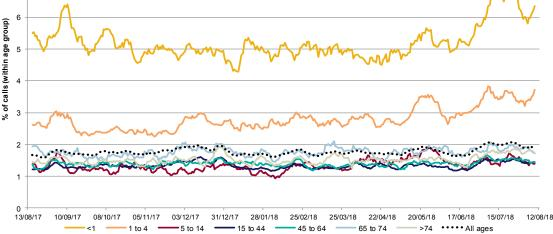


Diarrhoea calls as a percentage of total calls within each age group, shown as a 7 day moving average adjusted for bank holidays.









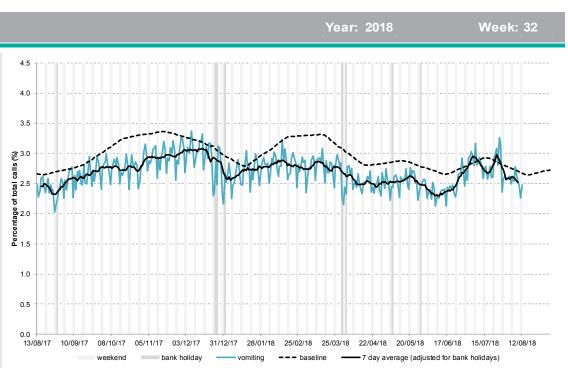
#### 14 August 2018

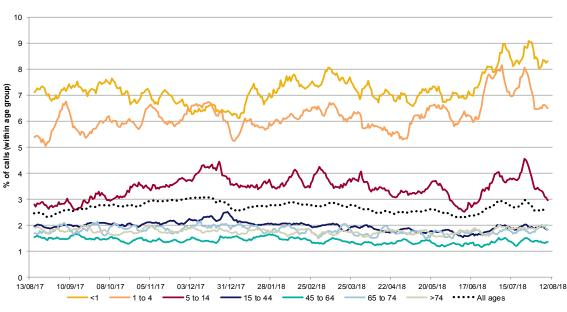
#### 8: Vomiting

Daily 'vomiting' calls as a percentage of total calls. Baselines are constructed from historical data since 2010, including data from NHS 111 and NHS Direct.

## 8a: Vomiting calls by age group

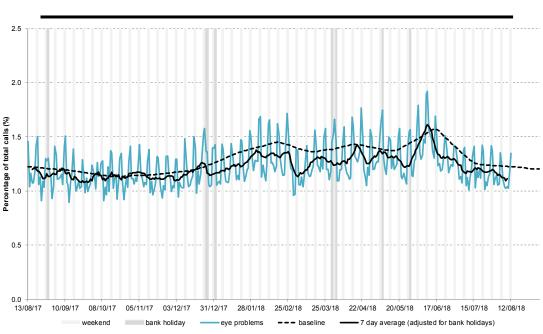
Vomiting calls as a percentage of total calls within each age group, shown as a 7 day moving average adjusted for bank holidays.





#### 9: Eye problems

Daily 'eye problems' calls as a percentage of total calls. Baselines are constructed from historical data since 2010, including data from NHS 111 and NHS Direct.



### Remote Health Advice

#### Nublic Health England

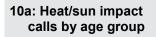
#### 14 August 2018

## 9a: Eye problems by age group

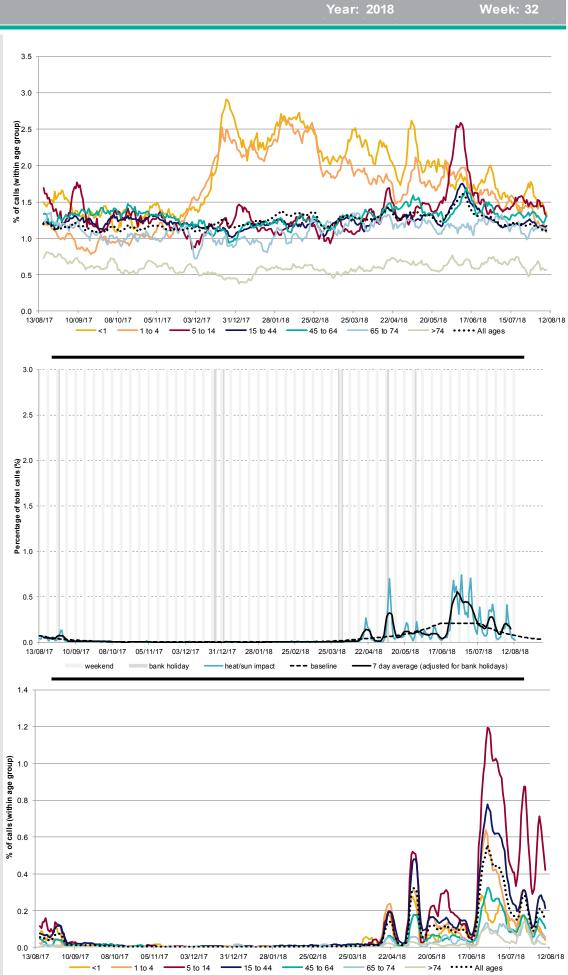
Eye problems calls as a percentage of total calls within each age group, shown as a 7 day moving average adjusted for bank holidays.

## 10: Heat/sun impact calls

Daily 'heat/sun impact' calls as a percentage of total calls. Baselines are constructed from historical data since 2010, including data from NHS 111 and NHS Direct.



'Heat/sun impact' calls as a percentage of total calls within each age group, shown as a 7 day moving average adjusted for bank holidays.



### **Remote Health Advice**

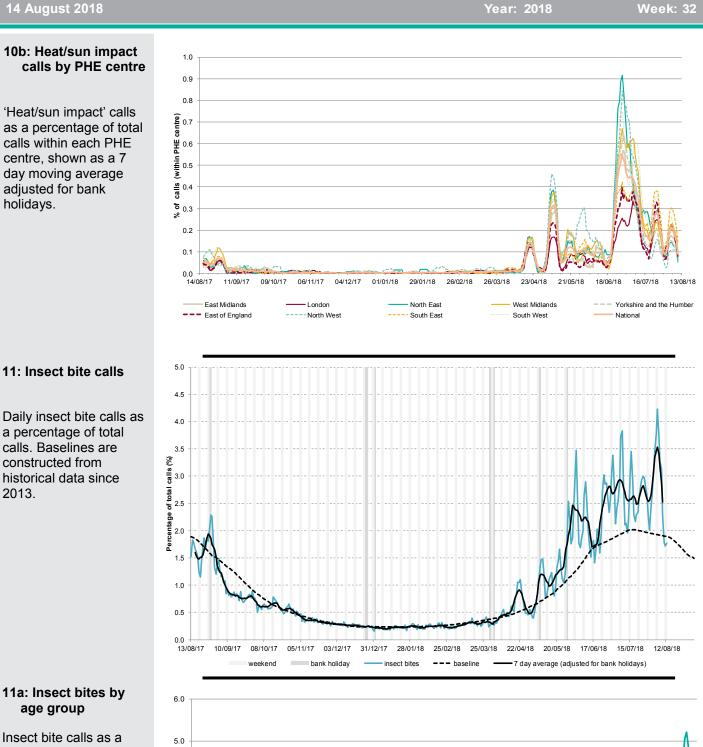
#### 鯋 Public Health England

holidays.

2013.

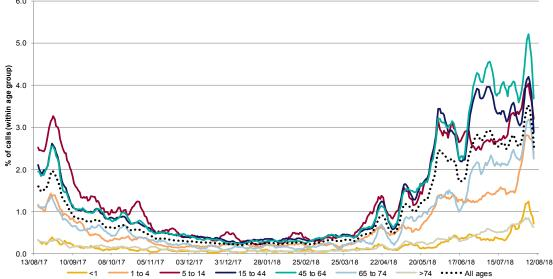
#### 14 August 2018

### **Remote Health Advice**



Insect bite calls as a percentage of total calls within each age group, shown as a 7 day moving average adjusted for bank holidays.

#### 11a: Insect bites by age group



### **Remote Health Advice**

14 August 2018	Year: 2018 Week: 32
Introduction to charts:	<ul> <li>Weekends and bank holidays are marked by vertical grey lines (bank holidays darker grey).</li> <li>A 7-day moving average (adjusted for bank holidays) is overlaid on the daily data reported in each chart, unless specified.</li> <li>Baselines represent seasonally expected levels of activity and are constructed from historical data. Furthermore, they take into account any known substantial changes in data collection, population coverage or reporting practices. Baselines are refreshed using the latest data on a regular basis.</li> <li>NHS 111 call data are analysed on a daily basis to identify national and regional trends. A statistical algorithm underpins each system, routinely identifying activity that has increased significantly or is statistically significantly high for the time of year. Results from these daily analyses are assessed by the ReSST, along with analysis by age group, and anything deemed of public health importance is alerted by the team.</li> </ul>
Notes and further information:	Further information about NHS 111 can be found at: http://www.nhs.uk/NHSEngland/AboutNHSservices/ Emergencyandurgentcareservices/Pages/NHS-111.aspx The Remote Health Advice Syndromic Surveillance bulletin can also be downloaded from the PHE Real-time Syndromic Surveillance website which also contains more information about syndromic surveillance: https://www.gov.uk/government/collections/syndromic-surveillance-systems- and-analyses
Acknowledgements:	We are grateful to NHS 111 and to NHS Digital for their assistance and support in providing the anonymised call data that underpin the Remote Health Advice Syndromic Surveillance System.
<b>Contact ReSST:</b> syndromic.surveillance @phe.gov.uk	Produced by: PHE Real-time Syndromic Surveillance Team 1 <sup>st</sup> Floor, 5 St Philip's Place, Birmingham, B3 2PW Tel: 0344 225 3560 > Option 4 > Option 2 Fax: 0121 236 2215 Web: <u>https://www.gov.uk/government/collections/syndromic-surveillance-systems-and</u> -analyses 8

-analyses