

Apprenticeship and levy statistics: July 2018

(reported to date)

12 July 2018

Contents

1.	Apprenticeship service account (ASA) registrations and commitments (Tables 1a and 1b)	2
2.	Monthly apprenticeship starts (Table 2)	3
3.	Estimated public sector apprenticeship starts	5
4.	The apprenticeship funding system	6
5.	Definitions	8
6.	Accompanying tables	9
7.	Further information is available	9
8.	Official Statistics	9
a	Get in touch	10

About this release

This statistics publication is produced in order to provide transparency with regards to the apprenticeship service, an online service implemented in May 2017 that allows employers to choose and pay for apprenticeship training more easily. This publication contains statistics (reported to date) relevant to this new system, its usage, and the apprenticeship programme as a whole in England.

This publication will continue to evolve over time as more data are collected and their relationships to other further education measures becomes more established.

Caution should be taken interpreting what apprenticeship service data may mean for the overall apprenticeship programme given this is a new system, intended to grow over coming years. It has the potential to be affected by other factors, for example, users typically take time to adjust to recording data on a new system.

Future publications

The next release of these statistics will be 16 August 2018. We will publish these statistics on a monthly basis but may adjust content and timing as feedback is assessed. We will take into account what data is reported and how this is happening.

In this publication

The following tables are included in this publication:

National tables (.xls and .ods)

https://www.gov.uk/government/collections/further-education-and-skills-statistical-first-release-sfr

Feedback

We are changing how our releases look and welcome feedback on any aspect of this document at: FE.OFFICIALSTATISTICS@education.gov.uk.

Contact: Email: FE.OFFICIALSTATISTICS@education.gov.uk Press office: 020 7783 8300 Public enquiries: 0370 000 2288

1. Apprenticeship service account (ASA) registrations and commitments (Tables 1a and 1b)

As at 31 May 2018, there have been a total of 14,200 ASAs registered. Please note that the date of registration is the date the apprenticeship service account first registered their Pay As You Earn (PAYE) account number and a legal entity in the digital apprenticeship service system.

As at 31 May 2018, there have been a total of 174,400 commitments entered into the apprenticeship service. Of these, 165,400 were fully agreed.

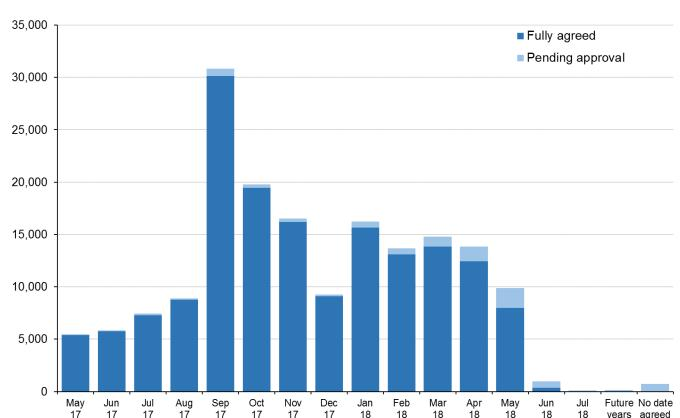


Figure 1: Commitments by training start date, as reported at 31 May 2018

84,300 commitments were for apprentices aged 25 and over. 68,600 commitments were intermediate apprenticeships, and 75,700 were advanced apprenticeships. Of the 174,400 commitments in the apprenticeship service as at 31 May 2018, 18,700 were for the 2016 to 2017 academic year, and 154,800 were for the 2017 to 2018 academic year¹.

Please note, a commitment may be recorded on the apprenticeship system after the date has passed, and therefore all data should be treated as provisional. Details of the age of the apprentice and the level of the apprenticeship of the commitment does not have to be completed at the pending approval stage. The data is fully captured when providers confirm details in the individualised learner record (ILR) collection. In the interests of transparency, what is known at this point of reporting has been included where possible.

¹ Figures are calculated from unrounded data.

2. Monthly apprenticeship starts (Table 2)

There have been 290,500 apprenticeship starts reported to date between August 2017 and April 2018 for the 2017/18 academic year. This compares to 440,300 and 384,500 starts reported in the equivalent period in 2016/17 and 2015/16 respectively.

As of May 2017 there were significant structural changes to the apprenticeship funding system including the introduction of the apprenticeship levy and Apprenticeship Service. As shown in the January 2018 release of this publication, 91.7 per cent of those who had PAYE schemes with apprenticeship levy declarations in England of over £150,000 had registered on the Apprenticeship Service. These firms have two years to spend their funds and as the new system becomes more established, such changes are likely to significantly impact on apprenticeship starts being reported.

Quarterly apprenticeship starts data, as shown in Figure 2 provide a more robust basis than monthly starts for interpreting how figures relate to historical trends. Figure 2 shows quarterly apprenticeship starts from the fourth quarter of the 2014/15 academic year onwards, along with cumulative starts, as published in the Apprenticeships and traineeships release: July 2018 statistics publication. Also shown are the first reported starts in each quarter (i.e. the figures that were initially published and then were subsequently finalised) showing how much first reported figures are subsequently revised. The next update to these quarterly statistics will be the finalised 2017/18 full academic year figures published in November 2018.

Figure 2 highlights that apprenticeship starts in quarter three of 2016/17 (just before the introduction of the apprenticeship levy) were much larger than in 2015/16 (173,800 vs 118,800). Additionally, starts in quarter four of 2016/17 after the introduction of the apprenticeship levy decreased to 48,000 compared to the same period in 2015/16 (117,800) and 2014/15 (115,300).

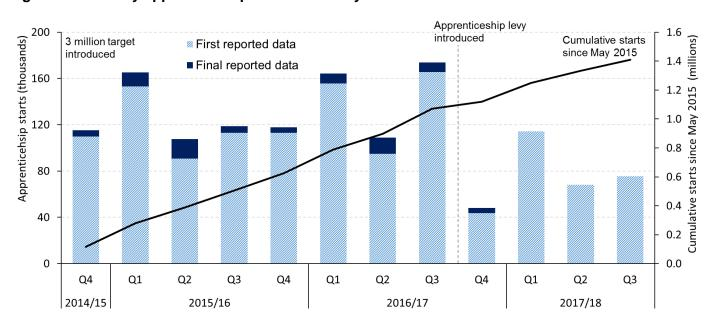


Figure 2: Quarterly apprenticeship starts from May 2015

The profile of apprenticeship starts changed significantly in the run up to the introduction of the levy and beyond, therefore care should be taken when comparing individual months with previous years as they are unlikely to provide a meaningful year on year trend. This is especially the case when trying to compare starts in April 2018 to starts in April 2017, as there was an unusually large increase in starts in April 2017, and then an unusually large decrease in starts in May 2017 when compared to previous years.

Figure 3 provides monthly apprenticeship starts from August 2016 onwards. The April 2018 starts are based on returns up until the end of May 2018 and are presented for transparency purposes. Finalised figures for all months will be available in November 2018.

Figure 3 displays the first reported monthly apprenticeship starts for 2017/18 along with the corresponding 2016/17 figures. For the first three months of each academic year (August to October) these 'first reported data' correspond to the fourth ILR data return made by providers to the Education and Skills Funding Agency (ESFA), and is known as 'R04' data, for November it corresponds to the fifth ILR data return known as 'R05', whereas for December it corresponds to the sixth ILR return (R06) and so on.

Also shown for comparison are the finalised figures for the 2016/17 academic year; this shows how figures can change as further data are returned to the ESFA. The most up-to-date figures for the current 2017/18 academic year (based on the R10 return) are also presented.

Subsequent monthly starts will be first reported using the next ILR return, e.g. May starts will be first reported using the R11 return and June starts will use the R12 return. Finalised data for each month will be published in November 2018 (these will be based on the R14 ILR return).

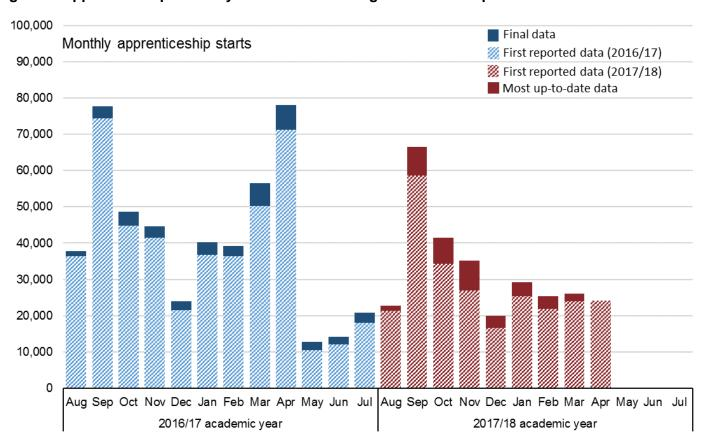


Figure 3: Apprenticeship starts by month between August 2016 and April 2018

3. Estimated public sector apprenticeship starts

Experimental figures on public sector apprenticeship starts shows that the proportion of public sector apprenticeship starts out of all apprenticeship starts was estimated as 12 per cent². This was based on an estimate that there were approximately 28,000 public sector starts between May 2017 and January 2018 out of 242,200 starts in that period³.

Using the latest apprenticeship starts data, this proportion is now estimated at 13 per cent. This is based on an estimate that there were approximately 43,400 public sector starts between May 2017 and April 2018 out of 338,400 starts in that period⁴.

This data does <u>not</u> allow us to officially monitor progress towards the public sector apprenticeship target, but is indicative of the expected number of starts based on an internal mapping of public bodies (see 'Public sector mapping methodology' section below).

We will publish the official progress towards the public sector apprenticeship target later this year.

² Based on analysis for an Education Select Committee.

³ The 28,000 estimate is based on a match of around 90% of all public sector bodies (which excludes Civil Service starts, as these are not yet available on the same basis as the rest of the public sector). This will result in a slightly lower percentage of public starts out of total apprenticeship starts.

⁴ The latest public sector starts are based on an improved mapping methodology (see below), but again does not include Civil Service starts, which therefore lowers the estimate of public sector starts.

4. The apprenticeship funding system

Changes in the way apprenticeship funding works were introduced and implemented from May 2017. A key aspect of these changes was the introduction of the apprenticeship service, an online service to allow employers to choose and pay for apprenticeship training more easily. Levy-payers are able to register on the apprenticeship service so that they can:

- receive levy funds to spend on apprenticeships
- manage their apprentices
- pay their training provider

Guidance about these changes and paying the apprenticeship levy can be found at this link:

https://www.gov.uk/government/publications/apprenticeship-levy-how-it-will-work/apprenticeship-levy-how-it-will-work.

Apprenticeship data

This statistics publication is produced in order to provide transparency with regards to this new system, its usage, and the apprenticeship programme as whole. This publication will continue to evolve over time as more data are collected and their relationships to other further education measures becomes more established.

Caution should be taken interpreting what apprenticeship service data may mean for the overall apprenticeship programme given this is a new system, intended to grow over coming years. It has the potential to be affected by other factors, for example, users typically take time to adjust to recording data on a new system.

Monthly Starts

This statistics publication includes headline monthly apprenticeship starts data, recorded on the Individualised Learner Record. Historical data, for comparison, were published alongside the November 2017 Further Education and Skills publication. This provided a 36-month back series available at the following link: https://www.gov.uk/government/statistics/further-education-and-skills-november-2017

This release contains apprenticeship starts reported to date for the first nine months of the 2017/18 academic year (August 2017 to April 2018) and is based on information returned to the ESFA in June 2018. These are the first published (reported) data for these months, providing an early view of performance, and are released for transparency purposes only.

Since providers report some of their data for this period later in the year, the data are subject to change (in either direction and so these figures are referred to as 'reported so far' or 'reported to date' to reflect this. The last returns of the academic year are submitted in October 2018 and the finalised figures published in November 2018.

It is not possible to determine how complete or incomplete the information returned so far is as the proportion of the actual apprenticeship starts returned each month varies greatly from year to year and from provider to provider. In 2016/17, the first reported monthly starts were as much as 18% below the final end-of-year figure and took up to 3 months to reach 95% of the finalised figure. This is particularly the case as provider reporting behaviour may change year to year; in addition, provider reporting behaviour may have particularly been affected since the introduction of the apprenticeship levy in April 2017. As a result, caution should be taken when using and interpreting these data, especially when comparing data reported so far in 2017/18 to the equivalent reporting period in 2016/17, as they will be subject to change. Comparisons that are more accurate can be made once finalised data are published in November 2018.

Public sector mapping methodology

This section outlines the methodology used to provide a broad estimate of public sector apprenticeship starts, achieved by identifying public sector bodies in Apprenticeship Service Accounts (ASAs) for mapping to apprenticeship starts data. It will not be possible to identify and map all public bodies for the reasons outlined below.

Account names, along with information about the legal entities attached to those accounts, have been used to determine which ASAs are from the public sector. These initial accounts were cross-referenced with published lists of local authorities, NHS trusts, police forces, fire services, schools, Government departments, agencies and other public bodies to further refine the classification, adding organisations missing from the original list and removing those erroneously included.

As identification of public sector accounts has relied predominantly on account names, this does mean that a small number of public sector accounts might not have been identified and vice versa. Public sector accounts will be verified and the mapping updated as bodies make returns to report their progress against the public sector apprenticeship target through their ASAs. Therefore the overall mapping will improve over time as we progress towards the target.

5. Definitions

Apprenticeship service accounts:

In order for an apprenticeship service account to be created and registered, the user must have completed three necessary steps:

Registration (creating a user login)

Adding an organisation (legal entity)

Adding a valid PAYE scheme

Completing these three steps creates a unique identifier for the registered ASA, which is our principle measure of the number of accounts. The apprenticeship service went live for registrations from 23 January 2017. All employers can use the apprenticeship service to search for apprenticeships and a training provider.

Legal entities

An organisation (legal entity) in the apprenticeship service is defined as a body that can legally employ apprentices and makes agreements with training providers; for example a company as defined under their company number.

PAYE schemes

PAYE schemes are defined by HM Revenue and Customs (HMRC) as the system to collect Income Tax and National Insurance from employment as part of their payroll. Employers may operate multiple PAYE schemes and more than one PAYE scheme can be linked to one Apprenticeship Service Account.

Commitments

A commitment is where a potential apprentice, who is expected to go on to start an apprenticeship, has been recorded in the system. The apprenticeship service provides a self-managed service on which organisations and providers can add the details of an apprentice. These commitments may be either fully agreed or pending approval. These were able to be entered from March 2017.

A fully agreed commitment has agreement on the apprenticeship service from both the organisation and the training provider.

A pending approval commitment means that details of an apprentice have been added but neither the provider and/or the organisation have finalised the commitment in the service. These commitments show an intent for an apprentice to start, however may not materialise into a fully agreed commitment in the future.

Apprenticeship start:

A start refers to the number of apprenticeship programmes that begin in a given time period. This measure is helpful in determining the take-up of programmes. An apprentice is counted for each individual apprenticeship they start; for example, if one individual started one intermediate level apprenticeship and one advanced level apprenticeship, they would be counted as two starts.

Apprenticeship levy:

The UK wide apprenticeship levy came into force on 6 April 2017 requiring all UK public and private sector employers with an annual pay bill of £3 million or more to invest in apprenticeship training. Since May 2017, funding arrangements for apprenticeships changed to give employers greater control over funding for apprenticeship training.

More information on paying the apprenticeship levy can be found at this link:

https://www.gov.uk/guidance/pay-apprenticeship-levy

Levy supported:

In order to be counted as a levy supported start, the apprenticeship must have been supported through levy funds.

6. Accompanying tables

The following tables are available in Excel and OpenDocument Spreadsheet (ODS) format here: https://www.gov.uk/government/collections/further-education-and-skills-statistical-first-release-sfr#2018-releases

Year to date tables

- 1a Total number of commitments by training start date and age as reported at 31 May 2018
- 1b Total number of commitments by training start date and level as reported at 31 May 2018
- 2 All Age Apprenticeship Programme Starts by Level and Age (2017/18 Reported to Date)

7. Further information is available

For the most recent apprenticeship statistics and further breakdowns, please see the Further education and skills statistics publication, the Apprenticeships and traineeships release, and the Apprenticeships FE data library:

- https://www.gov.uk/government/collections/further-education-and-skills-statistical-first-release-sfr
- https://www.gov.uk/government/statistical-data-sets/fe-data-library-apprenticeships

8. Official Statistics

These are Official Statistics and have been produced in line with the Code of Practice for Official Statistics.

This can be broadly interpreted to mean that the statistics:

- meet identified user needs;
- are well explained and readily accessible;
- are produced according to sound methods, and
- are managed impartially and objectively in the public interest.

Once statistics have been designated as Official Statistics it is a statutory requirement that the Code of Practice shall continue to be observed.

The Department has a set of statistical policies in line with the Code of Practice for Official Statistics.

9. Get in touch

Media enquiries

Press Office News Desk, Department for Education, Sanctuary Buildings, Great Smith Street, London SW1P 3BT.

Tel: 020 7783 8300

Other enquiries/feedback

Matthew Rolfe, Further education statistical dissemination team, Department for Education, 2 St Paul's Place, Sheffield, S1 2JF

Email: FE.OFFICIALSTATISTICS@education.gov.uk



© Crown copyright 2018

This publication (not including logos) is licensed under the terms of the Open Government Licence v3.0 except where otherwise stated. Where we have identified any third party copyright information you will need to obtain permission from the copyright holders concerned.

To view this licence:

visit <u>www.nationalarchives.gov.uk/doc/open-government-licence/version/3</u>

email <u>psi@nationalarchives.gsi.gov.uk</u>

write to Information Policy Team, The National Archives, Kew, London, TW9 4DU

About this publication:

enquiries Matthew Rolfe, Further education statistical dissemination team, Department for

Education, 2 St Paul's Place, Sheffield, S1 2JF

email FE.OFFICIALSTATISTICS@education.gov.uk

download https://www.gov.uk/government/collections/further-education-and-skills-statistical-

first-release-sfr

Reference: Apprenticeship and levy statistics: July 2018



Follow us on Twitter: @educationgovuk



Like us on Facebook:

facebook.com/educationgovuk