Quarterly Data to April 2018 Published: 12th June 2018 Great Britain

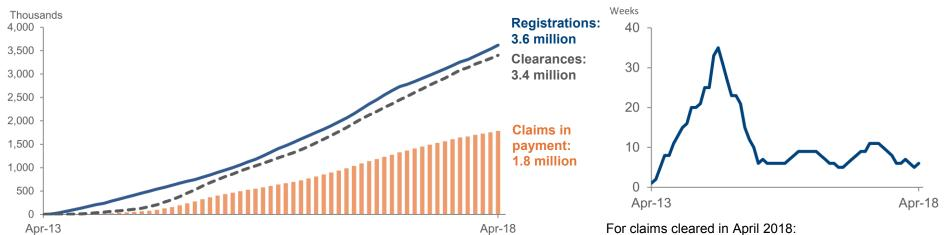
This summary contains official statistics on PIP registrations, clearances, awards, clearance & outstanding times, mandatory reconsiderations and numbers of claims in payment for both new claims and claims made by those with an existing claim for Disability Living Allowance (known as Reassessments).

Personal Independence Payment (PIP) helps with some of the extra costs caused by long-term disability, ill-health or terminal ill-health. From 8th April 2013 DWP started to replace Disability Living Allowance (DLA) for working age people with PIP. The latest statistics to the end of April 2018 show:

Main stories

As PIP roll out continues, over 3.4 million claims to PIP have been cleared.

Average actual clearance times (weeks, median), have decreased compared to the end of last quarter (New claims - Normal rules from referral to the Assessment Provider to DWP decision).



Between the introduction of PIP in April 2013 and April 2018:

3,618,000 registrations, up 231,000 from January 2018

3,401,000 clearances, up 186,000 from January 2018

1,785,000 claims in payment, 84,000 up from January 2018

6 weeks - New claims for normal rules (from referral to the Assessment Provider to DWP decision).

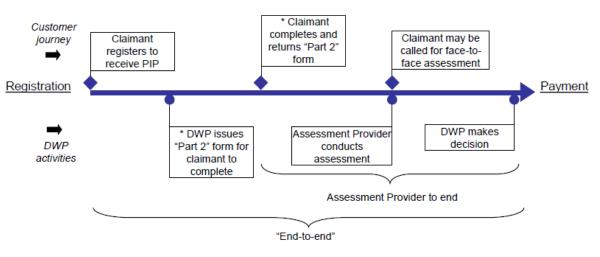
6 working days - New claims for terminally ill people (from registration to DWP decision).

At a glancePageRegistrations, clearances and awards3Clearance and outstanding times4Mandatory reconsiderations5Characteristics of claims in payment6DLA Reassessed claims7About these statistics8

What you need to know

This release summarises the published official statistics relating to PIP. The statistics cover the PIP customer journey from registration through to payment. Key information is included on average clearance and outstanding times and award rates, on the nature of the award and characteristics of claims in payment.

The claims process:



* The "Part 2" form is referred to in the application process as the "How your disability affects you" form

We measure the full end-to-end process (from claim registration to DWP decision) and the Assessment Provider (AP) referral to DWP decision (which excludes the time the claim is with the claimant). For more details see the notes section.

Terminology:

Registration - Claimant registers an application to claim PIP.

Clearance - DWP decision maker has determined whether the claimant should or should not be awarded PIP.

Clearance time - The time between registration or referral to the AP and clearance of the case.

Outstanding time - Relates to cases where DWP has yet to make a decision.

Awards - Claimant has been awarded PIP.

Mandatory reconsiderations - Claimant wishes to dispute a decision made on their claim and requests DWP to reconsider the decision.

Reassessment - DLA claim that has been reassessed for PIP, as opposed to a new claim.

Normal rules - Claims not being processed under 'special rules for the terminally ill (SRTI)'.

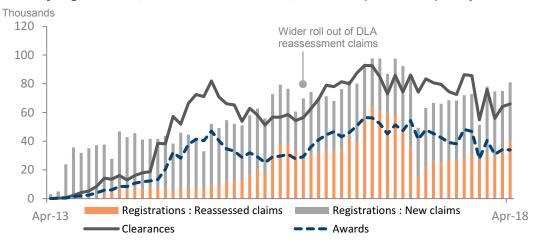
Caseload - Claims in payment at a point in time (end of reporting month).

Lead Statistician: Jess Arrowsmith jess.arrowsmith@dwp.gsi.gov.uk DWP Press Office: 0203 267 5144 Thoughts? We welcome feedback

Published 12th June 2018 Next edition 11th September 2018

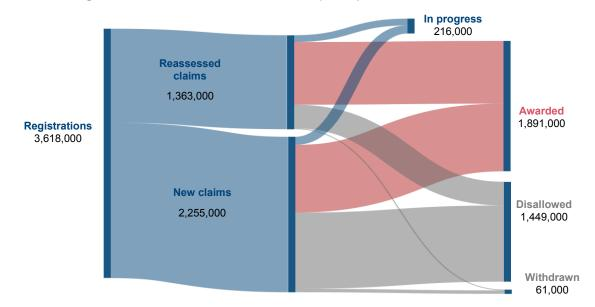
Registrations, clearances and awards

Over 3.4 million claims to PIP have been cleared



Monthly registrations, clearances and awards, all claims (thousands) to April 2018

All registrations, clearances and awards up to April 2018



By the end of April 2018, a total of 3,618,000 claims to PIP had been registered. Of these, 109,000 (3%) were registered under special rules for the terminally ill, and 1,363,000 (38%) were reassessed DLA registrations.

From October 2015 to January 2017 the increase in registrations mostly reflects the reassessment of DLA cases as it was rolled out to more areas. Of those claims registered since October 2015, almost half (48%) were DLA reassessment claims. Since April 2017 new claims and reassessments have risen (with the exception of the usual seasonal dip in December 2017) and is expected to continue to rise as full PIP rollout continues.

By the end of April 2018, 3,401,000 claims to PIP had been cleared. Of these, 112,000 (3%) were under special rules for the terminally ill, and 1,264,000 (37%) were reassessed DLA claims.

From December 2015 to October 2016 clearances per month increased due to the wider roll out of reassessments. Over the past year clearances have fluctuated, with a seasonal dip in December 2017 and poor weather affecting services in February 2018.

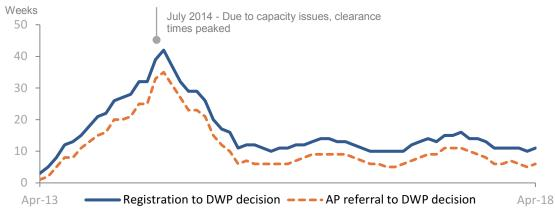
More information on registrations and clearances is available from <u>StatXplore</u> and information on awards can be found in the Excel tables that accompany this release.

Award rates (normal rules, excluding withdrawn claims) for new claims are 45% and 72% for DLA reassessment claims. This covers awards made between April 2013 and April 2018. Nearly all special rules (terminally ill) claimants are awarded PIP.

The award rate includes all types of clearances, including disallowances, both pre-referral and post-referral to an Assessment Provider.

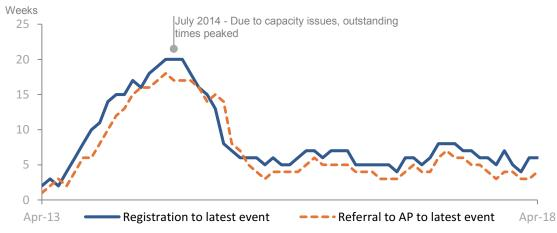
Customer journey details – clearance and outstanding times

Clearance times new claims normal rules (median weeks)



Current average clearance times from registration to DWP decision for the terminally ill are **6 working days** for both new and reassessment claims.

Outstanding times new claims normal rules (median weeks)



'Clearance times' relate to the time taken for DWP to process and make a decision on a case.

In April 2018, of those **new claims cleared** under normal rules, the average PIP claim, in Great Britain (GB), took:

- 11 weeks from the point of registration to a decision being made on the claim;
- 6 weeks from the point of referral to the assessment provider to a decision being made on the claim.

These times have reduced significantly from the peak in July 2014 (42 and 35 weeks respectively). Clearance times from the point of referral to the assessment provider to a decision being made have recently decreased from 11 weeks in July 2017 to 6 weeks in April 2018, and are now 3 weeks lower than this time last year.

'Outstanding times' relate to cases where DWP has yet to make a decision.

In April 2018, of those normal rules **new claims** that were still being processed, the average PIP claim, in GB, was outstanding for:

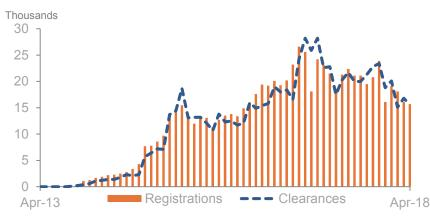
- 6 weeks from the point of registration;
- 4 weeks from the point of referral to the assessment provider.

These times have reduced significantly from the peak in July 2014 (20 and 18 weeks respectively). Outstanding times from the point of referral to the assessment provider have remained stable at 4 weeks since the previous quarter.

Information on clearance and outstanding times, for both new claims and DLA reassessments, can be found in tables 5 and 6 of the Excel tables that accompany this release. Regional clearance times can also be found here.

Mandatory reconsiderations (MR)

Monthly reconsiderations: Registrations and clearances, normal rules (thousands)

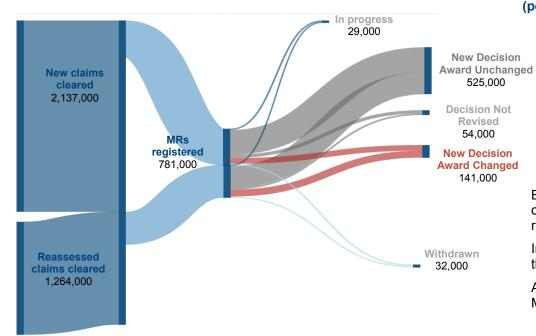


Claimants who wish to dispute a decision on their PIP claim can ask DWP to reconsider the decision. This is a 'mandatory reconsideration' (MR). Its purpose is to consider the grounds for the dispute and complete a review of the initial decision.

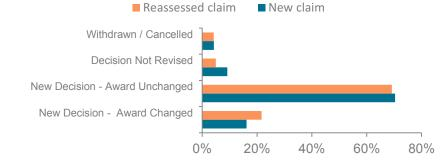
The number of MR registrations has fallen since the last quarter driven by the downward trend in the number of claim clearances.

By the end of April 2018, 780,900 MRs had been registered against normal rules claims. Of these, 410,100 (53%) related to new claims, and 370,800 (47%) to reassessed DLA claims. In total, 752,400 MRs for normal rules claims had been cleared by the end of April 2018 (395,000 new claims and 357,400 reassessed DLA claims).

MR outcome flow for all normal rules claims cleared



MR outcome for normal rules, new claims and reassessed claims (percentage)



By the end of April 2018, 83% of new claims mandatory reconsiderations and 77% of reassessed DLA mandatory reconsiderations (excluding withdrawn) for normal rules resulted in <u>no change to the award</u>.

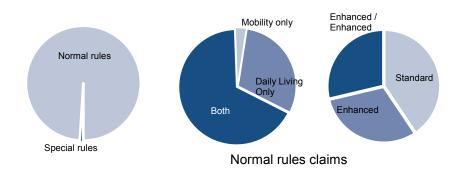
Information on mandatory reconsiderations can be found in tables 7A and 7B of the Excel tables that accompany this release.

An MR must be completed before an appeal is made and lodged with Her Majesty's Courts and Tribunals Service. Statistics on appeals can be found <u>here</u>.

Characteristics of claims in payment

Over one quarter of normal rules claims receive the highest level of award

Proportion of people in receipt of PIP by special rules indicator, component and award type, as at April 2018



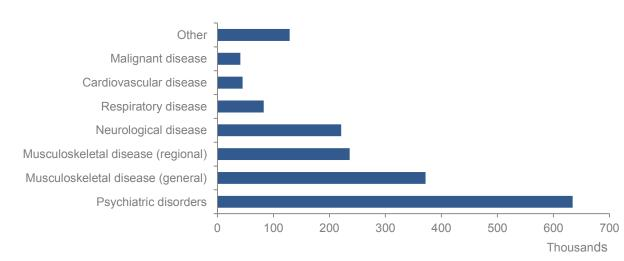
At the end of April 2018, 1,785,000 people had a PIP claim in payment, an increase of 84,000 (5%) on the previous quarterly figure (January 2018). 1,761,000 (99%) were assessed under normal rules.

For normal rules claims:

- 30% received Daily Living Award only, 3% received Mobility Award only, and 67% received both.
- 59% received at least one component at the enhanced rate, with 29% of these
 receiving the highest level of awards ('enhanced/enhanced' rates) for both
 Mobility and Daily Living components.
- 30% have been in payment for less than one year.

View an interactive dashboard of the latest award statistics by region.

The most commonly recorded disabling condition is 'Psychiatric disorder'



Claims (normal rules) by main disabling condition, thousands, as at April 2018

Main disabling condition for people in receipt of PIP (normal rules):

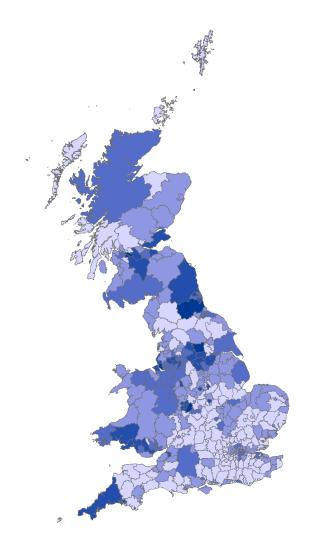
- 634,000 (36%) were recorded with 'Psychiatric disorders' (which includes 'Mixed anxiety and depressive disorders' and 'Mood disorders').
- 372,000 (21%) were recorded with 'Musculoskeletal disease (general)' (which includes 'Osteoarthritis').

The main disabling condition of the claimant is reported by disability category and subcategory level. Further breakdowns are available from <u>StatXplore.</u>

DLA reassessed claims

The North West and West Midlands regions have the largest number of reassessed DLA claimants

People with reassessed DLA claims now claiming PIP

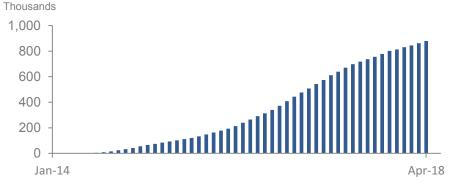


DLA reassessment roll out

On 28th October 2013, DWP began inviting DLA working age claimants whose fixed short term awards had come to an end or claimants whose medical circumstances had changed to claim PIP (see Further Information, below, for details on the roll out). From October 2015, the remaining DLA working age recipients have started to be invited to claim PIP.

At the end of April 2018, 880,000 claims in payment were reassessment claims from DLA (49% of the total PIP caseload).

Reassessment claims in payment (thousands)



Of these:

- 623,000 (71%) received an award at the enhanced rate.
- 346,000 (39%) received the highest level of award i.e. both enhanced rate for daily living and enhanced rate for mobility.

The darker areas of the map show local authorities with higher levels of reassessed claims.

Please click here to access the interactive version.

For further information on supported browsers, please visit the following website: http://doc.arcgis.com/en/arcgis-online/reference/browsers.htm

About these statistics

This summary contains official statistics on PIP registrations, clearances, awards, clearance and outstanding times, mandatory reconsiderations and numbers of claims in payment for both new claims and claims made by those with an existing claim for DLA (known as Reassessments).

Monthly caseload refers to the number of PIP claims in payment at the end of the reporting month. The monthly caseload will not include claims that are backdated for an earlier period and so <u>will not</u> be subject to retrospection. These claims will be included from the month they are paid.

Caseload is further broken down by:

- Geography: Region, Local Authority and Parliamentary Constituency;
- Assessment status: Special Rules for Terminally III people, Mobility component award level, Daily Living component award Level.
- Primary disability category / sub category / low level disability category, age, gender, DLA reassessment indicator;
- Duration of current claim.

Data Quality Statement

The experimental badging of these PIP statistics was removed from the December 2016 release. The statistics were originally badged as experimental to reflect the fact that methodologies and definitions for the statistics may develop over time, and that the source data was subject to user acceptance testing. Though the methodology may still be developed, the statistics are now derived from a stable source system with recognised definitions and derivations of the statistical measures. Consequently, the statistics now form official statistics.

PIP payment statistics exclude a small number of successful claims that are not in payment (because, for example, the initial payment has been suspended for hospitalisation or other reasons), but will include a small number of cases where a payment has been made but subsequently been suspended temporarily.

The data is subject to some minor retrospection. When a claim is first registered, it is assumed to be a new claim unless there is evidence to suggest that it is a reassessment. If evidence is presented between registration and clearance, the claim will then show as a reassessment clearance and will move from being a new claim registration to being a reassessment registration.

Also, it should be noted that some claims may not be marked as claims under special rules for terminally ill people (SRTI) at the point of registration but become an SRTI claim prior to the point of clearance, and vice versa. This may lead to the figures showing fewer SRTI registrations than clearances.

PIP clearance and outstanding times

All average actual times are based on the **median** measure. The median time is the best measure to use when estimating how long people have been waiting to receive PIP. The median time is the middle value if you were to order all the times from lowest value to highest value. The median is presented here instead of the mean, as the mean measure is affected by cases that have been waiting for a very long time, for example, cases were the person has been hard to reach due to being in prison, hospital or failed to attend their assessment on numerous occasions.

Note that average clearance times for individual parts of the claimant journey may not sum to end-to-end times. The end-to-end median time is based on all cleared/in progress cases taken together whereas the volume of cases and distribution of clearance/outstanding times for individual stages will differ from stage to stage. It also follows from this that there may be some instances where an individual part of the claimant journey (e.g. assessment provider stage) has a longer average time than the end-to-end average.

PIP MR Outcomes

Claimants who wish to dispute a decision made on their PIP claim are required to ask the Department to reconsider the decision, before they can lodge an appeal with Her Majesty's Courts and Tribunals Service. MRs can arise for various reasons such as omitting to tell DWP about relevant evidence during the initial decision-making process; this could include not returning forms required as part of the claim.

If the decision under dispute is classed as 'New decision - Award changed' then as a result of the reconsideration, a new decision has been issued and the award has been changed. This may include claims that were previously disallowed that are now awarded, or claims that had previously been awarded but the reconsideration has resulted in a change in the claim (e.g. revision to an assessment score) and this has affected level of the award.

If the decision is categorised as 'New decision - Award unchanged' then as a result of the reconsideration, a new decision has been issued but the award remains unchanged. This may include claims where the reconsideration resulted in a change in the claim (e.g. revision to an assessment score) but this change did not affect the level of the award.

If the decision is categorised as 'Decision not revised' then as a result of the reconsideration, the initial decision was not revised.

'Withdrawn/cancelled' includes all reconsiderations that were withdrawn or cancelled prior to a reconsideration decision being made.

PIP operational roll out

On 8th April 2013, PIP was introduced as a controlled start, for new claims from people living in a limited area in the North West and part of the North East of England.

On 10th June 2013, PIP was introduced for new claims for the remaining parts of Great Britain.

From 28th October 2013, using a structured roll out to postcode areas, DWP has been inviting DLA working age recipients to claim PIP if:

- DWP received information about a change in care or mobility needs which meant their claim had to be renewed;
- the claimant's fixed term award was due to expire;
- children turned 16 years old (unless they have been awarded DLA under the special rules for terminally ill people);
- or the claimant chose to claim PIP instead of DLA.

From October 2015, the remaining DLA working age recipients have started to be invited to claim PIP.

Where to find out more

This document and the summary tables can be found here: <u>https://www.gov.uk/government/collections/personal-independence-payment-statistics#pip-quarterly-experimental-official-statistics</u>

Build your own tables using Stat-Xplore: https://stat-xplore.dwp.gov.uk/

Check out our interactive map: <u>http://dwp-stats.maps.arcgis.com/apps/Viewer/index.html?appid=4f2f5d71f682401b9b78ee5c6ea7887e</u>

View an interactive dashboard of the latest PIP statistics by region: <u>https://pipdash.herokuapp.com</u>

An overview of PIP can be found here: https://www.gov.uk/pip/overview

The release strategy for the statistics can be found here: <u>https://www.gov.uk/government/statistics/personal-independence-payment-release-strategy</u>

Appeals statistics can be found here: <u>https://www.gov.uk/government/organisations/ministry-ofjustice/series/tribunals-statistics</u>

Related Statistics

Work and Pensions Select Committee PIP and ESA assessments inquiry: supporting statistics. This ad hoc publication gives statistics about the assessment process from the Department for Work and Pensions (DWP) and the three assessment providers:

- Centre for Health and Disability Assessments (CHDA)
- Capita
- Independent Assessment Services (IAS)

This release also includes statistics about the outcomes of mandatory reconsiderations and tribunals.

https://www.gov.uk/government/statistics/work-and-pensions-select-committee-pip-and-esa-assessments-inquiry-supporting-statistics