

Syndromic Surveillance System: England

Data to: 07 May 2018

09 May 2018 Year: 2018 Week: 18

#### In This Issue:

Key messages.

Syndromic indicators at a glance.

Data summary.

Indicators by syndrome.

Cold/flu.

Fever.

Cough.

Difficulty Breathing.

Sore throat.

Diarrhoea.

Vomiting.

Eye problems.

Introduction to charts.

Notes and further information.

Acknowledgements.

## Key messages

During week 18 there was an increase in calls for eye problems, notably in the 1-4 years age group (Figures 9 & 9a) in line with the tree pollen season and the recent warm weather. There was also a rise in heat/sun impact and insect bite calls over the bank holiday weekend (5-7 May 2018) as a result of the recent warm weather (Figures 10 & 11).

## Syndromic indicators at a glance:

Indicator	Trend	Level*
Cold/flu	no trend	above baseline levels
Fever	no trend	below baseline levels
Cough	no trend	below baseline levels
Difficulty breathing	no trend	below baseline levels
Sore throat	no trend	similar to baseline levels
Diarrhoea	no trend	below baseline levels
Vomiting	no trend	below baseline levels
Eye problems	increasing	below baseline levels

<sup>\*</sup>Since week 47 2014 new baselines have been introduced for comparison with previous years. Baselines use historical data from the NHS Direct surveillance system to estimate seasonal trend but with levels adjusted to reflect changes since the switch to using NHS 111 data in September 2013.

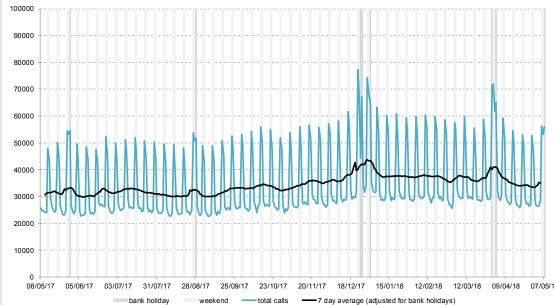
## **Data summary:**

Year	Week	Total calls
2018	18	246,087

09 May 2018 Year: 2018 Week: 18

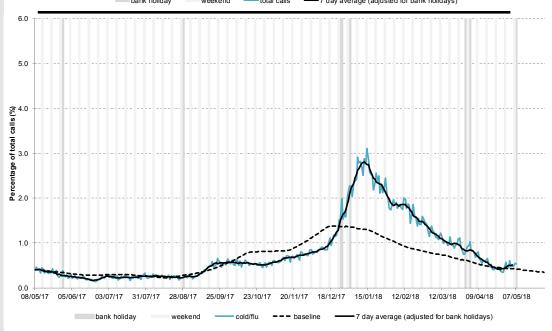
#### 1: Total calls.

The total number of syndromic calls recorded each day by NHS 111.



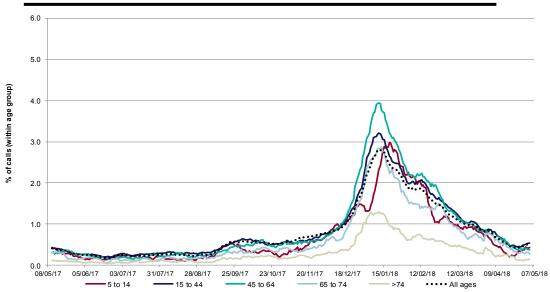
#### 2: Cold/flu

Daily 'cold/flu' calls as a percentage of total calls. Baselines are constructed from historical data since 2010, including data from NHS 111 and NHS Direct.



## 2a: Cold/flu calls by age group

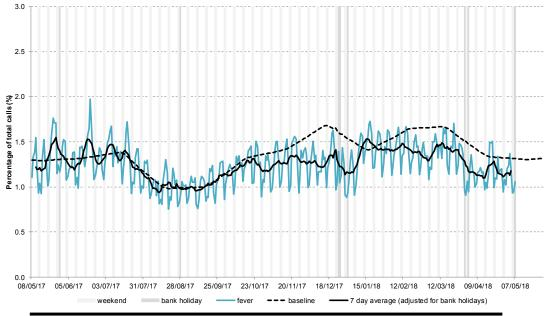
Cold/flu calls as a percentage of total calls within each age group, shown as a 7 day moving average adjusted for bank holidays. Age groups below 5 years old, not shown.



09 May 2018 Year: 2018 Week: 18

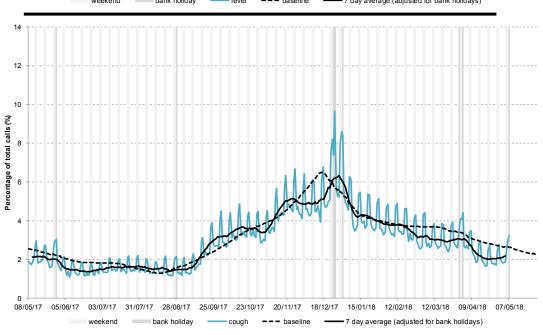
#### 3: Fever

Daily 'fever' calls as a percentage of total calls. Baselines are constructed from historical data since 2010, including data from NHS 111 and NHS Direct.



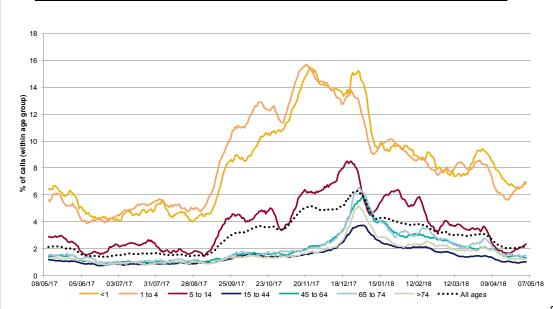
#### 4: Cough

Daily 'cough' calls as a percentage of total calls. Baselines are constructed from historical data since 2010, including data from NHS 111 and NHS Direct.



# 4a: Cough calls by age group

Cough calls as a percentage of total calls within each age group, shown as a 7 day moving average adjusted for bank holidays.

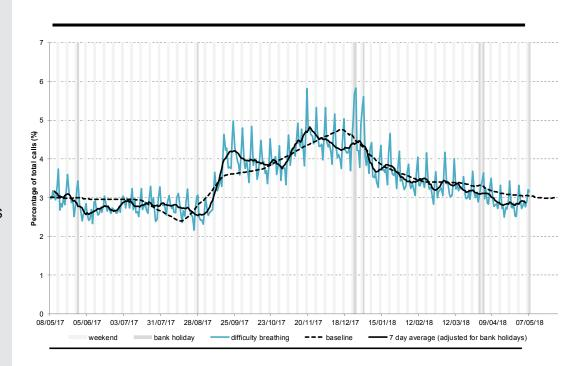


09 May 2018 Year: 2018 Week: 18

#### Intentionally left blank

#### 5: Difficulty breathing

Daily 'difficulty breathing' calls as a percentage of total calls. Baselines are constructed from historical data since 2010, including data from NHS 111 and NHS Direct.



# 5a: Difficulty breathing calls by age group

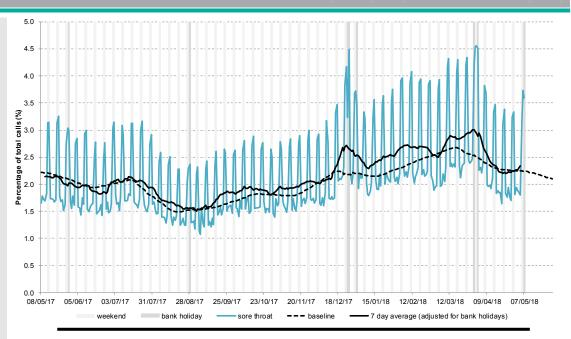
Difficulty breathing calls as a percentage of total calls within each age group, shown as a 7 day moving average adjusted for bank holidays.



09 May 2018 Year: 2018 Week: 18

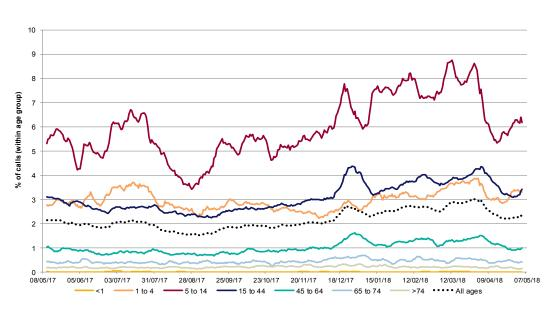
#### 6: Sore throat

Daily 'sore throat' calls as a percentage of total calls. Baselines are constructed from historical data since 2010, including data from NHS 111 and NHS Direct.



# 6a: Sore throat calls by age group

Sore throat calls as a percentage of total calls within each age group, shown as a 7 day moving average adjusted for bank holidays.

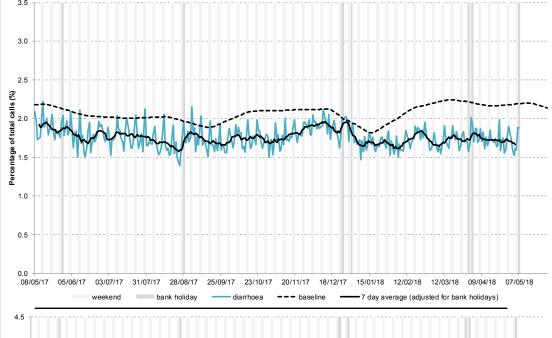


#### Intentionally left blank

09 May 2018 Year: 2018 Week: 18

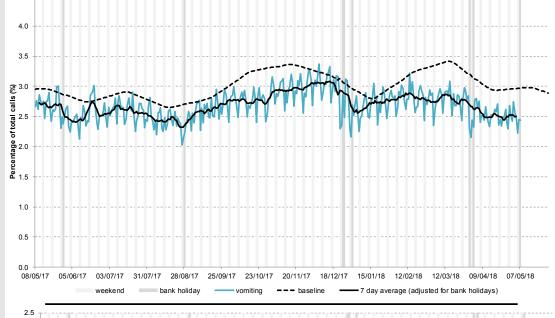
#### 7. Diarrhoea

Daily 'diarrhoea' calls as a percentage of total calls. Baselines are constructed from historical data since 2010, including data from NHS 111 and NHS Direct.



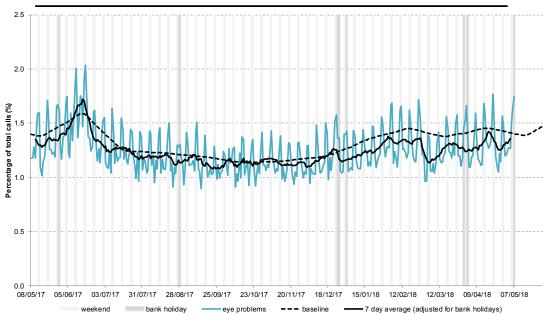
#### 8: Vomiting

Daily 'vomiting' calls as a percentage of total calls. Baselines are constructed from historical data since 2010, including data from NHS 111 and NHS Direct.



#### 9: Eye problems

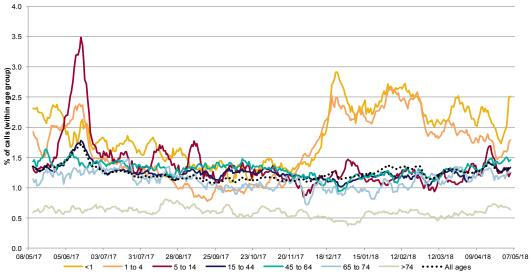
Daily 'eye problems' calls as a percentage of total calls. Baselines are constructed from historical data since 2010, including data from NHS 111 and NHS Direct.



09 May 2018 Year: 2018 Week: 18

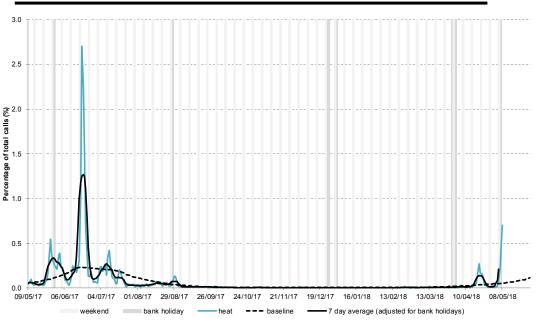
## 9a: Eye problems by age group

Eye problems calls as a percentage of total calls within each age group, shown as a 7 day moving average adjusted for bank holidays.



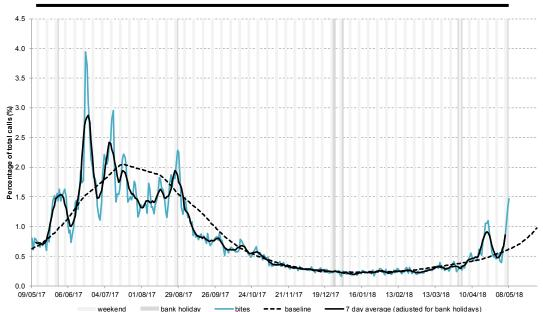
## 10: Heat/Sun stroke calls

Daily 'heat/sun stroke' calls as a percentage of total calls. Baselines are constructed from historical data since 2010, including data from NHS 111 and NHS Direct.



#### 11: Insect bite calls

Daily 'heat/sun stroke' calls as a percentage of total calls. Baselines are constructed from historical data since 2010, including data from NHS 111 and NHS Direct.





09 May 2018 Year: 2018 Week: 18

#### Introduction to charts:

- Weekends and bank holidays are marked by vertical grey lines (bank holidays darker grey).
- A 7-day moving average (adjusted for bank holidays) is overlaid on the daily data reported in each chart, unless specified.
- Baselines represent seasonally expected levels of activity and are constructed from historical data. Furthermore, they take into account any known substantial changes in data collection, population coverage or reporting practices. Baselines are refreshed using the latest data on a regular basis.
- NHS 111 call data are analysed on a daily basis to identify national and regional trends. A statistical algorithm underpins each system, routinely identifying activity that has increased significantly or is statistically significantly high for the time of year. Results from these daily analyses are assessed by the ReSST, along with analysis by age group, and anything deemed of public health importance is alerted by the team.

## Notes and further information:

Further information about NHS 111 can be found at:

http://www.nhs.uk/NHSEngland/AboutNHSservices/ Emergencyandurgentcareservices/Pages/NHS-111.aspx

The Remote Health Advice Syndromic Surveillance bulletin can also be downloaded from the PHE Real-time Syndromic Surveillance website which also contains more information about syndromic surveillance:

https://www.gov.uk/government/collections/syndromic-surveillance-systems-and-analyses

#### Acknowledgements:

We are grateful to NHS 111 and to NHS Digital for their assistance and support in providing the anonymised call data that underpin the Remote Health Advice Syndromic Surveillance System.

Remote Health Advice Syndromic Surveillance System Bulletin.

**Produced by:** PHE Real-time Syndromic Surveillance Team 1st Floor, 5 St Philip's Place, Birmingham, B3 2PW

syndromic.surveillance @phe.gov.uk

**Contact ReSST:**