

PHE Weekly National Influenza Report

Summary of UK surveillance of influenza and other seasonal Public Health respiratory illnesses

15 February 2018 – Week 07 report (up to week 06 data)

This report is published weekly on the PHE website. For further information on the surveillance schemes mentioned in this report, please see the PHE website and the related links at the end of this document.

| <u>Summary</u>| <u>Community surveillance</u> | <u>GP consultation rates</u> | <u>Hospitalisations</u> | <u>All-cause mortality</u> | <u>Microbiological surveillance</u> | <u>Vaccination</u> | <u>International</u> | <u>Acknowledgements</u> | <u>Related links</u> |

Summarv

During week 06 (ending 11 February 2018), influenza continues to circulate widely, although activity is now decreasing across several indicators. Influenza A and B are co-circulating. The Department of Health has issued an <u>alert</u> on the prescription of antiviral medicines by GPs.

Community influenza surveillance

One hundred and four new acute respiratory outbreaks have been reported in the past 7 days compared to 95 in the previous week. Eighty-eight outbreaks were from care homes, where 21 tested positive for influenza A(unknown subtype), 25 were positive for influenza B and one was positive for influenza A(H3). Nine outbreaks were from hospitals where five tested positive for influenza A(unknown subtype) and two were positive for influenza B. Five outbreaks were from schools where one tested positive for influenza B. The remaining two outbreaks were reported from the Other settings category, where one tested positive for influenza B.

Overall weekly influenza GP consultation rates across the UK

- o In week 06, the overall weekly influenza-like illness (ILI) GP consultation rate was 34.0 per 100,000 in England, compared to 43.0 per 100,000 in week 05. This remains above the medium intensity threshold of 24.2 per 100,000 for this season. In the devolved administrations, ILI rates continued to decrease.
- Through the Syndromic Surveillance systems, GP consultations for influenza-like illnesses (ILI) continued to decrease across most age groups. A similar picture was noted for GP Out of Hours ILI consultations which continued to decrease across all age groups. NHS 111 cold/flu calls and emergency department attendances for respiratory and acute respiratory infections remained stable and above seasonally expected levels.

Influenza-confirmed hospitalisations

- o In week 06, there were 177 new admissions to ICU/HDU with confirmed influenza (nine influenza A(H1N1)pdm09, 17 influenza A(H3N2), 54 influenza A(unknown subtype) and 97 influenza B) reported across the UK (122/144 Trusts in England) through the USISS mandatory ICU scheme with a rate of 0.38 per 100,000 for England, compared to 0.41 in the previous week. This is above the baseline threshold of 0.05 per 100,000 for the 2017/18 season.
- In week 06, there were 578 hospitalised confirmed influenza cases (35 influenza A(H1N1)pdm09, 104 influenza A(H3N2), 114 influenza A(unknown subtype) and 325 influenza B) reported through the USISS sentinel hospital network (all levels of care) (21 NHS Trusts across England), with a rate of 6.07 per 100,000 compared to 6.64 per 100,000 in the previous week. This is above the baseline threshold of 0.56 per 100,000 for the 2017/18 season.
- There were three new influenza admissions (one influenza A(H3N2) and two influenza A(unknown subtype)) reported from the six Severe Respiratory Failure centres in the UK in week 06.

All-cause mortality data

In week 06 2018, statistically significant excess all-cause mortality by week of death was seen through the EuroMOMO
algorithm overall and in the 65+ year olds in England. In the devolved administrations, statistically significant excess all-cause
mortality for all ages was observed in Northern Ireland and Wales in week 06 2018.

Microbiological surveillance

- Fifty-five samples tested positive for influenza (three influenza A(H1N1)pdm09, eight influenza A(H3), two influenza A(unknown subtype) and 42 influenza B) through the UK GP sentinel schemes, with an overall positivity of 51.9% in week 06, compared to 53.2% in week 05.
- Six hundred and fifty-six positive detections were recorded through the DataMart scheme (190 influenza A(H3), 83 influenza A(unknown subtype), 36 influenza A(H1N1)pdm09 and 347 influenza B) with a positivity of 24.8% in week 06 compared to 26.5% in week 05, which is above the baseline threshold of 8.6%.

Vaccination

- Up to week 04 2018, in 96.9% of GP practices reporting weekly to Immform, the provisional proportion of people in England who had received the 2017/18 influenza vaccine in targeted groups was: 48.7% in under 65 years in a clinical risk group, 47.1% in pregnant women and 72.4% in 65+ year olds. In 96.8% of GP practices reporting weekly to Immform, the provisional proportion of children in England who had received the 2017/18 influenza vaccine in targeted groups was: 42.6% in 2 year olds and 44.0% in 3 year olds.
- Provisional data from the third monthly collection of influenza vaccine uptake by frontline healthcare workers show 63.9% were vaccinated by 31 December 2017, compared to 61.8% vaccinated in the previous season by 31 December 2016.
- Provisional data from the third monthly collection of influenza vaccine uptake for children of school years Reception, 1, 2, 3 and 4 age show the provisional proportion of children in England who received the 2017/18 influenza vaccine via school, pharmacy or GP practice by 31 December 2017 in targeted groups was as follows: 61.8% in children of school year Reception age (4-5 years); 60.0% in children of school Year 1 age (5-6 years); 59.5% in children of school Year 2 age (6-7 years); 56.7% in children of school Year 3 age (7-8 years) and 54.8% in children of school Year 4 age (8-9 years).
- Provisional data from the third monthly collection of influenza vaccine uptake in GP patients up to 31 December is available.
 The report provides uptake at national, Local Team (LT), Area Team (AT), Clinical Commissioning Group (CCG) and at Local Authority (LA) levels.

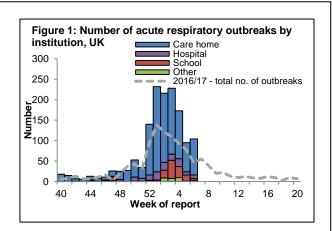
International situation

 Globally, influenza activity remained high in the temperate zone of the northern hemisphere while in the temperate zone of the southern hemisphere activity was at inter-seasonal levels. Worldwide, influenza A accounted still for the majority of influenza detections but influenza B (mostly from the Yamagata lineage) increased in recent weeks.

One hundred and four new acute respiratory outbreaks were reported in the past 7 days.

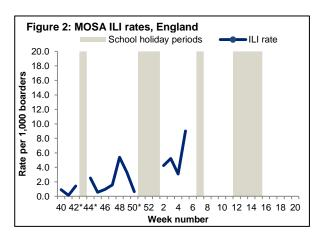
Acute respiratory disease outbreaks

- One hundred and four new acute respiratory outbreaks have been reported in the past 7 days compared to 95 in the previous week. Eighty-eight outbreaks were from care homes, where 21 tested positive for influenza A(unknown subtype), 25 were positive for influenza B, one was positive for influenza A(H3), one for human metapneumovirus (hMPV) and another for rhinovirus. Nine outbreaks were from hospitals where five tested positive for influenza B and another for parainfluenza. Five outbreaks were from schools where one tested positive for influenza B. The remaining two outbreaks were reported from the Other settings category, where one tested positive for influenza B.
- -Outbreaks should be recorded on HPZone and reported to the local Health Protection Teams and respscidsc@phe.gov.uk



Medical Officers of Schools Association (MOSA) & PHE surveillance scheme

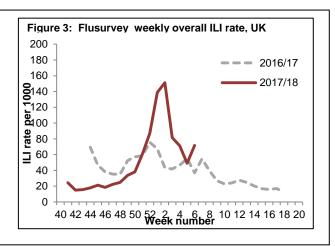
- Boarding schools in England within the MOSA network are recruited each season to report various respiratory related illnesses including influenza like illnesses (ILI). For the 2017/18 season, 21 MOSA schools have agreed to participate in the scheme, including a total of 7,575 boarders.
- The overall ILI rate (all boarders) for week 05 was 9.0 per 1,000 boarders compared to 3.1 per 1,000 boarders in week 04.
- -Since week 40, 33 outbreaks have been reported from nine MOSA schools, with a total of 200 ILI cases identified. Out of the 33 outbreaks, six tested positive for influenza B and two outbreaks were negative for influenza and other respiratory viruses.
- If you are a MOSA school and would like to participate in this scheme, please email mosa@phe.gov.uk for more information.



*represents weeks where not all schools will be reporting due to varying school holiday periods.

FluSurvey

- Internet-based surveillance of influenza-like illness in the general population is undertaken through the FluSurvey. A project run jointly by PHE and the London School of Hygiene and Tropical Medicine.
- The overall ILI rate (all age groups) for week 06 was 71.6 per 1,000 (115/1,606 people reported at least 1 ILI) (Figure 3) compared to 49.0 per 1,000 in week 05.
- If you would like to become a participant of the FluSurvey project please do so by visiting the https://flusurvey.org.uk/en/accounts/register/ website for more information.



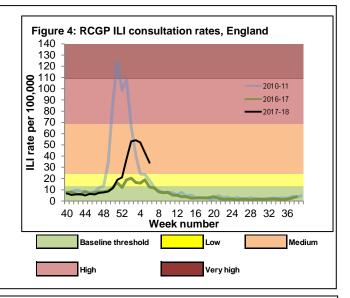
In week 06, the overall weekly influenza-like illness (ILI) GP consultation rate continued to decrease but remains above the baseline threshold in England. In the devolved administrations, ILI rates continue to decrease.

GP ILI consultations in the UK

RCGP (England)

- The weekly ILI consultation rate through the RCGP surveillance is at 34.0 per 100,000 in week 06 compared to 43.0 per 100,000 in week 05. This is above the baseline threshold (13.1 per 100,000) and above the medium activity threshold (Figure 4*). By age group, the highest rates were seen in 45-64 year olds (45.7 per 100,000) and 15-44 year olds (33.2 per 100,000).

*The Moving Epidemic Method (MEM) has been adopted by the European Centre for Disease Prevention and Control to calculate thresholds for GP ILI consultations for the start of influenza activity (based on 10 seasons excluding 2009/10) in a standardised approach across Europe. For MEM intensity threshold values, please visit: https://www.gov.uk/guidance/sources-of-uk-flu-data-influenza-surveillance-in-the-uk#clinical-surveillance-through-primary-care



<u>UK</u>

- In week 06, overall weekly ILI consultation rates across the countries of the UK continue to decrease compared to the previous week and remain above their respective medium activity thresholds in all countries, except in Scotland where activity has decreased to below its baseline threshold (Table 1).
- By age group, the highest rates were seen in the 45-64 year olds in Northern Ireland and Scotland (42.2 per 100,000 and 41.6 per 100,000 respectively) and in the 15-44 year olds in Scotland (55.0 per 100,000).

Table 1: GP ILI consultations in the UK for all ages with MEM thresholds applied*

GP ILI consultation	Week number																		
rates (all ages)	40	41	42	43	44	45	46	47	48	49	50	51	52	1	2	3	4	5	6
England (RCGP)	6.8	5.4	5.9	6.1	5.0	6.4	5.9	7.3	7.6	8.5	11.4	18.9	21.0	37.3	53.1	54.1	52.1	43.0	34.0
Wales	5.7	6.5	6.6	5.4	5.0	5.4	6.2	6.4	5.9	6.4	8.7	13.2	16.7	36.4	62.1	74.7	53.0	52.5	44.3
Scotland	10.0	15.3	8.3	10.8	12.4	11.7	10.3	9.1	9.4	18.4	32.5	40.3	44.9	107.2	113.9	102.1	82.3	45.5	30.3
Northern Ireland	3.4	3.9	3.7	3.3	4.0	3.6	4.5	5.3	4.0	8.2	10.1	20.7	22.7	52.6	65.2	52.1	44.2	29.0	30.6

*The Moving Epidemic Method (MEM) has been adopted by the European Centre for Disease Prevention and Control to calculate thresholds for GP ILI consultations for the start of influenza activity (based on 10 seasons excluding 2009/10), in a standardised approach across Europe. For MEM threshold values for each country, please visit: https://www.gov.uk/quidance/sources-of-uk-flu-data-influenza-surveillance-in-the-uk#clinical-surveillance-through-primary-care

GP In Hours Syndromic Surveillance System (England)

-The weekly ILI consultation rate through the GP In Hours Syndromic Surveillance system is at 26.1 per 100,000 in week 06 (Figure 5).

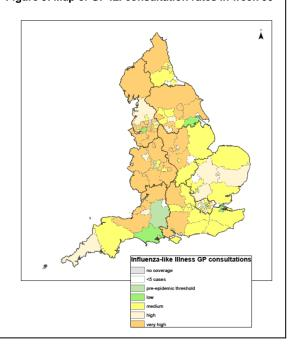
During week 06, GP consultations for influenza-like illnesses (ILI) continued to decrease across most age groups. A similar picture was noted for GP Out of Hours ILI consultations which continued to decrease across all age groups. NHS 111 cold/flu calls and emergency department attendances for respiratory and acute respiratory infections remained stable and above seasonally expected levels.

Figure 5 represents a map of GP ILI consultation rates in week 06 across England by upper tier Local Authorities (utLA), with influenza-like illness surveillance MEM thresholds applied.

ILI consultation rates presented for each utLA on the map should be interpreted in context of regional and national ILI activity; as MEM thresholds are calculated (based on previous influenza seasons from 2012/13 onwards) separately for each of the nine PHE centres and utLA rates are then compared to Centre-level thresholds only, therefore utLAs with higher background rates than the Centre may appear to have higher ILI activity.

-For further information, please see the syndromic surveillance webpage.

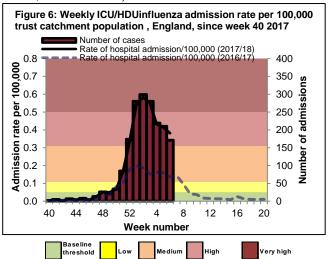
Figure 5: Map of GP ILI consultation rates in week 06

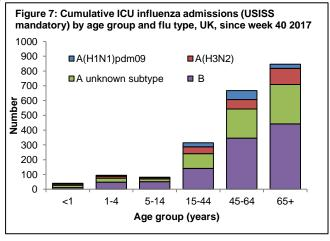


In week 06 2018 there were 177 new admissions to ICU/HDU with confirmed influenza (nine influenza A(H1N1)pdm09, 17 influenza A(H3N2), 54 influenza A(unknown subtype) and 97 influenza B) reported through the USISS mandatory ICU/HDU surveillance scheme across the UK (122 Trusts in England). There were 578 hospitalised confirmed influenza cases (35 influenza A(H1N1)pdm09, 104 influenza A(H3N2), 114 influenza A(unknown subtype) and 325 influenza B) were reported through the USISS sentinel hospital network across England (21 Trusts).

- Number of new admissions and fatal confirmed influenza cases in ICU/HDU (USISS mandatory ICU scheme), UK (week 06)
- In week 06, there were 177 new admissions to ICU/HDU with confirmed influenza (nine influenza A(H1N1)pdm09, 17 influenza A(H3N2), 54 influenza A(unknown subtype) and 97 influenza B) reported across the UK (122/144 Trusts in England) through the USISS mandatory ICU scheme, with a rate of 0.38 per 100,000 compared to 0.41 per 100,000 in the previous week for England data (Figures 6 and 7), this is above the high impact threshold of 0.31 per 100,000. A total of 19 deaths were reported to have occurred in week 06 in the UK.

A total of 2,045 new admissions (131 influenza A(H1N1)pdm09, 249 influenza A(H3N2), 626 influenza A(unknown subtype) and 1,039 influenza B) and 241 confirmed deaths have been reported in the UK since week 40 2017.

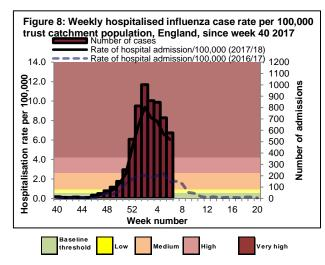


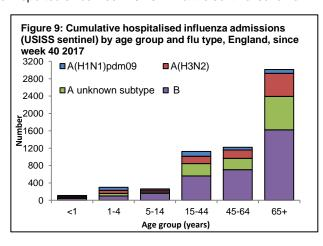


*The Moving Epidemic Method (MEM) has been adopted by the European Centre for Disease Prevention and Control to calculate thresholds for ICU/HDU admission rates for the start of influenza activity (based on 6 seasons) in a standardised approach across Europe. For MEM threshold values, please visit: https://www.gov.uk/guidance/sources-of-uk-flu-data-influenza-surveillance-in-the-uk#disease-severity-and-mortality-data

- USISS sentinel weekly hospitalised confirmed influenza cases, England (week 06)
- In week 06, there were 578 hospitalised confirmed influenza cases (35 influenza A(H1N1)pdm09, 104 influenza A(H3N2), 114 influenza A(unknown subtype) and 325 influenza B) reported from 21 NHS Trusts across England through the USISS sentinel hospital network, with a rate of 6.07 per 100,000 compared to 6.64 per 100,000 in the previous week (Figures 6 and 7), this is above the very high impact threshold of 4.20 per 100,000.

A total of 6,037 hospitalised confirmed influenza admissions (388 influenza A(H1N1)pdm09, 1,034 influenza A(H3N2), 1,421 influenza A(unknown subtype) and 3,194 influenza B) have been reported since week 40 2017 via the sentinel scheme.





*The Moving Epidemic Method (MEM) has been adopted by the European Amfird 3br Disease Prevention and Control to calculate thresholds for ICU/HDU admission rates for the start of influenza activity (based on 6 seasons) in a standardised approach across Europe. For MEM threshold values, please visit: https://www.gov.uk/quidance/sources-of-uk-flu-data-influenza-surveillance-in-the-uk#disease-severity-and-mortality-data

- USISS Severe Respiratory Failure Centre confirmed influenza admissions, UK (week 06)
- In week 06, there were three new influenza admissions (one influenza A(H3N2) and two influenza A(unknown subtype)) reported from the six Severe Respiratory Failure (SRF) centres in the UK. Since week 40, a total of 31 laboratory confirmed influenza admissions (six influenza A(H1N1)pdm09, three influenza A(H3N2), nine influenza A(unknown subtype) and 13 influenza B) were reported from the SRFs for the season to date.

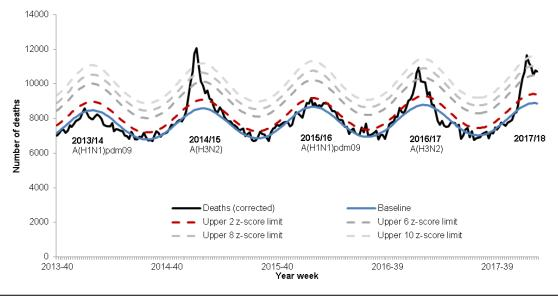
In week 06 2018, statistically significant excess all-cause mortality by week of death was observed overall and in the 65+ year olds in England, through the EuroMOMO algorithm. In the devolved administrations, statistically significant excess all-cause mortality for all ages was observed in Northern Ireland and Wales but not in Scotland in week 06 2018.

- All-cause death registrations, England and Wales
- In week 05 2018, an estimated 13,285 all-cause deaths were registered in England and Wales (source: Office for National Statistics). This is a slight decrease compared to the 13,935 estimated death registrations in week 04 2018.
 - Excess all-cause mortality by age group, England, Wales, Scotland and Northern Ireland
- In week 06 2018 in England, statistically significant excess mortality by week of death above the upper 2 z-score threshold Table 2: Excess mortality by UK country, for all ages* was seen overall (this excess has been seen from week 50 to week 06). By age group statistically significant excess mortality was seen in the 65+ year olds (this excess has been seen from week 50 to week 06) (Figure 10) and subnationally (all ages) in the North East & West, Yorkshire & Humber, West & East Midlands, East of England, London and South East & West regions, after correcting ONS disaggregate data for reporting delay with the standardised EuroMOMO algorithm. This data is provisional due to the time delay in registration; numbers may vary from week to week.
- In the devolved administrations, statistically significant excess all-cause mortality for all ages was observed in Northern Ireland and Wales but not in Scotland in week 06 2018 (Table

Country	Excess detected in week 06 2018?	Weeks with excess in 2017/18
England	✓	50-06
Wales	✓	51-06
Scotland	×	49-04
Northern Ireland	✓	51-06

^{*} Excess mortality is calculated as the observed minus the expected number of deaths in weeks above threshold





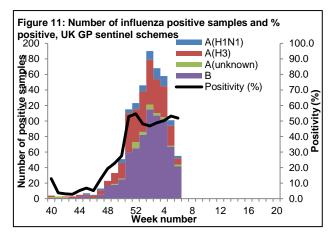
^{*} NA refers to no excess seen

In week 06 2018, 55 samples tested positive for influenza (three influenza A(H1N1)pdm09, eight influenza A(H3), two influenza A(unknown subtype) and 42 influenza B) through the UK GP sentinel schemes, with an overall positivity of 51.9% compared to 53.2% in week 05. Six hundred and fifty-six positive detections were recorded through the DataMart scheme (190 influenza A(H3), 83 influenza A(unknown subtype), 36 influenza A(H1N1)pdm09 and 347 influenza B) with a positivity of 24.8% in week 06 compared to 26.5% in week 05, which is above the baseline threshold of 8.6%.

Sentinel swabbing schemes in England (RCGP) and the Devolved Administrations

-In week 06, 55 samples tested positive for influenza (three influenza A(H1N1)pdm09, eight influenza A(H3), two influenza A(unknown subtype) and 42 influenza B) through the UK GP sentinel schemes, with an overall positivity of 51.9% compared to 53.2% in week 05 through the UK GP sentinel swabbing schemes (Figure 11).

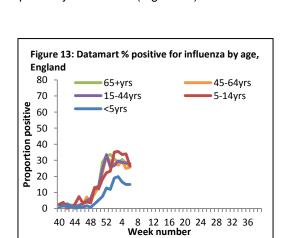
Since week 40, a total of 1,206 samples (379 influenza A(H3), 34 influenza (unknown subtype), 79 influenza A(H1N1)pdm09 and 714 influenza B) tested positive for influenza through this scheme.

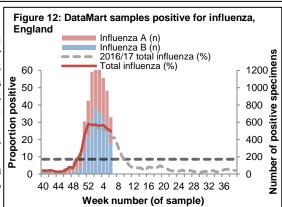


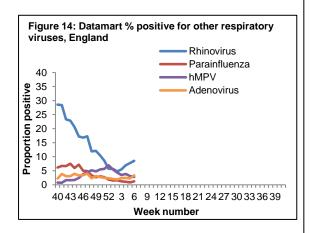
NB. Positivity (%) omitted when fewer than 10 specimens were tested

Respiratory DataMart System (England)

In week 06 2018, out of the 2,644 respiratory specimens reported through the Respiratory DataMart System, 656 samples (24.8%) were positive for influenza (190 influenza A(H3), 83 influenza A(unknown subtype), 36 influenza A(H1N1)pdm09 and 347 influenza B) (Figure 12), which is above the MEM baseline threshold for this season of 8.6%. This compares to 26.5% in week 05.The highest positivity for influenza by age group was seen in the 15-44 year olds at 27.9% in week 06 (Figure 13). The overall positivity for RSV was low at 1.8% in week 06. Rhinovirus positivity increased to 8.5% in week 06 compared to 7.8% in week 05. Adenovirus positivity increased slightly at 3.3% in week 06. Parainfluenza and human metapneumovirus (hMPV) positivity remained low at 1.3% and 2.8% respectively in week 06 (Figure 14).







*The Moving Epidemic Method has been adopted by the European Centre for Disease Prevention and Control to calculate thresholds for GP ILI consultations for the start of influenza activity in a standardised approach across Europe. The threshold to indicate a likelihood of influenza community circulation for Datamart % positive as calculated through the Moving Epidemic Method is 8.6% in 2017/18.

Virus characterisation

PHE characterises the properties of influenza viruses through one or more tests, including genome sequencing (genetic analysis) and haemagglutination inhibition (HI) assays (antigenic analysis). These data are used to compare how similar the currently circulating influenza viruses are to the strains included in seasonal influenza vaccines, and to monitor for changes in circulating influenza viruses. The interpretation of genetic and antigenic data sources is complex due to a number of factors, for example, not all viruses can be cultivated in sufficient quantity for antigenic characterisation, so that viruses with sequence information may not be able to be antigenically characterised as well. Occasionally, this can lead to a biased view of the properties of circulating viruses, as the viruses which can be recovered and analysed antigenically, may not be fully representative of majority variants, and genetic characterisation data does not always predict the antigenic characterisation.

The PHE Respiratory Virus Unit (RVU) has characterised 648 influenza viruses detected since week 37 (Table 3). Three hundred and twelve influenza B viruses have been analysed; 307 were characterised as belonging to the B/Yamagata/16/88-lineage and 5 belonging to the B/Victoria/2/1987-lineage. All characterised B/Yamagata/16/88-lineage viruses to date are antigenically similar to B/Phuket/3073/2013, the influenza B/Yamagata-lineage component of the 2017/18 Northern Hemisphere quadrivalent vaccine. Three of the B/Victoria/2/87-lineage viruses are antigenically similar to B/Brisbane/60/2008, the influenza B/Victoria-lineage component of 2017/18 Northern Hemisphere trivalent and quadrivalent vaccines. Two influenza B viruses have been characterised where sequencing of the haemagglutinin (HA) gene shows they belong within genetic clade 1A of the B/Victoria lineage, in a subgroup characterised by deletion of two amino acids in the HA. These double deletion subgroup viruses are antigenically distinct from the 2017/18 N.hemisphere B/Victoria lineage vaccine component, with similar viruses having been identified in a minority of influenza B/Victoria lineage viruses in the 2016/17 season in the US and Norway, and since detected in low proportions in other countries, including in Europe.

Genetic characterisation of 193 A(H3N2) influenza viruses detected since late summer, showed that the majority belong to genetic subclade 3C.2a, with 84 belonging to a cluster within this genetic subclade designated as 3C.2a1. One virus belonging to the genetic subclade 3C.3a was detected. The Northern Hemisphere 2017/18 influenza A(H3N2) vaccine strain A/HongKong/4801/2014 belongs in genetic subclade 3C.2a.

Of 143 A(H1N1)pdm09 influenza viruses characterised, those that have been genetically characterised all belong in the genetic subgroup 6B.1, which was the predominant genetic subgroup in the 2016/17 season and to date during the current season. Viruses antigenically analysed are similar to the A/Michigan/45/2015 Northern Hemisphere 2017/18 (H1N1)pdm09 vaccine strain.

Table 3: Viruses characterised by PHE Reference Laboratory, 2017/18

Virus	No. viruses characterised							
VIIUS	Genetic and antigenic	Genetic only	Antigenic only	Total				
A(H1N1)pdm09	31	41	71	143				
A(H3N2)	1	192	0	193				
B/Yamagata-lineage	63	156	88	307				
B/Victoria-lineage	5	0	0	5				

Antiviral susceptibility

Influenza positive samples are screened for mutations in the virus neuraminidase gene known to confer oseltamivir and/or zanamivir resistance. Additionally, testing of influenza A (H1N1)pdm09, A(H3N2), and influenza B virus isolates for neuraminidase inhibitor susceptibility (oseltamivir and zanamivir) is performed at PHE-RVU using a functional assay. The data summarized below combine the results of both testing methods. The samples tested are routinely obtained for surveillance purposes, but diagnostic testing of patients suspected to be infected with neuraminidase inhibitor-resistant virus is also performed.

During the current 2017/18 season since week 40 2017, 158 influenza A(H3N2) have been tested for oseltamivir susceptibility; 154 are susceptible but four are resistant. Of 147 A(H3N2) viruses with zanamivir susceptibility testing data, 145 are susceptible and two are resistant. One hundred and sixty-nine influenza A(H1N1)pdm09 virus have been tested for oseltamivir susceptibility and all but three were fully susceptible. Eighty-three of the 169 influenza A(H1N1)pdm09 virus were also tested for zanamivir susceptibility and were all fully susceptible. Two hundred and eighty-three influenza B viruses have been tested for oseltamivir and all but one were fully susceptible. Two hundred and seventy-three out of the 283 influenza B viruses have also been tested for zanamivir susceptibility and all but one was fully susceptible.

Antimicrobial susceptibility

-Table 4 shows in the 12 weeks up to 11 February 2018, the proportion of all lower respiratory tract isolates of *Streptococcus pneumoniae*, *Haemophilus influenza*, *Staphylococcus aureus*, MRSA and MSSA tested and susceptible to antibiotics. These organisms are the key causes of community acquired pneumonia (CAP) and the choice of antibiotics reflects the British Thoracic Society empirical guidelines for management of CAP in adults.

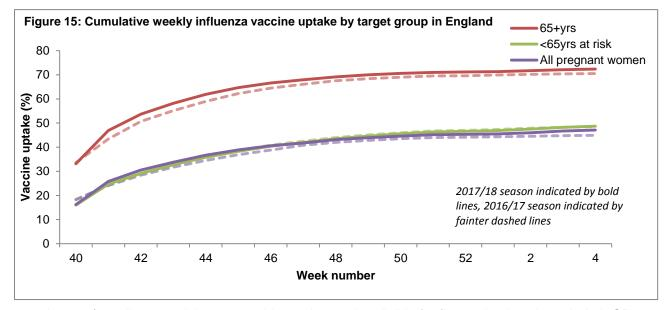
Table 4: Antimicrobial susceptibility surveillance in lower respiratory tract isolates, 12 weeks up to 11 February 2018, E&W

Organism	Antibiotic	Specimens tested (N)	Specimens susceptible (%)
	Penicillin	4634	88
S. pneumoniae	Macrolides	5106	83
	Tetracycline	5002	8
	Amoxicillin/ampicillin	19091	6
H. influenzae	Co-amoxiclav	20435	8
	Macrolides	8412	
	Tetracycline	20491	9
S. aureus	Methicillin	7581	9
	Macrolides	8229	6
MRSA	Clindamycin	464	4
	Tetracycline	624	8
MSSA	Clindamycin	4389	7
WISSA	Tetracycline	6344	9

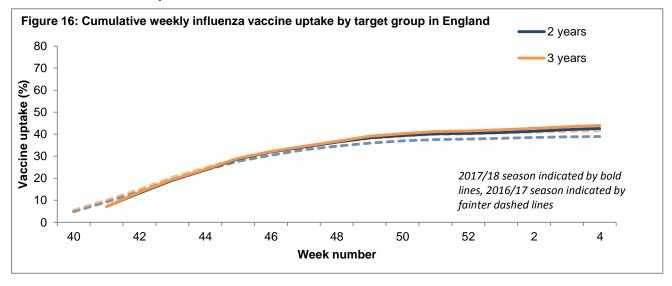
Vaccination | Back to top |

• Up to week 04 2018 in 96.9% of GP practices reporting weekly to Immform, the provisional proportion of people in England who had received the 2017/18 influenza vaccine in targeted groups was as follows (Figure 15):

- o 48.7% in under 65 years in a clinical risk group
- o 47.1% in pregnant women
- o 72.4% in 65+ year olds



- In 2017/18, all two- and three-year-olds continue to be eligible for flu vaccination, through their GPs. Up to week 04 2018 in 96.8% of GP practices reporting weekly to Immform, the provisional proportion of children in England who had received the 2017/18 influenza vaccine in targeted groups was as follows (Figure 16):
 - 42.6% in 2 year olds
 - 44.0% in 3 year olds



Provisional data from the third monthly collection of influenza vaccine uptake by frontline healthcare
workers show 63.9% were vaccinated by 31 December 2017 from 99.6% of all organisations,
compared to 61.8% vaccinated in the previous season by 31 December 2016. The report provides
uptake at national, NHS local team, "old" area teams and Trust-level.

- Provisional data from the third monthly collection of influenza vaccine uptake for children of school years Reception, 1,2, 3 and 4 age (from a sample of 96.7% of all Local Authorities in England) show the provisional proportion of children in England who received the 2017/18 influenza vaccine via school, pharmacy or GP practice by 31 December 2017 in targeted groups was as follows:
 - 61.8% in children school year Reception age (4-5 years)
 - o 60.0% in children school year 1 age (5-6 years)
 - 59.5% in children school year 2 age (6-7 years)
 - o 56.7% in children school year 3 age (7-8 years)
 - o 54.8% in children school year 4 age (8-9 years)
- Provisional data from the third monthly collection of influenza vaccine uptake in GP patients up to 31
 December 2017 show that in 98.0% of all GP practices in England responding to the main GP
 survey, the proportion of people in England who received the 2017/18 influenza vaccine was as
 follows:
 - 46.6% in under 65 year olds in a clinical risk group
 - o 45.3% in pregnant women
 - o 71.2% in 65+ year olds
- Provisional data from the third monthly collection of influenza vaccine uptake in GP patients up to 31
 December 2017 show that in 97.4% of all GP practices in England responding to the child GP
 survey, the proportion of people in England who received the 2017/18 influenza vaccine was as
 follows:
 - o 40.4% in 2 year olds
 - 41.5% in 3 year olds

International Situation

I Back to top

Influenza activity remained high in the temperate zone of the northern hemisphere while in the temperate zone of the southern hemisphere activity was at inter-seasonal levels. Worldwide, influenza A accounted still for the majority of influenza detections but influenza B (mostly from the Yamagata lineage) increased in recent weeks.

Europe updated on 09 February 2018 (Joint ECDC-WHO Europe Influenza weekly update)

In week 05/2018, overall influenza activity was widespread in the majority of reporting countries and while activity was increasing, intensity in most countries was reported as low to medium. Both influenza virus types A and B were co-circulating with a higher proportion of type B viruses. Different proportions of circulating influenza virus types and A subtypes were observed between countries. Proportions of specimens positive for influenza viruses were increasing in the eastern part of Europe.

In week 05/2018, influenza activity was at variable levels across the region. Of 46 Member States reporting on intensity, Albania, Finland and Luxembourg reported very high intensity, while Ireland, Kosovo, Sweden, Switzerland and the UK (Wales) reported high intensity; 26 Member States and the UK (England) reported medium intensity and 12 Member States and the UK (Scotland and Northern Ireland) low intensity.

For week 05/2018, 2,122 (57.2%) of 3 710 sentinel specimens tested positive for influenza viruses. Of these, 31.2% were type A and 68.8% were type B. Of 503 subtyped A viruses, 61.6% were influenza A(H1N1)pdm09 and 38.4% A(H3N2). Of 650 type B viruses ascribed to a lineage, 96.5% were B/Yamagata and 3.5% B/Victoria.

In week 05, the overall numbers of reported laboratory confirmed ICU cases decreased, 238 laboratory-confirmed influenza-infected cases were reported, with the majority reported by the United Kingdom (70%). A total of 235 cases was reported from other wards, with the majority of cases reported by Ireland (49%) and Spain (38%) in week 05.

Since week 40/2017, type A influenza virus was detected in 55% and type B in 45% of the cases in ICUs. Of 821 subtyped influenza A viruses, 57% were A(H1N1)pdm09 and 43% A(H3N2). Of 2 265 cases with known age, 48% were 15 to 64 years old and 45% 65 years and older. In the age group 15–64, type A influenza virus accounted for 48% of all infections with 73% of the 467 subtyped A viruses being A(H1N1)pdm09. For patients aged 65 years and older, type A influenza virus was detected in 51% of the 1 026 cases with 22% of the subtyped A viruses being A(H1N1)pdm09.

For week 05/2017, data from 21 countries or regions reporting to the <u>EuroMOMO</u> project were received and included in the pooled analyses of all-cause excess mortality. European mortality among the elderly has increased significantly over the past weeks, except in central and eastern Europe. This observation should be interpreted with caution as this may be due to imprecise adjustments due to delays in data registration.

An <u>early risk assessment</u> based on data from EU/EEA countries was published by ECDC on 20 December 2017. First detections indicated circulation of A(H3N2) and B/Yamagata viruses in the highest proportions. As the A(H3N2) subtype dominated last season, a high proportion of the population should be protected.

United States of America updated on 09 February 2018 (Centre for Disease Control report)

During week 05, influenza activity increased in the United States.

The most frequently identified influenza virus subtype reported by public health laboratories during week 04 was influenza A(H3). The percentage of respiratory specimens testing positive for influenza in clinical laboratories remained elevated.

A cumulative rate of 59.9 laboratory-confirmed influenza-associated hospitalizations per 100,000 population was reported.

The proportion of outpatient visits for influenza-like illness (ILI) was 7.7%, which is above the national baseline of 2.2%.

• Canada updated on 09 February 2018 (Public Health Agency report)

Overall, influenza activity in Canada remains at peak levels but there are signs that activity is starting to slow down in parts of the country.

In week 05, the total number of detections of influenza B were similar to the total number of detections of influenza A.

In week 05, 4.0% of visits to healthcare professionals were due to influenza-like illness; an increase compared to the previous week, and above the 5-year average.

In week 05, 84 influenza-associated hospitalizations were reported by participating provinces and territories.

To date this season, 3,108 influenza-associated hospitalizations have been reported, 78% of which were associated with influenza A, and 2,139 cases (69%) were in adults 65 years of age or older. To date, 285 ICU admissions and 130 deaths have been reported.

A <u>Canadian study</u> reported a mid-season estimate of influenza vaccine effectiveness of 42% overall. The study confirmed an anticipated low vaccine effectiveness of 17% against the A(H3N2) strain and moderate vaccine effectiveness against influenza B of 55%, which is circulating at high levels in Canada this season.

• Global influenza update updated on 05 February 2018 (WHO website)

Influenza activity remained high in the temperate zone of the northern hemisphere while in the temperate zone of the southern hemisphere activity was at inter-seasonal levels. Worldwide, influenza A accounted still for the majority of influenza detections but influenza B (mostly from the Yamagata lineage) increased in recent weeks. The majority of countries which are in the influenza season, reported influenza like illness reaching moderate levels in comparison with previous years, with few reaching levels exceeding those of previous years. Similarly, some countries have also reported levels of hospitalization and ICU admissions reaching or exceeding peak levels of previous influenza seasons. WHO recommends countries with current influenza activity or entering their season to adopt necessary measures for ensuring appropriate case management, compliance with infection control measures and seasonal influenza vaccination for high risk groups.

In North America, overall influenza activity remained high, with detections of predominantly influenza A(H3N2) viruses.

In Europe, influenza activity remained high in Northern and Southwestern Europe, and peaked in few countries but started to increase in Eastern Europe. Influenza B remained the virus most frequently detected and the subtype of the influenza A viruses detected varied depending on the country and the surveillance system.

In Western Asia, increasing influenza activity was reported in some countries, with influenza A(H1N1)pdm09 and B viruses present in the region.

In Central Asia, influenza activity increased slightly, although it remained low across the region. In East Asia, high levels of illness indicators and influenza activity were reported in most of the countries. Influenza A(H1N1)pdm09 and influenza B-Yamagata lineage viruses were predominantly detected.

In South East Asia, low levels of influenza activity were reported. In Southern Asia, influenza activity continued to be high in Iran and Pakistan, with detection of all seasonal influenza subtypes.

In Northern Africa, influenza detections remained high in Algeria, Egypt and Morocco, while decreased in Tunisia. Influenza A(H1N1)pdm09 virus and influenza B were predominantly detected in the region.

In Western Africa, little to no influenza activity was reported across the region. In Middle Africa, there were no updates available for this reporting period. In Eastern Africa, increased influenza activity was reported in Madagascar.

In the Caribbean and Central American countries, respiratory illness indicators and influenza activity remained low in general.

In the tropical countries of South America, influenza activity and respiratory illness indicators were generally low, with exception of Ecuador.

In the temperate zone of the Southern Hemisphere, influenza activity remained overall at inter-seasonal levels.

The WHO GISRS laboratories tested more than 277,231 specimens between 08 January 2018 to 21 January 2018. 88,612 were positive for influenza viruses, of which 53,213 (60.1%) were typed as influenza A and 35,399 (39.9%) as influenza B. Of the sub-typed influenza A viruses, 9,745 (50.3%) were influenza A(H1N1)pdm09 and 9,642 (49.7%) were influenza A(H3N2). Of the characterized B viruses, 7,778 (90.8%) belonged to the B-Yamagata lineage and 786 (9.2%) to the B-Victoria lineage.

• Avian Influenza latest update on 04 February 2018 (WHO website)

Influenza A(H5) viruses

Between <u>08 December 2017 to 25 January 2018</u>, one new laboratory-confirmed human case of influenza A(H5N6) virus infection was reported to WHO from China.

A total of 19 laboratory-confirmed cases of human infection with influenza A(H5N6) virus, including six deaths, have been reported to WHO from China since 2014.

Influenza A(H5) subtype viruses have the potential to cause disease in humans and thus far, no human cases, other than those with influenza A(H5N1) and A(H5N6) viruses, have been reported to WHO. According to reports received by the World Organisation for Animal Health (OIE), various influenza A(H5) subtypes continue to be detected in birds in Africa, Europe and Asia.

Influenza A(H7N9)

Between <u>08 December 2017 to 25 January 2018</u>, one new laboratory-confirmed human cases of influenza A(H7N9) virus infection was reported to WHO from China.

Since 2013, a total of 1,566 laboratory-confirmed cases of human infection with avian influenza A(H7N9) viruses, including at least 613 deaths, have been reported to WHO.

Influenza A(H1N1) variant viruses

On <u>16 January 2018</u>, Switzerland informed WHO of a case of human infection with a swine influenza A(H1N1)v virus.

Influenza A(H3N2) variant viruses

Between <u>08 December 2017 to 25 January 2018</u>, one human infection with an influenza A(H3N2)v virus was reported in the U.S. in the state of Iowa.

Since reporting of novel influenza A viruses became nationally notifiable in 2005, 434 human infections with influenza A(H3N2)v viruses have been reported to the U.S. CDC and 62 of these occurred in 2017.

• Middle East respiratory syndrome coronavirus (MERS-CoV) latest update on 14 February 2018

Up to 14 February 2018, a total of four cases of Middle East respiratory syndrome coronavirus, MERS-CoV, (two imported and two linked cases) have been confirmed in the UK. On-going surveillance has identified 1,139 suspect cases in the UK that have been investigated for MERS-CoV and tested negative.

Between <u>9 December 2017 and 17 January 2018</u>, the National IHR Focal Point of The Kingdom of Saudi Arabia reported 20 additional cases of Middle East Respiratory Syndrome (MERS), including nine deaths. In addition, one death from a previously reported case was reported to WHO.

On <u>2 January 2018</u>, the National IHR Focal Point of Malaysia reported one case of Middle East Respiratory Syndrome Coronavirus (MERS-CoV).

Globally, since September 2012, WHO has been notified of 2,143 laboratory-confirmed cases of infection with MERS-CoV, including at least 750 related deaths. Further information on management and guidance of possible cases is available <u>online</u>. The latest ECDC MERS-CoV risk assessment can be found <u>here</u>, where it is highlighted that risk of widespread transmission of MERS-CoV remains low.

Acknowledgements | Back to top |

This report was prepared by the Influenza section, Respiratory Diseases Department, Centre for Infectious Disease Surveillance and Control, Public Health England. We are grateful to all who provided data for this report including the RCGP Research and Surveillance Centre, the PHE Real-time Syndromic Surveillance team, the PHE Respiratory Virus Unit, the PHE Modelling and Statistics unit, the PHE Dept. of Healthcare Associated Infection & Antimicrobial Resistance, PHE regional microbiology laboratories, Office for National Statistics, the Department of Health, Health Protection Scotland, National Public Health Service (Wales), the Public Health Agency Northern Ireland, the Northern Ireland Statistics and Research Agency, QSurveillance® and EMIS practices contributing to the QSurveillance® database.

Related links | Back to top |

Sources of flu data

- Clinical surveillance through primary care in the UK
- Outbreak reporting
- FluSurvey
- MOSA
- Real time syndromic surveillance
- MEM threshold <u>methodology paper</u> and <u>UK</u> <u>pilot paper</u>

Disease severity and mortality data

- <u>USISS</u> system
- <u>EuroMOMO</u> mortality project

Vaccination

- Seasonal influenza vaccine programme (<u>Department of Health Book</u>)
- Childhood flu programme information for healthcare practitioners (<u>Public Health England</u>)
- 2017/18 Northern Hemisphere seasonal influenza vaccine recommendations (WHO)