

# **PHE Weekly National Influenza Report**

Summary of UK surveillance of influenza and other seasonal respiratory illnesses

# 16 April 2015 - Week 16 report (up to week 15 data)

This report is published weekly on the PHE website. For further information on the surveillance schemes mentioned in this report, please see the PHE website and the related links at the end of this document.

| <u>Summary</u>| <u>Community surveillance | GP consultation rates | Hospitalisations | All-cause mortality | Microbiological surveillance | Vaccination | International | Acknowledgements | Related links |</u>

## **Summary**

In week 15 2015 (ending 12 April), influenza continues to circulate, with influenza B predominating and indicators of influenza activity at low levels. The Department of Health <u>alert</u> issued on the prescription of antiviral medicines by GPs is still active.

#### Community influenza surveillance

- o In week 15 respiratory syndromic indicators either decreased or remained stable compared to the previous week.
- Seven new acute respiratory outbreaks have been reported in the past seven days five in care homes (one flu B, one flu A(untyped) and three not tested/results not available yet) and two in hospitals (one flu B and one not tested).
- Overall weekly influenza GP consultation rates across the UK
  - The weekly ILI consultation rate through both the GP In Hours Syndromic Surveillance system and RCGP system remained stable in week 15.
  - In week 15, overall weekly influenza-like illness (ILI) GP consultations decreased in Wales and Northern Ireland and remained stable in Scotland.

#### Influenza-confirmed hospitalisations

- 29 new admissions to ICU/HDU with confirmed influenza (24 influenza B, two influenza A(H1N1)pdm09, two influenza A unknown subtype and one influenza A(H3N2)) were reported through the USISS mandatory ICU/HDU surveillance scheme across the UK (127 Trusts in England) in week 15, a rate of 0.07 compared to 0.07 per 100,000 the previous week.
- o 31 new hospitalised confirmed influenza cases (27 influenza B, two influenza A(H1N1)pdm09 and two influenza A(H3N2)) were reported through the USISS sentinel hospital network across England (20 Trusts), a rate of 0.43 compared to 0.27 per 100,000 the previous week.

## • All-cause mortality data

In week 15 2015, no statistically significant excess all-cause mortality by week of death was seen through the EuroMOMO algorithm in England overall and by age group and across the devolved administrations. Since week 40 2014, significant excess mortality has been observed in England in weeks 50-7 predominantly in 65+ year olds, peaking in week 2 2015. This period of significant excess coincided with circulating influenza and cold snaps.

## • Microbiological surveillance

- Neither of the two samples tested were positive for influenza through the English GP sentinel schemes.
- 65 influenza positive detections were recorded through the DataMart scheme (51 B, eight A(H3), one influenza A(H1N1)pdm09 and five A(untyped), positivity of 8.1% compared to 9.9% the previous week) with the highest positivity seen in 45-64 year olds (11.7%).
- Characterisation of influenza B viruses by the PHE Respiratory Virus Unit indicates that a proportion of the viruses circulating this season are distinguishable from the Northern Hemisphere 2014/15 vaccine strain and are similar to the influenza B virus selected for the 2015/16 Northern Hemisphere influenza vaccine.

#### Vaccination

- Oup to the end of January 2015, the provisional proportion of people in England who had received the 2014/15 influenza vaccine in targeted groups was 50.3% in under 65 years in a clinical risk group, 44.1% in pregnant women, 72.8% in 65+ year olds, 38.5% in all 2 year olds, 41.3% in all 3 year olds and 32.9% in all 4 year olds.
- Provisional data from the fifth monthly collection of influenza vaccine uptake by frontline healthcare workers show
   54.9% were vaccinated by 28 February 2015 from 100.0% of Trusts.
- End-of season reports for vaccine uptake in targeted groups and frontline healthcare workers are due to be published on 21 May.
- o The Annual Flu Letter and Flu Plan for 2015/16 have now been published.

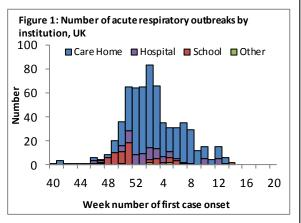
## International situation

Oliobally, influenza activity decreased further but remained above the seasonal threshold in the northern hemisphere. While influenza A(H3N2) viruses predominated this season, the proportions of influenza B and influenza A(H1N1)pdm09 detections increased in the last few weeks. Influenza activity remains at inter-seasonal levels in the southern hemisphere. In week 15 respiratory syndromic indicators either decreased or remained stable compared to the previous week and seven new acute respiratory outbreaks were reported in the last seven days.

- PHE Real-time Syndromic Surveillance
- -In week 15 respiratory syndromic indicators either decreased or remained stable compared to the previous week.
- -For further information, please see the syndromic surveillance webpage.

#### Acute respiratory disease outbreaks

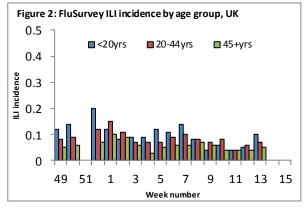
-Seven new acute respiratory outbreaks have been reported in the past seven days: five in care homes (one flu B, one flu A(untyped) and three not tested/results not available yet) and two in hospitals (one flu B and one not tested). So far in the 2014/15 flu season, 671 outbreaks (502 in care homes, 83 in hospitals, 76 in schools and 10 in other settings) have been reported in the UK including 131 with flu A(H3) infection, 167 flu A (untyped), 26 flu B, four flu A(untyped)/flu B, two flu A (H1N1)pdm09, eight rhinovirus, six RSV, five parainfluenza, four hMPV, one enterovirus, 19 other mixed infections with different respiratory viruses and 298 not tested (or test results not yet available or tested negative).



-Outbreaks should be recorded on HPZone and reported to the local Health Protection Teams and Respscidsc@phe.gov.uk.

#### FluSurvey

- -Internet-based surveillance of influenza in the general population is undertaken through the FluSurvey project (<a href="http://flusurvey.org.uk">http://flusurvey.org.uk</a>) run by the London School of Hygiene and Tropical Medicine.
- -In week 13 (the last week of reporting), the incidence of ILI reports by age group was highest in under 20 year olds (Figure 2, NB. No data is currently available for week 51).

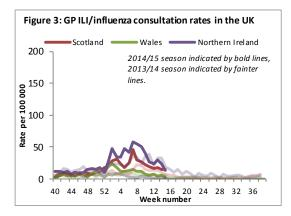


#### Weekly consultation rates in national sentinel schemes

Back to top |

In week 15 overall weekly influenza-like illness GP consultations decreased in Wales and Northern Ireland and remained stable in Scotland. Due to a bank holiday in week 15, GP surgeries were only open for four days – data should therefore be interpreted with caution.

• Influenza/Influenza-Like-Illness (ILI)



## Northern Ireland

- -The Northern Ireland influenza consultation rate decreased from 23.4 to 13.7 per 100,000 in week 15 (Figure 3).
- -The highest rates were seen in 45-64 year olds (23.6 per 100,000), 75+ year olds (15.7 per 100,000) and 65-74 year olds (13.0 per 100,000).

## Wales

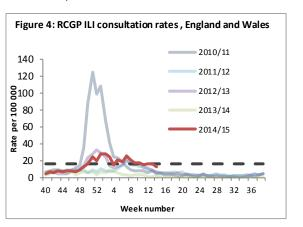
- -The Welsh influenza rate decreased slightly from 5.8 to 3.0 per 100,000 in week 15 (Figure 3).
- -The highest rates were seen in 15-44 year olds (4.9 per 100,000), 75+ year olds (3.2 per 100,000) and 65-74 year olds (2.7 per 100,000).

## Scotland

- -The Scottish ILI rate remained stable at 14.8 per 100,000 in week 15 (Figure 3).
- -The highest rates were seen in 45-64 year olds (23.0 per 100,000), 15-44 year olds (15.4 per 100,000) and 75+ year olds (11.7 per 100,000).

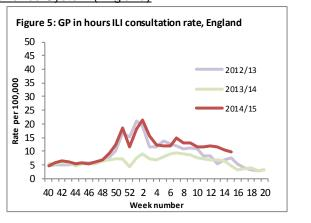
## RCGP (England and Wales)

- -The weekly ILI consultation rate through the RCGP surveillance system remained stable at 13.7 per 100,000 in week 15 (Figure 4\*). By age group, the highest rate was seen in 45-64 year olds (20.1 per 100,000).
- \*The Moving Epidemic Method has been adopted by the European Centre for Disease Prevention and Control to calculate thresholds for GP ILI consultations for the start of influenza activity in a standardised approach across Europe. The threshold to indicate a likelihood of influenza community circulation for as calculated through the Moving Epidemic Method is 16 per 100,000.



#### GP In Hours Syndromic Surveillance System (England)

- -The weekly ILI consultation rate through the GP In Hours Syndromic Surveillance system remained stable compared to the previous week (9.6 in week 15 compared to 10.5 per 100,000 in week 14, Figure 5).
- -For further information, please see the syndromic surveillance webpage.



## Influenza confirmed hospitalisations

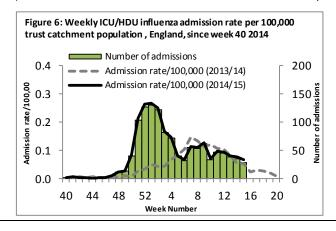
Back to top |

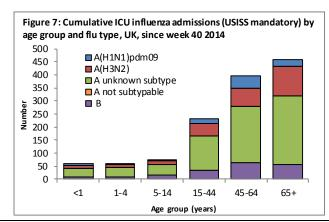
In week 15, 29 new admissions to ICU/HDU with confirmed influenza (24 influenza B, two influenza A(H1N1)pdm09, two influenza A unknown subtype and one influenza A(H3N2)) were reported through the national USISS mandatory ICU scheme across the UK (127 Trusts in England). 31 new hospitalised confirmed influenza cases (27 influenza B, two influenza A(H1N1)pdm09 and two influenza A(H3N2)) were reported through the USISS sentinel hospital network across England (20 Trusts).

A national mandatory collection (USISS mandatory ICU scheme) is operating in cooperation with the Department of Health to report the number of confirmed influenza cases admitted to Intensive Care Units (ICU) and High Dependency Units (HDU) and number of confirmed influenza deaths in ICU/HDU across the UK. A confirmed case is defined as an individual with a laboratory confirmed influenza infection admitted to ICU/HDU. In addition a sentinel network (USISS sentinel hospital network) of acute NHS trusts has been established in England to report weekly laboratory confirmed hospital admissions. Further information on these systems is available through the website. Please note data in previously reported weeks are updated and so may vary by week of reporting.

Number of new admissions and fatal confirmed influenza cases in ICU/HDU (USISS mandatory ICU scheme), UK (week 15)

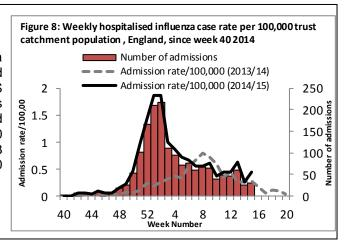
-In week 15, 29 new admissions to ICU/HDU with confirmed influenza (24 influenza B, two influenza A(H1N1)pdm09, two influenza A unknown subtype and one influenza A(H3N2)) were reported across the UK (127/156 Trusts in England) through the USISS mandatory ICU scheme (Figures 6 and 7), a rate of 0.07 per 100,000 compared to 0.07 per 100,000 the previous week. One new confirmed influenza death was reported in week 15 2015. A total of 1,320 admissions (727 A unknown subtype, 256 A(H3N2), 120 A(H1N1)pdm09 and 217 B) and 133 confirmed influenza deaths have been reported since week 40 2014.





 USISS sentinel weekly hospitalised confirmed influenza cases, England (week 15)

-In week 15, 31 new hospitalised confirmed influenza cases (27 influenza B, two influenza A(H1N1)pdm09 and two influenza A(H3N2)) were reported through the USISS sentinel hospital network from 20 NHS Trusts across England (Figure 8), a rate of 0.43 per 100,000 compared to 0.27 per 100,000 the previous week. A total of 1,630 hospitalised confirmed influenza admissions (873 A(H3N2), 409 A unknown subtype, 288 B and 60 (H1N1pdm09)) have been reported since week 40.



## All-cause mortality data

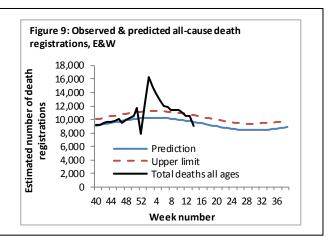
Back to top

In week 15 2015, no statistically significant excess all-cause mortality by week of death was seen through the EuroMOMO algorithm in England overall and by age group and across the devolved administrations. Since week 40 2014, significant excess mortality has been observed in England in weeks 50-7 predominantly in 65+ year olds, peaking in week 2 2015. This period of significant excess coincided with circulating influenza and cold snaps.

Seasonal mortality is seen each year in the UK, with a higher number of deaths in winter months compared to the summer. Additionally, peaks of mortality above this expected higher level typically occur in winter, most commonly the result of factors such as cold snaps and increased circulation of respiratory viruses, in particular influenza. Weekly mortality surveillance presented here aims to detect and report acute significant weekly excess mortality above normal seasonal levels in a timely fashion. Excess mortality is defined as a significant number of deaths reported over that expected for a given point in the year, allowing for weekly variation in the number of deaths. The aim is not to assess general mortality trends or precisely estimate the excess attributable to different factors, although some end-of-winter estimates and more in-depth analyses (by age, geography etc.) are undertaken.

Excess overall all-cause mortality, England and Wales

-In week 14 2015, an estimated 9,062 all-cause deaths were registered in England and Wales (source: Office for National Statistics). This is less than the 10,493 estimated death registrations in week 13, and remains below the 95% upper limit of expected death registrations for the time of year as calculated by PHE (Figure 9). Weeks 52, 1 and 14 correspond to a week when there were bank holidays and fewer days when deaths were registered. Therefore the decrease in deaths seen is likely to be artificial and result in subsequent increases in following weeks.



Excess all-cause mortality by age group, England, Wales, Scotland and Northern Ireland

-Since week 40 2014 up to week 15 2015 in England, excess mortality by date of death above the upper 2 z-score threshold was seen in England after correcting ONS disaggregate data for reporting delay with the standardised EuroMOMO algorithm in 65+ year olds in weeks 50-7 2015, 15-64 year olds in weeks 51-2, and week 2 in under five year olds (Figure 10, Table 1). This period of statistically significant excess coincided with circulating influenza and cold snaps. This data is provisional due to the time delay in registration; numbers may vary from week to week.

-In the devolved administrations, up to week 15 2015, excess mortality above the threshold was seen in weeks 51-9 and 14 in Scotland, weeks 42 and 1-3 in Wales and weeks 3-4 and 8-9 in Northern Ireland (Table 2).

Table 2: Excess mortality by UK country\*

Country	Excess detected in week 15 2015?	Weeks with excess in 2014/15
England	×	50-5,7
Wales	×	42, 1-3
Scotland	×	51-9, 14
Northern Ireland	×	3-4, 8-9

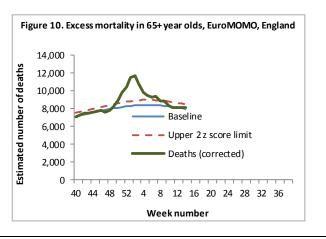
<sup>\*</sup> Excess mortality is calculated as the observed minus the

NB. Separate total and age-specific models are run for England

Table 1: Excess mortality by age group, England\*

Age group (years)	Excess detected in week 15 2015?	Weeks with excess in 2014/15
<5	×	2
<i>5-14</i>	×	NA
15-64	×	51-2
65+	×	50-7

\* Excess mortality is calculated as the observed minus the expected



## Microbiological surveillance

Back to top

In week 15 2015, niether of the two samples tested were positive for influenza through the English GP sentinel schemes. 65 influenza positive detections were recorded through the DataMart scheme (51 B, eight A(H3), one influenza A(H1N1)pdm09 and five A(untyped)).

Sentinel swabbing schemes in England (RCGP) and the Devolved Administrations

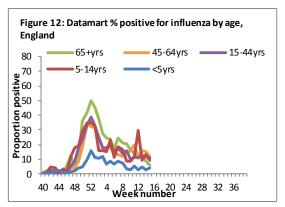
-In week 15, no samples were positive for influenza in England, four in Scotland (one B and one A(not subtyped)), and none in Northern Ireland and Wales (Table 3).

Week England Scotland Northern Ireland Wales	
11 16/40 (40.0%) 7/43 (16.3%) 5/6 (-) 0/3 (-)	
12 29/67 (43.3%) 5/43 (11.6%) 5/10 (50.0%) 0/2 (-)	
13 10/29 (34.5%) 15/38 (39.5%) 2/8 (-) 0/0 (-)	
14 12/39 (30.8%) 3/32 (9.4%) 1/9 (-) 0/0 (-)	
15 0/2 (-) 4/17 (23.5%) 0/1 (0%) 0/0 (-)	

NB. Proportion positive omitted when fewer than 10 specimens tested

#### Respiratory DataMart System (England)

In week 15 2015, out of the 801 respiratory specimens reported through the Respiratory DataMart System, 65 samples (8.1%) were positive for influenza (51 B, eight A(H3), one influenza A(H1N1)pdm09 and five A(untyped), Figure 11\*), with the highest positivity in 45-64 year olds (11.7%, Figure 12)). The overall positivity for RSV remained at low levels (0.8%) in week 15. Positivity for rhinovirus remained stable at 9.5%; adenovirus decreased to 4.9%; parainfluenza increased to 12.0%; human metapneumovirus (hMPV) increased to 4.7% in week 15 (Figure 13).



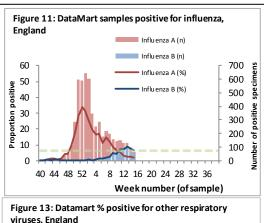


Figure 13: Datamart % positive for other respiratory viruses, England

Rhinovirus

Adenovirus

Adenovirus

NHMPV

Adenovirus

Adenovirus

Adenovirus

Adenovirus

Adenovirus

Adenovirus

Adenovirus

Week number

\*The Moving Epidemic Method has been adopted by the European Centre for Disease Prevention and Control to calculate thresholds for GP ILI consultations for the start of influenza activity in a standardised approach across Europe. The threshold to indicate a likelihood of influenza community circulation for Datamart % positive as calculated through the Moving Epidemic Method is 6%.

#### Virus characterisation

Influenza B: Since week 40 2014, the PHE Respiratory Virus Unit (RVU) has isolated and antigenically characterised 57 influenza B viruses as belonging to the B/Yamagata/16/88 lineage. Of these, 52 (91%) showed reduced reactivity in antigenic tests with antiserum to the 2014/15 Northern hemisphere B/Yamagata-lineage trivalent and quadrivalent vaccine virus, B/Massachusetts/2/2012. These 52 isolates are antigenically similar to B/Phuket/3073/2013, the influenza B/Yamagata lineage virus selected for 2015/16 Northern Hemisphere influenza vaccines. B/Phuket/3073/2013 is related to, but antigenically and genetically distinguishable, from the B/Massachusetts/2/2012 vaccine virus. One influenza B virus has been isolated and antigenically characterised as belonging to the B/Victoria/2/87 lineage, similar to the influenza B/Victoria-lineage component of the 2014/15 Northern Hemisphere quadrivalent vaccine.

Influenza A(H3N2): 240 A(H3N2) influenza viruses have been isolated and antigenically characterised. The majority were similar to the A/Texas/50/2012 H3N2 Northern Hemisphere 2014/15 vaccine strain. however 55 (23%) showed reduced reactivity in antigenic tests with A/Texas/50/2012 antiserum. These 55 isolates are antigenically similar to A/Switzerland/9715293/2013, the H3N2 virus selected for the 2015/16 Hemisphere Northern influenza A/Switzerland/9715293/2013 is related to, but antigenically and genetically distinguishable, from the A/Texas/50/2012 vaccine virus. A portion of recent influenza A(H3N2) viruses do not grow sufficiently for antigenic characterization. For many of these viruses, RVU performs genetic characterisation. Of 76 A(H3N2) viruses characterised genetically by RVU to date, some of which were not able to be antigenically characterised, the majority (80%) fall into a genetic subgroup which has been shown to be antigenically distinguishable from the current A(H3N2) vaccine virus.

**Influenza A(H1N1)pdm09:** 47 influenza A(H1N1)pdm09 viruses have been isolated and antigenically characterised as similar to the A/California/7/2009 Northern Hemisphere 2014/15 vaccine strain.

Antiviral susceptibility Since week 40 2014, 206 influenza (89 A(H3N2), viruses A(H1N1)pdm09 and 28 B) have been tested for oseltamivir susceptibility in the UK and all but four H3N2 are sensitive. Of the four oseltamivir resistant cases, three have an E119V amino acid substitution in the neuraminidase taken from neuraminidase inhibitor treatment patients. These three viruses remain susceptible to zanamivir. The 86 flu A(H3N2), 24 A(H1N1)pdm09 and 28 B were also tested against zanamivir and all but one H3N2 are sensitive. This zanamivir resistant virus has an R292K amino acid substitution in the neuraminidase which is known to cause resistance to oseltamivir and also reduce susceptibility zanamivir. This sample was taken from a child who had received oseltamivir treatment.

## Antimicrobial susceptibility

-Table 4 shows in the 12 weeks up to 5 April 2015, the proportion of all lower respiratory tract isolates of *Streptococcus pneumoniae*, *Haemophilus influenza*, *Staphylococcus aureus*, MRSA and MSSA tested and susceptible to antibiotics. These organisms are the key causes of community acquired pneumonia (CAP) and the choice of antibiotics reflects the British Thoracic Society empirical guidelines for management of CAP in adults.

Table 4: Antimicrobial susceptibility surveillance in lower respiratory tract isolates, 12 weeks up to 5 April 2015, E&W

Organism	Antibiotic	Specimens tested (N)	Specimens susceptible (%)
S. pneumoniae	Penicillin	3,194	93
	Macrolides	3,500	83
	Tetracycline	3,350	85
H. influenzae	Amoxicillin/ampicillin	14,180	74
	Co-amoxiclav	13,408	95
	Macrolides	5,479	20
	Tetracycline	14,286	99
S. aureus	Methicillin	4,546	86
	Macrolides	4,466	72
MRSA	Clindamycin	536	45
	Tetracycline	593	89
MSSA	Clindamycin	2,197	78
	Tetracycline	3,470	92

Vaccination | Back to top |

- Provisional data from the fourth monthly collection of influenza vaccine uptake up to 31 January 2015 by targeted groups has been published. The <u>report</u> provides uptake at national, area team and CCG level. Up to the end of January 2015, the provisional proportion of people in England who had received the 2014/15 influenza vaccine in targeted groups was as follows:
  - 50.3% in under 65 years in a clinical risk group
  - o 44.1% in pregnant women
  - o 72.8% in 65+ year olds
  - o 38.5% in all 2 year olds
  - o 41.3% in all 3 year olds
  - o 32.9% in all 4 year olds
- Provisional data from the fifth monthly collection of influenza vaccine uptake by frontline healthcare
  workers show 54.9% were vaccinated by 28 February 2015 from 100.0% of Trusts, compared to
  54.8% vaccinated the previous season by 31 January 2014. The report provides uptake at national,
  geographical area, area team (on behalf of primary care and independent sector healthcare
  providers) and individual Trust level.
- A mid-season influenza vaccine effectiveness estimate for the 2014/15 season in the United Kingdom has been <u>published</u>, with an adjusted value of 3.4% (upper 95% confidence interval of 35.5%) against primary care consultations with laboratory-confirmed influenza. The low value reflects mismatch between circulating A(H3N2) viruses and the 2014/15 northern hemisphere A(H3N2) vaccine strain. Annual flu vaccination remains the best protection we have against an unpredictable virus which can cause severe illness and deaths each year. Early use of antivirals for prophylaxis and treatment of vulnerable populations remains important.

International Situation | Back to top |

Globally, influenza activity decreased further but remained above the seasonal threshold in the northern hemisphere. While influenza A(H3N2) viruses predominated this season, the proportions of influenza B and influenza A(H1N1)pdm09 detections increased in the last few weeks. Influenza activity remains at inter-seasonal levels in the southern hemisphere.

• Europe updated on 10 April 2015 (Joint ECDC-WHO Influenza weekly update)

Influenza activity continued to decrease in most reporting countries, although the proportion of influenza-virus-positive specimens remained high (36%). Since week 51/2014 (15 weeks) the positivity rate has been over the threshold of 10% indicating seasonal influenza activity. Of the 41 countries that reported epidemiological data for week 14/2015, seven indicated medium intensity of influenza activity; no country reported high intensity. Five countries reported geographically widespread influenza activity, in contrast to nine in the previous week. Decreasing trends in respiratory-disease activity were reported by 29 countries. Azerbaijan and Uzbekistan reported increasing rates of influenza-like illness (ILI) or acute respiratory infections (ARI).

For week 14/2015, 36% of sentinel specimens tested positive for influenza virus, with detections in 28 of the 37 countries that reported virological data. For the sixth consecutive week, the total number of detections decreased. While influenza A viruses have dominated from the start of the season, influenza B viruses have

done so since week 11/2015, representing 77% of the reported sentinel detections in week 14/2015 (Fig.1, Table 1). Of the type A viruses subtyped, 54% were A(H3N2) and 46% A(H1N1)pdm09. Of B viruses ascribed to lineage, all were B/Yamagata. Type B viruses were dominant in 16 countries, mostly in central Europe, and type A viruses were dominant in Albania and Lithuania.

About two thirds of the A(H3N2) viruses characterized to date show evidence of antigenic differences from the virus included in the 2014–2015 northern hemisphere influenza vaccine. These differences may have contributed to the observed reduction in effectiveness of the A(H3N2) component of the vaccine and to the excess mortality reported among older age groups. The A(H1N1)pdm09 and B components of the vaccine are likely to be effective.

Since week 40/2014, eight countries (Finland, France, Ireland, Romania, Slovakia, Spain, Sweden and the United Kingdom) have reported a total of 5630 laboratory-confirmed hospitalised influenza cases. Of these, 3553 were admitted to ICUs, including 1535 (43%) by France and 1263 (36%) by the United Kingdom. Of the 5630 confirmed cases, 4620 (82%) were positive for influenza A virus and 1010 (18%) for influenza B virus. Of 2207 subtyped A viruses, 1629 (74%) were A(H3N2) and 578 (26%) A(H1N1)pdm09.

# • <u>United States of America</u> Updated on 10 April 2015 (Centre for Disease Control report)

During week 13 (March 29-April 4, 2015), influenza activity continued to decrease in the United States. The proportion of outpatient visits for influenza-like illness (ILI) was 1.8% which is below the national baseline of 2.0%. Five regions reported ILI at or above region-specific baseline levels. Puerto Rico experienced moderate ILI activity; seven states experienced low ILI activity; New York City and 43 states experienced minimal ILI activity; and the District of Columbia had insufficient data. The geographic spread of influenza in four states was reported as widespread; 17 states reported regional activity; the District of Columbia, Guam, and 22 states reported local activity; and Puerto Rico, the U.S. Virgin Islands, and seven states reported sporadic activity.

Of 10,684 specimens tested and reported by U.S. World Health Organization (WHO) and National Respiratory and Enteric Virus Surveillance System (NREVSS) collaborating laboratories during week 13, 1,138 (10.7%) were positive for influenza (94 influenza A subtype not performed, 66 influenza A(H3), 976 influenza B and two influenza A(H1N1)pdm09).

During week 13, 6.5% of all deaths reported through the 122 Cities Mortality Reporting System were due to P&I. This percentage was below the epidemic threshold of 7.1% for week 13.

CDC has characterized 1,562 influenza viruses [39 A(H1N1)pdm09, 1,102 A(H3N2), and 421 influenza B viruses] collected by U.S. laboratories since October 1, 2014. 243 (22.1%) of the 1,102 H3N2 viruses tested have been characterized as A/Texas/50/2012-like, the influenza A (H3N2) component of the 2014-2015 Northern Hemisphere influenza vaccine. 859 (77.9%) of the 1,102 viruses tested showed either reduced titers with antiserum produced against A/Texas/50/2012 or belonged to a genetic group that typically shows reduced titers to A/Texas/50/2012. 294 (69.8%) of the influenza B viruses tested belong to B/Yamagata/16/88 lineage and the remaining 127 (30.2%) influenza B viruses tested belong to B/Victoria/02/87 lineage. 283 (96.3%) of the 294 B/Yamagata-lineage viruses were characterized as B/Massachusetts/2/2012-like, which is included as an influenza B component of the 2014-2015 Northern Hemisphere trivalent and quadrivalent influenza vaccines. Eleven (3.7%) of the B/Yamagata-lineage viruses tested showed reduced titers to B/Massachusetts/2/2012. 122 (96.1%) of the 127 B/Victoria-lineage viruses were characterized as B/Brisbane/60/2008-like, the virus that is included as an influenza B component of the 2014-2015 Northern Hemisphere quadrivalent influenza vaccine. Five (3.9%) of the B/Victoria-lineage viruses tested showed reduced titers to B/Brisbane/60/2008. All 39 H1N1 viruses tested were characterized as A/California/7/2009-like, the influenza A (H1N1) component of the 2014-2015 Northern Hemisphere influenza vaccine.

Mid-season <u>estimates</u> of seasonal vaccine effectiveness in the United States suggest the 2014/15 vaccine has low effectiveness against circulating influenza A(H3N2) viruses.

#### Canada Updated on 10 April 2015 (Public Health Agency report)

The majority of influenza activity continues to occur in the Central and Atlantic provinces, however less activity was reported this week from these regions. The number of influenza A and B detections decreased this week. Influenza B is having a greater impact on adults less than 65 years of age, compared to influenza A(H3N2), which circulated earlier in the season. Evidence from the National Microbiology Laboratory (NML) indicates that this year's vaccine will continue to provide protection against the circulating A(H1N1) and B strains.

The national influenza-like-illness (ILI) consultation rate increased in week 13 to 31.2 consultations per 1,000, which is within expected levels.

In week 13, 120 laboratory-confirmed influenza-associated hospitalizations were reported from participating provinces and territories, which are less than the number reported the previous week. Of the 120 hospitalizations, 84 (70%) were due to influenza A and 82 (68%) were in patients ≥65 years of age. Since the start of the 2014-15 season, 6,679 hospitalizations have been reported; 6,108 (91.5%) with influenza A. Among cases for which the subtype of influenza A was reported, 99.5% were A(H3N2). The majority of cases (71%) were ≥65 years of age (Table 6). A total of 352 ICU admissions have been reported to date: 53% (n=188) were in adults ≥65 years of age and 33% (n=116) were in adults 20-64 years. A total of 493 deaths have been reported since the start of the season: four children <5 years of age, three children 5-19 years, 40 adults 20-64 years, and 446 adults ≥65 years of age. Adults 65 years of age or older represent 91% of all deaths reported this season. Detailed clinical information (e.g. underlying medical conditions) is not known for these cases.

Early estimates of seasonal vaccine effectiveness in Canada published in <u>January</u> and <u>February</u> suggest the 2014/15 vaccine has low effectiveness against circulating influenza A(H3N2) viruses.

## Global influenza update Updated on 6 April 2015 (WHO website)

Globally, influenza activity decreased further but remained above the seasonal threshold in the northern hemisphere. While influenza A(H3N2) viruses predominated this season, the proportions of influenza B and influenza A(H1N1)pdm09 detections increased in the last few weeks.

In North America, influenza activity continued to decrease but remained slightly above the threshold while the proportion influenza B detections increased.

In Europe, influenza activity continued to decline in most countries. Influenza A(H3N2)virus continued to predominate this season, but there was an increase in the proportion of influenza B detections in many countries.

In northern Africa and the Middle East, influenza activity decreased in most of the region. Influenza A(H1N1)pdm09 remained predominant in the region.

In western Asia, influenza activity decreased in most countries in the region. But influenza detections have increased in Turkey with influenza B and influenza A(H1N1)pdm09 co-circulating.

In the temperate countries of Asia, influenza activity continued to decrease in most of the region, but increased in the Republic of Korea. In north China, influenza B activity increased, while the peak of influenza activity occurred in the beginning of the year.

In tropical countries of the Americas, influenza activity was reported to decrease in most countries. (corrected on 9 April 2015 from earlier version of published report)

In tropical Asia, influenza activity remained high and influenza A(H1N1)pdm09 predominated in India and Bhutan. Influenza activity with influenza A(H3N2) and B continued to decrease from its peak in southern China and China Hong Kong Special Administrative Region.

In the southern hemisphere, influenza activity remained at inter-seasonal levels.

The <u>WHO vaccine recommendation</u> for the northern hemisphere 2015-2016 season was made on 26 February 2015: it recommended that vaccines for use in the season (northern hemisphere) contain the following: an A/California/7/2009 (H1N1)pdm09-like virus; an A/Switzerland/9715293/2013 (H3N2)-like virus; a B/Phuket/3073/2013-like virus and a B/Brisbane/60/2008-like virus.

## • Enterovirus D68 (EV-D68) Updated on 15 April 2015

From mid-August to 15 January 2015, CDC or state public health laboratories confirmed a total of <a href="https://doi.org/10.153">1.153</a>
<a href="https://doi.org/10.153">persons</a> in 49 states and the District of Columbia with respiratory illness caused by EV-D68. Almost all of the confirmed cases were among children, many whom had asthma or a history of wheezing. Additionally, there were likely millions of mild EV-D68 infections for which people did not seek medical treatment and/or get tested.

ECDC published a <u>rapid risk assessment</u>; based on information currently available to ECDC, the risk of increased severe cases of EV-D68 in EU/EEA countries is assessed as moderate, in light of reports of such cases and because the circulation of this strain in the population seems to be geographically widespread in the EU.

The UK has an enhanced enterovirus surveillance system established as part of poliovirus elimination. Samples from individuals who present with neurological symptoms (such as acute flaccid paralysis or meningitis) and in whom enterovirus is detected should be sent for sub-typing at the reference laboratory. From 2012 to 1 September 2014, a total of 12 EV-D68 cases had been diagnosed, mainly in children. Following the reports from North America, guidance was developed highlighting that EV-D68 should be considered as a possible cause of disease in children with severe acute respiratory infections and/or with unexplained neurological symptoms, when all other respiratory virus screens are negative and if a rhinovirus/enterovirus positive PCR is initially detected. Although no unexplained clusters of severe

respiratory or neurological disease have been reported, since September 2014, a total of 33 sporadic cases have been detected in children and adults. From the information available to date, the majority seem to have presented with respiratory symptoms, with two children presenting with neurological symptoms.

• Avian Influenza latest update on 31 March 2015 (WHO website)

#### Influenza A(H7N9)

On <u>9 March 2015</u>, the National Health and Family Planning Commission (NHFPC) of China notified WHO of 59 additional laboratory-confirmed cases of human infection with avian influenza A(H7N9) virus, including 17 fatal cases.

So far, the overall risk associated with the H7N9 virus has not changed. WHO does not advise special screening at points of entry with regard to this event, nor does it currently recommend any travel or trade restrictions.

For further updates please see the WHO website and for advice on clinical management please see information available online.

# Influenza A(H5N1)

From 2003 through 31 March 2015, 826 human cases of H5N1 avian influenza have been officially reported to WHO from 16 countries, of which 440 (53.3%) died. Since the last WHO Influenza update on 3 March 2015, 42 new laboratory-confirmed human cases of avian influenza A(H5N1) virus infection, including 11 fatal cases, were reported to WHO from Egypt (37), China (three) and Indonesia (two). The cases reported from these three countries appear to be sporadic cases and the virus is known to be circulating endemically in poultry in these countries. Whenever avian influenza viruses are circulating in poultry, sporadic infections and small clusters of human cases are possible in people exposed to infected poultry or contaminated environments, therefore the additional sporadic human cases would not be unexpected. Although an increased number of animal-to-human infections have been reported by Egypt over the past few months, these influenza A(H5) viruses do not currently appear to transmit easily among people. As such, the risk of community-level spread of these viruses remains to be low. Although the risk assessment remains unchanged, further studies are needed to understand the risk factors for human infections and the potential role of mild cases if they are occurring. Further analyses on virus isolates from the animal sector and human cases need to be undertaken to better understand if changes in the transmissibility of the virus from animals to humans may be playing a role in the current situation.

Middle East respiratory syndrome coronavirus (MERS-CoV) latest update on 9 April 2015

Up to 15 April 2015, a total of four cases of Middle East respiratory syndrome coronavirus, MERS-CoV, (two imported and two linked cases) have been confirmed in England. On-going surveillance has identified 224 suspect cases in the UK that have been investigated for MERS-CoV and tested negative.

A further 1,098 confirmed cases have been reported internationally, resulting in a current global total of 1,102 cases, with the most recent cases reported on 9 April 2015 from the <u>Kingdom of Saudi Arabia</u>. Further information on management and guidance of possible cases is available <u>online</u>.

Acknowledgements | Back to top |

This report was prepared by the Influenza section, Respiratory Diseases Department, Centre for Infectious Disease Surveillance and Control, Public Health England. We are grateful to all who provided data for this report including the RCGP Research and Surveillance Centre, the PHE Real-time Syndromic Surveillance team, the PHE Respiratory Virus Unit, the PHE Modelling and Statistics unit, the PHE Dept. of Healthcare Associated Infection & Antimicrobial Resistance, PHE regional microbiology laboratories, NHS Direct, Office for National Statistics, the Department of Health, Health Protection Scotland, National Public Health Service (Wales), the Public Health Agency Northern Ireland, the Northern Ireland Statistics and Research Agency, QSurveillance® and EMIS and EMIS practices contributing to the QSurveillance® database.

Related links | Back to top |

#### Weekly consultation rates in national sentinel schemes

- Sentinel schemes operating across the UK
- RCGP scheme
- Northern Ireland surveillance (<u>Public Health Agency</u>)
- Scotland surveillance (<u>Health Protection Scotland</u>)
- Wales surveillance (<u>Public Health Wales</u>)
- Real time syndromic surveillance
- MEM threshold methodology paper and UK pilot paper

# **Community surveillance**

- Outbreak reporting
- FluSurvey
- MOSA

# Disease severity and mortality data

- <u>USISS</u> system
- EuroMOMO mortality project

#### **Vaccination**

- Seasonal influenza vaccine programme (Department of Health Book)
- Childhood flu programme information for healthcare practitioners (Public Health England)
- 2014/15 Northern Hemisphere seasonal influenza vaccine recommendations (WHO)