# Wirk Health England

# PHE Weekly National Influenza Report

Summary of UK surveillance of influenza and other seasonal Public Health respiratory illnesses

# 21 May 2015 - Week 21 report (up to week 20 data)

This report is published weekly on the <u>PHE website</u>. For further information on the surveillance schemes mentioned in this report, please see the <u>PHE website</u> and the <u>related links</u> at the end of this document.

| <u>Summary</u>| <u>Community surveillance</u> |<u>GP consultation rates</u> | <u>Hospitalisations</u> | <u>All-cause mortality</u> | <u>Microbiological surveillance</u>| | <u>Vaccination</u> | <u>International</u> | <u>Acknowledgements</u> | <u>Related links</u> |

# Summary

In week 20 2015 (ending 17 May), influenza activity remained at baseline levels. The Department of Health <u>alert</u> issued on the prescription of antiviral medicines by GPs is no longer active. This is the last full weekly report for the 2014/15 season; fortnightly summary report will be published from 4 June, 2015.

# End of Season Reports

- The surveillance of influenza and other respiratory viruses in the United Kingdom for <u>2014/15</u> and seasonal influenza vaccine uptake amongst <u>healthcare workers</u> and <u>GP patient groups</u> in England reports have now been published.
- <u>Community influenza surveillance</u>
  - o In week 20 all respiratory syndromic indicators were within seasonally expected levels.
  - Five new acute respiratory outbreaks have been reported in the past seven days: All in care homes (four flu B and one influenza A(untyped).
- Overall weekly influenza GP consultation rates across the UK
  - The weekly ILI consultation rate through the RCGP system remained stable from week 19 to week 20.
- The weekly ILI consultation rate through the GP In Hours Syndromic Surveillance system remained stable from week 19 to week 20.
- In week 20, overall weekly influenza-like illness (ILI) GP consultations increased in Northern Ireland and remained stable in Scotland and Wales.
- Influenza-confirmed hospitalisations
  - Two new admissions to ICU/HDU with confirmed influenza (two influenza B) were reported through the USISS mandatory ICU/HDU surveillance scheme across the UK (133 Trusts in England) in week 20, a rate of 0.00 compared to 0.02 per 100,000 the previous week.
  - Nine new hospitalised confirmed influenza cases (eight influenza B and one influenza A(H3N2) were reported through the USISS sentinel hospital network across England (17 Trusts), a rate of 0.14 compared to 0.17 per 100,000 the previous week.
- All-cause mortality data
  - In week 20 2015, no statistically significant excess all-cause mortality by week of death was seen through the EuroMOMO algorithm in England overall and by age group and across the devolved administrations. Since week 40 2014, significant excess mortality has been observed in England in weeks 50-7 predominantly in 65+ year olds, peaking in week 2 2015. This period of significant excess coincided with circulating influenza and cold snaps.
- Microbiological surveillance
  - None of the samples tested were positive for influenza through the English GP sentinel schemes.
  - 26 influenza positive detections were recorded through the DataMart scheme (four influenza A(H3), 20 B and two influenza A(not subtyped), a positivity of 5.8% compared to 4.2% the previous week) with the highest positivity seen in 65+ year olds (9.5%).
  - Characterisation of influenza B viruses by the PHE Respiratory Virus Unit indicates that a proportion of the viruses circulating this season are distinguishable from the Northern Hemisphere 2014/15 vaccine strain and are similar to the influenza B virus selected for the 2015/16 Northern Hemisphere influenza vaccine.
- Vaccination
  - Up to the end of January 2015, the proportion of people in England who had received the 2014/15 influenza vaccine in targeted groups was 50.3% in under 65 years in a clinical risk group, 44.1% in pregnant women, 72.7% in 65+ year olds, 38.5% in all 2 year olds, 41.3% in all 3 year olds and 32.9% in all 4 year olds.
  - Data from the recently published seasonal influenza vaccine uptake amongst frontline healthcare workers (HCWs) report shows that 54.9% were vaccinated by 28 February 2015 from 100.0% of Trusts.
  - End-of season reports for vaccine uptake in targeted groups and frontline healthcare workers were published on 21 May.
  - The Annual Flu Letter and Flu Plan for 2015/16 have now been published.
- International situation
  - Influenza activity declined further in the northern hemisphere and was low in most regions globally. While influenza A(H3N2) viruses predominated this season in the northern hemisphere, influenza B viruses predominated in recent weeks. Influenza activity remains at inter-seasonal levels in the southern hemisphere.

# influenza A(untyped). So far in the 2014/15 influenza

season, 692 outbreaks (520 in care homes, 85 in hospitals, 77 in schools and 10 in other settings) have been reported in the UK including 133 with flu A(H3) infection, 167 flu A (untyped), 39 flu B, four flu A(untyped)/flu B, two flu A eight rhinovirus, (H1N1)pdm09, RSV, six five parainfluenza, four hMPV, one enterovirus, 19 other mixed infections with different respiratory viruses and 304 not tested (or test results not yet available or tested negative).

- Five new acute respiratory outbreaks in care homes have

been reported in the past seven days (four flu B and one

acute respiratory outbreaks were reported in the last seven days.

-For further information, please see the syndromic surveillance webpage.

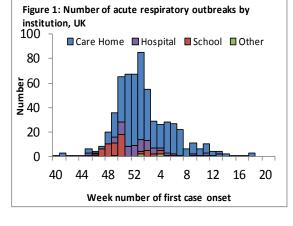
-In week 20 all respiratory syndromic indicators were within seasonally expected levels.

PHE Real-time Syndromic Surveillance

Acute respiratory disease outbreaks

-Outbreaks should be recorded on HPZone and reported to local Health Protection Teams and

the Respscidsc@phe.gov.uk.



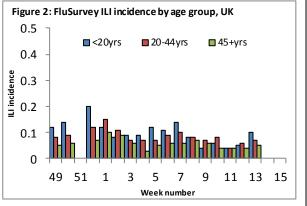
FluSurvey .

**Community surveillance** 

•

-Internet-based surveillance of influenza in the general population is undertaken through the FluSurvey project (http://flusurvey.org.uk) run by the London School of Hygiene and Tropical Medicine.

-In week 13 (the last week of reporting), the incidence of ILI reports by age group was highest in under 20 year olds (Figure 2, NB. No data is currently available for week 51).



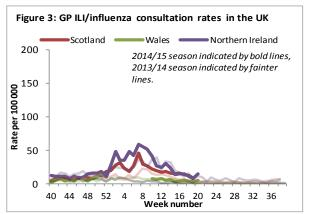
#### Weekly consultation rates in national sentinel schemes

Back to top |

In week 20 overall weekly influenza-like illness GP consultations increased in Northern Ireland and Wales and remained stable in Scotland.

In week 20 all respiratory syndromic indicators were within seasonally expected levels and two new

Influenza/Influenza-Like-Illness (ILI) .



#### Northern Ireland

-The Northern Ireland influenza consultation rate increased to 14.5 per 100,000 in week 20 (Figure 3).

-The highest rates were seen in <1 year olds (53.6 per 100,000), 75+ year olds (23.5 per 100,000) and 45-64 year olds (21.0 per 100,000).

#### Back to top

### Wales

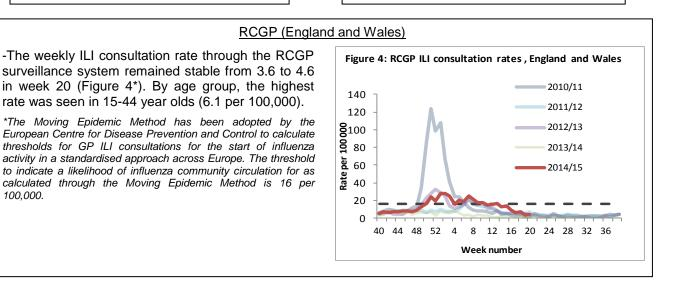
-The Welsh influenza rate remained stable at 4.4 per 100,000 in week 20 (Figure 3).

-The highest rates were seen in 45-64 year olds (8.2 per 100,000) and 15-44 year olds (5.2 per 100,000).

### Scotland

-The Scottish ILI rate remained stable at 8.5 per 100,000 in week 20 (Figure 3).

-The highest rates were seen in 45-64 year olds (12.0 per 100,000), 75+ year olds (9.2 per 100,000) and 15-44 year olds (8.4 per 100,000).

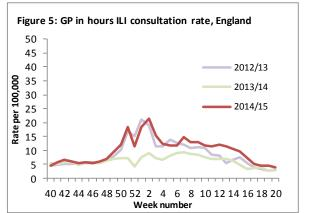


# GP In Hours Syndromic Surveillance System (England)

-The weekly ILI consultation rate through the GP In Hours Syndromic Surveillance system remained stable at 4.0 per 100,000 in week 20 compared with 4.5 per 100,000 in week 19, Figure 5).

100.000.

-For further information, please see the syndromic surveillance webpage.



### Influenza confirmed hospitalisations

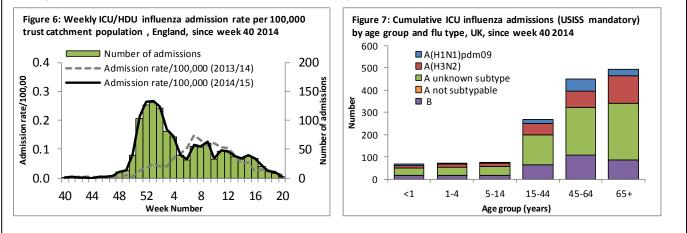
Back to top

In week 20, two new admissions to ICU/HDU with confirmed influenza (two influenza B) were reported through the national USISS mandatory ICU scheme across the UK (133 Trusts in England). Nine new hospitalised confirmed influenza cases (eight influenza B and one influenza A(H3N2) were reported through the USISS sentinel hospital network across England (17 Trusts).

A national mandatory collection (USISS mandatory ICU scheme) is operating in cooperation with the Department of Health to report the number of confirmed influenza cases admitted to Intensive Care Units (ICU) and High Dependency Units (HDU) and number of confirmed influenza deaths in ICU/HDU across the UK. A confirmed case is defined as an individual with a laboratory confirmed influenza infection admitted to ICU/HDU. In addition a sentinel network (USISS sentinel hospital network) of acute NHS trusts has been established in England to report weekly laboratory confirmed hospital admissions. Further information on these systems is available through the website. Please note data in previously reported weeks are updated and so may vary by week of reporting.

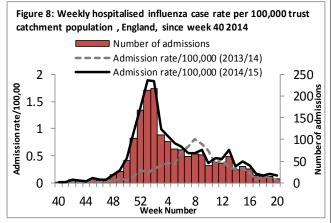
Number of new admissions and fatal confirmed influenza cases in ICU/HDU (USISS mandatory ICU scheme), UK (week 20)

-In week 20, two new admissions to ICU/HDU with confirmed influenza (two influenza B) were reported across the UK (133/156 Trusts in England) through the USISS mandatory ICU scheme (Figures 6 and 7), a rate of 0.00 per 100,000 compared to 0.02 per 100,000 the previous week. No new confirmed influenza death was reported in week 20 2015. A total of 1,429 admissions (716 A unknown subtype, 282 A(H3N2), 119 A(H1N1)pdm09 and 312 B) and 144 confirmed influenza deaths have been reported since week 40 2014.



• USISS sentinel weekly hospitalised confirmed influenza cases, England (week 20)

-In week 20, nine new hospitalised confirmed influenza cases (eight influenza B and one influenza A(H3N2)) were reported through the USISS sentinel hospital network from 17 NHS Trusts across England (Figure 8), a rate of 0.14 per 100,000 compared to 0.17 per 100,000 the previous week. A total of 1,738 hospitalised confirmed influenza admissions (884 A(H3N2), 413 A unknown subtype, 377 B and 64 A(H1N1pdm09)) have been reported since week 40.



### All-cause mortality data

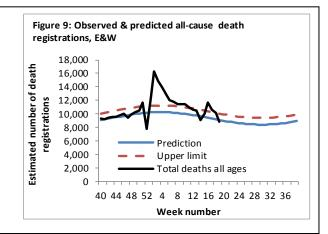
#### Back to top

In week 20 2015, no statistically significant excess all-cause mortality by week of death was seen through the EuroMOMO algorithm in England overall and by age group and across the devolved administrations. Since week 40 2014, significant excess mortality has been observed in England in weeks 50-7 predominantly in 65+ year olds, peaking in week 2 2015. This period of significant excess coincided with circulating influenza and cold snaps.

Seasonal mortality is seen each year in the UK, with a higher number of deaths in winter months compared to the summer. Additionally, peaks of mortality above this expected higher level typically occur in winter, most commonly the result of factors such as cold snaps and increased circulation of respiratory viruses, in particular influenza. Weekly mortality surveillance presented here aims to detect and report acute significant weekly excess mortality above normal seasonal levels in a timely fashion. Excess mortality is defined as a significant number of deaths reported over that expected for a given point in the year, allowing for weekly variation in the number of deaths. The aim is not to assess general mortality trends or precisely estimate the excess attributable to different factors, although some end-of-winter estimates and more in-depth analyses (by age, geography etc.) are undertaken.

• Excess overall all-cause mortality, England and Wales

-In week 19 2015, an estimated 8,862 all-cause deaths were registered in England and Wales (source: Office for National Statistics). This is less than the 10,134 estimated death registrations in week 18 and is below the 95% upper limit of expected death registrations for the time of year as calculated by PHE (Figure 9). Weeks 52, 1 and 14 correspond to a week when there were bank holidays and fewer days when deaths were registered. Therefore the decrease in deaths seen is likely to be artificial and result in subsequent increases in following weeks.



• Excess all-cause mortality by age group, England, Wales, Scotland and Northern Ireland

-Since week 40 2014 up to week 20 2015 in England, excess mortality by date of death above the upper 2 z-score threshold was seen in England after correcting ONS disaggregate data for reporting delay with the standardised EuroMOMO algorithm; in 65+ year olds in weeks 50-7 2015, 15-64 year olds in weeks 51-2, and weeks 2, 4-5 in under five year olds (Figure 10, Table 1). This period of statistically significant excess coincided with circulating influenza and cold snaps. This data is provisional due to the time delay in registration; numbers may vary from week to week.

-In the devolved administrations, up to week 20 2015, excess mortality above the threshold was seen in weeks 51-4 and 6-9 in Scotland, weeks 42 and 1-3 in Wales and weeks 3-4 and 8-9 in Northern Ireland (Table 2).

# Table 2: Excess mortality by UK country\*

Country	Excess detected in week 20 2015?	Weeks with excess in 2014/15
England	×	50-7
Wales	×	42, 1-3
Scotland	×	51-4, 6-9
Northern Ireland	×	3-4, 8-9

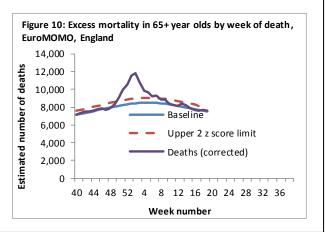
\* Excess mortality is calculated as the observed minus the expected number of deaths in weeks above threshold

NB. Separate total and age-specific models are run for England which may lead to discrepancies between Tables 1 + 2

# Table 1: Excess mortality by age group, England\*

Excess detected in week 20 2015?	Weeks with excess in 2014/15
×	2,4-5
×	NA
×	51-2
×	50-7
	Excess detected in week 20 2015? × × × ×

\* Excess mortality is calculated as the observed minus the expected number of deaths in weeks above threshold



# Microbiological surveillance

Back to top

In week 20 2015, no samples tested for influenza through the English GP sentinel schemes were positive. 26 influenza positive detections were recorded through the DataMart scheme (four influenza A(H3), 20 B and two influenza A(not-subtyped).

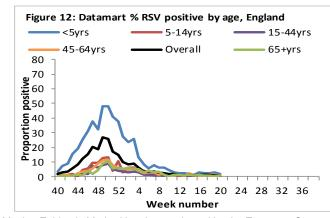
٠	Sentinel swabbing schemes in England (RCGP) and the Devolved Administrations
---	--

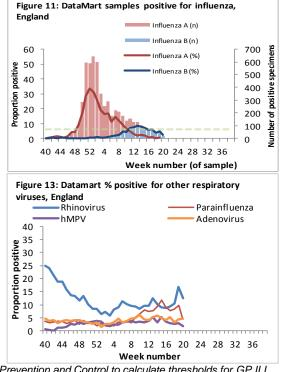
-In week 20, no samples were positive for influenza in England, two were positive in Scotland; one in Northern Ireland and none in Wales (Table 3).

Table 3: Sentinel influenza surveillance in the UK				
Week	England	Scotland	Northern Ireland	Wales
16	3/10 (30%)	14/47 (29.8%)	2/5 (-)	0/0(-)
17	2/9 (-)	8/25 (32%)	0/2 (-)	1/2 (-)
18	1/7 (-)	5/24 (20.8%)	2/4 (-)	0/0 (-)
19	1/2 (-)	4/21 (19%)	0/0 (-)	0/1 (-)
20	0/1 (-)	2/13 (15.4%)	1/1(-)	0/0 (-)
NB. Proportion positive omitted when fewer than 10 specimens tested				

Respiratory DataMart System (England)

In week 20 2015, out of the 739 respiratory specimens reported through the Respiratory DataMart System, 26 samples (3.5%) were positive for influenza including four influenza A(H3), two influenza A (not subtyped) and 20 B (Figure 11). The overall positivity for RSV remained low (0.7%) (Figure12). Positivity for rhinovirus decreased to 12.5%; adenovirus increased slightly to 4.7%; parainfluenza decreased to 4.6%; human metapneumovirus (hMPV) remained low at 1.7% (Figure 13).





\*The Moving Epidemic Method has been adopted by the European Centre for Disease Prevention and Control to calculate thresholds for GP ILI consultations for the start of influenza activity in a standardised approach across Europe. The threshold to indicate a likelihood of influenza community circulation for Datamart % positive as calculated through the Moving Epidemic Method is 6%.

# • Virus characterisation

**Influenza B**: Since week 40 2014, the PHE Respiratory Virus Unit (RVU) has isolated and antigenically characterised 121 influenza B viruses as belonging to the B/Yamagata/16/88 lineage. Of these, 113 (93%) showed reduced reactivity in antigenic tests with antiserum to the 2014/15 Northern hemisphere B/Yamagata-lineage trivalent and quadrivalent vaccine virus, B/Massachusetts/2/2012. These 113 isolates are antigenically similar to B/Phuket/3073/2013, the influenza B/Yamagata lineage virus selected for 2015/16 Northern Hemisphere influenza vaccines. B/Phuket/3073/2013 is related to, but antigenically and genetically distinguishable, from the B/Massachusetts/2/2012 vaccine virus. Nine influenza B viruses have been isolated and antigenically characterised as belonging to the B/Victoria/2/87 lineage, similar to the influenza B/Victoria-lineage component of the 2014/15 Northern Hemisphere quadrivalent vaccine.

**Influenza A(H3N2)**: 242 A(H3N2) influenza viruses have been isolated and antigenically characterised. The majority were similar to the A/Texas/50/2012 H3N2 Northern Hemisphere 2014/15 vaccine strain, however 56 (23%) showed reduced reactivity in antigenic tests with A/Texas/50/2012 antiserum. These 56 isolates are antigenically similar to A/Switzerland/9715293/2013, the H3N2 virus selected for the 2015/16 Northern Hemisphere influenza vaccine. A/Switzerland/9715293/2013 is related to, but antigenically and genetically distinguishable, from the A/Texas/50/2012 vaccine virus. A portion of recent influenza A(H3N2) viruses do not grow sufficiently for antigenic characterization. For many of these viruses, RVU performs genetic characterisation. Of 181 A(H3N2) viruses characterised genetically by RVU to date, some of which were not able to be antigenically characterised, the majority (80%) fall into a genetic subgroup which has been shown to be antigenically distinguishable from the current A(H3N2) vaccine virus.

**Influenza A(H1N1)pdm09**: 48 influenza A(H1N1)pdm09 viruses have been isolated and antigenically characterised as similar to the A/California/7/2009 Northern Hemisphere 2014/15 vaccine strain.

Antiviral susceptibility • Since week 40 2014, 233 influenza viruses (88) A(H3N2), 90 A(H1N1)pdm09 and 55 B) have been tested for oseltamivir susceptibility in the UK and resistant cases were identified in five H3N2. Of the five H3N2 oseltamivir resistant cases, four have an E119V amino acid substitution in the neuraminidase. and were taken from neuraminidase inhibitor treated patients. These four susceptible viruses remain to zanamivir. The 88 flu A(H3N2) and 55 B viruses, plus 24 of the A(H1N1)pdm09 were also tested against zanamivir and all but one H3N2 are sensitive. This zanamivir resistant virus has an R292K amino substitution acid in the neuraminidase which is known to cause resistance to oseltamivir and reduce susceptibility also to zanamivir. This sample was taken from a child who had received oseltamivir treatment.

-Table 4 shows in the 12 weeks up to 10 May 2015, the proportion of all lower respiratory tract Streptococcus isolates pneumoniae, of Haemophilus influenza, Staphylococcus aureus, MRSA and MSSA tested and susceptible to antibiotics. These organisms are the key causes of community acquired pneumonia (CAP) and the choice of antibiotics reflects the British Thoracic Society empirical guidelines for management of CAP in adults.

weeks up to 10 May 2015, E&W				
Organism	Antibiotic	Specimens tested (N)	Specimens susceptible (%)	
	Penicillin	2,91	9	93
S. pneumoniae	Macrolides	3,21	4	83
	Tetracycline	3,08	9	85

S. pneumoniae	Macrolides	3,214	83
	Tetracycline	3,089	85
H. influenzae	Amoxicillin/ampicillin	14,034	75
	Co-amoxiclav	13,327	95
	Macrolides	4,947	18
	Tetracycline	14,158	99
S. aureus	Methicillin	4,238	85
	Macrolides	4,166	70
MRSA	Clindamycin	524	52
	Tetracycline	597	88
MSSA	Clindamycin	2,067	76
	Tetracycline	3,288	92

### Vaccination

## Back to top

- Data from the recently published end of season influenza vaccine uptake up to 31 January 2015 by targeted groups has been published. The report provides vaccine uptake at national, area team and CCG level. Up to the end of January 2015, the proportion of people in England who had received the 2014/15 influenza vaccine in targeted groups was as follows:
  - o 50.3% in under 65 years in a clinical risk group
  - 44.1% in pregnant women 0
  - 72.7% in 65+ year olds 0
  - 38.5% in all 2 year olds 0
  - 41.3% in all 3 year olds 0
  - 32.9% in all 4 year olds 0
- Data from the recently published end of season influenza vaccine uptake by frontline healthcare workers show 54.9% were vaccinated by 28 February 2015 from 100.0% of Trusts, compared to 54.8% vaccinated the previous season by 31 January 2014. The report provides vaccine uptake at national, geographical area, area team (on behalf of primary care and independent sector healthcare providers) and individual Trust level.
- A mid-season influenza vaccine effectiveness estimate for the 2014/15 season in the United Kingdom has been published, with an adjusted value of 3.4% (upper 95% confidence interval of 35.5%) against primary care consultations with laboratory-confirmed influenza. The low value reflects mismatch between circulating A(H3N2) viruses and the 2014/15 northern hemisphere A(H3N2) vaccine strain. Annual flu vaccination remains the best protection we have against an unpredictable virus which can cause severe illness and deaths each year. Early use of antivirals for prophylaxis and treatment of vulnerable populations remains important.

### International Situation

# Back to top

Influenza activity declined further in the northern hemisphere and was low in most regions globally. While influenza A(H3N2) viruses predominated this season in the northern hemisphere, influenza B viruses remain predominant in recent weeks. Influenza activity remains at inter-seasonal levels in the southern hemisphere.

Europe updated on 15 May 2015 (Joint ECDC-WHO Influenza weekly update)

Influenza activity continued to decrease in most of the 49 reporting countries: the proportion of influenzavirus-positive specimens from sentinel sources decreased from 14% in week 18 to 9% for week 19, the first time since week 51/2014 that the positivity rate has been below the 10% seasonal threshold. Of the 49 countries that reported epidemiological data for week 19/2015, all indicated low influenza activity. Nineteen countries reported decreasing trends in respiratory disease activity. For week 19/2015, five countries, mainly in the east and south of the Region, indicated greater respiratory disease activity than in the previous week. Thirteen countries reported increasing rates of influenza-like illness (ILI) and/or acute respiratory infection (ARI). Even though the season has ended or is ending in most countries in the Region, the data show that influenza was still circulating in the Region.

Influenza A(H1N1)pdm09, A(H3N2) and type B viruses continued to circulate in the Region; type B viruses accounted for 67% of sentinel detections in week 19/2015.

Excess all-cause mortality among people aged 65 years and over, concomitant with increased influenza activity and the predominance of A(H3N2) viruses, had been observed in most countries participating in the European project for monitoring excess mortality for public health action (EuroMOMO), but the excess mortality has abated (see the EuroMOMO website).

Owing to the antigenic drift in a proportion of A(H3N2) viruses was observed in the 2014–2015 influenza season, the vaccine for the northern hemisphere did not provide broad protection against A(H3N2) viruses. Despite some antigenic drift among B/Yamagata viruses, the A(H1N1)pdm09 and B/Yamagata components of the vaccine are likely to protect against circulating viruses.

Of all the influenza viruses screened for reduced susceptibility to neuraminidase inhibitors, only five A(H3N2) and two A(H1N1)pdm09 viruses showed genetic or phenotypic evidence of reduced susceptibility.

• <u>United States of America</u> Updated on 15 May 2015 (Centre for Disease Control report)

During week 18 (May 3-9, 2015), influenza activity continued to decrease in the United States. The proportion of outpatient visits for influenza-like illness (ILI) was 1.2%, which is below the national baseline of 2.0%. All 10 regions reported ILI below region-specific baseline levels. Puerto Rico experienced moderate ILI activity; New York City and all 50 states experienced minimal ILI activity; and the District of Columbia had insufficient data. The geographic spread of influenza in three states was reported as widespread; Guam and two states reported regional activity; Puerto Rico and 12 states reported local activity; the District of Columbia and 27 states reported sporadic activity; and the U.S. Virgin Islands and six states reported no influenza activity.

Of 7,533 specimens tested and reported by U.S. World Health Organization (WHO) and National Respiratory and Enteric Virus Surveillance System (NREVSS) collaborating laboratories during week 18, 372 (4.2%) were positive for influenza (17 influenza A subtype not performed, 7 influenza A(H3), 347 influenza B and one influenza A(H1N1)pdm09).

During week 18, 6.5% of all deaths reported through the 122 Cities Mortality Reporting System were due to P&I. This percentage was below the epidemic threshold of 6.7% for week 18.

CDC has characterized 1,950 influenza viruses [50 A(H1N1)pdm09, 1,267 A(H3N2), and 633 influenza B viruses] collected by U.S. laboratories since October 1, 2014. 244 (19.3%) of the 1,267 H3N2 viruses tested have been characterized as A/Texas/50/2012-like, the influenza A (H3N2) component of the 2014-2015 Northern Hemisphere influenza vaccine. 1,023 (80.7%) of the 1,267 viruses tested showed either reduced titers with antiserum produced against A/Texas/50/2012 or belonged to a genetic group that typically shows reduced titers to A/Texas/50/2012. 443 (70.0%) of the influenza B viruses tested belong to B/Yamagata/16/88 lineage and the remaining 190 (30.0%) influenza B viruses tested belong to B/Victoria/02/87 lineage. 432 (97.5%) of the 443 B/Yamagata-lineage viruses were characterized as B/Massachusetts/2/2012-like, which is included as an influenza B component of the 2014-2015 Northern Hemisphere trivalent and quadrivalent influenza vaccines. Eleven (2.5%) of the 190 B/Victoria-lineage viruses were characterized as B/Brisbane/60/2008-like, the virus that is included as an influenza B component of the 2014-2015 Northern Hemisphere quadrivalent influenza vaccine. Five (2.6%) of the B/Victoria-lineage viruses were characterized as B/Brisbane/60/2008-like, the virus that is included as an influenza B component of the 2014-2015 Northern Hemisphere quadrivalent influenza vaccine. Five (2.6%) of the B/Victoria-lineage viruses were characterized as B/Brisbane/60/2008-like, the virus that is included as an influenza B component of the 2014-2015 Northern Hemisphere quadrivalent influenza vaccine. Five (2.6%) of the B/Victoria-lineage viruses were tested showed reduced titers to B/Brisbane/60/2008.

All 50 H1N1 viruses tested were characterized as A/California/7/2009-like, the influenza A (H1N1) component of the 2014-2015 Northern Hemisphere influenza vaccine.

Mid-season <u>estimates</u> of seasonal vaccine effectiveness in the United States suggest the 2014/15 vaccine has low effectiveness against circulating influenza A(H3N2) viruses.

• <u>Canada</u> Updated on 15 May 2015 (Public Health Agency report)

In week 18, influenza B continued to be the most common influenza virus circulating in Canada; however, influenza B is past its peak and remains within expected levels for this time of year. Overall influenza activity in Canada continues to decrease; however, elevated activity was still reported in week 18 (mostly in Central Canada and parts of British Columbia). Fewer influenza hospitalizations were reported this week compared to the previous week. The majority of hospitalizations were due to influenza A and in adults ≥65 years of age.

The national influenza-like-illness (ILI) consultation rate declined from the previous week at 23.1 consultations per 1,000 in week 18.

In week 18, 78 laboratory-confirmed influenza-associated hospitalizations were reported from participating provinces and territories\*, which is lower than the number reported the previous week. Of the 78 hospitalizations, 46 (59%) were due to influenza A and 38 (49%) were in patients ≥65 years of age.

Since the start of the 2014-15 season, 7,448 hospitalizations have been reported; 6,510 (87%) with influenza A. Among cases for which the subtype of influenza A was reported, 99.3% were A(H3N2). The majority of cases (70%) were  $\geq$ 65 years of age. A total of 382 ICU admissions have been reported to date: 53% (n=202) were in adults  $\geq$ 65 years of age and 34% (n=128) were in adults 20-64 years. A total of 562 deaths have been reported since the start of the season: three children <5 years of age, four children 5-19 years, 43 adults 20-64 years, and 512 adults  $\geq$ 65 years of age. Adults 65 years of age or older represent 92% of all deaths reported this season. Detailed clinical information (e.g. underlying medical conditions) is not known for these cases.

Early estimates of seasonal vaccine effectiveness in Canada published in <u>January</u> and <u>February</u> suggest the 2014/15 vaccine has low effectiveness against circulating influenza A(H3N2) viruses.

• <u>Global influenza update</u> Updated on 4 May 2015 (WHO website)

Influenza activity declined further in the northern hemisphere with mainly influenza B virus circulation and was low in most regions globally.

In North America, influenza activity continued to decrease and was close to inter-seasonal levels. Influenza B was the dominant virus during the last weeks.

In Europe, influenza activity continued to decrease in most countries. Influenza B virus remained predominant in recent weeks.

In northern Africa and the Middle East, influenza activity continued to decrease throughout most of the region.

In western Asia, a decrease in influenza activity mainly associated with A(H1N1)pdm09 virus was observed in the last weeks.

In the temperate countries of Asia, influenza activity of mainly influenza B virus was further declining.

In tropical countries of the Americas, influenza activity was low in most countries.

In tropical Asia, influenza activity and influenza-like illness (ILI) activity continued to decrease in southern Asia, where influenza A(H1N1)pdm09 virus predominated. Influenza activity has continued to decrease from its peak in southern China including Hong Kong Special Administrative Region, China. In the southern hemisphere, influenza activity remained at inter-seasonal levels.

In Africa, increased activity was reported from West Africa. Ghana reported increased influenza activity with influenza A(H3N2) and A(H1N1)pdm09 viruses predominating. Cote d'Ivoire reported some influenza A(H3N2) and A(H1N1)pdm09 viruses co-circulating in recent weeks. Few influenza detections were reported from the Democratic Republic of Congo. Decreasing influenza detections were reported from Eastern Africa.

In the southern hemisphere, influenza activity remained at inter-seasonal levels in most of the reporting countries.

The <u>WHO vaccine recommendation</u> for the northern hemisphere 2015-2016 season was made on 26 February 2015: it recommended that vaccines for use in the season (northern hemisphere) contain the following: an A/California/7/2009 (H1N1)pdm09-like virus; an A/Switzerland/9715293/2013 (H3N2)-like virus; a B/Phuket/3073/2013-like virus and a B/Brisbane/60/2008-like virus.

• Enterovirus D68 (EV-D68) Updated on 22 April 2015

From mid-August 2014 to 15 January 2015, CDC or state public health laboratories confirmed a total of <u>1,153 persons</u> in 49 states and the District of Columbia with respiratory illness caused by EV-D68. Almost all of the confirmed cases were among children, many whom had asthma or a history of wheezing. Additionally, there were likely millions of mild EV-D68 infections for which people did not seek medical treatment and/or get tested.

ECDC published a <u>rapid risk assessment</u>; based on information currently available to ECDC, the risk of increased severe cases of EV-D68 in EU/EEA countries is assessed as moderate, in light of reports of such cases and because the circulation of this strain in the population seems to be geographically widespread in the EU.

The UK has an enhanced enterovirus surveillance system established as part of poliovirus elimination. Samples from individuals who present with neurological symptoms (such as acute flaccid paralysis or meningitis) and in whom enterovirus is detected should be sent for sub-typing at the reference laboratory. From 2012 to 1 September 2014, a total of 12 EV-D68 cases had been diagnosed, mainly in children.

Following the reports from North America, guidance was developed highlighting that EV-D68 should be considered as a possible cause of disease in children with severe acute respiratory infections and/or with unexplained neurological symptoms, when all other respiratory virus screens are negative and if a rhinovirus/enterovirus positive PCR is initially detected. Although no unexplained clusters of severe respiratory or neurological disease have been reported, since September 2014, a total of 33 sporadic cases have been detected in children and adults. From the information available to date, the majority seem to have presented with respiratory symptoms, with two children presenting with neurological symptoms.

• <u>Avian Influenza</u> latest update on 14 May 2015 (WHO website)

# Influenza A(H7N9) latest update on 14 May 2015

On <u>9 May 2015</u>, the National Health and Family Planning Commission (NHFPC) of China notified WHO of 6 additional laboratory-confirmed cases of human infection with avian influenza A (H7N9) virus, including 2 deaths.

WHO is assessing the epidemiological situation and conducting further risk assessment based on the latest information. Overall, the public health risk from avian influenza A(H7N9) viruses has not changed.

For further updates and WHO travel advice, please see the <u>WHO website</u> and for advice on clinical management please see information available <u>online</u>.

# Influenza A(H5N1)

From 2003 through 31 March 2015, 826 human cases of H5N1 avian influenza have been officially reported to <u>WHO</u> from 16 countries, of which 440 (53.3%) have died. Since the last WHO Influenza update on 3 March 2015, 42 new laboratory-confirmed human cases of avian influenza A(H5N1) virus infection, including 11 fatal cases, were reported to WHO from Egypt (37), China (three) and Indonesia (two). The cases reported from these three countries appear to be sporadic cases and the virus is known to be circulating endemically in poultry in these countries. Whenever avian influenza viruses are circulating in poultry, sporadic infections and small clusters of human cases are possible in people exposed to infected poultry or contaminated environments, therefore the additional sporadic human cases would not be unexpected. Although an increased number of animal-to-human infections have been reported by Egypt over the past few months, these influenza A(H5) viruses do not currently appear to transmit easily among people. As such, the risk of community-level spread of these viruses remains to be low. Although the risk assessment remains unchanged, further studies are needed to understand the risk factors for human infections and the potential role of mild cases if they are occurring. Further analyses on virus isolates from the animal sector and human cases need to be undertaken to better understand if changes in the transmissibility of the virus from animals to humans may be playing a role in the current situation.

• Middle East respiratory syndrome coronavirus (MERS-CoV) latest update on 8 May 2015

On 1 May 2015, the National IHR Focal Point for the Islamic Republic of Iran notified WHO of 1 additional case of Middle East respiratory syndrome coronavirus (MERS-CoV) infection.

Up to 13 May 2015, a total of four cases of Middle East respiratory syndrome coronavirus, MERS-CoV, (two imported and two linked cases) have been confirmed in England. On-going surveillance has identified 284 suspect cases in the UK that have been investigated for MERS-CoV and tested negative.

Globally, WHO has been notified of 1112 laboratory-confirmed cases of infection with MERS-CoV, including at least 422 related deaths. Further information on management and guidance of possible cases is available <u>online</u>.

### Acknowledgements

Back to top

This report was prepared by the Influenza section, Respiratory Diseases Department, Centre for Infectious Disease Surveillance and Control, Public Health England. We are grateful to all who provided data for this report including the RCGP Research and Surveillance Centre, the PHE Real-time Syndromic Surveillance team, the PHE Respiratory Virus Unit, the PHE Modelling and Statistics unit, the PHE Dept. of Healthcare Associated Infection & Antimicrobial Resistance, PHE regional microbiology laboratories, NHS Direct, Office for National Statistics, the Department of Health, Health Protection Scotland, National Public Health Service (Wales), the Public Health Agency Northern Ireland, the Northern Ireland Statistics and Research Agency, QSurveillance<sup>®</sup> and EMIS and EMIS practices contributing to the QSurveillance<sup>®</sup> database.

# **Related links**

### Weekly consultation rates in national sentinel schemes

- Sentinel schemes operating across the UK
- <u>RCGP scheme</u>
- Northern Ireland surveillance (Public Health Agency)
- Scotland surveillance (Health Protection Scotland)
- Wales surveillance (Public Health Wales)
- Real time syndromic surveillance
- MEM threshold methodology paper and UK pilot paper

## Community surveillance

- Outbreak reporting
- FluSurvey
- <u>MOSA</u>

# Disease severity and mortality data

- USISS system
- <u>EuroMOMO</u> mortality project

### Vaccination

- Seasonal influenza vaccine programme (Department of Health Book)
- Childhood flu programme information for healthcare practitioners (Public Health England)
- 2014/15 Northern Hemisphere seasonal influenza vaccine recommendations (WHO)