23 September 2016



Key points

Marine

Management

- The total quantity of reported landings by the UK fleet so far for January to July 2016 was 351 thousand tonnes, more or less the same as in the same period last year. However, because of lags in data entry, the true amount landed in 2016 may be slightly higher. The value of fish sold so far was £441 million, 7 per cent more than in 2015.
- July's landings of 39,900 tonnes included 14,800 tonnes of shellfish, more than a guarter of which were landed by the 10 metre and under fleet. Key shellfish catches were 4,500 tonnes of nephrops (langoustines) worth £13.9 million. Large quantities and a high average price (£3.07 per kilo) mean nephrops accounted for over a fifth of the total sales by the UK fleet in July. The 10m and under fleet caught 1,300 tonnes of both whelks and crabs.
- Pelagic landings accounted for 13,300 tonnes, the vast majority (12,200 tonnes) being herring, for which the summer fishery is well underway. A third of all herring landings were abroad. The average prices of herring in July was 54 pence per kilo, around 20 pence per kilo higher than in July 2015.
- In July, 2,400 tonnes of haddock worth £3.2 million and 1,400 tonnes of cod worth £3.0 million were landed by the UK fleet. Cod is now selling for £2.21 per kilo compared with the £1.97 reported last month for June. Haddock averaged £1.31 per kilo. Relatively small amounts of bass are being sold for an average of almost £11 per kilo.
- Variable weather, lack of fish or the availability of alternative fisheries can affect catches. Changes in quota can clearly affect the amount of fish caught, while landings for species such as crabs and scallops will be affected by changes in the limits placed on days that can be spent fishing. The UK aims to maximise its fishing opportunities and so working within these limits means, for example, that higher landings early in the year may be balanced by lower landings later in the year.
- In July, the UK fleet landed 10,300 (£10.2 million) of mostly herring into Peterhead and 1,600 tonnes (£1.8 million) into Lerwick. In England, the largest amounts were landed into Plymouth (1,500 tonnes at £1.4 million), Newlyn (1,200 tonnes at £2.0 million) and Brixham (700 tonnes at £1.8 million).





NATIONAL STATISTICS STATUS

National Statistics status means that official statistics meet the highest standards of trustworthiness, quality and public value.



All official statistics should comply with all aspects of the *Code of Practice for Official Statistics*. They are awarded National Statistics status following an assessment by the Authority's regulatory arm. The Authority considers whether the statistics meet the highest standards of Code compliance, including the value they add to public decisions and debate.

It is a producer's responsibility to maintain compliance with the standards expected of National Statistics, and to improve its statistics on a continuous basis. If a producer becomes concerned about whether its statistics are still meeting the appropriate standards, it should discuss its concerns with the Authority promptly. National Statistics status can be removed at any point when the highest standards are not maintained, and reinstated when standards are restored.

List of tables and charts

| Table/chart | | Page |
|-----------------------|---|------|
| Chart 1 | Landings into the top 20 UK ports by UK vessels by species type | 1 |
| Chart 2 | Value of landings into the top 20 UK ports by UK vessels by | 2 |
| | species type | |
| • • | UK vessels – summary tables | |
| Table 1 | Landings into the UK by UK vessels (summary table) | 3 |
| Table 2 | Landings abroad by UK vessels (summary table) | 4 |
| Table 3 | Landings into the UK and abroad by UK vessels (summary table) | 5 |
| | UK vessels – by species | _ |
| Table 4 | Landings into the UK by UK vessels | 6 |
| Table 4a | Landings into the UK by UK vessels - 10 metres and under in | 7 |
| T 1 1 41 | length | 0 |
| Table 4b | Landings into the UK by UK vessels - over 10 metres in length | 8 |
| Table 5 | Landings abroad by UK vessels | 9 |
| Table 6 | Landings into the UK and abroad by UK vessels | 10 |
| | UK vessels into the UK – by species and port of landing | |
| Table 7a | Landings by UK vessels into major ports in England | 11 |
| Table 7b | Landings by UK vessels into major ports in Wales | 14 |
| Table 7c | Landings by UK vessels into major ports in Scotland | 15 |
| Table 7d | Landings by UK vessels into major ports in Northern Ireland | 18 |
| Landings by | Foreign vessels – by species | |
| Table 8 | Landings into the UK by Foreign vessels | 19 |
| Total landing | s into the UK – by species | |
| Table 9 | Landings into the UK by UK and Foreign vessels | 20 |
| Other Statisti | cs | |
| Table 10 | Landings into the UK by UK vessels - species of interest to recreational sea anglers | 21 |
| Monthly land | ings – summary table | |
| Table 11 | Monthly Landings by UK vessels and by foreign vessels into the UK | 22 |
| | | ~~~ |
| | | |

Charts and data providing a summary of **monthly landings figures for 2008 to 2013** are available at:

https://www.gov.uk/government/uploads/system/uploads/attachment_data/file/43775 8/Monthly_data_2008_to_2013.xls

Background

This is an Official Statistics publication.

This notice provides an overview of the reported weight and value of landings by UK vessels into the UK and abroad, and by foreign vessels into the UK. It provides provisional figures for 2015 and 2016.

Data are collected under EU legislation which controls fishing activity by setting limits in two key areas:

- (i) Fish quotas limits on the amount of fish that can be landed related to the species of fish and area of activity.
- (ii) Fishing effort limits in terms of the effort that can exerted, usually in terms of days at sea combined with a measure of the catching capacity such as engine power.

The underlying data used to produce this report are also used to provide the EU with monthly reports on uptake against our allocated annual limits. Analysis of quota uptake for other member states allows fisheries administrations to identify opportunities for international quota swaps. Data are also used to monitor uptake on a weekly basis for the fishing industry. Fish Producer Organisations are provided with a report on their landings for validation and they use the weekly statistics to arrange domestic quota swaps.

Data are used to provide analysis and evidence to researchers and the media and to respond to ad-hoc requests from fishermen, other fishing organisations and the general public. They are also used to formulate and monitor fishing policy for fisheries administrations.

Excel versions of Tables 1 to 11 are available at: https://www.gov.uk/government/statistical-data-sets/monthly-sea-fisheries-statistics-June-2016

Also available at the above address is an Excel file containing the data for 2014, 2015 and year-to-date figures for 2016. This includes variables covering month, species, port of landing, vessel length and nationality and the weight and value of the landed fish. Users can use the Excel filters to select, for example, landings into a specific port. Alternatively, users could produce tables (using, for example, the pivot table function). For illustrative purposes, a specimen pivot table showing landings by vessel nationality and port of landing nationality is included within the spreadsheet. You will see, for example, that the total landings by UK vessels matches that shown in Table 6.

The contents of the monthly statistical report have recently been revised following a user consultation in early 2014 and a review is available at: https://www.gov.uk/government/publications/review-of-monthly-statistics-2014

There will be another consultation on the new-look report later this year. In the meantime, we welcome any further comments or suggestions on this release. Also,

please contact the MMO Statistics team if you have any questions, data requests or comments. Contact details are:

Statistician: Guy Ellis Email: statistics@marinemanagement.org.uk Telephone: 020 8026 4400

A methodology note on data collection, coverage, processing and revisions is available at: https://www.gov.uk/government/collections/monthly-uk-sea-fisheriesstatistics#methodology

Key issues follow.

Data coverage

Data relate to reported landings of commercial fishing by UK vessels and by foreign vessels landing into the UK. Data are only included once fully validated.

Data include figures for the Isle of Man fleet and landings by some of the larger Channel Islands' vessels. Relatively small amounts of landings by the remainder of the Channel Islands' fleet – accounting for less than one tenth of one per cent of all landings - are not included here, although they are included in the weekly statistics used for quota management.

Landings do not typically equal total catches as many species can be discarded. Discarding could occur in cases where fishermen accidently catch fish for which they did not have quota, catch damaged or less profitable fish, or catch undersized fish which they could not sell. The degree of discarding varies by stock and by the sector involved. The EU's new landing obligation, being phased in from 2015 onwards, is intended to end the discarding of marketable fish. As of 1 January 2015, the landing obligation has been in force for pelagic and industrial fishing. A number of demersal species followed in 2016 and the remaining species covered by quota stocks will be included by 2019.

Despite legal obligations for fish catches to be declared, a proportion of fishing activity remains unreported. A joint study in 2009 estimated that between 2000 and 2003, illegal fishing amounted to between 5 and 13 per cent of reported catches. It is thought that overall level of unreported landings has reduced in recent years following a requirement for buyers and sellers to be registered and the implementation of new EU regulations. But the extent of illegal and unreported fishing by UK vessels is still uncertain and will vary across species.

Discarded fish and illegal/unreported landings are excluded from the report. And so the figures presented should not be interpreted as total removals from the sea; **the figures are the reported landings**.

More details are in the methodology note.

Although figures for the latest month are published almost two month in arrears, some data may still be excluded from the report giving rise to revisions in later months. This is dealt with in the next section.

Revisions Policy

Data are based on landings which have been fully validated. 2016 data are based on the latest available figures from fisheries administrations' data systems and will be subject to three main sources of revision:

- (i) Receipt of additional data
- (ii) Revisions to data
- (iii) Correction of data processing errors

Also, the introduction of the electronic reporting system has led to some pressure on data entry within the year as some skippers struggle to complete the new electronic forms. While this is unlikely to affect figures in the annual publication, it will have had an adverse effect on lags in monthly data reporting.

Figures for 2014 are based on those published in UK Sea Fisheries Statistics 2014 on 24 September 2015. Figures for 2014 and 2015 will be updated in Sea Fisheries Statistics 2015 and so they, as well as those for 2016, should be treated as provisional.

More details on revisions are included in the methodology note. In particular, it includes new analyses of data revisions/lags for cumulative 'year-to-date' figures and for the 'current month' figures. 'Revisions triangles' are provided for different types of landing and show how landings for each month from January 2014 have been revised over time.

Statistics on landings are presented in two main forms – either landings in the individual latest month the release relates to, where statistics are being published for the first time, or the cumulative period for the year so far, i.e. from January to the latest month, which will include any revisions to the data for each month. The impact of revisions to data for both the cumulative and individual monthly data series for 2014 has been analysed and the results are available within the data revisions section of the methodology note.

In summary, the results of the 2014 analysis indicate that the first time a cumulative 'year-to-date' figure is published, the tonnage recorded is typically around 1 per cent lower than the final figure.

For landings data for an individual month, the estimate of total landings by UK vessels into the UK - when published for the first time - is generally around 5 per cent lower than the final figure. So July 2016 landings by UK vessels into the UK may be around 5 per cent lower than the actual final figure for that month. The bulk of the lag in data for any individual month is incorporated within the first revision to the data for that month. So when we update the July 2016 figures in the dataset this time next month, we expect the revised figure to be around 1 per cent lower than the final figure.

Figures for the current year will be more affected by lags in getting data finalised on our systems. Comparisons between 2015 and 2016 should therefore be made with care.

These lags will vary between species groups and type of landing. For instance, UK vessels' landings abroad and foreign vessels' landings into the UK have larger revisions, especially for shellfish and demersal landings. Data entry for these trips can be more complicated and fully validating the data can sometimes take longer. Also, many shellfish species are not affected by quota and effort management and have a lower priority in terms of data entry. However, the tonnage involved in these demersal and shellfish trips is relatively small compared with overall landings.

The methodology note highlights the steps being taken by MMO to improve the reporting of electronic data. We are also considering the benefits and risks involved in using data that have not passed the full set of validation checks.

UK Sea Fisheries Statistics

We published our annual statistical report on 24 September 2015. It includes a broader range of information on:

- the structure of the UK fishing fleet and the number of fishermen (Chapter 2)
- effort (kW days fished) in the cod and sole recovery zones and Western Waters (Chapter 2)
- UK landings and quota uptake by EU member states (Chapter 3). Note that monthly figures are published in Table 3.13
- imports and exports (Chapter 4)
- main stocks and their level of exploitation (Chapter 5)
- the size and activity of the world fishing industry (Chapter 6)

Most recent editions are available at:

https://www.gov.uk/government/collections/uk-sea-fisheries-annual-statistics

An archive of older versions is available at:

http://webarchive.nationalarchives.gov.uk/20140507202222/http://www.marinemanagement.org.uk/fisheries/statistics/annual_archive.htm

Chapter 3 reports on landings statistics for the most recent five year period. Landings are broken down into more detail including fishing gear used, sea area of capture, foreign country of landing and foreign vessel nationality. Links between tables in the monthly return and annual publication are shown below.

| Monthly return | | Annual return |
|--------------------|---|--|
| Tables 1, 4 and 10 | - | Tables 3.2 and 3.14 |
| Tables 2 and 5 | - | Tables 3.5 and 3.15 |
| Tables 3 and 6 | - | Tables 3.1, 3.1a, 3.6, 3.8, 3.8a, 3.9, 3.10 and 3.11 |
| Table 7a | - | Tables 3.2a and 3.14a |
| Table 7b | - | Tables 3.2b and 3.14b |

| Table 7c | - | Tables 3.2c and 3.14c |
|----------|---|-----------------------|
| Table 7d | - | Tables 3.2d and 3.14d |
| Table 8 | - | Tables 3.3 and 3.16 |
| Table 9 | - | Tables 3.4 and 3.7 |
| Table 11 | - | Table 3.13 |

As with the monthly return, all tables included in the publication are published together with datasets for the landings raw data: https://www.gov.uk/government/statistical-data-sets/uk-sea-fisheries-annual-statistics-report-2014

A user consultation on the annual publication was carried out in May and an analysis of its findings is available with the 2014 annual report. The 2015 annual publication will be published on 29 September.

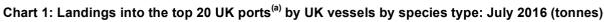
Explanatory Notes

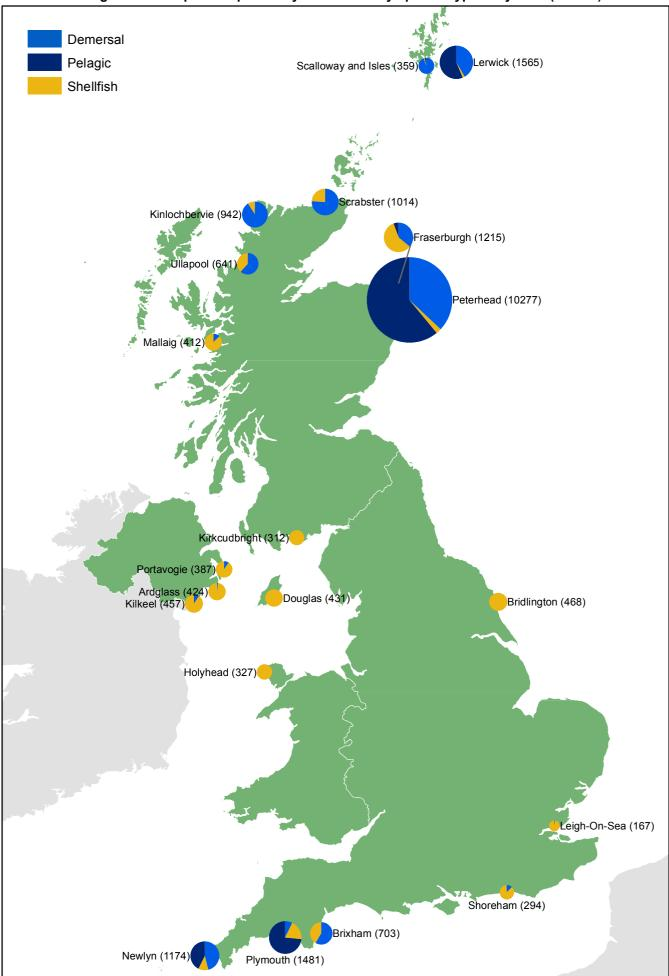
- 1. Quantities in the tables and charts are shown in terms of the live weight of the fish landed. Landed weight is also provided in the on-line dataset.
- 2. The values shown are based on information from first-hand sales of fish to all outlets, i.e. for human consumption as well as other uses, such as fishmeal and animal feed.
- 3. Average prices are based on the live weight of the fish.
- 4. The calculation of average prices excludes landings with zero value to better reflect the price of the fish.
- 5. The category 'other demersal' includes fish roes and livers.
- 6. Landings into England in Table 7a exclude data for the Isle of Man and the Channel Islands.
- 7. The individual ports reported in this publication represent those ports which were identified as the top 20 UK ports in terms of quantity landed or the top 20 UK ports in terms of value of landings, in the annual publication UK Sea Fisheries Statistics 2014.
- 8. Details on data collection, coverage, processing and revisions can be found in the methodology note.
- 9. The following symbols apply throughout:
 - means "nil"
 - .. means "negligible" (less than half the last digit shown)

n/a means "not applicable"

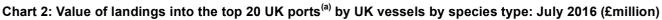
Useful websites

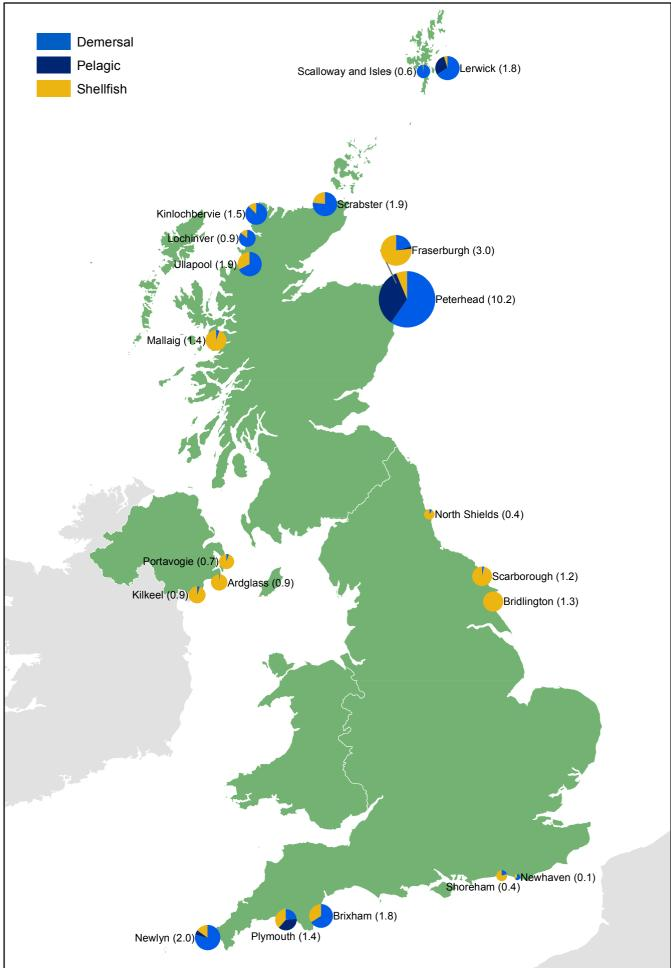
| Marine Management Organisation | www.gov.uk/mmo |
|---------------------------------|---|
| Quota statistics | www.gov.uk/government/statistical-data-sets/quota- use- statistics |
| Effort statistics | www.gov.uk/government/collections/effort-use-statistics |
| Defra | www.defra.gov.uk |
| Marine Scotland | www.scotland.gov.uk/about/directorates/marinescotland |
| DARDNI | www.dardni.gov.uk |
| Welsh Assembly Government | www.wales.gov.uk |
| National Statistics | www.statistics.gov.uk |
| Sea Fish Industry Authority | www.seafish.co.uk |
| European Commission - Fisheries | www.ec.europa.eu/fisheries |
| Eurostat | www.ec.europa.eu/eurostat |
| EU Fleet Register | www.ec.europa.eu/fisheries/fleet |
| FAO Fisheries Department | www.fao.org/fishery |
| ICES | www.ices.dk |
| HMRC Trade Statistics | www.gov.uk/government/organisations/hm-revenue-customs |





^(a)Shows the top 20 major ports based on the quantity of fish landed by UK vessels at each port in 2014. © Copyright Collins Bartholomew 2015





Shows the top 20 major ports based on the value of fish landed by UK vessels at each port in 2014. © Copyright Collins Bartholomew 2015

Table 1: Landings into the UK by UK vessels (summary table)

| | | | January | to July incl | usive | | | | |
|------------------|---------|--------------|---------|--------------|--------------|--------|-----------------|-------|--------|
| | Qua | antity (tonn | es) | Va | alue (£'000s | s) | Price (£/tonne) | | |
| | 2015 | 2016 | Change | 2015 | 2016 | Change | 2015 | 2016 | Change |
| Cod | 9,151 | 10,564 | + 15% | 16,777 | 17,951 | + 7% | 1,835 | 1,917 | + 4% |
| Haddock | 18,912 | 16,896 | - 11% | 25,786 | 23,391 | - 9% | 1,363 | 1,384 | + 2% |
| Hake | 5,511 | 5,904 | + 7% | 12,751 | 14,116 | + 11% | 2,314 | 2,391 | + 3% |
| Monks or Anglers | 8,581 | 9,920 | + 16% | 19,673 | 26,094 | + 33% | 2,293 | 2,630 | + 15% |
| Plaice | 1,758 | 2,134 | + 21% | 1,750 | 2,230 | + 27% | 996 | 1,045 | + 5% |
| Pollack (Lythe) | 1,089 | 1,422 | + 30% | 1,949 | 2,881 | + 48% | 1,798 | 2,026 | + 13% |
| Saithe | 6,262 | 5,888 | - 6% | 5,211 | 5,563 | + 7% | 832 | 945 | + 14% |
| Skates and Rays | 1,516 | 1,362 | - 10% | 1,807 | 1,637 | - 9% | 1,222 | 1,249 | + 2% |
| Sole | 789 | 816 | + 3% | 5,428 | 6,960 | + 28% | 6,925 | 8,549 | + 23% |
| Whiting | 6,757 | 6,677 | - 1% | 7,001 | 6,864 | - 2% | 1,036 | 1,028 | - 1% |
| Other Demersal | 11,138 | 12,204 | + 10% | 24,726 | 27,722 | + 12% | 2,225 | 2,276 | + 2% |
| Demersal | 71,465 | 73,787 | + 3% | 122,860 | 135,409 | + 10% | 1,721 | 1,867 | + 8% |
| Herring | 13,430 | 10,854 | - 19% | 4,945 | 5,605 | + 13% | 368 | 518 | + 41% |
| Mackerel | 44,386 | 50,868 | + 15% | 29,284 | 35,244 | + 20% | 660 | 693 | + 5% |
| Other Pelagic | 15,414 | 14,061 | - 9% | 3,275 | 2,888 | - 12% | 213 | 206 | - 3% |
| Pelagic | 73,230 | 75,782 | + 3% | 37,504 | 43,737 | + 17% | 512 | 577 | + 13% |
| Crabs | 12,494 | 13,439 | + 8% | 17,130 | 19,324 | + 13% | 1,371 | 1,438 | + 5% |
| Nephrops | 15,805 | 18,222 | + 15% | 49,777 | 58,956 | + 18% | 3,150 | 3,235 | + 3% |
| Scallops | 22,999 | 21,107 | - 8% | 37,571 | 38,309 | + 2% | 1,634 | 1,816 | + 11% |
| Other Shellfish | 25,128 | 21,514 | - 14% | 39,788 | 42,524 | + 7% | 1,583 | 1,977 | + 25% |
| Shellfish | 76,426 | 74,282 | - 3% | 144,266 | 159,113 | + 10% | 1,888 | 2,142 | + 13% |
| All Fish | 221,122 | 223,851 | + 1% | 304,630 | 338,259 | + 11% | 1,378 | 1,520 | + 10% |

| | | | Januar | y to July inc | lusive | | | | |
|------------------|---------|---------------|--------|---------------|--------------|--------|-------|------------|--------|
| | Qu | antity (tonne | es) | Va | lue (£'000s | s) | Pric | e (£/tonne | e) |
| | 2015 | 2016 | Change | 2015 | 2016 | Change | 2015 | 2016 | Change |
| Cod | 7,526 | 4,901 | - 35% | 11,623 | 4,300 | - 63% | 1,545 | 1,278 | - 17% |
| Haddock | 672 | -,301 576 | - 14% | 731 | 4,300 379 | - 48% | 1,090 | 948 | - 13% |
| Hake | 2,184 | 1,701 | - 22% | 4,447 | 3,719 | - 16% | 2,056 | 2,194 | + 7% |
| Monks or Anglers | 2,104 | 2,128 | - 14% | 6,630 | 6,465 | - 2% | 2,692 | 3,039 | + 13% |
| Plaice | 9,018 | 7,145 | - 21% | 10,584 | 12,902 | + 22% | 1,174 | 1,806 | + 54% |
| Pollack (Lythe) | 412 | 246 | - 40% | 410 | 480 | + 17% | 1,131 | 1,953 | + 73% |
| Saithe | 1,728 | 1,350 | - 22% | 1,834 | 1,298 | - 29% | 1,064 | 1,000 | - 1% |
| Skates and Rays | 202 | 174 | - 14% | 401 | 377 | - 6% | 2,062 | 2,171 | + 5% |
| Sole | 251 | 281 | + 12% | 1,868 | 2,409 | + 29% | 7,457 | 8,575 | + 15% |
| Whiting | 612 | 343 | - 44% | 503 | 365 | - 27% | 823 | 1,066 | + 30% |
| Other Demersal | 5,089 | 3,365 | - 34% | 7,759 | 8,848 | + 14% | 1,543 | 2,741 | + 78% |
| Demersal | 30,172 | 22,208 | - 26% | 46,789 | 41,544 | - 11% | 1,559 | 2,053 | + 32% |
| | | | | | | | | | |
| Herring | 5,627 | 9,550 | + 70% | 1,839 | 3,595 | + 95% | 327 | 561 | + 71% |
| Mackerel | 66,590 | 61,870 | - 7% | 44,665 | 40,161 | - 10% | 671 | 784 | + 17% |
| Other Pelagic | 22,921 | 29,893 | + 30% | 7,155 | 7,480 | + 5% | 315 | 264 | - 16% |
| Pelagic | 95,138 | 101,313 | + 6% | 53,659 | 51,236 | - 5% | 565 | 596 | + 5% |
| Crabs | 1,315 | 1,470 | + 12% | 1,956 | 2,104 | + 8% | 1,494 | 1,431 | - 4% |
| Nephrops | 126 | 532 | + 322% | 727 | 1,962 | + 170% | 5,775 | 3,690 | - 36% |
| Scallops | 90 | 307 | + 241% | 146 | 415 | + 185% | 1,686 | 1,353 | - 20% |
| Other Shellfish | 3,916 | 1,440 | - 63% | 3,820 | 5,443 | + 42% | 978 | 3,781 | + 287% |
| Shellfish | 5,447 | 3,748 | - 31% | 6,648 | 9,923 | + 49% | 1,225 | 2,648 | + 116% |
| All Fish | 130,757 | 127,269 | - 3% | 107,096 | 102,702 | - 4% | 822 | 934 | + 14% |

Table 2: Landings abroad by UK vessels (summary table)

| | Qua | antity (tonne | es) | | iclusive | 3) | Price (£/tonne) | | |
|------------------|------------------|------------------|--------|------------------|-----------------|--------|-----------------|----------------|--------|
| | 2015 | 2016 | Change | 2015 | 2016 | Change | 2015 | 2016 | Change |
| Cod | 16,677 | 15,465 | - 7% | 28,400 | 22,251 | - 22% | 1,704 | 1,748 | + 3% |
| Haddock | 19,584 | 17,472 | - 11% | 26,517 | 23,771 | - 10% | 1,354 | 1,374 | + 1% |
| Hake | 7,695 | 7,605 | - 1% | 17,198 | 17,835 | + 4% | 2,241 | 2,347 | + 5% |
| Monks or Anglers | 11,060 | 12,048 | + 9% | 26,303 | 32,559 | + 24% | 2,382 | 2,703 | + 13% |
| Plaice | 10,776 | 9,278 | - 14% | 12,334 | 15,132 | + 23% | 1,145 | 1,631 | + 42% |
| Pollack (Lythe) | 1,501 | 1,668 | + 11% | 2,358 | 3,361 | + 43% | 1,631 | 2,016 | + 24% |
| Saithe | 7,990 | 7,239 | - 9% | 7,044 | 6,861 | - 3% | 882 | 963 | + 9% |
| Skates and Rays | 1,718 | 1,536 | - 11% | 2,208 | 2,014 | - 9% | 1,319 | 1,357 | + 3% |
| Sole | 1,040 | 1,097 | + 5% | 7,296 | 9,369 | + 28% | 7,054 | 8,555 | + 21% |
| Whiting | 7,369 | 7,019 | - 5% | 7,504 | 7,229 | - 4% | 1,018 | 1,030 | + 1% |
| Other Demersal | 16,227 | 15,569 | - 4% | 32,485 | 36,569 | + 13% | 2,013 | 2,373 | + 18% |
| Demersal | 101,637 | 95,995 | - 6% | 169,649 | 176,953 | + 4% | 1,673 | 1,908 | + 14% |
| Herring | 19,057 | 20,404 | + 7% | 6,784 | 9,200 | + 36% | 356 | 534 | + 50% |
| Mackerel | 110,975 | 112,738 | + 7 % | 73,949 | 9,200 75,405 | + 30 % | 666 | 739 | + 11% |
| Other Pelagic | 38,336 | 43,953 | + 15% | 10,430 | 10,368 | - 1% | 274 | 245 | - 11% |
| Pelagic | 168,368 | 177,095 | + 5% | 91,162 | 94,972 | + 4% | 542 | 587 | + 8% |
| Crabs | 13,810 | 14,909 | + 8% | 19,086 | 21,428 | + 12% | 1,383 | 1,437 | + 4% |
| Nephrops | 15,931 | 14,909 | + 8% | 50,504 | 60,918 | + 12% | 3,170 | 3,248 | + 4% |
| Scallops | 23,089 | 21,414 | - 7% | 30,304 37,717 | 38,725 | + 21% | 1,634 | 3,240 1,810 | + 11% |
| Other Shellfish | 23,089 29,044 | 21,414 22,954 | - 21% | 43,608 | 47,966 | + 10% | 1,502 | 2,090 | + 39% |
| Shellfish | 81,873 | 78,030 | - 5% | 150,914 | 169,037 | + 12% | 1,844 | 2,167 | + 18% |
| All Fish | 351,878 | 351,120 | - 0% | 411,726 | 440,962 | + 7% | 1,172 | 1,326 | + 13% |

Table 3: Landings into the UK and abroad by UK vessels (summary table)

| Table 4: Landings into the UK by UK vessels |
|---|
|---|

| | | July 2016 | | January to | July 2016 in | clusive |
|------------------------------|----------------------|----------------------|-----------------------|----------------------|-------------------------|-----------------------|
| - | Quantity | Value | Price | Quantity | Value | Price |
| | (tonnes) | (£'000s) | (£/tonne) | (tonnes) | (£'000s) | (£/tonne) |
| Bass | 44 | 483 | 10,988 | 211 | 2,056 | 9,769 |
| Bream | 1 | 4 | 4,001 | 69 | 182 | 2,631 |
| Brill | 26 | 147 | 5,697 | 198 | 1,053 | 5,323 |
| Cod | 1,329 | 2,934 | 2,207 | 10,564 | 17,951 | 1,917 |
| Dogfish | 180 | 42 | 234 | 970 | 219 | 227 |
| Gurnard | 96 | 69 | 718 | 1,003 | 635 | 634 |
| Haddock | 2,425 | 3,189 | 1,315 | 16,896 | 23,391 | 1,384 |
| Hake | 943 | 2,257 | 2,393 | 5,904 | 14,116 | 2,391 |
| Halibut | 14 | 81 | 5,950 | 59 | 402 | 6,888 |
| Lemon Sole | 170 | 610 | 3,578 | 1,383 | 5,680 | 4,106 |
| Ling | 496 | 661 | 1,331 | 3,020 | 3,828 | 1,267 |
| Megrim | 341 | 859 | 2,521 | 2,028 | 5,188 | 2,558 |
| Monks or Anglers | 981 | 2,829 | 2,885 | 9,920 | 26,094 | 2,630 |
| Mullet | 16 | 52 | 3,219 | 110 | 342 | 3,107 |
| Plaice | 435 | 503 | 1,155 | 2,134 | 2,230 | 1,045 |
| Pollack (Lythe) | 85 | 236 | 2,761 | 1,422 | 2,881 | 2,026 |
| Saithe | 683 | 641 | 939 | 5,888 | 5,563 | 945 |
| Sand Eels | 2 | 4 | 1,770 | 10 | 20 | 1,936 |
| Skates and Rays | 167 | 190 | 1,141 | 1,362 | 1,637 | 1,249 |
| Sole | 112 | 1,038 | 9,238 | 816 | 6,960 | 8,549 |
| Turbot | 52 | 435 | 8,426 | 345 | 2,870 | 8,313 |
| Whiting | 682 | 628 | 922 | 6,677 | 6,864 | 1,028 |
| Witch | 45 | 61 | 1,362 | 457 | 541 | 1,182 |
| Other Demersal | 323 | 1,535 | 4,754 | 2,339 | 4,706 | 2,023 |
| Demersal | 9,649 | 19,486 | 2,020 | 73,787 | 135,409 | 1,867 |
| | · | · | · | | · | , |
| Blue Whiting | - | - | n/a | 11,908 | 2,352 | 198 |
| Herring | 8,082 | 4,449 | 550 | 10,854 | 5,605 | 518 |
| Horse Mackerel | 3 | 1 | 356 | 368 | 129 | 351 |
| Mackerel | 460 | 461 | 1,003 | 50,868 | 35,244 | 693 |
| Sardines | 507 | 119 | 235 | 1,689 | 381 | 225 |
| Other Pelagic | | | 477 | 95 | 26 | 304 |
| Pelagic | 9,051 | 5,030 | 556 | 75,782 | 43,737 | 577 |
| Cookloo | 404 | 416 | 1 0 2 0 | 494 | 400 | 1 0 2 2 |
| Cockles | 404 | 416 | 1,029 | 481 | 492 | 1,023 |
| Crabs Cuttlefish | 3,114 | 4,193 | 1,347 | 13,439 | 19,324 | 1,438 |
| | 12 | 36 5 156 | 3,122 | 2,632 | 5,710 | 2,169 |
| Lobsters | 488 | 5,156 | 10,567 | 1,370 | 15,936 | 11,635 |
| Mussels | - | - | n/a | - | - | n/a |
| Nephrops | 4,376 | 13,261 | 3,030 | 18,222 | 58,956 | 3,235 |
| Oysters | - | - | n/a | 5 | 9 | 1,947 |
| Scallops | 3,333 | 5,523 | 1,657 | 21,107 | 38,309 | 1,816 |
| Shrimps and Prawns | 14 | 55 655 | 4,006 | 60 427 | 231 | 3,818 |
| Squid Whalka | 111 | 655 | 5,896 | 427 | 2,062 | 4,826 |
| Whelks Other Shellfish | 2,271 | 2,325 | 1,024 | 15,967 | 15,920 | 997 |
| Other Shellfish Shellfish | 134 14,257 | 528 32,149 | 3,938 2,255 | 572 74,282 | 2,163 159,113 | 3,783 2,142 |
| | | | | | | |
| All Fish | 32,958 | 56,665 | 1,719 | 223,851 | 338,259 | 1,520 |

| | | July 2016 | | January to | July 2016 in | clusive |
|--------------------|----------|-----------|-----------|------------|--------------|-----------|
| - | Quantity | Value | Price | Quantity | Value | Price |
| | (tonnes) | (£'000s) | (£/tonne) | (tonnes) | (£'000s) | (£/tonne) |
| Bass | 38 | 416 | 11,060 | 184 | 1,772 | 9,688 |
| Bream | | 2 | 3,969 | 11 | 39 | 3,562 |
| Brill | 5 | 26 | 4,951 | 32 | 151 | 4,780 |
| Cod | 33 | 72 | 2,172 | 382 | 764 | 2,023 |
| Dogfish | 41 | 10 | 246 | 232 | 56 | 243 |
| Gurnard | 5 | 3 | 731 | 48 | 41 | 859 |
| Haddock | 4 | 8 | 1,909 | 45 | 72 | 1,594 |
| Hake | | 1 | 2,232 | 1 | 2 | 2,018 |
| Halibut | 1 | 4 | 6,726 | 3 | 26 | 7,583 |
| Lemon Sole | 12 | 42 | 3,376 | 168 | 667 | 3,980 |
| Ling | 3 | 6 | 1,897 | 56 | 68 | 1,205 |
| Megrim | 3 | 7 | 2,373 | 7 | 14 | 1,990 |
| Monks or Anglers | 22 | 72 | 3,319 | 150 | 473 | 3,164 |
| Mullet | 13 | 32 | 2,429 | 51 | 135 | 2,653 |
| Plaice | 66 | 69 | 1,035 | 367 | 378 | 1,030 |
| Pollack (Lythe) | 50 | 143 | 2,855 | 523 | 1,077 | 2,058 |
| Saithe | 3 | 3 | 961 | 20 | 18 | 887 |
| Sand Eels | 2 | 4 | 1,770 | 10 | 20 | 1,936 |
| Skates and Rays | 43 | 62 | 1,453 | 341 | 496 | 1,471 |
| Sole | 51 | 357 | 6,936 | 269 | 1,849 | 6,905 |
| Turbot | 11 | 89 | 7,931 | 52 | 408 | 7,919 |
| Whiting | 44 | 24 | 557 | 301 | 188 | 624 |
| Witch | | | 1,077 | 1 | 1 | 1,178 |
| Other Demersal | 81 | 1,064 | 13,207 | 303 | 1,658 | 5,505 |
| Demersal | 532 | 2,516 | 4,731 | 3,557 | 10,374 | 2,928 |
| Blue Whiting | - | - | n/a | - | - | n/a |
| Herring | | | 1,108 | 89 | 35 | 541 |
| Horse Mackerel | 1 | | 388 | 1 | 1 | 605 |
| Mackerel | 429 | 439 | 1,026 | 686 | 749 | 1,092 |
| Sardines | 40 | 14 | 349 | 261 | 95 | 364 |
| Other Pelagic | | | 477 | 22 | 6 | 407 |
| Pelagic | 469 | 454 | 967 | 1,060 | 886 | 862 |
| Cockles | 4 | 4 | 1,010 | 7 | 8 | 1,159 |
| Crabs | 1,269 | 1,758 | 1,385 | 5,448 | 7,709 | 1,415 |
| Cuttlefish | 8 | 27 | 3,299 | 775 | 1,580 | 2,039 |
| Lobsters | 348 | 3,677 | 10,576 | 899 | 10,228 | 11,384 |
| Mussels | - | - | n/a | - | - | n/a |
| Nephrops | 592 | 2,430 | 4,104 | 2,062 | 10,018 | 4,859 |
| Oysters | - | - | n/a | 5 | 9 | 1,947 |
| Scallops | 223 | 408 | 1,831 | 1,572 | 3,410 | 2,172 |
| Shrimps and Prawns | 2 | 14 | 5,916 | 9 | 58 | 6,152 |
| Squid | 4 | 22 | 5,049 | 16 | 95 | 6,105 |
| Whelks | 1,271 | 1,317 | 1,036 | 7,935 | 7,925 | 999 |
| Other Shellfish | 123 | 491 | 3,974 | 429 | 1,848 | 4,308 |
| Shellfish | 3,845 | 10,147 | 2,639 | 19,157 | 42,889 | 2,239 |
| All Fish | 4,846 | 13,117 | 2,707 | 23,774 | 54,149 | 2,282 |

Table 4a: Landings into the UK by UK vessels - 10 metres and under in length

| | | July 2016 | | January to | July 2016 in | clusive |
|--------------------|----------|-----------|-----------|------------|--------------|-----------|
| - | Quantity | Value | Price | Quantity | Value | Price |
| | (tonnes) | (£'000s) | (£/tonne) | (tonnes) | (£'000s) | (£/tonne) |
| Bass | 6 | 67 | 10,560 | 28 | 284 | 10,304 |
| Bream | | 2 | 4,032 | 58 | 142 | 2,453 |
| Brill | 21 | 121 | 5,889 | 166 | 902 | 5,426 |
| Cod | 1,297 | 2,862 | 2,208 | 10,182 | 17,187 | 1,913 |
| Dogfish | 139 | 32 | 231 | 738 | 163 | 222 |
| Gurnard | 92 | 66 | 717 | 955 | 593 | 623 |
| Haddock | 2,421 | 3,181 | 1,314 | 16,851 | 23,320 | 1,384 |
| Hake | 943 | 2,256 | 2,393 | 5,903 | 14,114 | 2,391 |
| Halibut | 13 | 76 | 5,911 | 55 | 376 | 6,844 |
| Lemon Sole | 158 | 568 | 3,594 | 1,216 | 5,013 | 4,124 |
| Ling | 493 | 655 | 1,327 | 2,964 | 3,760 | 1,269 |
| Megrim | 338 | 852 | 2,523 | 2,021 | 5,174 | 2,560 |
| Monks or Anglers | 959 | 2,757 | 2,875 | 9,770 | 25,621 | 2,622 |
| Mullet | 3 | 20 | 6,645 | 59 | 206 | 3,500 |
| Plaice | 369 | 434 | 1,177 | 1,767 | 1,852 | 1,048 |
| Pollack (Lythe) | 35 | 93 | 2,627 | 898 | 1,804 | 2,008 |
| Saithe | 680 | 639 | 939 | 5,868 | 5,545 | 945 |
| Sand Eels | - | - | n/a | - | - | n/a |
| Skates and Rays | 124 | 127 | 1,032 | 1,021 | 1,142 | 1,173 |
| Sole | 61 | 682 | 11,179 | 547 | 5,111 | 9,354 |
| Turbot | 40 | 346 | 8,563 | 294 | 2,462 | 8,382 |
| Whiting | 638 | 604 | 947 | 6,376 | 6,676 | 1,047 |
| Witch | 45 | 61 | 1,362 | 456 | 539 | 1,182 |
| Other Demersal | 242 | 471 | 1,943 | 2,037 | 3,049 | 1,505 |
| Demersal | 9,117 | 16,970 | 1,862 | 70,230 | 125,035 | 1,813 |
| Blue Whiting | - | - | n/a | 11,908 | 2,352 | 198 |
| Herring | 8,081 | 4,448 | 550 | 10,765 | 5,570 | 517 |
| Horse Mackerel | 2 | 1 | 346 | 367 | 128 | 351 |
| Mackerel | 31 | 22 | 691 | 50,181 | 34,495 | 687 |
| Sardines | 467 | 105 | 225 | 1,428 | 286 | 200 |
| Other Pelagic | - | - | n/a | 73 | 20 | 284 |
| Pelagic | 8,582 | 4,576 | 533 | 74,722 | 42,851 | 573 |
| Cockles | 401 | 412 | 1,029 | 474 | 484 | 1,021 |
| Crabs | 1,845 | 2,435 | 1,320 | 7,990 | 11,615 | 1,454 |
| Cuttlefish | 4 | 10 | 2,712 | 1,857 | 4,130 | 2,224 |
| Lobsters | 140 | 1,479 | 10,545 | 471 | 5,708 | 12,114 |
| Mussels | - | - | n/a | - | - | n/a |
| Nephrops | 3,784 | 10,831 | 2,863 | 16,160 | 48,938 | 3,028 |
| Oysters | - | - | n/a | - | - | n/a |
| Scallops | 3,110 | 5,115 | 1,645 | 19,535 | 34,899 | 1,788 |
| Shrimps and Prawns | 11 | 41 | 3,600 | 51 | 173 | 3,391 |
| Squid | 107 | 633 | 5,931 | 412 | 1,967 | 4,778 |
| Whelks | 1,000 | 1,009 | 1,009 | 8,032 | 7,995 | 995 |
| Other Shellfish | 11 | 37 | 3,525 | 143 | 315 | 2,208 |
| Shellfish | 10,412 | 22,002 | 2,113 | 55,125 | 116,224 | 2,109 |
| All Fish | 28,112 | 43,548 | 1,549 | 200,078 | 284,110 | 1,429 |

Table 4b: Landings into the UK by UK vessels - over 10 metres in length

| Table 5: Landin | ngs abroad | by UK | vessels |
|-----------------|------------|-------|---------|
|-----------------|------------|-------|---------|

| _ | | July 2016 | | January to | July 2016 in | clusive |
|--------------------|------------|-----------|--------------|------------|--------------|-----------------------|
| _ | Quantity | Value | Price | Quantity | Value | Price |
| | (tonnes) | (£'000s) | (£/tonne) | (tonnes) | (£'000s) | (£/tonne) |
| Bass | - | - | n/a | 9 | 115 | 13,044 |
| Bream | | | 4,515 | 74 | 69 | 944 |
| Brill | 3 | 15 | 5,158 | 67 | 320 | 4,783 |
| Cod | 46 | 104 | 2,267 | 4,901 | 4,300 | 1,278 |
| Dogfish | - | - | n/a | 19 | 15 | 754 |
| Gurnard | 10 | 5 | 526 | 330 | 480 | 1,452 |
| Haddock | 11 | 11 | 1,035 | 576 | 379 | 948 |
| Hake | 195 | 539 | 2,768 | 1,701 | 3,719 | 2,194 |
| Halibut | | 1 | 6,487 | 7 | 24 | 4,652 |
| Lemon Sole | 30 | 82 | 2,786 | 204 | 677 | 3,323 |
| Ling | 52 | 72 | 1,404 | 285 | 342 | 1,200 |
| Megrim | 70 | 226 | 3,220 | 951 | 3,027 | 3,182 |
| Monks or Anglers | 89 | 276 | 3,100 | 2,128 | 6,465 | 3,039 |
| Mullet | | | 1,822 | 331 | 1,753 | 5,291 |
| Plaice | 1,398 | 1,798 | 1,286 | 7,145 | 12,902 | 1,806 |
| Pollack (Lythe) | 2 | 7 | 2,923 | 246 | 480 | 1,953 |
| Saithe | 154 | 133 | 865 | 1,350 | 1,298 | 1,051 |
| Sand Eels | 104 | 100 | n/a | 1,000 | 1,230 | n/a |
| Skates and Rays | 5 | 5 | 1,002 | 174 | 377 | 2,171 |
| Sole | 10 | 90 | 9,049 | 281 | 2,409 | 8,575 |
| | 10 | 90 117 | | 129 | 2,409 | |
| Turbot | | | 7,198 903 | | 365 | 7,088 |
| Whiting | 1 7 | 1 | | 343 | | 1,066 |
| Witch | | 15 | 2,102 | 138 | 332 | 2,403 |
| Other Demersal | 36 | 56 | 1,539 | 821 | 784 | 1,142 |
| Demersal | 2,137 | 3,556 | 1,665 | 22,208 | 41,544 | 2,053 |
| Blue Whiting | - | - | n/a | 26,319 | 6,125 | 245 |
| Herring | 4,100 | 505 | 499 | 9,550 | 3,595 | 561 |
| Horse Mackerel | - | - | n/a | 3,509 | 1,345 | 423 |
| Mackerel | 169 | 5 | 438 | 61,870 | 40,161 | 784 |
| Sardines | - | - | n/a | 45 | 7 | 162 |
| Other Pelagic | - | - | n/a | 19 | 2 | 87 |
| Pelagic | 4,269 | 510 | 498 | 101,313 | 51,236 | 596 |
| Cockles | _ | _ | n/a | _ | _ | n/a |
| Crabs | 334 | 479 | 1,433 | 1,470 | 2,104 | 1,431 |
| Cuttlefish | - | - | n/a | 12 | 37 | 3,209 |
| Lobsters | 2 | 16 | 9,026 | 9 | 81 | 9,106 |
| Mussels | - | - | n/a | 5 | - | n/a |
| Nephrops | 143 | 600 | 4,191 | 532 | 1,962 | 3,690 |
| Oysters | 145 | 000 | n/a | 552 | 1,302 | 0,030 n/a |
| Scallops | 23 | 37 | 1,613 | 307 | 415 | 1,353 |
| Shrimps and Prawns | 20 | 57 | n/a | 507 | 415 | n/a |
| Squid | - | 3 | 1,711 | - 1,269 | - 5,064 | 3,990 |
| Whelks | 15 | 15 | 987 | 84 | 5,004 82 | 3,990 984 |
| Other Shellfish | 3 | 3 | 1,188 | 66 | 02 178 | 2,692 |
| Shellfish | 521 | 1,152 | 2,212 | 3,748 | 9,923 | 2,092 2,648 |
| All Fish | 6,927 | 5,218 | 1,418 | 127,269 | 102,702 | 934 |

| | | July 2016 | | January to | o July 2016 in | clusive |
|--------------------|-------------|---------------|-----------------------|---------------|----------------|--------------|
| - | Quantity | Value | Price | Quantity | Value | Price |
| | (tonnes) | (£'000s) | (£/tonne) | (tonnes) | (£'000s) | (£/tonne) |
| Bass | 44 | 483 | 10,988 | 220 | 2,172 | 9,901 |
| Bream | 1 | 4 | 4,051 | 143 | 251 | 1,761 |
| Brill | 29 | 163 | 5,641 | 265 | 1,373 | 5,186 |
| Cod | 1,375 | 3,038 | 2,209 | 15,465 | 22,251 | 1,748 |
| Dogfish | 180 | 42 | 234 | 989 | 234 | 238 |
| Gurnard | 107 | 74 | 699 | 1,333 | 1,115 | 837 |
| Haddock | 2,436 | 3,200 | 1,314 | 17,472 | 23,771 | 1,374 |
| Hake | 1,138 | 2,796 | 2,457 | 7,605 | 17,835 | 2,347 |
| Halibut | 14 | 82 | 5,956 | 66 | 427 | 6,703 |
| Lemon Sole | 200 | 692 | 3,461 | 1,587 | 6,356 | 4,006 |
| Ling | 548 | 733 | 1,338 | 3,305 | 4,170 | 1,262 |
| Megrim | 411 | 1,085 | 2,641 | 2,979 | 8,214 | 2,757 |
| Monks or Anglers | 1,070 | 3,106 | 2,903 | 12,048 | 32,559 | 2,703 |
| Mullet | 16 | 52 | 3,212 | 441 | 2,094 | 4,747 |
| Plaice | 1,834 | 2,301 | 1,255 | 9,278 | 15,132 | 1,631 |
| Pollack (Lythe) | 88 | 242 | 2,765 | 1,668 | 3,361 | 2,016 |
| Saithe | 837 | 774 | 926 | 7,239 | 6,861 | 963 |
| Sand Eels | 2 | 4 | 1,770 | 10 | 20 | 1,936 |
| Skates and Rays | 172 | 195 | 1,137 | 1,536 | 2,014 | 1,357 |
| Sole | 122 | 1,128 | 9,222 | 1,097 | 9,369 | 8,555 |
| Turbot | 68 | 552 | 8,131 | 474 | 3,782 | 7,981 |
| Whiting | 683 | 629 | 922 | 7,019 | 7,229 | 1,030 |
| Witch | 52 | 76 | 1,463 | 595 | 872 | 1,465 |
| Other Demersal | 359 | 1,590 | 4,430 | 3,160 | 5,490 | 1,823 |
| Demersal | 11,786 | 23,042 | 1,956 | 95,995 | 176,953 | 1,908 |
| Blue Whiting | - | - | n/a | 38,227 | 8,477 | 229 |
| Herring | 12,182 | 4,954 | 545 | 20,404 | 9,200 | 534 |
| Horse Mackerel | 3 | 1 | 356 | 3,877 | 1,475 | 416 |
| Mackerel | 629 | 466 | 989 | 112,738 | 75,405 | 739 |
| Sardines | 507 | 119 | 235 | 1,735 | 388 | 224 |
| Other Pelagic | | | 477 | 114 | 28 | 264 |
| Pelagic | 13,321 | 5,540 | 550 | 177,095 | 94,972 | 587 |
| Cockles | 404 | 416 | 1,029 | 481 | 492 | 1,023 |
| Crabs | 3,448 | 4,671 | 1,355 | 14,909 | 21,428 | 1,437 |
| Cuttlefish | 12 | 36 | 3,122 | 2,644 | 5,747 | 2,174 |
| Lobsters | 490 | 5,172 | 10,561 | 1,379 | 16,017 | 11,619 |
| Mussels | | | n/a | 1,075 | - | n/a |
| Nephrops | 4,519 | 13,861 | 3,067 | 18,754 | 60,918 | 3,248 |
| Oysters | 4,010 | 10,001 | n/a | 5 | 9 | 1,947 |
| Scallops | 3,356 | 5,560 | 1,657 | 21,414 | 38,725 | 1,810 |
| Shrimps and Prawns | 3,350 14 | 55 | 4,006 | 60 | 231 | 3,818 |
| Squid | 14 | 658 | 4,000 5,842 | 1,697 | 7,126 | 4,200 |
| Whelks | 2,286 | 2,340 | 1,024 | 16,051 | 16,002 | 4,200 997 |
| Other Shellfish | 2,200 | 2,340 | 3,888 | 638 | 2,341 | 3,670 |
| Shellfish | 14,779 | 33,301 | 3,888 2,253 | 78,030 | 169,037 | 2,167 |
| All Fish | 39,885 | 61,883 | 1,689 | 351,120 | 440,962 | 1,326 |

Table 6: Landings into the UK and abroad by UK vessels

| - | Januarv to Ju | | | | 2016 inclus | sive | July 2016 inclusive | | | | |
|--------------------|---------------|----------|----------|----------|-------------|----------|---------------------|----------|--|--|--|
| | Bridlin | gton | Brixh | - | Leigh-o | | Newh | aven | | | |
| | Quantity | Value | Quantity | Value | Quantity | Value | Quantity | Value | | | |
| | (tonnes) | (£'000s) | (tonnes) | (£'000s) | (tonnes) | (£'000s) | (tonnes) | (£'000s) | | | |
| Bass | | 1 | 11 | 118 | 2 | 18 | 9 | 82 | | | |
| Bream | - | - | 5 | 11 | - | - | 1 | 1 | | | |
| Brill | | | 81 | 456 | | 2 | 3 | 13 | | | |
| Cod | 1 | 1 | 19 | 52 | 5 | 8 | 9 | 20 | | | |
| Dogfish | | | 355 | 83 | 13 | 3 | 17 | 6 | | | |
| Gurnard | - | - | 311 | 240 | 1 | 1 | 6 | 8 | | | |
| Haddock | - | - | 11 | 21 | - | - | - | - | | | |
| Hake | - | - | 1 | 1 | | | - | - | | | |
| Halibut | | | | | - | - | - | - | | | |
| Lemon Sole | - | - | 332 | 1,434 | | | 4 | 12 | | | |
| Ling | | | 12 | 11 | - | - | | | | | |
| Megrim | - | - | 5 | 12 | - | - | - | - | | | |
| Monks or Anglers | - | - | 356 | 908 | | | | 1 | | | |
| Mullet | | | 12 | 52 | | | 4 | 14 | | | |
| Plaice | - | - | 461 | 599 | 5 | 6 | 87 | 95 | | | |
| Pollack (Lythe) | - | - | 76 | 153 | - | - | 5 | 9 | | | |
| Saithe | - | - | | | - | - | | | | | |
| Sand Eels | - | - | - | - | - | - | - | - | | | |
| Skates and Rays | | | 114 | 161 | 2 | 3 | 13 | 17 | | | |
| Sole | | 2 | 209 | 2,117 | 7 | 45 | 35 | 252 | | | |
| Turbot | - | - | 86 | 779 | 1 | 4 | 2 | 16 | | | |
| Whiting | - | - | 105 | 54 | 1 | 1 | 4 | 2 | | | |
| Witch | - | - | | | - | - | - | - | | | |
| Other Demersal | 1 | 5 | 353 | 229 | 3 | 4 | 20 | 10 | | | |
| Demersal | 2 | 9 | 2,916 | 7,491 | 39 | 95 | 220 | 561 | | | |
| Blue Whiting | - | - | - | - | - | - | - | - | | | |
| Herring | - | - | 51 | 11 | 12 | 3 | | | | | |
| Horse Mackerel | - | - | | | - | - | 2 | | | | |
| Mackerel | | | 9 | 9 | - | - | 2 | 2 | | | |
| Sardines | - | - | | | - | - | | | | | |
| Other Pelagic | - | - | 12 | 4 | 1 | | | | | | |
| Pelagic | | | 72 | 24 | 13 | 3 | 4 | 3 | | | |
| Cockles | - | - | - | - | 189 | 164 | - | - | | | |
| Crabs | 995 | 1,148 | 55 | 104 | - | - | 5 | 3 | | | |
| Cuttlefish | - | - | 1,330 | 3,030 | | 1 | 7 | 14 | | | |
| Lobsters | 183 | 2,193 | 4 | 44 | | 1 | 2 | 23 | | | |
| Mussels | - | - | - | - | - | - | - | - | | | |
| Nephrops | - | - | - | - | - | - | - | - | | | |
| Oysters | - | - | - | - | 2 | 1 | - | - | | | |
| Scallops | - | - | 1,428 | 3,125 | - | - | 74 | 128 | | | |
| Shrimps and Prawns | - | - | - | - | - | - | - | - | | | |
| Squid | - | - | 27 | 179 | | 1 | 1 | 6 | | | |
| Whelks | 581 | 518 | 451 | 482 | 28 | 25 | 96 | 102 | | | |
| Other Shellfish | - | - | 57 | 41 | - | - | | | | | |
| Shellfish | 1,758 | 3,859 | 3,350 | 7,005 | 219 | 193 | 184 | 275 | | | |
| All Fish | 1,760 | 3,868 | 6,339 | 14,520 | 271 | 290 | 408 | 839 | | | |

Table 7a: Landings by UK vessels into major ports in England

| | January to July 2010 | | | | | 2016 inclusive | | | | |
|--------------------|----------------------|--------|----------|----------|-----------|----------------|----------|----------|--|--|
| | New | yn | North S | - | , Plym | | Scarbo | orough | | |
| | Quantity | Value | Quantity | Value | Quantity | Value | Quantity | Value | | |
| | (tonnes) | | (tonnes) | (£'000s) | (tonnes) | (£'000s) | (tonnes) | (£'000s) | | |
| Bass | 7 | 67 | | | 11 | 129 | | 3 | | |
| Bream | | 3 | - | - | 1 | 2 | - | - | | |
| Brill | 35 | 226 | 2 | 4 | 13 | 84 | 4 | 10 | | |
| Cod | 129 | 292 | 18 | 30 | 17 | 51 | 21 | 37 | | |
| Dogfish | 48 | 9 | - | - | 53 | 11 | 1 | | | |
| Gurnard | 92 | 86 | 72 | 26 | 54 | 48 | 20 | 9 | | |
| Haddock | 169 | 321 | 15 | 10 | 29 | 65 | 2 | 2 | | |
| Hake | 670 | 1,421 | 1 | 2 | 15 | 2 | | | | |
| Halibut | | | 3 | 22 | | | 1 | 12 | | |
| Lemon Sole | 173 | 757 | 16 | 27 | 225 | 1,019 | 5 | 6 | | |
| Ling | 99 | 115 | 1 | 1 | 23 | 25 | | | | |
| Megrim | 446 | 1,067 | | | 5 | 8 | - | - | | |
| Monks or Anglers | 1,065 | 2,878 | 24 | 58 | 147 | 400 | 3 | 7 | | |
| Mullet | 16 | 68 | 3 | 4 | 13 | 59 | 1 | 2 | | |
| Plaice | 53 | 88 | 27 | 18 | 73 | 109 | 27 | 18 | | |
| Pollack (Lythe) | 452 | 979 | | | 90 | 188 | 1 | 1 | | |
| Saithe | 20 | 25 | | | | | | | | |
| Sand Eels | 9 | 18 | - | - | - | - | - | - | | |
| Skates and Rays | 196 | 236 | 4 | 2 | 33 | 51 | 3 | 4 | | |
| Sole | 170 | 1,615 | 1 | 5 | 39 | 392 | 3 | 16 | | |
| Turbot | 117 | 991 | 8 | 42 | 15 | 147 | 7 | 35 | | |
| Whiting | 99 | 93 | 155 | 101 | 91 | 87 | 38 | 32 | | |
| Witch | 20 | 23 | 3 | 3 | | | | | | |
| Other Demersal | 242 | 514 | | | 90 | 127 | 1 | 1 | | |
| Demersal | 4,325 | 11,893 | 354 | 357 | 1,036 | 3,007 | 139 | 196 | | |
| Blue Whiting | - | - | - | - | - | - | - | - | | |
| Herring | 237 | 22 | 1 | 1 | 1,044 | 514 | - | - | | |
| Horse Mackerel | 1 | | | | 359 | 125 | - | - | | |
| Mackerel | 206 | 161 | 8 | 12 | 507 | 333 | | | | |
| Sardines | 1,204 | 217 | - | - | 311 | 93 | - | - | | |
| Other Pelagic | , 1 | | | | | | - | - | | |
| Pelagic | 1,649 | 400 | 10 | 13 | 2,221 | 1,065 | | | | |
| Cockles | - | - | - | - | - | - | - | - | | |
| Crabs | 403 | 631 | 54 | 63 | 234 | 335 | 277 | 319 | | |
| Cuttlefish | 271 | 587 | | | 187 | 415 | - | - | | |
| Lobsters | 25 | 284 | 5 | 61 | 5 | 45 | 62 | 788 | | |
| Mussels | - | - | - | - | - | - | - | - | | |
| Nephrops | 358 | 1,326 | 537 | 1,781 | - | - | 337 | 906 | | |
| Oysters | - | - | - | - | - | - | - | - | | |
| Scallops | 100 | 212 | - | - | 1,052 | 2,167 | 317 | 699 | | |
| Shrimps and Prawns | - | - | - | - | - | - | - | - | | |
| Squid | 2 | 21 | 2 | 10 | 7 | 53 | | 1 | | |
| Whelks | - | - | - | - | | | 13 | 12 | | |
| Other Shellfish | 23 | 75 | | 1 | 12 | 16 | - | - | | |
| Shellfish | 1,182 | 3,135 | 599 | 1,915 | 1,498 | 3,031 | 1,007 | 2,724 | | |
| All Fish | 7,156 | 15,429 | 963 | 2,284 | 4,755 | 7,102 | 1,146 | 2,920 | | |

Table 7a: Landings by UK vessels into major ports in England (cont.)

| 0 | 5 | Janu | ary to July | · 2016 inclu | sive | () |
|--------------------|-----------|-----------|---------------|-----------------|------------------------------|---------------|
| | Shore | | Others E | | Total Er | ngland |
| | Quantity | Value | Quantity | Value | Quantity | Value |
| | (tonnes) | (£'000s) | (tonnes) | (£'000s) | (tonnes) | (£'000s) |
| Bass | 5 | 49 | 139 | 1,379 | () | 1,846 |
| Bream | 50 | 122 | 10 | 36 | 67 | 175 |
| Brill | 8 | 40 | 35 | 162 | 181 | 999 |
| Cod | 6 | 13 | 1,470 | 574 | 1,696 | 1,079 |
| Dogfish | 23 | 5 | 204 | 46 | 712 | 164 |
| Gurnard | 13 | 13 | 66 | 60 | 636 | 491 |
| Haddock | | 10 | 83 | 167 | 309 | 584 |
| Hake | •• | | 12 | 28 | 700 | 1,454 |
| Halibut | | | 3 | 20 | 7 | 54 |
| Lemon Sole | 5 | 20 | 202 | 860 | , 962 | 4,136 |
| Ling | | | 67 | 71 | 201 | 224 |
| Megrim | - | | 13 | 25 | 468 | 1,112 |
| Monks or Anglers | - 3 | - 7 | 190 | 578 | 1,788 | 4,837 |
| | 10 | | 41 | 109 | 101 | 4,837 |
| Mullet | | 17 | | | | |
| Plaice | 78 | 79 | 391 | 411 | 1,202 | 1,424 |
| Pollack (Lythe) | 1 | 3 | 464 | 895 | 1,088 | 2,229 |
| Saithe | | | 2 | 2 | 23 | 28 |
| Sand Eels | - | - | 2 | 1 | 10 | 20 |
| Skates and Rays | 24 | 32 | 490 | 597 | 879 | 1,104 |
| Sole | 38 | 288 | 305 | 2,173 | 808 | 6,905 |
| Turbot | 4 | 30 | 67 | 515 | 305 | 2,559 |
| Whiting | 2 | 1 | 362 | 249 | 856 | 619 |
| Witch | | | 2 | 2 | 26 | 28 |
| Other Demersal | 25 | 13 | 247 | 279 | 983 | 1,182 |
| Demersal | 296 | 734 | 4,866 | 9,237 | 14,193 | 33,579 |
| Blue Whiting | - | - | - | - | - | - |
| Herring | | | 148 | 44 | 1,493 | 595 |
| Horse Mackerel | 1 | | 1 | 1 | 364 | 127 |
| Mackerel | 1 | 2 | 147 | 222 | 881 | 741 |
| Sardines | | | 173 | 71 | 1,689 | 381 |
| Other Pelagic | | | 81 | 22 | 95 | 26 |
| Pelagic | 3 | 2 | 550 | 359 | 4,522 | 1,870 |
| Cockles | - | - | 291 | 327 | 480 | 491 |
| Crabs | 7 | 8 | 4,557 | 6,775 | 6,586 | 9,384 |
| Cuttlefish | 109 | 239 | 726 | 1,420 | 2,630 | 5,706 |
| Lobsters | 2 | 24 | 574 | 6,531 | 862 | 9,994 |
| Mussels | - | - | - | , _ | - | - |
| Nephrops | - | - | 528 | 1,940 | 1,760 | 5,952 |
| Oysters | - | - | 2 | 8 | 5 | 9 |
| Scallops | 57 | 115 | 2,301 | 4,125 | 5,329 | 10,571 |
| Shrimps and Prawns | - | - | 2,001 | 227 | 59 | 227 |
| Squid | | 3 | 12 | 80 | 52 | 353 |
| Whelks | 1,001 | 1,090 | 7,683 | 7,517 | 9,852 | 9,745 |
| Other Shellfish | 1,001 | 1,000 | 116 | 328 | 9,002 208 | 460 |
| Shellfish | 1,176 | 1,479 | 16,849 | 29,276 | 20 8 27,822 | 52,893 |
| All Fish | 1,475 | 2,216 | 22,265 | 38,873 | 46,538 | 88,342 |

Table 7a: Landings by UK vessels into major ports in England (cont.)

| - | | Janu | ary to July | - 2016 inclu | sivo | |
|--------------------|----------|----------|-------------|-----------------|----------|----------|
| | Holyh | | Others | | Total V | Vales |
| | Quantity | Value | Quantity | Value | Quantity | Value |
| | (tonnes) | (£'000s) | (tonnes) | (£'000s) | (tonnes) | (£'000s) |
| Bass | | | 26 | 209 | 26 | 209 |
| Bream | - | - | | | | |
| Brill | - | - | 1 | 5 | 1 | 5 |
| Cod | | | 7 | 14 | 7 | 14 |
| Dogfish | - | - | 18 | 6 | 18 | 6 |
| Gurnard | - | - | 1 | 1 | 1 | 1 |
| Haddock | - | - | 1 | 1 | 1 | 1 |
| Hake | - | - | 59 | 117 | 59 | 117 |
| Halibut | - | - | - | - | - | - |
| Lemon Sole | | | 4 | 8 | 4 | 8 |
| Ling | - | - | 4 | 5 | 4 | 5 |
| Megrim | - | - | 192 | 657 | 192 | 657 |
| Monks or Anglers | - | 1 | 164 | 580 | 164 | 581 |
| Mullet | | | 4 | 9 | 4 | 9 |
| Plaice | - | - | 2 | 3 | 2 | 3 |
| Pollack (Lythe) | - | - | 2 | 3 | 2 | 3 |
| Saithe | - | - | 1 | 1 | 1 | 1 |
| Sand Eels | - | - | - | - | - | - |
| Skates and Rays | | | 85 | 110 | 85 | 110 |
| Sole | | | 4 | 32 | 4 | 32 |
| Turbot | - | - | 1 | 11 | 1 | 11 |
| Whiting | - | - | | | | |
| Witch | - | - | 21 | 54 | 21 | 54 |
| Other Demersal | - | - | 38 | 57 | 38 | 57 |
| Demersal | | 2 | 635 | 1,883 | 635 | 1,885 |
| Blue Whiting | - | - | - | - | - | - |
| Herring | - | - | | | | |
| Horse Mackerel | - | - | - | - | - | - |
| Mackerel | - | - | | | | |
| Sardines | - | - | - | - | - | - |
| Other Pelagic | - | - | - | - | - | - |
| Pelagic | - | - | | | | |
| Cockles | - | - | 1 | 1 | 1 | 1 |
| Crabs | | | 247 | 280 | 247 | 280 |
| Cuttlefish | - | - | 1 | 3 | 1 | 3 |
| Lobsters | 8 | 95 | 81 | 916 | 89 | 1,012 |
| Mussels | - | - | - | - | - | - |
| Nephrops | - | - | 3 | 11 | 3 | 11 |
| Oysters | - | - | - | - | - | - |
| Scallops | 1,167 | 1,048 | 314 | 629 | 1,482 | 1,677 |
| Shrimps and Prawns | - | - | 1 | 2 | 1 | 2 |
| Squid | - | - | 3 | 3 | 3 | 3 |
| Whelks | 595 | 613 | 3,521 | 3,735 | 4,117 | 4,348 |
| Other Shellfish | - | - | 25 | 280 | 25 | 280 |
| Shellfish | 1,771 | 1,757 | 4,197 | 5,861 | 5,968 | 7,618 |
| All Fish | 1,771 | 1,759 | 4,832 | 7,745 | 6,603 | 9,503 |

Table 7b: Landings by UK vessels into major ports in Wales

| | | | Janu | arv to Julv | 2016 inclus | sive | | |
|--------------------|----------|----------|----------|-------------|-------------|----------|----------|----------|
| | Fraser | ourgh | Kinloch | | Kirkcud | | Lerw | /ick |
| | Quantity | Value | Quantity | Value | Quantity | Value | Quantity | Value |
| | (tonnes) | (£'000s) | (tonnes) | (£'000s) | (tonnes) | (£'000s) | (tonnes) | (£'000s) |
| Bass | - | - | - | - | - | - | - | - |
| Bream | - | - | - | - | - | - | - | - |
| Brill | 1 | 5 | | | | 1 | | 2 |
| Cod | 240 | 412 | 340 | 671 | - | - | 1,140 | 2,150 |
| Dogfish | 39 | 10 | 1 | | - | - | - | - |
| Gurnard | 120 | 49 | 29 | 12 | - | - | 9 | 3 |
| Haddock | 1,017 | 1,083 | 1,009 | 1,434 | - | - | 961 | 1,345 |
| Hake | 64 | 72 | 250 | 473 | - | - | 101 | 143 |
| Halibut | 9 | 57 | 4 | 28 | - | - | 2 | 20 |
| Lemon Sole | 69 | 173 | 29 | 99 | - | - | 44 | 193 |
| Ling | 81 | 97 | 286 | 368 | - | - | 293 | 348 |
| Megrim | 69 | 168 | 255 | 528 | - | - | 200 | 648 |
| Monks or Anglers | 902 | 2,273 | 965 | 2,479 | - | - | 633 | 1,652 |
| Mullet | 3 | 3 | | | - | - | - | - |
| Plaice | 93 | 50 | 23 | 23 | | | 115 | 100 |
| Pollack (Lythe) | 1 | 3 | 18 | 31 | - | - | 44 | 89 |
| Saithe | 189 | 176 | 970 | 868 | - | - | 562 | 509 |
| Sand Eels | - | - | - | - | - | - | - | - |
| Skates and Rays | 24 | 11 | 24 | 23 | | | 43 | 43 |
| Sole | | | | | - | - | - | - |
| Turbot | 5 | 32 | 2 | 15 | - | - | 3 | 25 |
| Whiting | 685 | 619 | 74 | 81 | - | - | 968 | 1,073 |
| Witch | 132 | 137 | 3 | 3 | _ | - | 24 | 45 |
| Other Demersal | 12 | 15 | 827 | 1,346 | - | - | 43 | 60 |
| Demersal | 3,756 | 5,444 | 5,112 | 8,483 | | 1 | 5,184 | 8,446 |
| Blue Whiting | - | - | - | - | - | - | - | - |
| Herring | - | - | - | - | - | - | 838 | 507 |
| Horse Mackerel | - | - | 4 | 2 | - | - | - | - |
| Mackerel | 5,305 | 3,670 | 2 | | - | - | 15,756 | 10,908 |
| Sardines | , _ | - | - | - | - | - | , _ | , _ |
| Other Pelagic | - | - | - | - | - | - | - | - |
| Pelagic | 5,305 | 3,670 | 5 | 2 | - | - | 16,594 | 11,415 |
| Cockles | - | - | - | - | - | - | - | - |
| Crabs | 263 | 382 | 112 | 160 | - | - | 39 | 89 |
| Cuttlefish | | | - | - | - | - | - | - |
| Lobsters | 8 | 96 | 1 | 18 | 3 | 32 | 3 | 40 |
| Mussels | - | - | - | - | - | - | - | - |
| Nephrops | 1,511 | 6,286 | 54 | 154 | | | 1 | 3 |
| Oysters | - | - | - | - | - | - | - | - |
| Scallops | 1,019 | 2,390 | 14 | 34 | 1,599 | 1,526 | 209 | 402 |
| Shrimps and Prawns | - | - | - | - | - | - | - | - |
| Squid | 73 | 283 | 27 | 125 | - | - | 16 | 75 |
| Whelks | - | | | - | 35 | 33 | 75 | 61 |
| Other Shellfish | 5 | 3 | | | 6 | 30 | - | - |
| Shellfish | 2,879 | 9,441 | 209 | 491 | 1,643 | 1,622 | 343 | 672 |
| All Fish | 11,940 | 18,556 | 5,326 | 8,976 | 1,643 | 1,623 | 22,122 | 20,532 |

Table 7c: Landings by UK vessels into major ports in Scotland

| | | | Janu | ary to July | 2016 inclu | sive | | |
|--------------------|----------|----------|----------|-------------|------------|----------|-----------|-----------|
| | Lochi | nver | Mall | | Peterl | | Scalloway | and Isles |
| | Quantity | Value | Quantity | Value | Quantity | Value | Quantity | Value |
| | (tonnes) | (£'000s) | (tonnes) | (£'000s) | (tonnes) | (£'000s) | (tonnes) | (£'000s) |
| Bass | - | - | - | - | - | - | - | - |
| Bream | - | - | - | - | - | - | - | - |
| Brill | - | - | | | 1 | 3 | | 1 |
| Cod | | | 9 | 17 | 5,285 | 10,076 | 815 | 1,515 |
| Dogfish | | | 24 | 6 | 4 | 1 | - | - |
| Gurnard | - | - | 3 | 1 | 83 | 32 | 12 | 4 |
| Haddock | 1 | 1 | 390 | 555 | 8,468 | 11,891 | 809 | 1,130 |
| Hake | 1,104 | 3,481 | 4 | 5 | 1,103 | 1,630 | 78 | 121 |
| Halibut | | | | 2 | 33 | 216 | 1 | 6 |
| Lemon Sole | | | 4 | 9 | 156 | 587 | 63 | 282 |
| Ling | 371 | 657 | 18 | 16 | 742 | 886 | 199 | 230 |
| Megrim | | | 38 | 65 | 267 | 707 | 95 | 245 |
| Monks or Anglers | 1 | 3 | 204 | 527 | 1,852 | 4,933 | 641 | 1,629 |
| Mullet | - | - | | | 1 | 2 | | |
| Plaice | | | 5 | 4 | 483 | 453 | 129 | 107 |
| Pollack (Lythe) | - | - | | | 179 | 357 | 10 | 22 |
| Saithe | - | - | 8 | 7 | 2,914 | 2,858 | 310 | 282 |
| Sand Eels | - | - | - | - | - | - | - | - |
| Skates and Rays | 4 | 4 | 59 | 57 | 28 | 22 | 65 | 79 |
| Sole | - | - | 1 | 5 | - | - | - | - |
| Turbot | - | - | 1 | 9 | 13 | 107 | 2 | 24 |
| Whiting | | | 18 | 22 | 3,111 | 3,333 | 365 | 431 |
| Witch | 1 | | 30 | 24 | 165 | 199 | 4 | 8 |
| Other Demersal | 11 | 24 | 5 | 9 | 323 | 513 | 7 | 12 |
| Demersal | 1,493 | 4,170 | 822 | 1,340 | 25,210 | 38,807 | 3,605 | 6,128 |
| Blue Whiting | - | - | - | - | 11,908 | 2,352 | - | - |
| Herring | - | - | - | - | 8,522 | 4,503 | | |
| Horse Mackerel | - | - | | | - | - | - | - |
| Mackerel | - | - | 7 | 5 | 26,446 | 18,136 | 13 | 9 |
| Sardines | - | - | - | - | - | - | - | - |
| Other Pelagic | - | - | - | - | - | - | - | - |
| Pelagic | - | - | 8 | 5 | 46,876 | 24,991 | 13 | 9 |
| Cockles | - | - | - | - | - | - | - | - |
| Crabs | 10 | 14 | 17 | 26 | 107 | 132 | 2 | 5 |
| Cuttlefish | - | - | - | - | | | - | - |
| Lobsters | | 2 | | | 3 | 35 | | 2 |
| Mussels | - | - | - | - | - | - | - | - |
| Nephrops | 174 | 620 | 1,726 | 6,177 | 432 | 1,860 | - | - |
| Oysters | - | - | - | - | - | - | - | - |
| Scallops | - | - | 246 | 600 | 1,950 | 4,580 | 1,151 | 947 |
| Shrimps and Prawns | - | - | - | - | - | - | - | - |
| Squid | - | - | 7 | 47 | 94 | 362 | 13 | 55 |
| Whelks | - | - | - | - | - | - | 27 | 22 |
| Other Shellfish | - | - | 17 | 21 | | | - | - |
| Shellfish | 184 | 636 | 2,013 | 6,871 | 2,587 | 6,970 | 1,193 | 1,031 |
| All Fish | 1,677 | 4,806 | 2,843 | 8,217 | 74,673 | 70,767 | 4,812 | 7,169 |

Table 7c: Landings by UK vessels into major ports in Scotland (cont.)

| | | | Janu | ary to July | sive | | | |
|--------------------|----------|----------|----------|-------------|----------|----------|----------|----------|
| | Scrab | ster | Ullap | | Others S | | Total So | cotland |
| | Quantity | Value | Quantity | Value | Quantity | Value | Quantity | Value |
| | (tonnes) | (£'000s) | (tonnes) | (£'000s) | (tonnes) | (£'000s) | (tonnes) | (£'000s) |
| Bass | - | - | - | - | | - | - | - |
| Bream | - | - | - | - | - | - | - | - |
| Brill | | 2 | | | | 1 | 3 | 15 |
| Cod | 691 | 1,360 | 27 | 55 | 277 | 549 | 8,825 | 16,806 |
| Dogfish | 2 | | 7 | 2 | 1 | | 77 | 19 |
| Gurnard | 92 | 35 | 1 | 1 | 9 | 3 | 359 | 138 |
| Haddock | 1,898 | 2,694 | 1,303 | 1,767 | 261 | 373 | 16,117 | 22,273 |
| Hake | 1,062 | 3,208 | 1,283 | 3,259 | 34 | 59 | 5,082 | 12,451 |
| Halibut | 1 | 9 | | 2 | 1 | 8 | 52 | 348 |
| Lemon Sole | 35 | 124 | 3 | 9 | 13 | 58 | 416 | 1,534 |
| Ling | 365 | 449 | 366 | 435 | 80 | 104 | 2,802 | 3,591 |
| Megrim | 319 | 769 | 52 | 94 | 70 | 192 | 1,364 | 3,415 |
| Monks or Anglers | 1,768 | 4,591 | 549 | 1,581 | 208 | 540 | 7,723 | 20,207 |
| Mullet | | | | | | | 4 | 5 |
| Plaice | 47 | 39 | 2 | 1 | 21 | 20 | 917 | 797 |
| Pollack (Lythe) | 17 | 33 | 1 | 2 | 11 | 24 | 280 | 561 |
| Saithe | 585 | 528 | 113 | 101 | 204 | 197 | 5,855 | 5,527 |
| Sand Eels | - | - | - | - | - | - | - | - |
| Skates and Rays | 61 | 55 | 10 | 9 | 27 | 21 | 346 | 324 |
| Sole | | 1 | | | | 2 | 2 | 8 |
| Turbot | 4 | 37 | | 2 | 1 | 9 | 32 | 260 |
| Whiting | 344 | 390 | 15 | 17 | 236 | 276 | 5,817 | 6,242 |
| Witch | 16 | 16 | 4 | 3 | 12 | 11 | 390 | 446 |
| Other Demersal | 16 | 41 | 36 | 385 | 29 | 1,056 | 1,309 | 3,461 |
| Demersal | 7,323 | 14,381 | 3,771 | 7,726 | 1,495 | 3,501 | 57,771 | 98,428 |
| Blue Whiting | - | - | - | - | - | - | 11,908 | 2,352 |
| Herring | - | - | - | - | - | - | 9,360 | 5,009 |
| Horse Mackerel | - | - | | | - | - | 4 | 2 |
| Mackerel | 2 | 1 | 4 | 4 | 148 | 156 | 47,682 | 32,891 |
| Sardines | - | - | - | - | - | - | - | - |
| Other Pelagic | - | - | - | - | | | | |
| Pelagic | 2 | 1 | 4 | 4 | 148 | 156 | 68,954 | 40,254 |
| Cockles | - | - | - | - | | | | |
| Crabs | 887 | 1,340 | 544 | 799 | 4,172 | 6,230 | 6,155 | 9,178 |
| Cuttlefish | - | - | - | - | | | 1 | 1 |
| Lobsters | 7 | 96 | 3 | 28 | 347 | 4,082 | 375 | 4,432 |
| Mussels | - | - | - | - | - | - | - | - |
| Nephrops | 13 | 51 | 552 | 1,673 | 6,974 | 24,758 | 11,437 | 41,583 |
| Oysters | - | - | - | - | - | - | - | - |
| Scallops | 456 | 890 | 21 | 50 | 3,814 | 8,930 | 10,479 | 20,349 |
| Shrimps and Prawns | - | - | - | - | | 1 | | 1 |
| Squid | 46 | 212 | 24 | 137 | 71 | 408 | 372 | 1,705 |
| Whelks | - | - | - | - | 1,173 | 1,046 | 1,310 | 1,162 |
| Other Shellfish | - | - | 1 | 1 | 301 | 1,334 | 330 | 1,389 |
| Shellfish | 1,411 | 2,589 | 1,144 | 2,688 | 16,853 | 46,789 | 30,459 | 79,799 |
| All Fish | 8,735 | 16,971 | 4,919 | 10,419 | 18,495 | 50,447 | 157,185 | 218,482 |

Table 7c: Landings by UK vessels into major ports in Scotland (cont.)

Table 7d: Landings by UK vessels into major ports in Northern Ireland

| | | | | | uary to July | | | | | |
|--------------------|----------------------|-------------------|-------------------|-------------------|-------------------|-------------------|----------------------|-------------------|----------------------|-------------------|
| | Ardg | | Kilkeel | | Porta | - | Others NI | | Tota | |
| | Quantity (tonnes) | Value (£'000s) | Quantity (tonnes) | Value (£'000s) | Quantity (tonnes) | Value (£'000s) | Quantity (tonnes) | Value (£'000s) | Quantity (tonnes) | Value (£'000s) |
| Bass | - | - | - | - | - | - | - | - | - | - |
| Bream | - | - | - | - | - | - | - | - | - | - |
| Brill | 2 | 5 | 7 | 17 | 3 | 9 | | | 13 | 31 |
| Cod | 12 | 15 | 18 | 28 | 6 | 9 | | | 36 | 52 |
| Dogfish | 34 | 8 | 18 | 3 | 102 | 17 | - | - | 155 | 28 |
| Gurnard | 1 | 1 | 4 | 3 | 1 | | - | - | 7 | 4 |
| Haddock | 30 | 21 | 372 | 463 | 58 | 40 | 9 | 10 | 470 | 533 |
| Hake | 1 | 1 | 19 | 32 | 20 | 29 | 23 | 33 | 63 | 95 |
| Halibut | - | - | | | - | - | - | - | | |
| Lemon Sole | | | 1 | 1 | | | | | 2 | 2 |
| Ling | 2 | 1 | 8 | 5 | 2 | 1 | 1 | 1 | 14 | 8 |
| Megrim | _ | - | 3 | 3 | | | | | 4 | 3 |
| Monks or Anglers | 35 | 51 | 80 | 148 | 41 | 40 | 87 | 226 | 242 | 466 |
| Mullet | - | - | | | - | - | - | | | |
| Plaice | 1 | 1 | 12 | 5 | | | | | 13 | 6 |
| Pollack (Lythe) | 1 | 1 | 23 | 41 | 11 | 17 | 15 | 25 | 50 | 84 |
| Saithe | | | 4 | 3 | 1 | | 5 | 4 | 10 | 7 |
| Sand Eels | | | - | - | - | | - | - T | - | 1 |
| Skates and Rays | 8 | 7 | 20 | 21 | 4 | 2 | 3 | 4 | 35 | 34 |
| Sole | | 1 | 20 | 6 | 4 | 4 | | | 2 | 11 |
| Turbot | 1 | 5 | | 24 | 2 | | | | 2 | 38 |
| Whiting | ļ | 5 | 4 2 | 24 | 2 | 9 | | | | |
| Witch | | | | | | | | | 4 | 2 |
| | 4 | 3 | 13 | 9 | 3 | 1 | | | 20 | 13 |
| Other Demersal | | | 4 | 5 | | | 1 | | 5 | 6 |
| Demersal | 135 | 121 | 614 | 818 | 256 | 179 | 145 | 305 | 1,150 | 1,423 |
| Blue Whiting | - | - | - | - | - | - | - | - | - | - |
| Herring | - | - | - | - | 1 | | - | - | 1 | |
| Horse Mackerel | - | - | - | - | - | - | - | - | - | - |
| Mackerel | - | - | - | - | - | - | 2,303 | 1,609 | 2,303 | 1,609 |
| Sardines | - | - | - | - | - | - | - | - | - | - |
| Other Pelagic | - | - | - | - | - | - | - | - | - | - |
| Pelagic | - | - | - | - | 1 | | 2,303 | 1,609 | 2,303 | 1,609 |
| Cockles | - | - | - | - | - | - | - | - | - | - |
| Crabs | 27 | 24 | 49 | 40 | 93 | 100 | 95 | 117 | 264 | 281 |
| Cuttlefish | - | - | | | - | - | - | - | | |
| Lobsters | 3 | 29 | 4 | 37 | 2 | 21 | 12 | 142 | 21 | 229 |
| Mussels | - | - | - | - | - | - | - | - | - | - |
| Nephrops | 1,682 | 3,557 | 1,842 | 4,332 | 1,437 | 3,286 | 37 | 177 | 4,998 | 11,352 |
| Oysters | - | - | - | - | - | - | - | - | - | - |
| Scallops | 99 | 216 | 422 | 660 | 216 | 441 | 115 | 158 | 851 | 1,476 |
| Shrimps and Prawns | | | | | - | - | - | - | | ., |
| Squid | | | | | | | - | - | | 1 |
| Whelks | - | - | | - | 4 | 4 | 64 | 72 | 68 | 76 |
| Other Shellfish | | | | - | 9 | 34 | | | 9 | 34 |
| Shellfish | 1,811 | 3,826 | 2,317 | 5,070 | 1,761 | 3,886 | 323 | 666 | 6,212 | 13,448 |
| All Fish | 1,945 | 3,947 | 2,932 | 5,887 | 2,018 | 4,065 | 2,770 | 2,580 | 9,666 | 16,479 |

| | | July 2016 | | January t | o July 2016 in | clusive |
|--------------------|----------|-----------|-----------|-----------|----------------|-----------|
| - | Quantity | Value | Price | Quantity | Value | Price |
| | (tonnes) | (£'000s) | (£/tonne) | (tonnes) | (£'000s) | (£/tonne) |
| Bass | | 3 | 9,981 | 5 | 39 | 7,641 |
| Bream | - | - | n/a | 4 | 3 | 818 |
| Brill | 7 | 34 | 4,784 | 38 | 186 | 4,920 |
| Cod | 84 | 175 | 2,082 | 614 | 1,119 | 1,823 |
| Dogfish | 11 | 2 | 217 | 120 | 43 | 356 |
| Gurnard | 4 | 3 | 689 | 84 | 49 | 585 |
| Haddock | 47 | 77 | 1,628 | 569 | 776 | 1,365 |
| Hake | 785 | 1,661 | 2,115 | 5,390 | 12,759 | 2,367 |
| Halibut | 1 | 4 | 6,364 | 8 | 34 | 4,330 |
| Lemon Sole | 18 | 44 | 2,399 | 166 | 553 | 3,325 |
| Ling | 104 | 149 | 1,424 | 1,368 | 1,855 | 1,356 |
| Megrim | 40 | 47 | 1,181 | 293 | 612 | 2,085 |
| Monks or Anglers | 120 | 296 | 2,473 | 1,561 | 3,710 | 2,377 |
| Mullet | 1 | 1 | 687 | 21 | 64 | 2,979 |
| Plaice | 45 | 45 | 1,000 | 277 | 291 | 1,049 |
| Pollack (Lythe) | 6 | 17 | 2,777 | 56 | 115 | 2,044 |
| Saithe | 563 | 568 | 1,009 | 5,043 | 5,289 | 1,049 |
| Sand Eels | - | - | n/a | - | - | n/a |
| Skates and Rays | 73 | 110 | 1,510 | 451 | 677 | 1,503 |
| Sole | 57 | 457 | 7,977 | 460 | 3,759 | 8,173 |
| Turbot | 7 | 48 | 7,076 | 47 | 357 | 7,600 |
| Whiting | 20 | 17 | 855 | 501 | 473 | 943 |
| Witch | 5 | 7 | 1,487 | 51 | 65 | 1,286 |
| Other Demersal | 600 | 907 | 1,513 | 4,384 | 5,929 | 1,354 |
| Demersal | 2,599 | 4,674 | 1,798 | 21,509 | 38,758 | 1,802 |
| Blue Whiting | - | - | n/a | - | - | n/a |
| Herring | 5,612 | 3,225 | 575 | 5,612 | 3,225 | 575 |
| Horse Mackerel | - | - | n/a | 386 | 265 | 687 |
| Mackerel | 7 | 1 | 169 | 6,399 | 4,464 | 698 |
| Sardines | - | - | n/a | | | 2,123 |
| Other Pelagic | - | - | n/a | 771 | 269 | 349 |
| Pelagic | 5,619 | 3,226 | 574 | 13,169 | 8,223 | 624 |
| Cockles | - | - | n/a | - | - | n/a |
| Crabs | 7 | 3 | 364 | 63 | 385 | 6,070 |
| Cuttlefish | 1 | 2 | 2,421 | 66 | 139 | 2,102 |
| Lobsters | | 1 | 9,955 | | 2 | 11,813 |
| Mussels | - | - | n/a | - | - | n/a |
| Nephrops | 31 | 60 | 1,953 | 110 | 230 | 2,094 |
| Oysters | - | - | n/a | - | - | n/a |
| Scallops | 57 | 104 | 1,825 | 284 | 533 | 1,880 |
| Shrimps and Prawns | - | - | n/a | - | - | n/a |
| Squid | | | 6,411 | 10 | 27 | 2,830 |
| Whelks | 1 | | 577 | 6 | 3 | 536 |
| Other Shellfish | 2 | 2 | 866 | 10 | 9 | 904 |
| Shellfish | 98 | 172 | 1,744 | 549 | 1,328 | 2,421 |
| All Fish | 8,317 | 8,072 | 971 | 35,226 | 48,309 | 1,372 |

Table 8: Landings into the UK by Foreign vessels

| | | July 2016 | | January to | o July 2016 in | clusive |
|--------------------|----------|-----------|-----------|------------|----------------|-----------|
| - | Quantity | Value | Price | Quantity | Value | Price |
| | (tonnes) | (£'000s) | (£/tonne) | (tonnes) | (£'000s) | (£/tonne) |
| Bass | 44 | 486 | 10,981 | 216 | 2,095 | 9,719 |
| Bream | 1 | 4 | 4,001 | 73 | 185 | 2,538 |
| Brill | 33 | 182 | 5,499 | 236 | 1,240 | 5,258 |
| Cod | 1,414 | 3,109 | 2,199 | 11,178 | 19,070 | 1,912 |
| Dogfish | 191 | 44 | 233 | 1,090 | 262 | 242 |
| Gurnard | 100 | 72 | 716 | 1,087 | 684 | 630 |
| Haddock | 2,473 | 3,266 | 1,321 | 17,465 | 24,168 | 1,384 |
| Hake | 1,728 | 3,918 | 2,267 | 11,294 | 26,875 | 2,380 |
| Halibut | 14 | 85 | 5,969 | 67 | 437 | 6,581 |
| Lemon Sole | 189 | 653 | 3,464 | 1,550 | 6,233 | 4,022 |
| Ling | 601 | 809 | 1,347 | 4,388 | 5,683 | 1,295 |
| Megrim | 381 | 906 | 2,381 | 2,322 | 5,800 | 2,498 |
| Monks or Anglers | 1,100 | 3,125 | 2,840 | 11,480 | 29,804 | 2,596 |
| Mullet | 17 | 52 | 3,067 | 131 | 405 | 3,086 |
| Plaice | 480 | 548 | 1,140 | 2,411 | 2,521 | 1,046 |
| Pollack (Lythe) | 92 | 253 | 2,762 | 1,478 | 2,996 | 2,027 |
| Saithe | 1,245 | 1,209 | 971 | 10,931 | 10,852 | 993 |
| Sand Eels | 2 | 4 | 1,770 | 10 | 20 | 1,936 |
| Skates and Rays | 240 | 300 | 1,253 | 1,813 | 2,315 | 1,314 |
| Sole | 170 | 1,496 | 8,812 | 1,276 | 10,719 | 8,413 |
| Turbot | 58 | 483 | 8,268 | 392 | 3,227 | 8,228 |
| Whiting | 702 | 646 | 920 | 7,178 | 7,337 | 1,022 |
| Witch | 50 | 69 | 1,374 | 508 | 606 | 1,192 |
| Other Demersal | 923 | 2,442 | 2,647 | 6,724 | 10,636 | 1,586 |
| Demersal | 12,249 | 24,160 | 1,973 | 95,296 | 174,167 | 1,853 |
| | | | | | | |
| Blue Whiting | - | - | n/a | 11,908 | 2,352 | 198 |
| Herring | 13,694 | 7,674 | 560 | 16,466 | 8,830 | 537 |
| Horse Mackerel | 3 | 1 | 356 | 754 | 394 | 523 |
| Mackerel | 467 | 462 | 990 | 57,267 | 39,708 | 693 |
| Sardines | 507 | 119 | 235 | 1,689 | 381 | 225 |
| Other Pelagic | | | 477 | 867 | 295 | 344 |
| Pelagic | 14,671 | 8,256 | 563 | 88,951 | 51,960 | 584 |
| Cockles | 404 | 416 | 1,029 | 481 | 492 | 1,023 |
| Crabs | 3,121 | 4,195 | 1,344 | 13,502 | 19,709 | 1,460 |
| Cuttlefish | 12 | 38 | 3,085 | 2,698 | 5,849 | 2,168 |
| Lobsters | 488 | 5,157 | 10,567 | 1,370 | 15,938 | 11,635 |
| Mussels | _ | - | n/a | - | _ | n/a |
| Nephrops | 4,407 | 13,321 | 3,023 | 18,332 | 59,186 | 3,229 |
| Oysters | - | | n/a | 5 | 9 | 1,947 |
| Scallops | 3,390 | 5,627 | 1,660 | 21,391 | 38,842 | 1,817 |
| Shrimps and Prawns | 14 | 55 | 4,006 | 60 | 231 | 3,818 |
| Squid | 111 | 656 | 5,897 | 437 | 2,089 | 4,782 |
| Whelks | 2,272 | 2,326 | 1,024 | 15,973 | 15,923 | 997 |
| Other Shellfish | 136 | 530 | 3,885 | 582 | 2,172 | 3,734 |
| Shellfish | 14,356 | 32,321 | 2,252 | 74,831 | 160,442 | 2,144 |
| All Fish | 41,275 | 64,737 | 1,569 | 259,078 | 386,568 | 1,500 |

Table 9: Landings into the UK by UK and Foreign vessels

Table 10: Landings into the UK by UK vessels - species of interest to recreational sea anglers ^(a)

| | July 2016 | | | January to July 2016 inclusive | | |
|--------------------------|-----------|----------|-----------|--------------------------------|----------|-----------|
| | Quantity | Value | Price | Quantity | Value | Price |
| | (tonnes) | (£'000s) | (£/tonne) | (tonnes) | (£'000s) | (£/tonne) |
| Demersal species | | | | | | |
| Bass | 44 | 482.8 | 10,988 | 211 | 2,056.2 | 9,769 |
| Bream (Black) | 1 | 2.7 | 3,631 | 64 | 167.8 | 2,604 |
| Bream (Gilthead) | | | 6,068 | | 2.7 | 6,302 |
| Bream (Ray's) | - | - | n/a | - | - | n/a |
| Brill | 26 | 147.3 | 5,697 | 198 | 1,053.4 | 5,323 |
| Cod | 1,329 | 2,933.7 | 2,207 | 10,564 | 17,950.8 | 1,917 |
| Conger eel | 12 | 10.9 | 944 | 93 | 79.0 | 852 |
| Dabs | 7 | 5.5 | 790 | 40 | 29.1 | 773 |
| Dogfish (lesser spotted) | 175 | 40.5 | 233 | 931 | 208.1 | 225 |
| Dover Sole | 111 | 1,033.3 | 9,293 | 796 | 6,897.5 | 8,681 |
| Flounders | 12 | 7.2 | 588 | 61 | 30.2 | 499 |
| Gurnard | 96 | 69.2 | 718 | 1,003 | 634.8 | 634 |
| Haddock | 2,425 | 3,188.9 | 1,315 | 16,896 | 23,391.4 | 1,384 |
| Ling | 496 | 660.8 | 1,331 | 3,020 | 3,828.1 | 1,267 |
| Plaice | 435 | 502.8 | 1,155 | 2,134 | 2,230.0 | 1,045 |
| Pollack (Lythe) | 85 | 235.8 | 2,761 | 1,422 | 2,880.8 | 2,026 |
| Red Mullet | 3 | 24.2 | 7,094 | 52 | 216.3 | 4,162 |
| Mullet - Other | 13 | 27.4 | 2,172 | 58 | 125.3 | 2,162 |
| Saithe | 683 | 641.5 | 939 | 5,888 | 5,563.3 | 945 |
| Sharks (Blue) | 3 | 0.9 | 320 | 5 | 1.8 | 370 |
| Sharks (Thresher) | - | - | n/a | - | - | n/a |
| Skates and Rays | 167 | 189.6 | 1,141 | 1,362 | 1,637.4 | 1,249 |
| Smooth Hounds | 48 | 21.4 | 443 | 335 | 293.9 | 882 |
| Торе | | | 629 | 11 | 8.3 | 781 |
| Turbot | 52 | 434.8 | 8,426 | 345 | 2,870.0 | 8,313 |
| Whiting | 682 | 628.1 | 922 | 6,677 | 6,864.0 | 1,028 |
| Wrasses | 27 | 1,023.3 | 38,360 | 38 | 1,400.6 | 37,241 |
| Pelagic species | | | | | | |
| Herring | 8,082 | 4,448.9 | 550 | 10,854 | 5,604.9 | 518 |
| Horse Mackerel | 3 | 1.0 | 356 | 368 | 129.3 | 351 |
| Mackerel | 460 | 460.8 | 1,003 | 50,868 | 35,243.6 | 693 |

Source: Fisheries Administrations in the UK

(a) The additional species included in this table are included in the 'other demersal' category in the previous tables and as such are not shown separately in the accompanying dataset (available for download from our website) and therefore this table cannot be replicated in full from the dataset

| | | | Landings into | Landings into | Landings into |
|--------------------|---------------|--------------|---------------|---------------|---------------|
| | Landings into | Landings | the UK and | the UK by | the UK by UK |
| | the UK by UK | abroad by UK | abroad by UK | Foreign | and Foreign |
| | vessels | vessels | vessels | vessels | vessels |
| | (a) | (b) | (a)+(b) | (C) | (a)+(c) |
| | Quantity | Quantity | Quantity | Quantity | Quantity |
| | (tonnes) | (tonnes) | (tonnes) | (tonnes) | (tonnes) |
| 2014 | | | | | |
| January | 60,365 | 34,858 | 95,223 | 8,970 | 69,335 |
| February | 41,552 | 32,355 | 73,907 | 5,686 | 47,238 |
| March | 32,224 | 23,768 | 55,992 | 2,870 | 35,093 |
| April | 22,250 | 11,908 | 34,158 | 3,163 | 25,413 |
| May | 22,208 | 10,072 | 32,280 | 3,472 | 25,681 |
| June | 28,864 | 5,254 | 34,118 | 3,026 | 31,891 |
| July | 36,912 | 11,466 | 48,377 | 5,312 | 42,224 |
| August | 44,059 | 30,957 | 75,016 | 5,620 | 49,679 |
| September | 39,096 | 25,299 | 64,394 | 10,835 | 49,930 |
| October | 61,212 | 77,752 | 138,965 | 16,125 | 77,338 |
| November | 42,182 | 30,176 | 72,358 | 4,931 | 47,113 |
| December | 19,885 | 11,367 | 31,252 | 2,519 | 22,404 |
| Total | 450,808 | 305,231 | 756,039 | 72,530 | 523,339 |
| 2015 | | | | | |
| January | 42,722 | 36,498 | 79,220 | 3,868 | 46,590 |
| February | 37,067 | 27,530 | 64,597 | 5,653 | 42,721 |
| March | 25,559 | 23,257 | 48,816 | 3,293 | 28,852 |
| April | 29,156 | 15,902 | 45,058 | 4,416 | 33,572 |
| May | 21,268 | 7,646 | 28,914 | 3,960 | 25,228 |
| June | 26,387 | 9,436 | 35,823 | 2,865 | 29,252 |
| July | 38,963 | 10,379 | 49,342 | 3,293 | 42,257 |
| August | 42,013 | 34,231 | 76,244 | 3,670 | 45,683 |
| September | 39,216 | 25,220 | 64,436 | 3,210 | 42,426 |
| October | 49,315 | 42,046 | 91,361 | 5,682 | 54,998 |
| November | 47,434 | 51,726 | 99,160 | 3,306 | 50,740 |
| December | 16,190 | 8,001 | 24,191 | 2,714 | 18,904 |
| Total | 415,292 | 291,871 | 707,163 | 45,930 | 461,222 |
| 2016 | | | | | |
| January | 44,918 | 41,204 | 86,121 | 5,226 | 50,144 |
| February | 41,557 | 29,457 | 71,014 | 7,339 | 48,896 |
| March | 33,404 | 20,826 | 54,230 | 3,122 | 36,526 |
| April | 21,893 | 19,111 | 41,004 | 4,359 | 26,252 |
| May | 23,410 | 4,103 | 27,513 | 3,527 | 26,937 |
| June | 25,711 | 5,641 | 31,353 | 3,336 | 29,047 |
| July | 32,958 | 6,927 | 39,885 | 8,317 | 41,275 |
| Total year-to-date | 223,851 | 127,269 | 351,120 | 35,226 | 259,078 |

Table 11: Monthly landings by UK vessels and by Foreign vessels into the UK¹

Source: Fisheries Administrations in the UK

1. Charts and data covering 2008 to 2013 can be found in https://www.gov.uk/government/ uploads/system/uploads/attachment_data/file/437758/Monthly_data_2008_to_2013.xls