Public Health England

GP OOHSS

GP Out-of-Hours Surveillance System: England

01 August 2017

Year: 2017 Week: 30

In This Issue:

Key Messages. Weekly summary. Total contacts. Syndromic indicators. Notes and caveats. Further information. Acknowledgements.

Syndromic indicators at a glance:

Number of contacts and percentage of Read coded contacts.

1: Total out-of-hours contacts:

Daily total number of out-of-hours and unscheduled contacts and 7 day average (adjusted for bank holidays).

Key messages

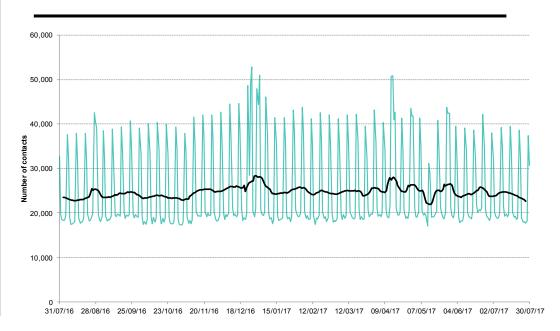
Data to: 30 July 2017

Nothing new to report for week 30.

A Heat-Health Watch system operates in England from 1 June to 15 September each year. As part of the Heatwave Plan for England, the PHE Real-time Syndromic Surveillance team will be routinely monitoring the public health impact of hot weather using syndromic surveillance data during this period. Heat-health watch level (current reporting week): Level 1 Summer preparedness http://www.metoffice.gov.uk/public/weather/heat-health/

Key indicator	No. of contacts	% Week 30	% Week 29	Trend*
		WEEK JU	WEER 23	Trenu
All OOH contacts, all causes	167,036			
Acute respiratory infection	8,752	11.19	11.11	←→
Influenza-like illness	70	0.09	0.06	←→
Bronchitis/bronchiolitis	63	0.08	0.08	←→
Difficulty breathing/wheeze/asthma	1,334	1.71	1.68	←→
Pharyngitis	82	0.10	0.09	←→
Gastroenteritis	3,253	4.16	4.05	←→
Diarrhoea	947	1.21	1.12	←→
Vomiting	1,128	1.44	1.47	←→
Myocardial infarction	850	1.09	0.92	←→
Heatstroke	2	0.00	0.00	←→

*Trend: reports on the trend seen over previous weeks in the percentage of Read coded contacts.



鯋 Public Health England

01 August 2017

2: Acute Respiratory Infection daily contacts.

Shown as a percentage of the total contacts with a Read code and as a 7 day average*.

3: Influenza-like illness daily contacts.

Shown as a percentage of the total contacts with a Read code and as a 7 day average*.

2.5

2.0

1.5

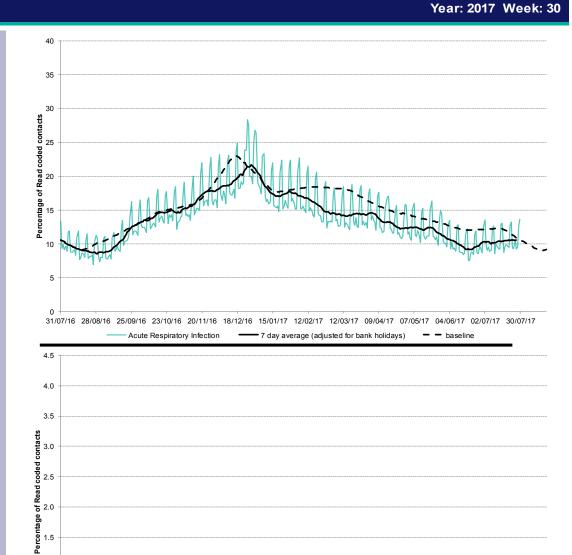
1.0

0.5

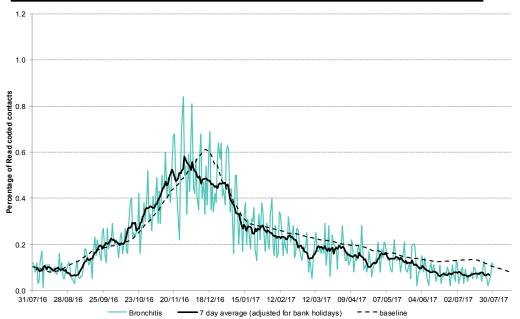
4: Bronchitis/ bronchiolitis daily contacts.

Shown as a percentage of the total contacts with a Read code and as a 7 day average*.

*7-day moving average adjusted for bank holidays.







Year: 2017 Week: 30

Wike Health England

01 August 2017

5: Difficulty breathing/ wheeze/asthma daily contacts.

Shown as a percentage of the total contacts with a Read code and as a 7 day average*.

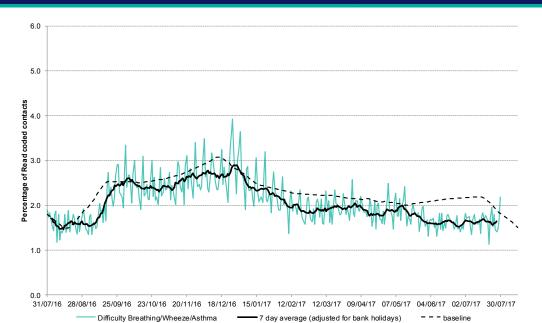
6: Acute pharyngitis and persistent sore throat.

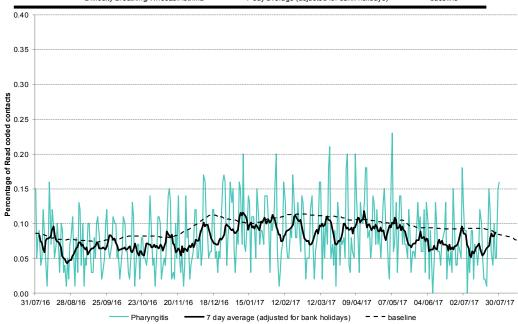
Shown as a percentage of the total contacts with a Read code and as a 7 day average*.

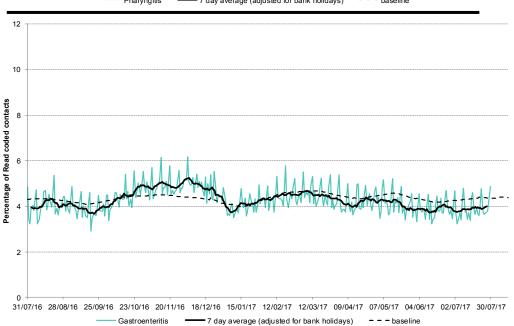
7: Gastroenteritis daily contacts

Shown as a percentage of the total contacts with a Read code and as a 7 day average*.

*7-day moving average adjusted for bank holidays.







Year: 2017 Week: 30

01 August 2017

鯋

Public Health England

7a: Gastroenteritis weekly contacts by age group.

8: Diarrhoea daily contacts.

Shown as a percentage of the total contacts with a Read code and as a 7 day average*.

3.0

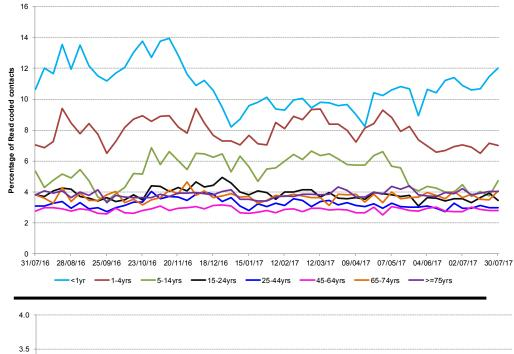
Percentage of Read coded contacts 2.2 2.2 2.2

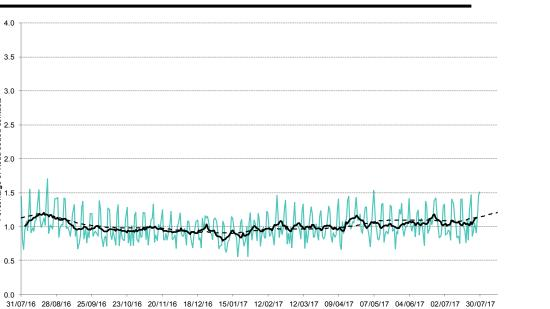
1.0

0.5

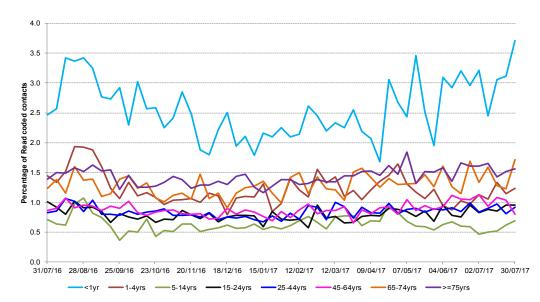
8a: Diarrhoea weekly contacts by age group.

*7-day moving average adjusted for bank holidays.





Diarrhoea 7 day average (adjusted for bank holidays) - - - baseline

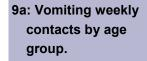


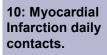
鯋 Public Health England

01 August 2017

9: Vomiting daily contacts.

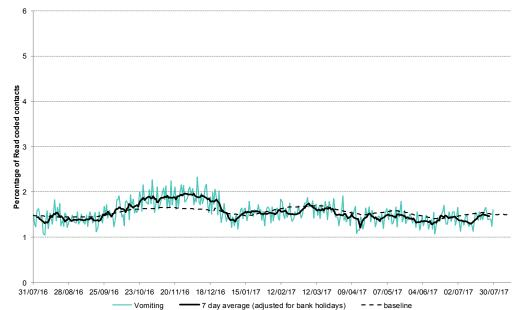
Shown as a percentage of the total contacts with a Read code and as a 7 day average*.



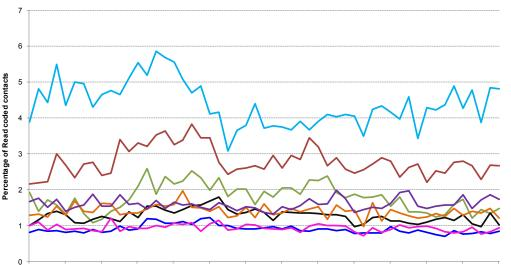


Shown as a percentage of the total contacts with a Read code and as a 7 day average*.

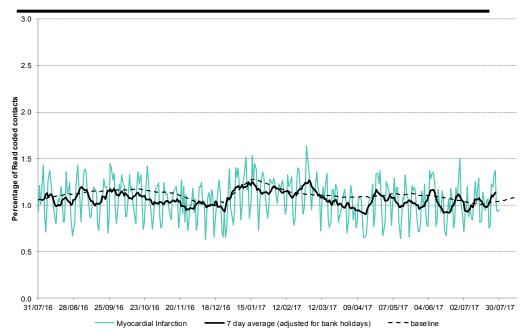
*7-day moving average adjusted for bank holidays.



7 day average (adjusted for bank holidays) - - - baseline



31/07/16 28/08/16 25/09/16 23/10/16 20/11/16 18/12/16 15/01/17 12/02/17 12/03/17 09/04/17 07/05/17 04/06/17 02/07/17 30/07/17 -15-24yrs -25-44yrs --45-64vrs --65-74vrs -->=75yrs <1yr -



GP OOHSS

Year: 2017 Week: 30

Year: 2017 Week: 30



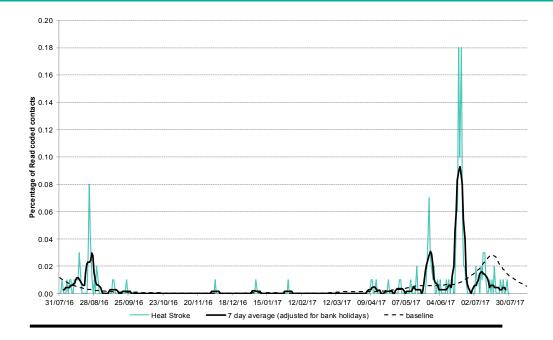
01 August 2017

Shown as a percentage of the total contacts with a Read code and as a 7 day average*.

Intentionally left blank

Intentionally left blank

*7-day moving average adjusted for bank holidays.



Wirk Public Health England

01 August 2017	Year: 2017 Week: 30
Notes and caveats:	 This bulletin presents data from the Public Health England (PHE) GP Out -of-hours\Unscheduled Care Surveillance System (GP OOHSS). Fully anonymised data from GP out-of-hours (OOH) and unscheduled care service providers in England are being transferred to the PHE for analysis and interpretation by the PHE Real-time Syndromic Surveillance Team (ReSST). This system supplements existing PHE syndromic surveillance systems by monitoring data on general practitioner consultations outside of routine surgery opening times (evenings, weekends and bank holidays) and unplanned contacts within NHS primary care. The key indicators presented within this bulletin are derived by grouping selected Read coded consultations. GP OOH consultation data are analysed on a daily basis to identify national and regional trends. A statistical algorithm underpins each system, routinely identifying activity that has increased significantly or is statistically significantly high for the time of year. Results from these daily analyses are assessed by the ReSST, along with analysis by age group, and anything deemed of public health importance is alerted by the team. Baselines represent seasonally expected levels of activity and are constructed from historical data. Furthermore, they take into account any known substantial changes in data collection, population coverage or reporting practices. Baselines are refreshed using the latest data on a regular basis.
Further information:	The GP Out-of-Hours Surveillance System Bulletin can also be downloaded from the PHE Real-time Syndromic Surveillance website which also contains more information about syndromic surveillance: https://www.gov.uk/government/collections/syndromic-surveillance-systems-and-analyses
Acknowledgements:	We are grateful to Advanced Health and Care and the GP out-of-hours and unscheduled care service providers who have kindly agreed to participate in this system.
	PHE Out-of-Hours/Unscheduled Care Surveillance
Contact ReSST: syndromic.surveillance @phe.gov.uk	Produced by: PHE Real-time Syndromic Surveillance Team 6th Floor, 5 St Philip's Place, Birmingham, B3 2PW Tel: 0344 225 3560 > Option 4 > Option 2 Fax: 0121 236 2215 Web: https://www.gov.uk/government/collections/syndromic-surveillance-systems-and -analyses 7

-analyses