

#### PHE Influenza Surveillance graphs

- Influenza activity in the United Kingdom is monitored using a variety of <u>surveillance systems</u>. The <u>National Influenza Report</u> which interprets the data is published weekly.
- National and subnational outputs from the various surveillance systems are grouped according to the following categories:
  - Community influenza surveillance
  - Influenza-like illness GP consultation rates
  - Influenza-confirmed hospitalisations
  - All-cause mortality
  - Microbiological surveillance
  - Influenza vaccination

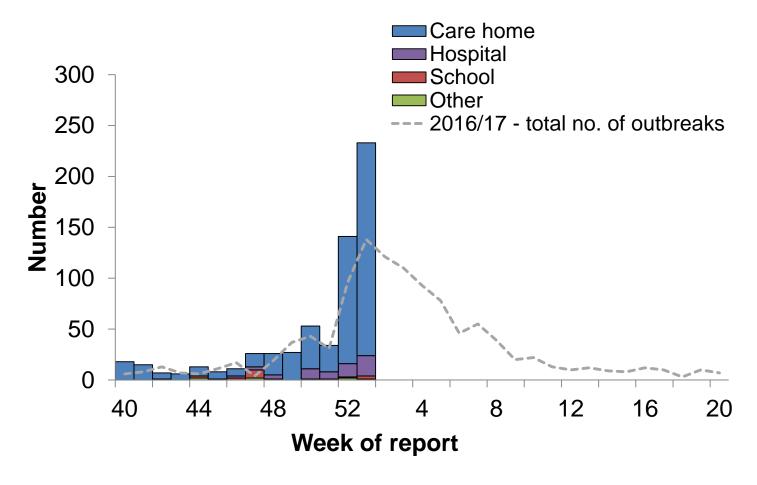
Respiratory Diseases Department
Centre for Infectious Disease Surveillance and Control
Public Health England
respscidsc@phe.gov.uk



#### Community influenza surveillance



#### Number of acute respiratory outbreaks by institution, UK





#### Number of acute respiratory outbreaks by PHE Region

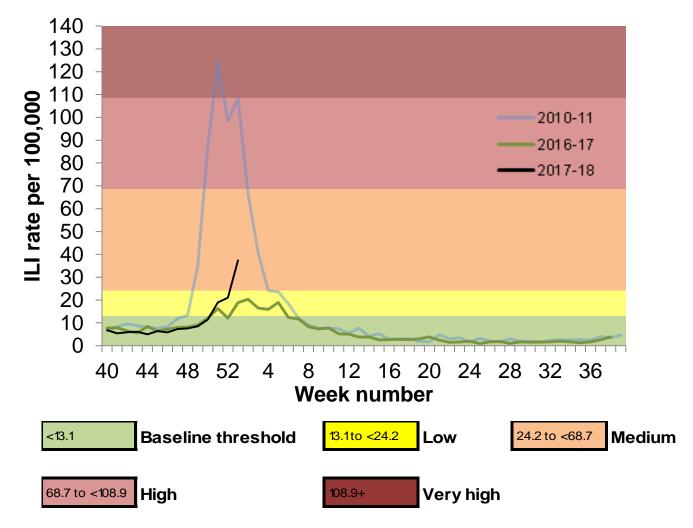
	Outbreaks reported in week 01	Cumulative number of outbreaks since week 40
PHE North of England	71	165
PHE Midlands and East of England	65	181
PHE London	4	17
PHE South of England	71	184



#### Influenza-like illness GP consultation rates



#### RCGP ILI consultation rate, England





# GP ILI consultations in the UK for all ages with MEM thresholds applied

GP ILI consultation rates (all ages)	Week number																
	40	41	42	43	44	45	46	47	48	49	50	51	52	1	2	3	4
England (RCGP)	6.8	5.4	5.9	6.1	5.0	6.4	5.9	7.3	7.6	8.5	11.4	18.9	21.0	37.3			
Wales	5.7	6.5	6.6	5.4	5.0	5.4	6.2	6.4	5.9	6.4	8.7	13.2	16.7	38.9			
Scotland	5.0	7.3	4.2	7.5	6.0	5.2	4.2	5.4	9.3	15.1	32.5	41.0	46.3	107.2			
Northern Ireland	3.4	3.9	3.7	3.3	4.0	3.6	4.5	5.3	4.0	8.2	10.1	20.7	22.7	52.6	·		

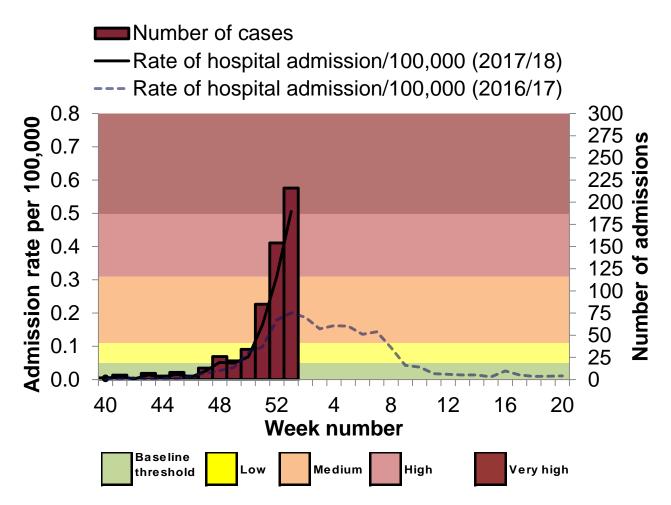
<sup>\*</sup>The Moving Epidemic Method (MEM) has been adopted by the European Centre for Disease Prevention and Control to calculate thresholds for GP ILI consultations for the start of influenza activity (based on 10 seasons excluding 2009/10), in a standardised approach across Europe. For MEM threshold values for each country, please visit: <a href="https://www.gov.uk/guidance/sources-of-uk-flu-data-influenza-surveillance-in-the-uk#clinical-surveillance-through-primary-care">https://www.gov.uk/guidance/sources-of-uk-flu-data-influenza-surveillance-in-the-uk#clinical-surveillance-through-primary-care</a>.



#### Influenza-confirmed hospitalisations



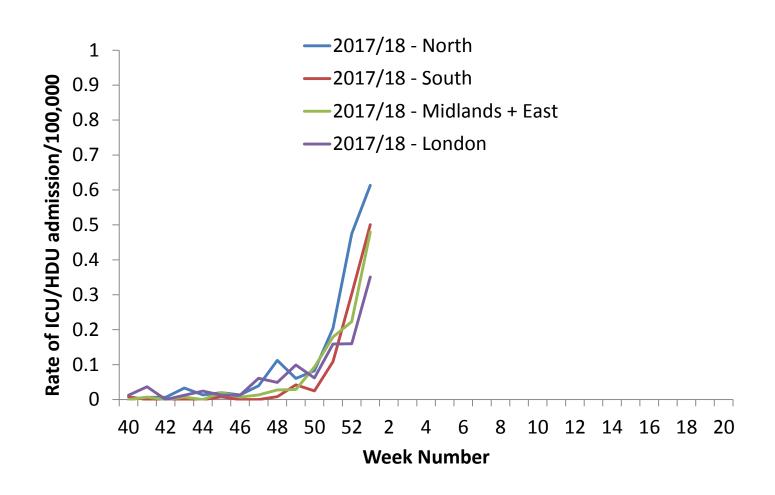
## Weekly ICU/HDU influenza admission rate per 100,000 trust catchment population, England, since week 40 2017



<sup>\*</sup>The Moving Epidemic Method (MEM) has been adopted by the European Centre for Disease Prevention and Control to calculate thresholds for ICU/HDU admission rates for the start of influenza activity (based on 6 seasons) in a standardised approach across Europe. For MEM threshold values, please visit: <a href="https://www.gov.uk/guidance/sources-of-uk-flu-data-influenza-surveillance-in-the-uk#disease-severity-and-mortality-data">https://www.gov.uk/guidance/sources-of-uk-flu-data-influenza-surveillance-in-the-uk#disease-severity-and-mortality-data</a>

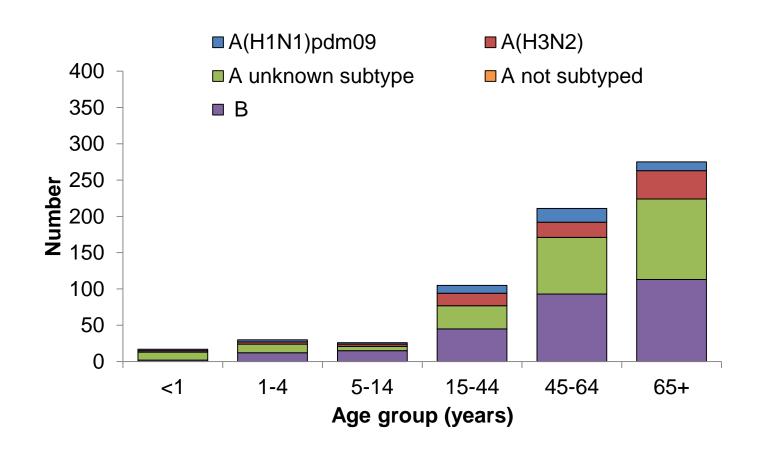


# Weekly ICU/HDU influenza admission rate per 100,000 trust catchment population by PHE region, since week 40 2017



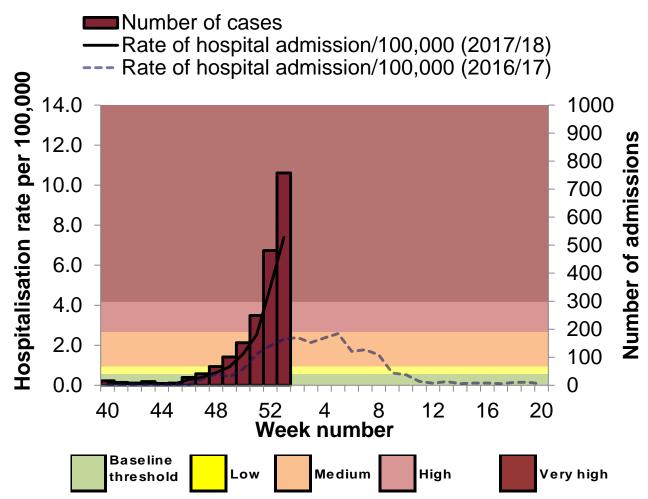


## Influenza confirmed ICU admissions (USISS mandatory) by age and influenza subtype, since week 40 2017





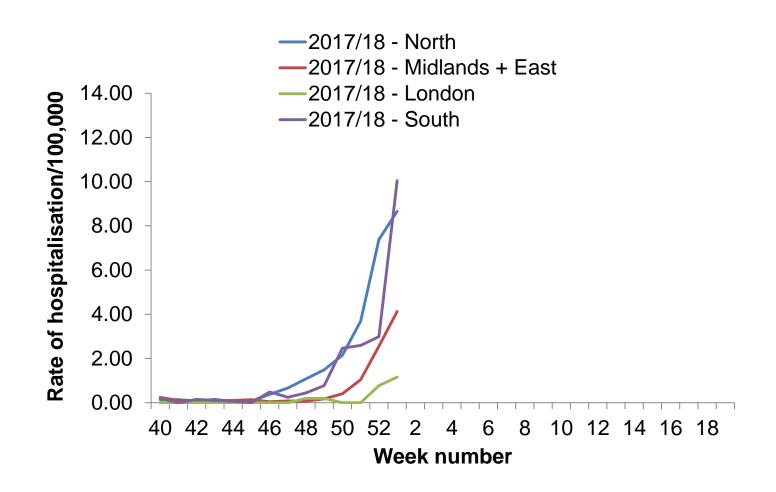
#### Weekly hospitalised influenza case rate per 100,000 trust catchment population, England, since week 40 2017



<sup>\*</sup>The Moving Epidemic Method (MEM) has been adopted by the European Centre for Disease Prevention and Control to calculate thresholds for ICU/HDU admission rates for the start of influenza activity (based on 6 seasons) in a standardised approach across Europe. For MEM threshold values, please visit: <a href="https://www.gov.uk/guidance/sources-of-uk-flu-data-influenza-surveillance-in-the-uk#disease-severity-and-mortality-data">https://www.gov.uk/guidance/sources-of-uk-flu-data-influenza-surveillance-in-the-uk#disease-severity-and-mortality-data</a>



Weekly hospitalised influenza admission rate per 100,000 trust catchment population by PHE region, since week 40 2017



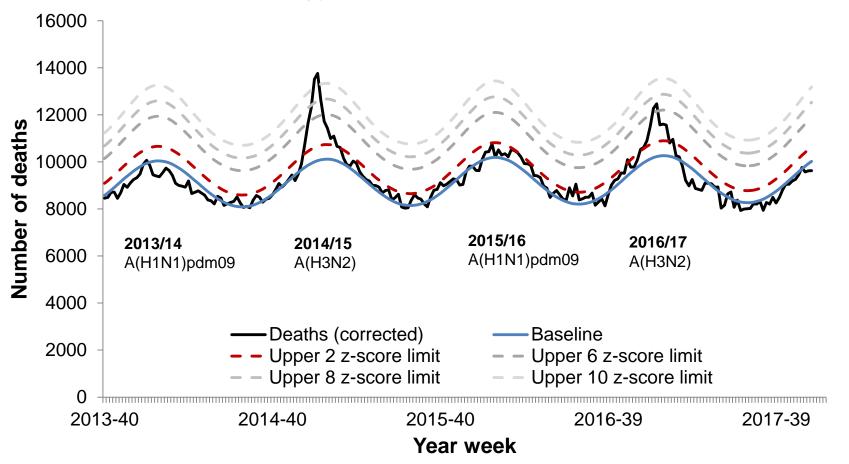


#### All-cause mortality

11 January 2018 Return to main menu

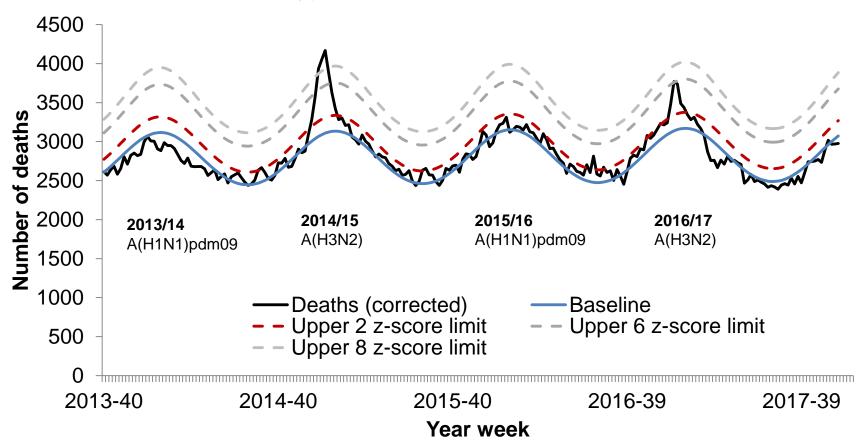


## Excess mortality (all causes) by week of death through the EuroMOMO algorithm in all ages, England



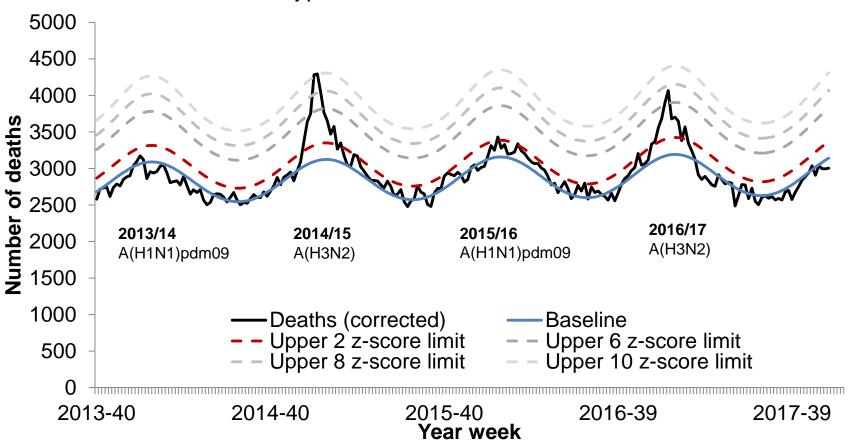


## Excess mortality (all causes) by week of death through the EuroMOMO algorithm in all ages, PHE North of England



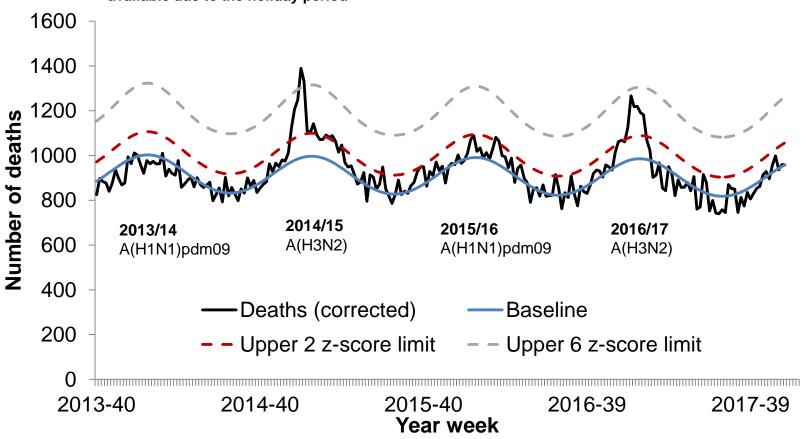


#### Excess mortality (all causes) by week of death through the EuroMOMO algorithm in all ages, PHE Midlands and East of England



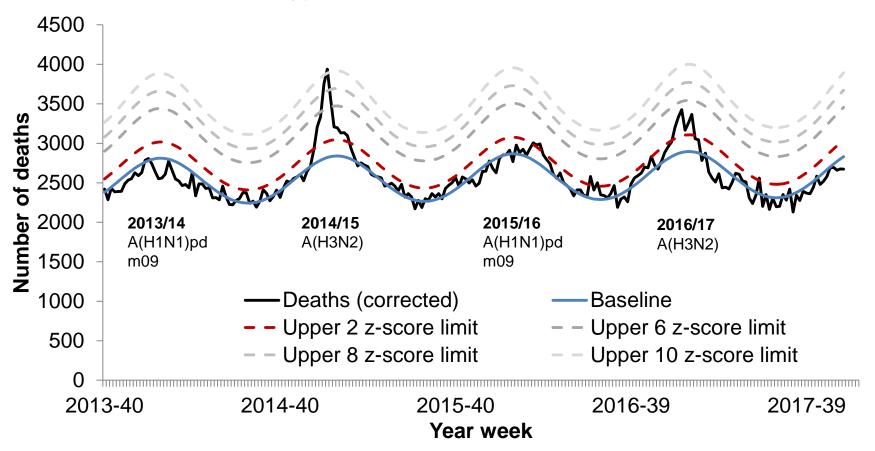


## Excess mortality (all causes) by week of death through the EuroMOMO algorithm in all ages, PHE London





### Excess mortality (all causes) by week of death through the EuroMOMO algorithm in all ages, PHE South of England

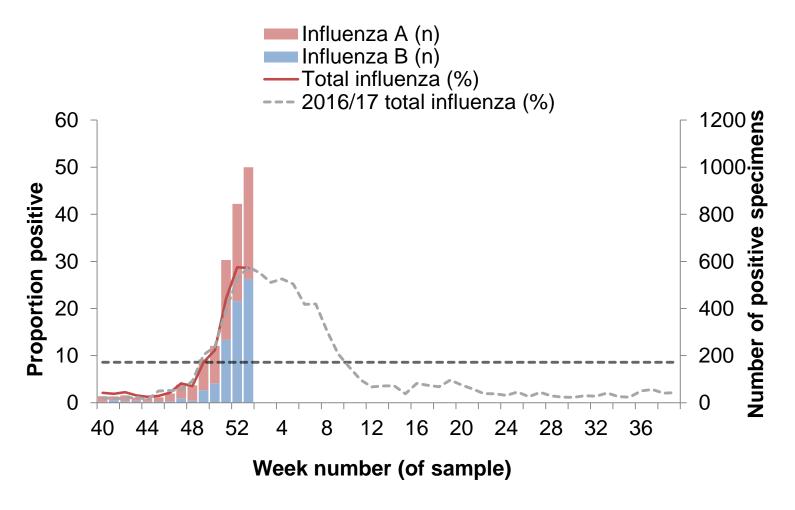




#### Microbiological surveillance

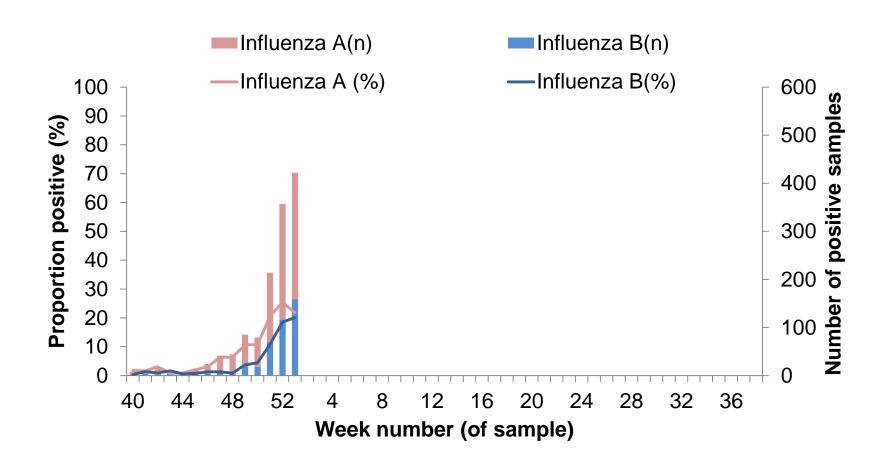


## DataMart: Number and proportion of samples positive for influenza, by type, England



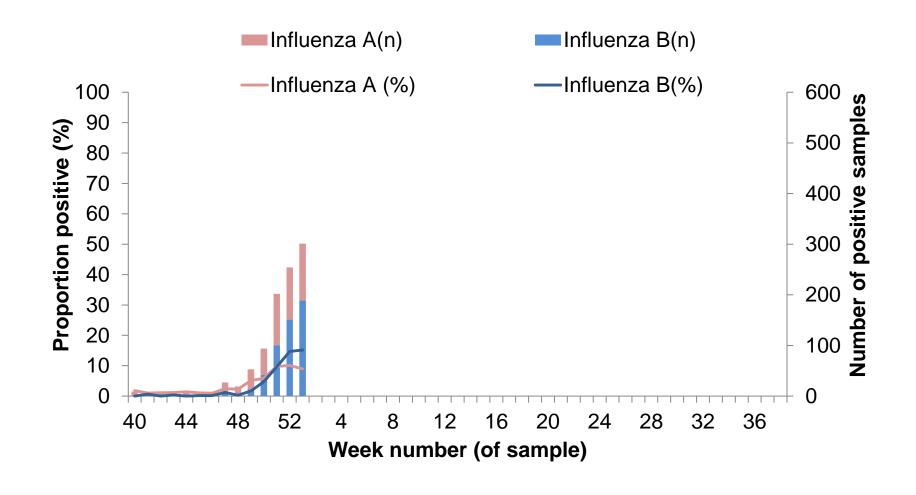


# DataMart: Number and proportion of samples positive for influenza, by type, PHE North of England



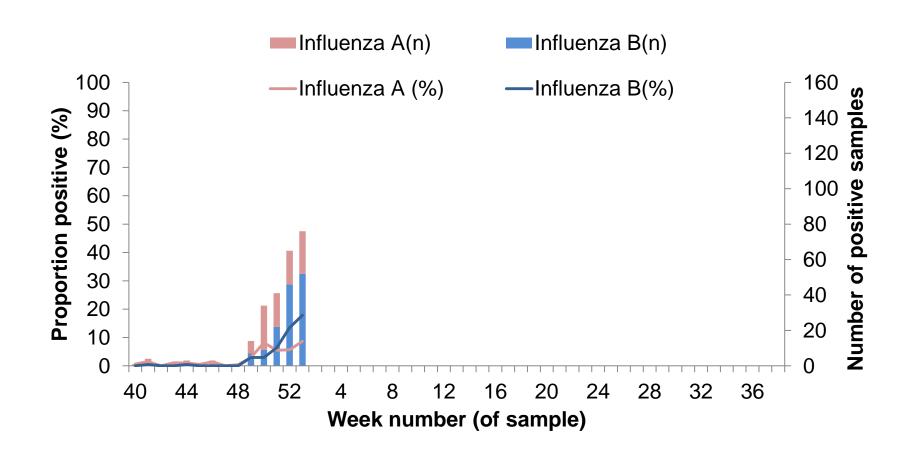


## DataMart: Number and proportion of samples positive for influenza, by type, PHE Midlands and East of England



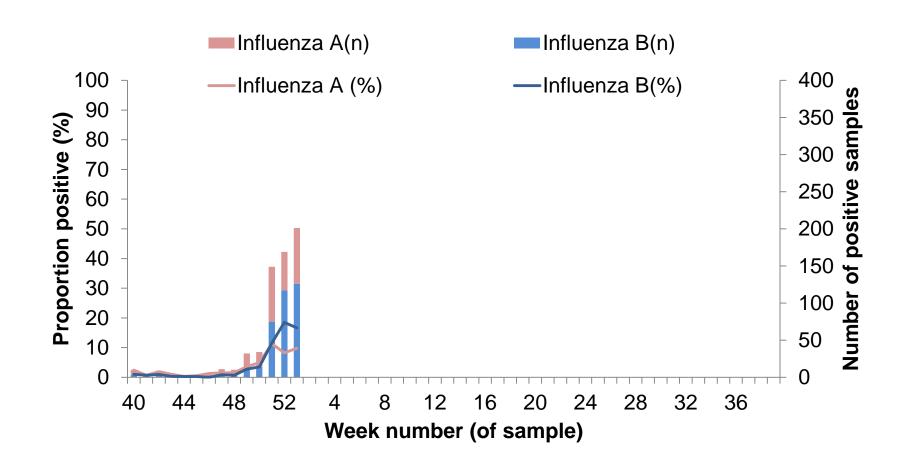


# DataMart: Number and proportion of samples positive for influenza, by type, PHE London



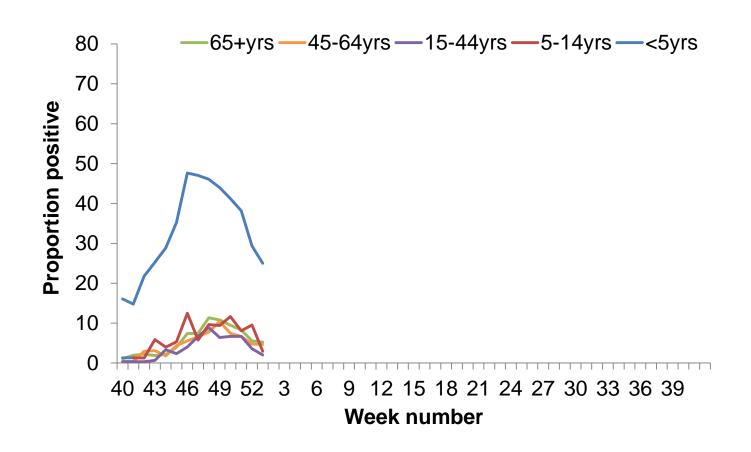


# DataMart: Number and proportion of samples positive for influenza, by type, PHE South of England



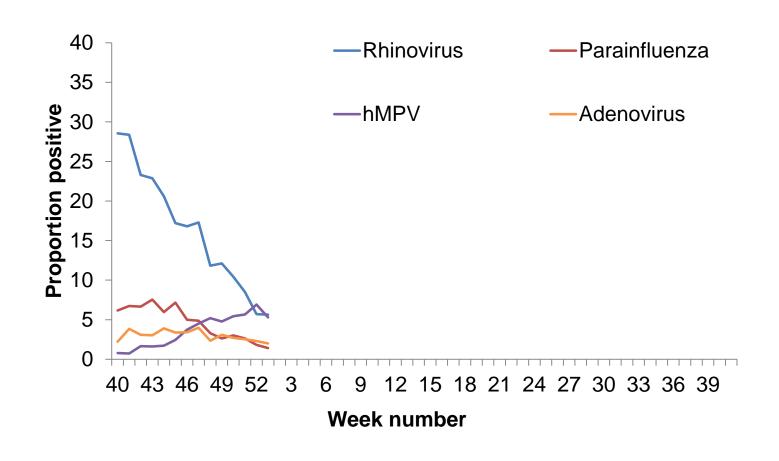


#### DataMart: Proportion of samples positive for RSV, by age group





#### DataMart: Proportion of samples positive for other viruses

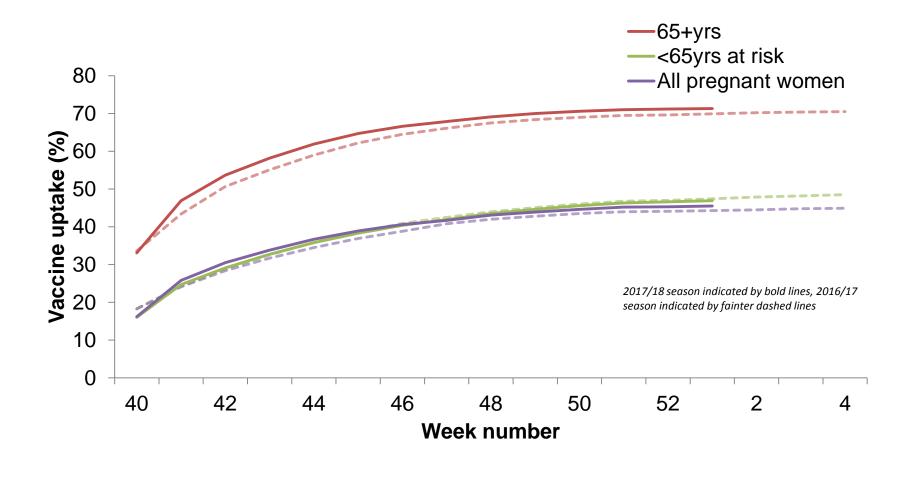




#### Influenza vaccination

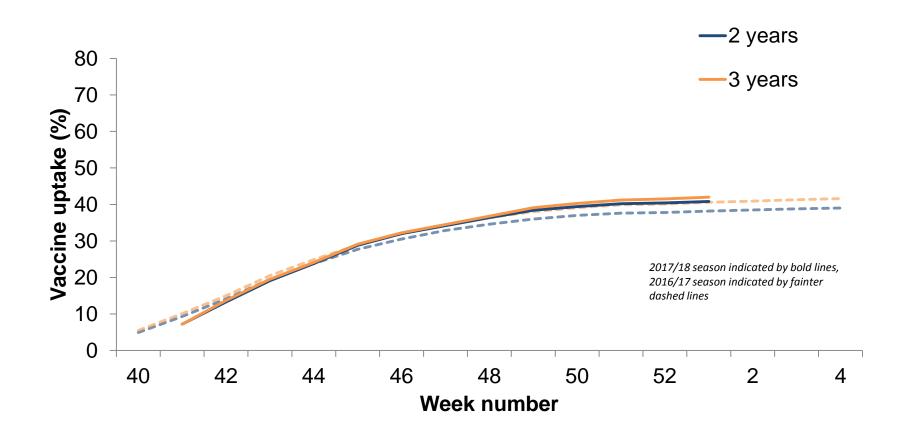


# Seasonal influenza vaccine uptake in targeted groups, 2017/18, England





# Seasonal influenza vaccine uptake in targeted groups, 2017/18, England





#### Links

Sources of UK flu surveillance data:

https://www.gov.uk/sources-of-uk-flu-data-influenza-surveillance-in-the-uk

Weekly flu report

https://www.gov.uk/government/statistics/weekly-national-flu-reports