UK Defence in Numbers



September 2017



The Rt Hon Sir Michael Fallon MP Secretary of State for Defence

Today, UK Armed Forces are busy all around the world. We are guarding NATO's eastern border, striking Daesh in Iraq and Syria, and providing vital humanitarian support in the Mediterranean and Africa. This booklet tells our story in numbers.

This is the story of an annual defence budget – the fifth biggest in the world – that not only continues to meet NATO's 2 per cent commitment but is growing annually by at least 0.5 per cent above inflation. It's an increase this government has guaranteed to maintain in every year of this parliament.

This is the story too of a world class future force that, thanks to our 10-year £178 billion equipment plan, will be bolstered by high-tech capabilities including: digital armoured vehicles; nuclear Dreadnought submarines to maintain continuous at sea patrols; and two new aircraft carriers - the most powerful ships ever built in Britain – with fifth generation F35s to fly from them

And this is the story of a world class defence industry which, besides supporting our brave men and women, provides high value jobs for hundreds of thousands across the country, boosting our exports and bringing billions into the UK economy.

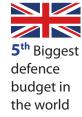
Above all, this is the story of a nation fired up by global ambition. That's why, in a more dangerous age, you'll find Great Britain continuing to step up – using all its power to protect our people, our partners and the values we hold dear.

Mil Filler

What We Spend



£35.3bn Defence expenditure in 2016/17





UK spend per person on defence in 2016/17 (third highest in NATO)



£8.7bn

Spend on new equipment and infrastructure in 2016/17



2.2%

Percentage of GDP spent on defence in 2016



The government is committed to increase defence spending by at least 0.5% above inflation every year of this Parliament




£1.7bn

Research and Development in 2015/16

UK has the 5th Biggest Defence Budget in the World

Top 15 Defence Budgets 2016 (US\$bn)

1. United States







56.9

52.5



6. India



7. Japan

8. France



4. Saudi Arabia 5. United Kingdom

10. South Korea





47.3



12. Brazil



13. Italy



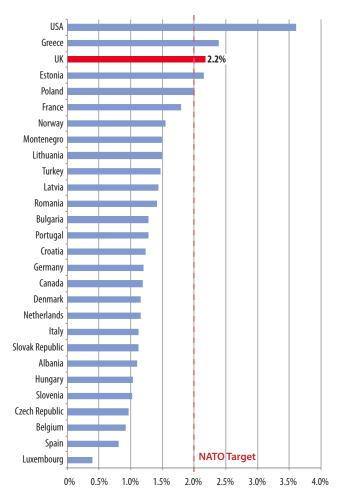
14. Israel



15. Iraq

18.1

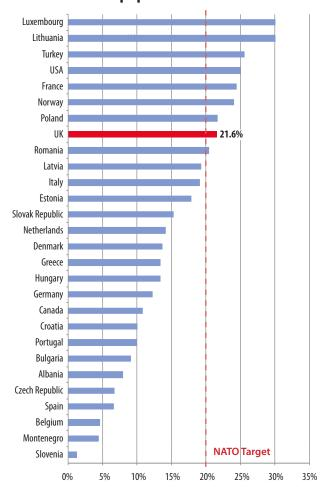
NATO Defence Expenditure as % of GDP - 2016



Defence Expenditure as a % of GDP

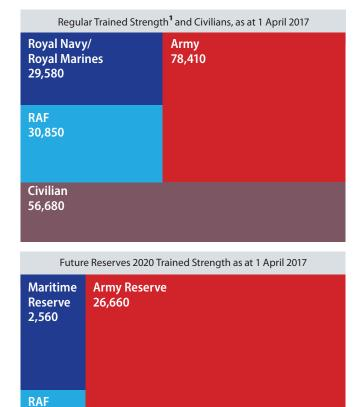
Source: NATO Defence Expenditure of NATO Countries (2010-2017) 29 June 2017

% of NATO Defence Expenditure Spent on Equipment - 2016



Equipment as a % of Defence Expenditure

Trained Military and Civilian Personnel



Source: MOD Annual Report & Accounts 2016/17

Reserves 2,150

^{1.} Defined as Military Full-Time Trained Strength (RN/RM and RAF), Trade Trained Strength (Army).

Diversity in the Armed Forces

Diverse Armed Forces are **stronger**Armed Forces.







Source: SDSR 2015

UK Armed Forces are deployed on over 20 operations in more than 25 countries including



Tackling Extremism/State Aggression

Counter Daesh - around 1,350 currently deployed

Nigeria - 300 providing training to Nigerian Armed Forces to counter Boko Haram operations

Ukraine - 100 deployed at any one time to train Ukrainian Armed Forces in 2017

NATO Missions

Afghanistan - UK deployment of around 600

Estonia - around 800 currently deployed as part of NATO's Enhanced Forward Presence

Poland - around 150 deployed as part of NATO Enhanced Forward Presence

Romania - around 150 people deployed as part of NATO Enhanced Air Policing

Mediterranean - 660 deployed at sea commanding a NATO Maritime Task Group and supporting NATO objectives in the Region

Humanitarian/Peacekeeping Operations

Southern Mediterranean - around 80 currently deployed in support of EU operations to counter illegal people trafficking

Somalia - commitment to deploy up to 100 at any one time in support of EU and UN operations in 2017

South Sudan - around 350 currently deployed in support of UN operations, including a Role 2 Hospital

Cyprus - around 250 currently deployed in support of UN operations

Caribbean - 160 at sea conducting counter narcotics, humanitarian aid and disaster relief operations and supporting UK Overseas Territories

Source: MOD Annual Report & Accounts 2016/17

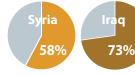
Campaign Against Daesh - UK Military Contribution, as at 23rd August 2017



The UK has conducted the 2nd highest number of strikes -

1,318 in Iraq and 196 in Syria

Territory reclaimed from Daesh rule:





Over **4.2m** people liberated

350,000 pupils have returned to school in East Mosul The UK has helped train **55,000** — Iraqi Security Forces



£

Source: MOD

The UK has pledged **£209.5m** to assist humanitarian relief in Iraq

The UK has committed **£2.46bn** to humanitarian aid in Syria, our largest ever response to a single humanitarian crisis



Defence Advisers/Attachés



Region	No. of Attachés	Countries
Asia (exc. Middle East)		Bangladesh, Brunei, Burma, China, India, Indonesia, Japan, Kazakhstan, South Korea, Malaysia, Nepal, Pakistan, Singapore ,Thailand, Uzbekistan, Vietnam
Central America / Caribbean	2	Jamaica, Mexico
Europe (ex. UK)	27	Albania, Austria, Bosnia & Herzegovina, Croatia, Cyprus, Czech Republic, Denmark, Estonia, Finland, France, Georgia, Germany, Greece, Ireland, Italy, Latvia, Lithuania, Macedonia, Netherlands, Norway, Poland, Romania, Russia, Serbia, Spain, Sweden, Ukraine
North Africa / Middle East	16	Afghanistan, Algeria, Bahrain, Egypt, Iraq, Israel, Jordan, Kuwait, Lebanon, Libya, Morocco, Oman, Qatar, Saudi Arabia, Turkey, United Arab Emirates
North America	2	Canada, United States of America
Oceania	2	Australia, New Zealand
South America	4	Argentina, Brazil, Chile, Colombia
Sub Saharan Africa	12	Ethiopia, Ghana, Kenya, Nigeria, Senegal, Sierra Leone, Somalia, South Africa, South Sudan, Sudan, Uganda, Zimbabwe
Total	81	

Source: MOD

£178bn Planned Expenditure on Equipment and Support between 2016-2026



Joint Force 2025

Our ambition for 2025, set out in SDSR 2015

JOINT

Joint Headquarters, Forces and Enablers

Special Forces
Squadrons



Special Reconnaissance and Support Secure IT and Communications Systems



SKYNET 5 Space Operations Centre

Defence Intelligence



Joint Cyber Group

Defence Medical and Dental Services



(including 3 Field Hospitals)

STRATEGIC BASE

Ministry of Defence and Permanent Operating Bases

Strategic Headquarters



Global Defence Network

Science, Technology



and Research Capability

'



Whole Force

Military, Civilian, Industry Collaboration

Equipment Support



Logistics

MARITIME

Delivery of the deterrent and a Maritime Task Group from:



4 x SSBN (Nuclear Deterrent)



19 x Frigates and Destroyers



3 Commando Brigade 2 x Landing Platform Dock 3 x Landing Ship Dock



7 x SSN (Hunter Killer Submarines)



18 Inshore Patrol Vessels Up to 6 Offshore Patrol Vessels



6 x Fleet Tankers 3 x Fleet Solid Support Ships



2 x Aircraft Carriers



12 x Mine Hunters 3 x Survey Vessels 1 x Ice Patrol Ship



4 x Merlin MK2 Squadrons 2 x Wildcat Squadrons

Source: SDSR 2015

LAND

A war fighting Division from:



2 x Armoured Infantry Brigades



6 x Infantry Brigades (overseas engagement & UK resilience)



4 x Apache Squadrons 4 x Wildcat Squadrons 3 x Watchkeeper Batteries



2 x Strike Brigades



77 Brigade (Information Warfare)



2 x Puma Squadrons 3 x Chinook Squadrons 2 x Merlin Mk4 Squadrons



16 Air Assault Brigade



1 (Intellegence, Surveillance & Reconnaissance) Brigade



Enabling capabilities (Artillery, Engineers & Logistics)

AIR

An Air Group from:



>20 x Protector



2 x F-35 Lightning Squadrons



14 x Voyager



9 x P8 Maritime Patrol Aircraft



7 x Typhoon Squadrons



8 x C-17 Globemaster



3 x Rivet Joint (Airseeker) 8 x Shadow 6 x E-3D Sentry

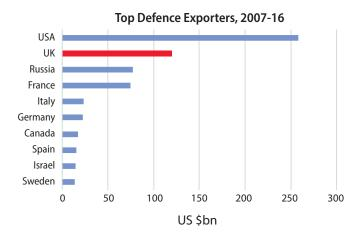


6 x Force Protection Wings

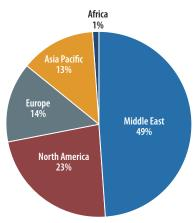


22 x A400M Atlas 14 x C-130J Hercules

The UK is the 2nd largest exporter of Defence products and services, with exports of \$120bn between 2007 & 2016

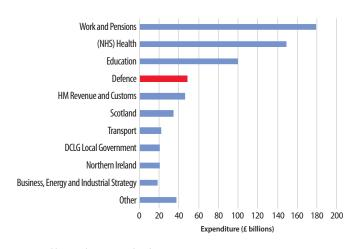


The largest markets for UK Defence exports in 2016 were the Middle East and North America



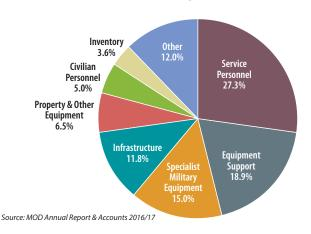
Source: UK Defence and Security Export Statistics 2016

4th largest Government Department by Expenditure - 2016/17



Source: Public Expenditure Statistical Analysis 2017

Breakdown of Defence Expenditure 2016/17



MOD spent £18.7bn with UK industry in 2015/16

This means per capita MOD spends...



Source: MOD Regional Expenditure with UK Industry and Commerce 2015/16

MOD expenditure with UK industry in 2015/16 directly supported 1 in every 200 jobs in the UK

Technical, Financial Services & Other Business Services (including R&D, Equipment testing, Education and Healthcare)



Shipbuilding and Repair **19,250 jobs**





Other Manufacturing **10,100 jobs**

Aircraft and spacecraft **7,150 jobs**






Weapons and Ammunition **5,950 jobs**

Construction **5,900 jobs**



Source: MOD Regional Expenditure with UK Industry and Commerce 2015/16

In 2016/17 MOD enrolled 12,630 new apprentices





"I wanted a different life from the 9 – 5 job – my apprenticeship means I can get skills and still do a job that I love."



"I would definitely recommend this career to anyone thinking about it as it will allow them opportunities to travel, meet new people and gain a trade and aualifications."



"My apprenticeship has given me experiences that are not available anywhere else."

Source: MOD

Defence Innovation Initiative

Defence and

Innovation
and Research InSight
Unit (IRIS) is deciphering
trends in external
technology and
innovation

Defence and Security Accelerator has received 547 proposals in 6 months, with 15% funded

Defence
Innovation Fund, worth
around £800m, is
enabling development
and exploitation of
innovative ideas

External
Innovation Advisory
Panel is providing the
department with expertise,
advice and challenge

1.2%

of the core Defence budget is dedicated to Science and Technology

Source: MOD

The Armed Forces Covenant

Over 1,300 UK organisations

are now signed up to the Covenant





100% Of Local Authorities in Great Britain have signed the Covenant

Over **£270m** has been allocated

to deliver Covenant commitments since its launch in 2011



172 Projects funded to support the Armed Forces community in 2016



£22m Service Pupil

Premium payments supporting

73,000 pupils



Source: Covenant in Numbers 2016



Developed by DPandA © Crown Copyright 2017 Published by the Ministry of Defence UK This document is available at www.gov.uk

> Design MOD DDC Graphics Ref: DDC02017