

Protecting and improving the nation's health

Monthly Legionella Report August 2017

National Surveillance Scheme for Legionnaires' disease in Residents of England and Wales

About Public Health England

Public Health England exists to protect and improve the nation's health and wellbeing, and reduce health inequalities. We do this through world-class science, knowledge and intelligence, advocacy, partnerships and the delivery of specialist public health services. We are an executive agency of the Department of Health, and are a distinct delivery organisation with operational autonomy to advise and support government, local authorities and the NHS in a professionally independent manner.

Public Health England Wellington House 133-155 Waterloo Road London SE1 8UG Tel: 020 7654 8000 www.gov.uk/phe Twitter: @PHE_uk Facebook: www.facebook.com/PublicHealthEngland

For queries relating to this document, please contact: falguni.naik@phe.gov.uk

© Crown copyright 2017

You may re-use this information (excluding logos) free of charge in any format or medium, under the terms of the Open Government Licence v3.0. To view this licence, visit OGL or email psi@nationalarchives.gsi.gov.uk. Where we have identified any third party copyright information you will need to obtain permission from the copyright holders concerned.

Published September 2017 PHE publications gateway number: 2017350



Contents

About Public Health England	2
Introduction	3
Legionella data: August 2017	4

Introduction

The national surveillance scheme for Legionnaires' disease in residents of England and Wales is co-ordinated by PHE.

The main objectives of the scheme are to:

- detect clusters and outbreaks of Legionella in England and Wales or abroad through the surveillance of all reported cases
- identify sources of infection so that control measures can be assessed and where necessary improved upon, to prevent further cases
- as a member state, collaborate with the European Legionnaires' disease Surveillance Network (ELDSNet) in the detection, control and prevention of cases, clusters and outbreaks within European countries through the reporting of travel associated cases of Legionnaires' disease

This report provides a summary of data extracted from the national Legionella database for confirmed and suspected cases of Legionellosis in residents of England and Wales, as reported to the national surveillance scheme during the month of August 2017.

The report may not provide an accurate representation of Legionella activity in England and Wales during this time period due to delays in reporting. This means that the data for this month may not be comparable with data for the same period in previous years. Changes as updates reported after the date of this report will be updated in subsequent monthly reports as further data becomes available.

Figures are correct at the time of publication and may be subject to change.

Legionella data: August 2017

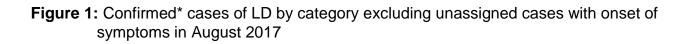
All data presented in this report is correct as at 06 September 2017.

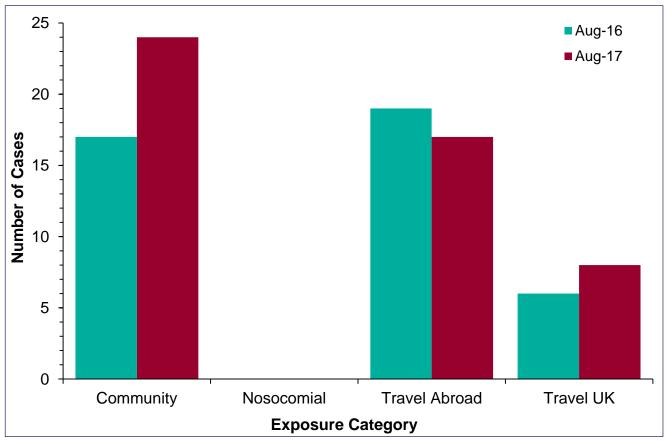
Table 1: Cases reported/notified[†]

Number of reported/notified [†] cases [‡] of Legionnaires' disease during August 2017	99
Number of reported/notified [†] cases of LD since 01 January 2017	445

 reported/notified cases are any cases reported to the national surveillance scheme via regional colleagues, laboratories and statutory notifications (including all confirmed and nonconfirmed cases).

⁺ cases reported with onset of symptoms between 01 January to 31 August 2017, inclusive.





* cases confirmed to have pneumonia and laboratory confirmation of Legionella infection; includes some with incomplete data.

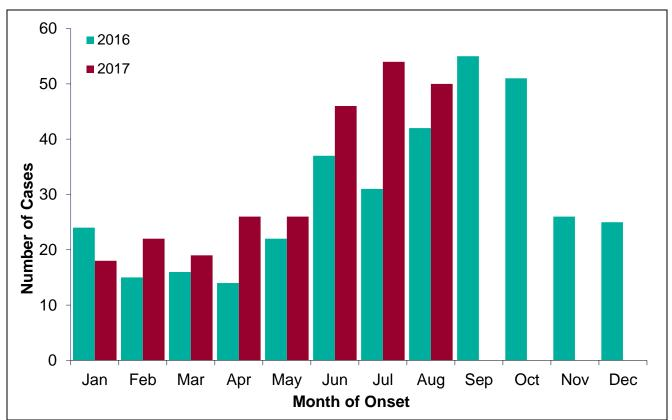
Category	Confirmed* cases with onset in August 2017	Confirmed* cases with onset since January 2017
Community	24	110
Nosocomial	0	3
Travel abroad	17	119
Travel UK	8	28
Unassigned	1	1
Total	50	261

Table 2: Number of confirmed* cases of LD by category with onset in August 2017

* cases confirmed to have pneumonia and laboratory confirmation of Legionella infection; includes some with incomplete data.

nb: figure in this table are not equivalent to table 1 as cases reported in August may have earlier onset dates or reported cases may later prove to be negative or probable.

Figure 2: Confirmed* cases of LD by month of onset in 2016 and 2017



* cases confirmed to have pneumonia and laboratory confirmation of Legionella infection; includes some with outstanding data.

Table 3: All confirmed* and incomplete cases by PHE centre of residence

	Onset in August 2017		Onset since January 2017	
Region of residence	Confirmed* cases	Cases where data is still awaited	Confirmed* cases	Cases where data are still awaited
East Midlands	4	-	24	-
East of England	3	-	33	-
London	12	1	42	1
North East	2	1	6	1
North West	6	1	27	1
South East	5	-	28	-
South West	6	-	27	-
Wales	2	3	10	4
West Midlands	9	1	32	1
Yorkshire & Humber	-	-	30	-
Other	-	-	1	-
Unknown	1	1	1	1
Total	50	8	261	9

* cases confirmed to have pneumonia and laboratory confirmation of Legionella infection; includes some with outstanding data.

Table 4: Positive clinical tests of confirmed* cases of LD with onset of symptoms since

 January 2017

	Number of confirmed cases	Number of cases with respiratory samples	Number of culture &/or PCR positive cases	Number of cases with SBT identified
Total number of cases	261	88	72	47

PCR: polymerase chain reaction **SBT:** sequence based typing

Of the 261 cases of Legionnaires' disease reported to the National Surveillance Scheme 88 (33.7%) cases had a respiratory specimen taken and tested for Legionella infection. Since January 2017, of the 88 cases where a respiratory specimen was tested by culture and/or PCR, 72 (81.8%) specimens tested positive for *Legionella pneumophila* serogroup 1 and a complete or partial sequence type has been determined for 47 (65.3%) of culture and/or PCR positive cases

(Please note that some results may still be pending at the time of this report.)

Comments

None for August 2017