

Protecting and improving the nation's health

CVD: Primary Care Intelligence Packs

NHS Rotherham CCG

June 2017 Version 1

Contents

1.	Introduction	3
2.	CVD prevention	
	<u>The narrative</u>	11
	<u>The data</u>	13
3.	Hypertension	
	<u>The narrative</u>	16
	<u>The data</u>	17
4.	Stroke	
	<u>The narrative</u>	27
	<u>The data</u>	28
5.	<u>Diabetes</u>	
	<u>The narrative</u>	42
	<u>The data</u>	43
6.	<u>Kidney</u>	
	<u>The narrative</u>	53
	<u>The data</u>	54
7.	Heart	
	<u>The narrative</u>	65
	<u>The data</u>	66
8.	Outcomes	82
9.	Appendix	88

This document is valid only when viewed via the internet. If it is printed into hard copy or saved to another location, you must first check that the version number on your copy matches that of the one online. Printed copies are uncontrolled copies.

Introduction

This intelligence pack has been compiled by GPs and nurses and pharmacists in the Primary Care CVD Leadership Forum in collaboration with the National Cardiovascular Intelligence Network

Matt Kearney George Kassianos Chris Harris Ivan Benett Mike Kirby Helen Williams Nigel Rowell Sally Christie Bruce Taylor Richard Mendelsohn

Sarit Ghosh Jo Whitmore Jan Procter-King Ruth Chambers Peter Green Quincy Chuhka Ali Morgan Clare Hawley Mike Knapton Chris Arden Kathryn Griffith Matthew Fay Yassir Javaid Ahmet Fuat Kamlesh Khunti Sheila McCorkindale Stephen Kirk Paul Wright John Robson David Fitzmaurice

Primary Care CVD

Local intelligence as a tool for clinicians and commissioners to improve outcomes for our patients

Why should we use this CVD Intelligence Pack

The high risk conditions for cardiovascular disease (CVD) - such as hypertension, atrial fibrillation, high cholesterol, diabetes, non-diabetic hyperglycaemia and chronic kidney disease - are the low hanging fruit for prevention in the NHS because in each case late diagnosis and suboptimal treatment is common and there is substantial variation. High quality primary care is central to improving outcomes in CVD because primary care is where much prevention and most diagnosis and treatment is delivered.

This cardiovascular intelligence pack is a powerful resource for stimulating local conversations about quality improvement in primary care. Across a number of vascular conditions, looking at prevention, diagnosis, care and outcomes, the data allows comparison between clinical commissioning groups (CCGs) and between practices.

This is not about performance management because we know that variation can have more than one interpretation. But patients have a right to expect that we will ask challenging questions about how the best practices are achieving the best, what average or below average performers could do differently, and how they could be supported to perform as well as the best.

How to use the CVD intelligence pack

The intelligence pack has several sections – CVD prevention, hypertension, stroke and atrial fibrillation (AF), diabetes, kidney disease, heart disease and heart failure. Each section has one slide of narrative that makes the case and asks some questions. This is followed by data for a number of indicators, each with benchmarked comparison between CCGs and between practices.

Use the pack to identify where there is variation that needs exploring and to start asking challenging questions about where and how quality could be improved. We suggest you then develop a local action plan for quality improvement – this might include establishing communities of practice to build clinical leadership, systematic local audit to get a better understanding of the gaps in care and outcomes, and developing new models of care that mobilise the wider primary care team to reduce burden on general practice.

Data and methods

This slide pack compares the clinical commissioning group (CCG) with CCGs in its strategic transformation plan (STP) and England. Where a CCG is in more than one STP, it has been allocated to the STP with the greatest geographical or population coverage. The slide pack also compares the CCG to its 10 most similar CCGs in terms of demography, ethnicity and deprivation. For information on the methodology used to calculate the 10 most similar CCGs please go to: http://www.england.nhs.uk/resources/resources-for-ccgs/comm-for-value/

The 10 most similar CCGs to NHS Rotherham CCG are: NHS Tameside and Glossop CCG NHS Hartlepool and Stockton-on-Tees CCG NHS Barnsley CCG NHS St Helens CCG NHS Wakefield CCG NHS Wigan Borough CCG NHS Wigan Borough CCG NHS Wirral CCG NHS Stoke On Trent CCG NHS Doncaster CCG NHS Halton CCG

The majority of data used in the packs is taken from the 2015/16 Quality and Outcomes Framework (QOF). Where this is not the case, this is indicated in the slide. All GP practices that were included in the 2015/16 QOF are included. Full source data are shown in the appendix.

For the majority of indicators, the additional number of people that would be treated if all practices were to achieve as well as the average of the top achieving practices is calculated. This is calculated by taking an average of the intervention rates (ie the denominator includes exceptions) for the best 50% of practices in the CCG and applying this rate to all practices in the CCG. Note, this number is not intended to be proof of a realisable improvement; rather it gives an indication of the magnitude of available opportunity.

Why does variation matter?

The variation that exists between demographically similar CCGs and between practices illustrates the local potential to improve care and outcomes for our patients

Benchmarking is helpful because it highlights variation.

Of course it has long been acknowledged that some variation is inevitable in the healthcare and outcomes experienced by patients.

But John Wennberg, who has championed research into clinical variation over four decades and who founded the pioneering Dartmouth Atlas of Health Care, concluded that much variation is unwarranted – ie it cannot be explained on the basis of illness, medical evidence, or patient preference, but is accounted for by the willingness and ability of doctors to offer treatment. A key observation about benchmarking data is that it does not tell us why there is variation. Some of the variation may be explained by population or case mix and some may be unwarranted. We will not know unless we investigate.

Benchmarking may not be conclusive. Its strength lies not in the answers it provides but in the questions it generates for CCGs and practices.

For example:

- 1. How much variation is there in detection, management, exception reporting and outcomes?
- 2. How many people would benefit if average performers improved to the level of the best performers?
- 3. How many people would benefit if the lowest performers matched the achievement of the average?
- 4. What are better performers doing differently in the way they provide services in order to achieve better outcomes?
- 5. How can the CCG support low and average performers to help them match the achievement of the best?
- 6. How can we build clinical leadership to drive quality improvement?

There are legitimate reasons for exception reporting. But

Excepting patients from indicators puts them at risk of not receiving optimal care and of having worse outcomes. It is also likely to increase health inequalities. The substantial variation seen in exception reporting for some indicators suggests that some practices are more effective than others at reaching their whole population. Benchmarking exception reporting allows us to identify the practices that need support to implement the strategies adopted by low excepting practices.

7

Cluster methodology: your most similar practices

Each practice has been grouped on the basis of demographic data into 15 national clusters. These demographic factors cover:

- deprivation (practice level)
- age profile (% < 5, % < 18, % 15-24, % 65+, % 75+, % 85+)
- ethnicity (% population of white ethnicity)
- practice population side

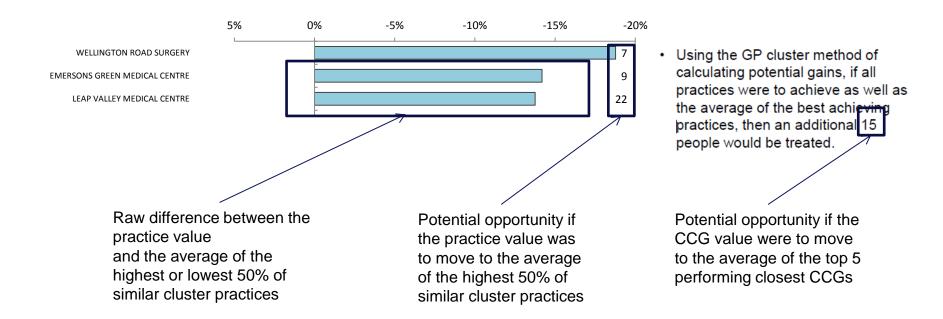
These demographic factors closely align with those used to calculate the "Similar 10 CCGs".

These demographic factors have been used to compare practices with similar populations to account for potential factors which may drive variation. Some local interpretation will need to be applied to the data contained within the packs as practices with significant outlying population characteristics e.g. university populations or care home practices will need further contextualisation.

Further detailed information including full technical methodology and a full PDF report on each of the 15 practice clusters is available here: <u>https://github.com/julianflowers/geopractice</u>.

Cluster methodology: calculating potential gains

The performance of every practice in the GP cluster contributes to the average of the top performing 50% of practices to form a benchmark.



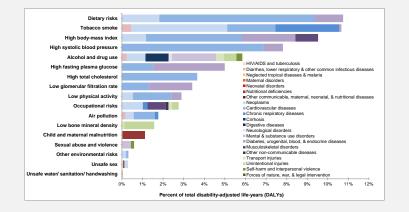
The difference between the benchmark and the selected practices is displayed on this chart. The benchmark will most likely be different for different practices as they are in different clusters, so the difference is the key measure here. If the practice performance is below the benchmark, the difference is applied to the denominator plus exceptions to demonstrate potential gains on a practice basis. The potential gains on a CCG basis are calculated based on the difference between the top 5 performing closest CCGs and the selected CCG, applied to the denominator plus exceptions.

CVD prevention

CVD prevention

"The NHS needs a radical upgrade in prevention if it is to be sustainable" 5 year Forward View 2014

This is because England faces an epidemic of largely preventable non-communicable diseases, such as heart disease and stroke, cancer, Type 2 diabetes and liver disease.



The Global Burden of Disease Study (next slide) shows us that the leading causes of premature mortality include diet, tobacco, obesity, raised blood pressure, physical inactivity and raised cholesterol. The radical upgrade in prevention needs population-level approaches. But it also needs interventions in primary care for individuals with behavioural and clinical risk factors. The size of the prevention problem

- 2/3 of adults are obese or overweight
- 1/3 of adults are physically inactive
- average smoking prevalence is 17% but is much higher in some communities
- in high risk conditions like atrial fibrillation, high blood pressure, diabetes and high ten year CVD risk score, up to half of all people do not receive preventive treatments that are known to be highly effective at preventing heart attacks and strokes
- around 90% of people with familial hypercholesterolaemia are undiagnosed and untreated despite their average 10 year reduction in life expectancy

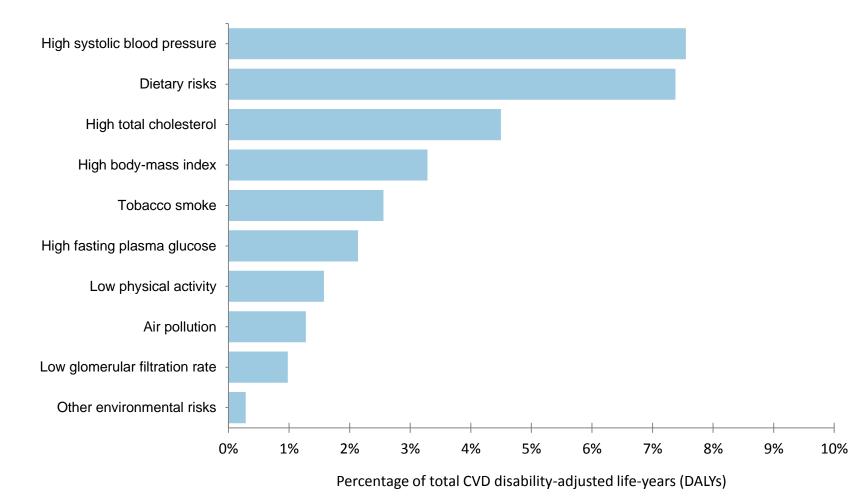
Social prescribing and wellbeing hubs offer new models for supporting behaviour change while reducing burden on general practice.

The NHS Health Check is a systematic approach to identifying local people at high risk of CVD, offering behaviour change support and early detection of the high risk but often undiagnosed conditions such as hypertension, atrial fibrillation, CKD, diabetes and prediabetes.

Question: What proportion of our local eligible population is receiving the NHS Health Check and how effective is the follow-up management of their clinical risk factors in primary care?

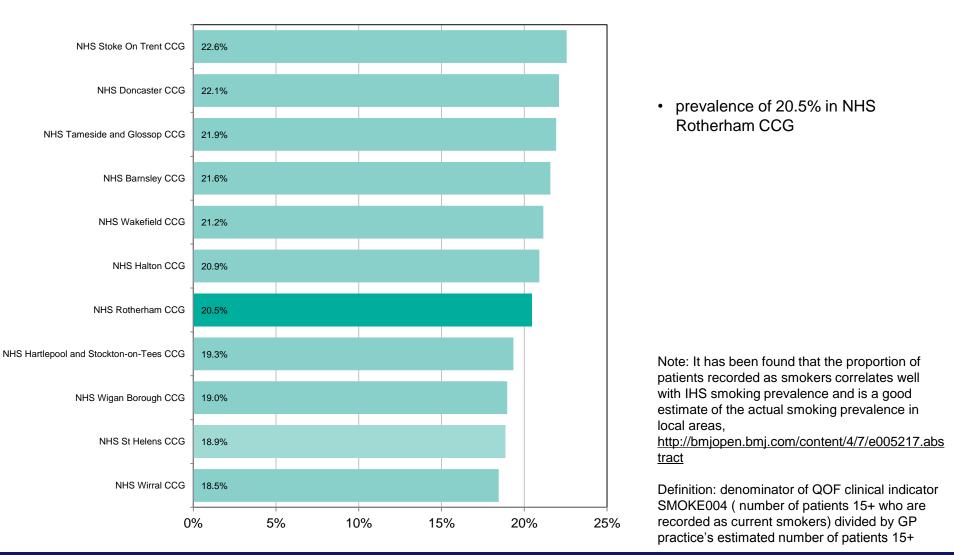
Global Burden of Disease Study 2015

Risk Factors for premature death and disability caused by CVD in England, expressed as a percentage of total disability-adjusted life-years



Estimated smoking prevalence (QOF) by CCG

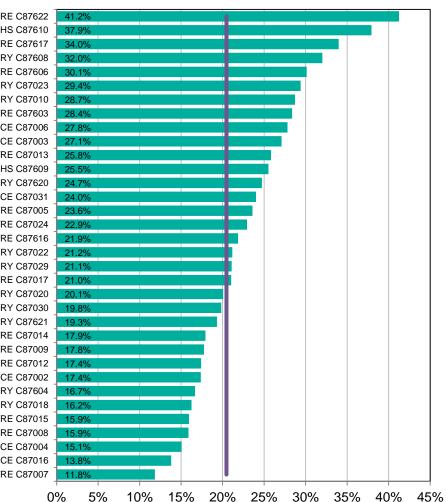
Comparison with demographically similar CCGs



Estimated smoking prevalence (QOF) by GP practice

GP Practice CCG

GATEWAY PRIMARY CARE C87622 CANKLOW ROAD SURGERY RCHS C87610 THRYBERGH MEDICAL CENTRE C87617 SHAKESPEARE ROAD SURGERY C87608 QUEEN'S MEDICAL CENTRE C87606 **BROOKFIELD SURGERY C87023** YORK ROAD SURGERY C87010 **GREASBROUGH MEDICAL CENTRE C87603** THE MAGNA GROUP PRACTICE C87006 WOODSTOCK BOWER GROUP PRACTICE C87003 PARKGATE MEDICAL CENTRE C87013 **ROSEHILL MEDICAL CENTRE RCHS C87609** MANOR FIELD SURGERY C87620 DR SHRIVASTAVA'S PRACTICE C87031 ST ANN'S MEDICAL CENTRE C87005 **RAWMARSH HEALTH CENTRE C87024 BLYTH ROAD MEDICAL CENTRE C87616** VILLAGE SURGERY C87022 MARKET SURGERY C87029 CLIFTON MEDICAL CENTRE C87017 **GREENSIDE SURGERY C87020 CROWN STREET SURGERY C87030 BROOM VALLEY ROAD SURGERY C87621 TREETON MEDICAL CENTRE C87014 BRINSWORTH MEDICAL CENTRE C87009 BROOM LANE MEDICAL CENTRE C87012 DINNINGTON GROUP PRACTICE C87002** THORPE HESLEY SURGERY C87604 HIGH STREET SURGERY C87018 WICKERSLEY HEALTH CENTRE C87015 SWALLOWNEST HEALTH CENTRE C87008 **KIVETON PARK MEDICAL PRACTICE C87004** MORTHEN ROAD GROUP PRACTICE C87016 **STAG MEDICAL CENTRE C87007**



- 43,731 people who are recorded as smokers in NHS Rotherham CCG
- GP practice range: 11.8% to 41.2%

Note: This method is thought to be a reasonably robust method in estimating smoking prevalence for the majority of GP practices. However, caution is advised for extreme estimates of smoking prevalence and those with high numbers of smoking status not recorded and exceptions.

Hypertension

Hypertension

The Global Burden of Disease Study confirmed high blood pressure as a leading cause of premature death and disability

High blood pressure is common and costly

- · it affects around a quarter of all adults
- the NHS costs of hypertension are around £2bn
- social costs are probably considerably higher

What do we know?

- at least half of all heart attacks and strokes are caused by high blood pressure and it is a major risk factor for chronic kidney disease and cognitive decline
- treatment is very effective every 10mmHg reduction in systolic blood pressure lowers risk of heart attack and stroke by 20%
- despite this 4 out of 10 adults with hypertension, over 5 and a half million people in England, remain undiagnosed
- and even when the condition is identified, treatment is often suboptimal, with blood pressure poorly controlled in about 1 out of 3 individuals

The Missing Millions

On average, each CCG in England has 26,000 residents with undiagnosed hypertension – these individuals are unaware of their increased cardiovascular risk and are untreated.

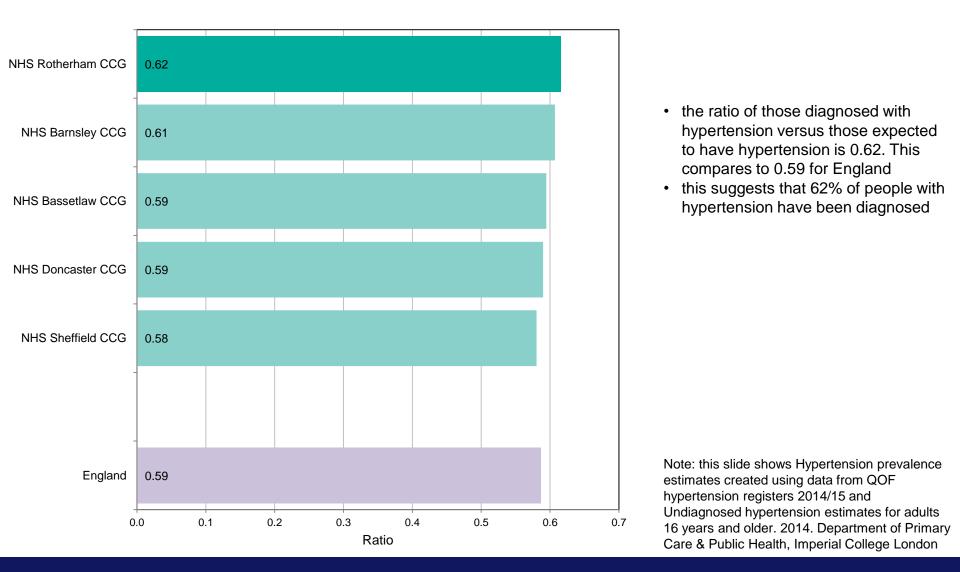
What questions should we ask in our CCG?

- 1. for each indicator how wide is the variation in achievement and exception reporting?
- 2. how many people would benefit if all practices performed as well as the best?
- 3. how can we support practices who are average or below average to perform as well as the best in:
 - detection of hypertension
 - management of hypertension

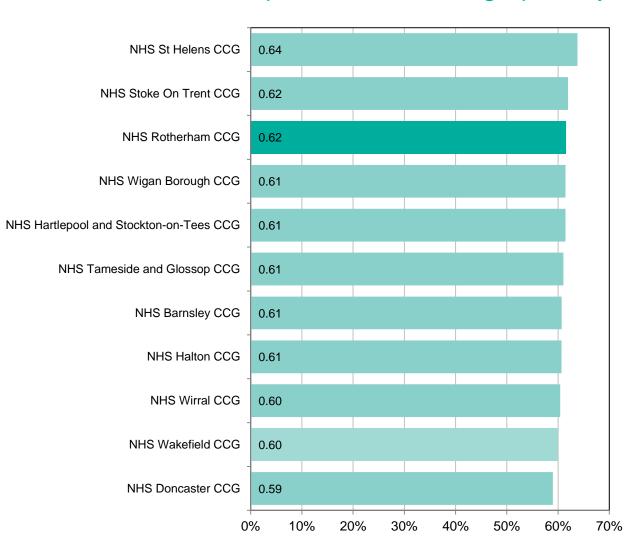
What might help?

- support practices to share audit data and systematically identify gaps and opportunities for improved detection and management of hypertension
- work with practices and local authorities to maximise uptake and follow up in the NHS Health Check
- support access to self-test BP stations in waiting rooms and to ambulatory blood pressure monitoring.
- commission community pharmacists to offer blood pressure measurement, diagnosis and management support, including support for adherence to medication

Hypertension observed prevalence compared with expected prevalence by CCG Comparison with CCGs in the STP



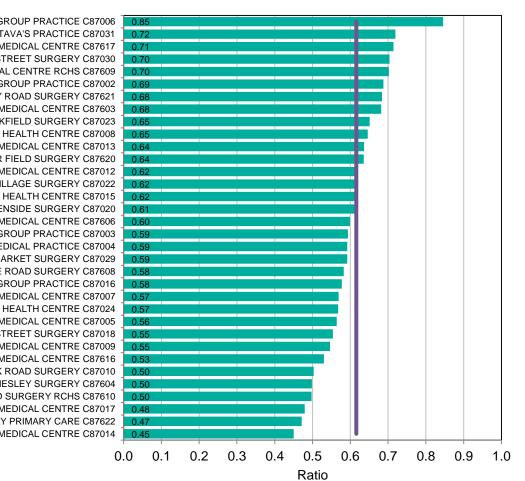
Hypertension observed prevalence compared with expected prevalence by CCG Comparison with demographically similar CCGs



Hypertension observed prevalence compared with expected prevalence by GP practice

GP practice CCG

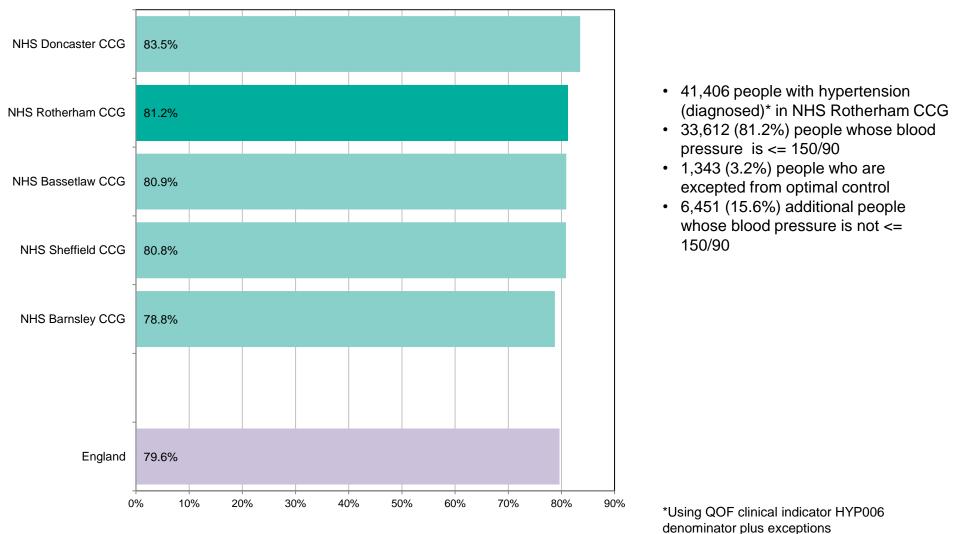
THE MAGNA GROUP PRACTICE C87006 DR SHRIVASTAVA'S PRACTICE C87031 THRYBERGH MEDICAL CENTRE C87617 **CROWN STREET SURGERY C87030 ROSEHILL MEDICAL CENTRE RCHS C87609 DINNINGTON GROUP PRACTICE C87002 BROOM VALLEY ROAD SURGERY C87621 GREASBROUGH MEDICAL CENTRE C87603** BROOKFIELD SURGERY C87023 SWALLOWNEST HEALTH CENTRE C87008 PARKGATE MEDICAL CENTRE C87013 MANOR FIELD SURGERY C87620 **BROOM LANE MEDICAL CENTRE C87012** VILLAGE SURGERY C87022 WICKERSLEY HEALTH CENTRE C87015 **GREENSIDE SURGERY C87020** QUEEN'S MEDICAL CENTRE C87606 WOODSTOCK BOWER GROUP PRACTICE C87003 **KIVETON PARK MEDICAL PRACTICE C87004** MARKET SURGERY C87029 SHAKESPEARE ROAD SURGERY C87608 MORTHEN ROAD GROUP PRACTICE C87016 STAG MEDICAL CENTRE C87007 **RAWMARSH HEALTH CENTRE C87024** ST ANN'S MEDICAL CENTRE C87005 HIGH STREET SURGERY C87018 **BRINSWORTH MEDICAL CENTRE C87009 BLYTH ROAD MEDICAL CENTRE C87616** YORK ROAD SURGERY C87010 THORPE HESLEY SURGERY C87604 CANKLOW ROAD SURGERY RCHS C87610 CLIFTON MEDICAL CENTRE C87017 GATEWAY PRIMARY CARE C87622 **TREETON MEDICAL CENTRE C87014**



- it is estimated that there are 25,755 people with undiagnosed hypertension in NHS Rotherham CCG
- · GP practice range of observed to expected hypertension prevalence 0.45 to 0.85

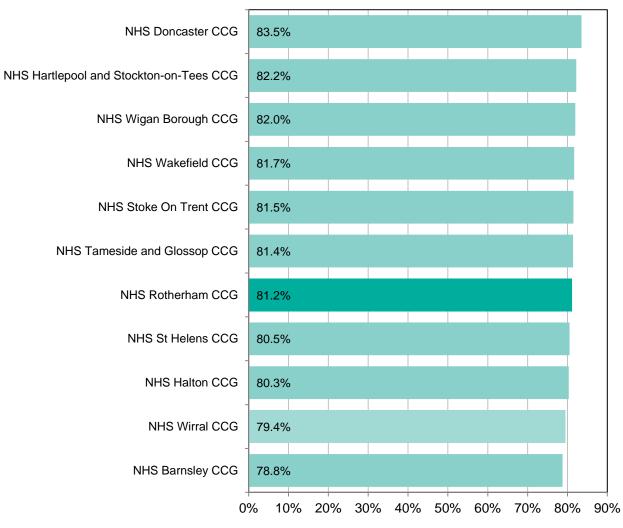
Percentage of patients with hypertension whose last blood pressure reading (measured in the preceding 12 months) is 150/90 mmHg or less by CCG

Comparison with CCGs in the STP



Percentage of patients with hypertension whose last blood pressure reading (measured in the preceding 12 months) is 150/90 mmHg or less by CCG

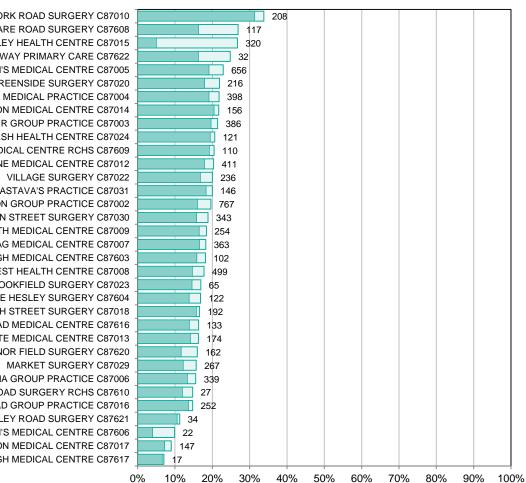
Comparison with demographically similar CCGs



Percentage of patients with hypertension whose last blood pressure reading (measured in the preceding 12 months) is not 150/90 mmHg or less by GP practice

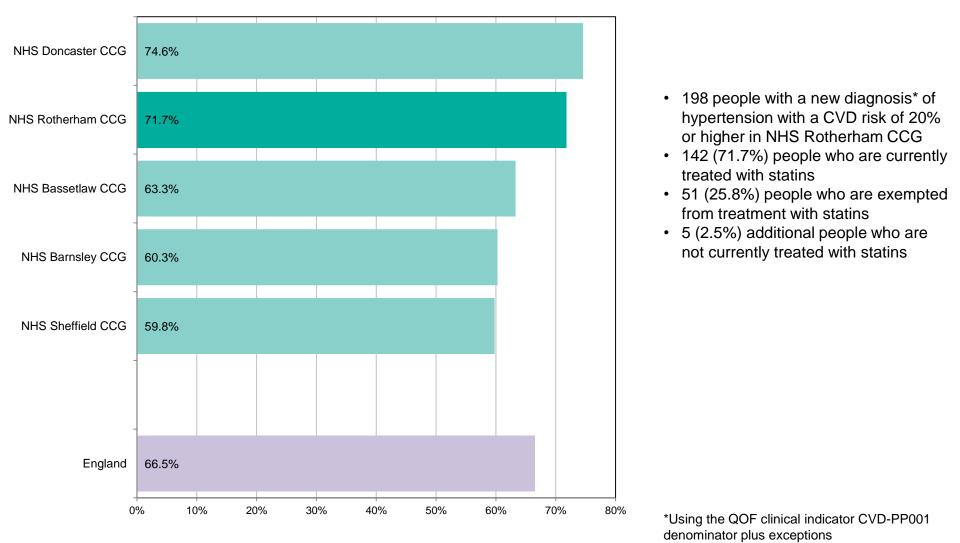
Exceptions reported No treatment

YORK ROAD SURGERY C87010 SHAKESPEARE ROAD SURGERY C87608 WICKERSLEY HEALTH CENTRE C87015 GATEWAY PRIMARY CARE C87622 ST ANN'S MEDICAL CENTRE C87005 **GREENSIDE SURGERY C87020 KIVETON PARK MEDICAL PRACTICE C87004 TREETON MEDICAL CENTRE C87014** WOODSTOCK BOWER GROUP PRACTICE C87003 **RAWMARSH HEALTH CENTRE C87024 ROSEHILL MEDICAL CENTRE RCHS C87609 BROOM LANE MEDICAL CENTRE C87012** VILLAGE SURGERY C87022 DR SHRIVASTAVA'S PRACTICE C87031 **DINNINGTON GROUP PRACTICE C87002 CROWN STREET SURGERY C87030 BRINSWORTH MEDICAL CENTRE C87009** STAG MEDICAL CENTRE C87007 **GREASBROUGH MEDICAL CENTRE C87603** SWALLOWNEST HEALTH CENTRE C87008 **BROOKFIELD SURGERY C87023** THORPE HESLEY SURGERY C87604 **HIGH STREET SURGERY C87018 BLYTH ROAD MEDICAL CENTRE C87616** PARKGATE MEDICAL CENTRE C87013 MANOR FIELD SURGERY C87620 MARKET SURGERY C87029 THE MAGNA GROUP PRACTICE C87006 CANKLOW ROAD SURGERY RCHS C87610 MORTHEN ROAD GROUP PRACTICE C87016 BROOM VALLEY ROAD SURGERY C87621 QUEEN'S MEDICAL CENTRE C87606 CLIFTON MEDICAL CENTRE C87017 THRYBERGH MEDICAL CENTRE C87617



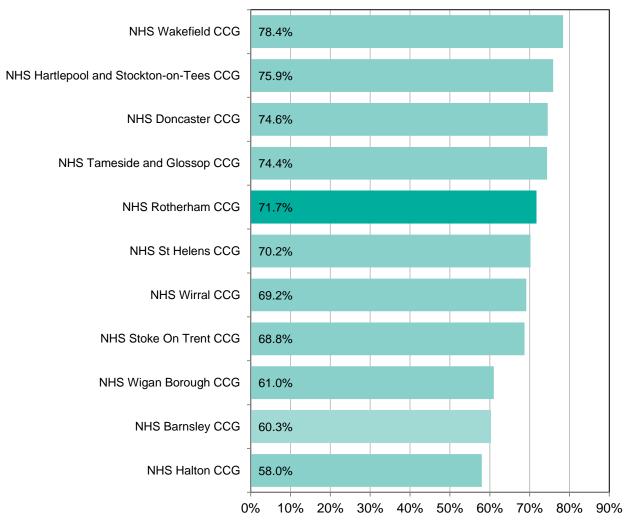
- in total, including exceptions, there are 7,794 people whose blood pressure is not <= 150/90
- GP practice range: 7.0% to 33.8%

New diagnosis of hypertension who have been given a CVD risk assessment whose CVD risk exceeds 20% and treated with statins by CCG Comparison with CCGs in the STP



New diagnosis of hypertension who have been given a CVD risk assessment whose CVD risk exceeds 20% and treated with statins by CCG

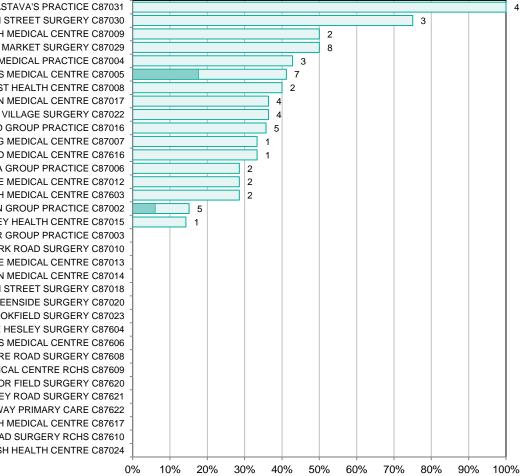
Comparison with demographically similar CCGs



New diagnosis of hypertension who have been given a CVD risk assessment whose CVD risk exceeds 20% and not treated with statins by GP practice

Exceptions reported No treatment

DR SHRIVASTAVA'S PRACTICE C87031 **CROWN STREET SURGERY C87030 BRINSWORTH MEDICAL CENTRE C87009** MARKET SURGERY C87029 **KIVETON PARK MEDICAL PRACTICE C87004** ST ANN'S MEDICAL CENTRE C87005 SWALLOWNEST HEALTH CENTRE C87008 CLIFTON MEDICAL CENTRE C87017 VILLAGE SURGERY C87022 MORTHEN ROAD GROUP PRACTICE C87016 STAG MEDICAL CENTRE C87007 **BLYTH ROAD MEDICAL CENTRE C87616** THE MAGNA GROUP PRACTICE C87006 **BROOM LANE MEDICAL CENTRE C87012 GREASBROUGH MEDICAL CENTRE C87603 DINNINGTON GROUP PRACTICE C87002** WICKERSLEY HEALTH CENTRE C87015 WOODSTOCK BOWER GROUP PRACTICE C87003 YORK ROAD SURGERY C87010 PARKGATE MEDICAL CENTRE C87013 **TREETON MEDICAL CENTRE C87014** HIGH STREET SURGERY C87018 **GREENSIDE SURGERY C87020 BROOKFIELD SURGERY C87023** THORPE HESLEY SURGERY C87604 QUEEN'S MEDICAL CENTRE C87606 SHAKESPEARE ROAD SURGERY C87608 ROSEHILL MEDICAL CENTRE RCHS C87609 MANOR FIELD SURGERY C87620 **BROOM VALLEY ROAD SURGERY C87621** GATEWAY PRIMARY CARE C87622 THRYBERGH MEDICAL CENTRE C87617 CANKLOW ROAD SURGERY RCHS C87610 **RAWMARSH HEALTH CENTRE C87024**



- in total, including exceptions, there are 56 people who are not treated with statins
- GP practice range: 0.0% to 100.0%

Stroke

26 CVD: Primary Care Intelligence Packs

Stroke prevention

Only a half of people with known AF who then suffer a stroke have been anticoagulated before their stroke.

Stroke is one of the leading causes of premature death and disability. Stroke is devastating for individuals and families, and accounts for a substantial proportion of health and social care expenditure.

Atrial fibrillation increases the risk of stroke by a factor of 5, and strokes caused by AF are often more severe, with higher mortality and greater disability.

Anticoagulation reduces the risk of stroke in people with AF by two thirds.

Despite this, AF is underdiagnosed and under treated: up to a third of people with AF are unaware they have the condition and even when diagnosed inadequate treatment is common – large numbers do not receive anticoagulants or have poor anticoagulant control.

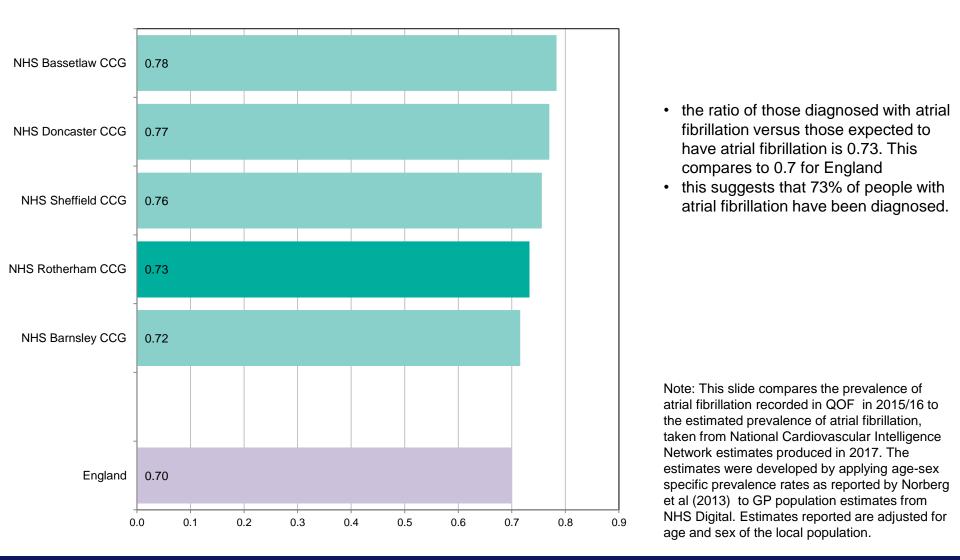
What questions should we ask in our CCG?

- 1. for each indicator how wide is the variation in detection, treatment and exception reporting?
- 2. how many people would benefit if all practices performed as well as the best?
- 3. how can we support practices who are average and below average to perform as well as the best in detection of atrial fibrillation and stroke prevention with anticoagulation.

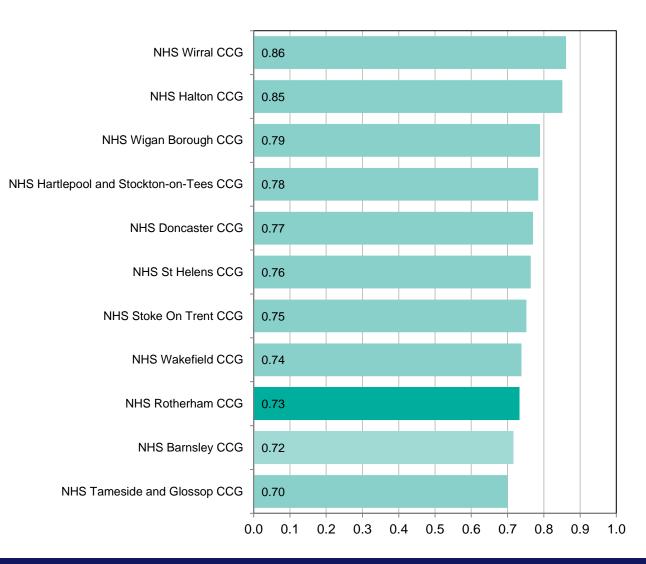
What might help?

- increase opportunistic pulse checking especially in over 65s
- support practices to share audit data and systematically identify gaps and opportunities for improved detection and management of AF - eg GRASP-AF
- promote systematic use of CHADS-VASC and HASBLED to ensure those at high risk are offered stroke prevention
- promote systematic use of Warfarin Patient Safety Audit Tool to ensure optimal time in therapeutic range for people on warfarin
- develop local consensus statement on risk-benefit balance for anticoagulants, including the newer treatments (NOACs)
- work with practices and local authorities to maximise uptake and clinical follow up in the NHS Health Check
- commission community pharmacists to offer pulse checks, anticoagulant monitoring, and support for adherence to medication

Atrial fibrillation observed prevalence compared to expected prevalence by CCG Comparison with CCGs in the STP



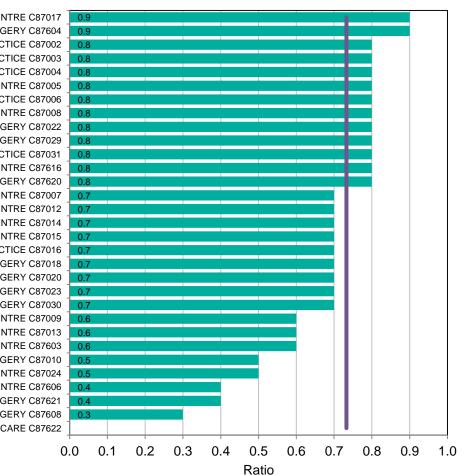
Atrial fibrillation observed prevalence compared to expected prevalence by CCG Comparison with demographically similar CCGs



Atrial fibrillation observed prevalence compared with expected prevalence by GP practice

GP practice —CCG

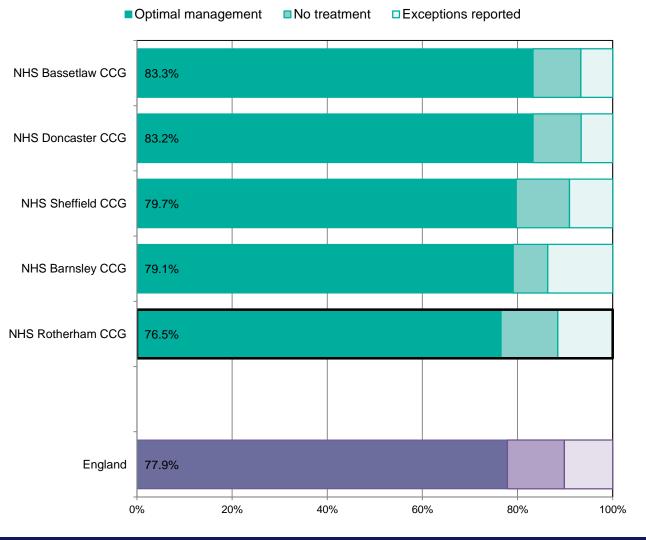
CLIFTON MEDICAL CENTRE C87017 THORPE HESLEY SURGERY C87604 **DINNINGTON GROUP PRACTICE C87002** WOODSTOCK BOWER GROUP PRACTICE C87003 KIVETON PARK MEDICAL PRACTICE C87004 ST ANN'S MEDICAL CENTRE C87005 THE MAGNA GROUP PRACTICE C87006 SWALLOWNEST HEALTH CENTRE C87008 VILLAGE SURGERY C87022 MARKET SURGERY C87029 DR SHRIVASTAVA'S PRACTICE C87031 **BLYTH ROAD MEDICAL CENTRE C87616** MANOR FIELD SURGERY C87620 STAG MEDICAL CENTRE C87007 **BROOM LANE MEDICAL CENTRE C87012 TREETON MEDICAL CENTRE C87014** WICKERSLEY HEALTH CENTRE C87015 MORTHEN ROAD GROUP PRACTICE C87016 HIGH STREET SURGERY C87018 **GREENSIDE SURGERY C87020 BROOKFIELD SURGERY C87023 CROWN STREET SURGERY C87030 BRINSWORTH MEDICAL CENTRE C87009** PARKGATE MEDICAL CENTRE C87013 **GREASBROUGH MEDICAL CENTRE C87603** YORK ROAD SURGERY C87010 **RAWMARSH HEALTH CENTRE C87024** QUEEN'S MEDICAL CENTRE C87606 **BROOM VALLEY ROAD SURGERY C87621** SHAKESPEARE ROAD SURGERY C87608 GATEWAY PRIMARY CARE C87622



- it is estimated that there are 6,667 people with undiagnosed atrial fibrillation in NHS Rotherham CCG
- GP practice range of observed to expected atrial fibrillation prevalence 0 to 0.9

In patients with AF with a CHA2DS2-VASc score of 2 or more, the percentage treated with anti-coagulation therapy by CCG

Comparison with CCGs in the STP

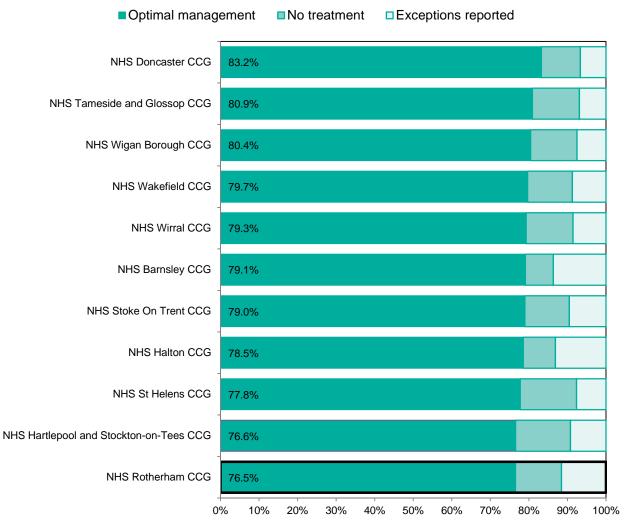


- 3,975 people with atrial fibrillation* with a CHA2DS2-VASc score >= 2 in NHS Rotherham CCG
- 3,042 (76.5%) people treated with anti-coagulation therapy
- 458 (11.5%) people who are exceptions
- 475 (11.9%) additional people with a recorded CHA2DS2-VASc score >= 2 who are not treated

^{*}Using the QOF clinical indicator AF007 denominator plus exceptions

In patients with AF with a CHA2DS2-VASc score of 2 or more, the percentage treated with anti-coagulation therapy by CCG

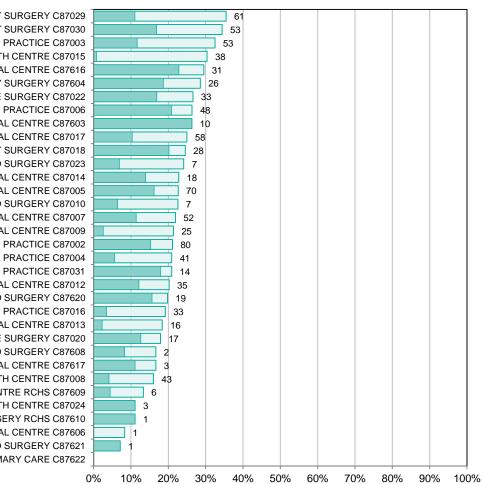
Comparison with demographically similar CCGs



In patients with AF with a CHA2DS2-VASc score of 2 or more, the percentage treated with anti-coagulation therapy by GP practice

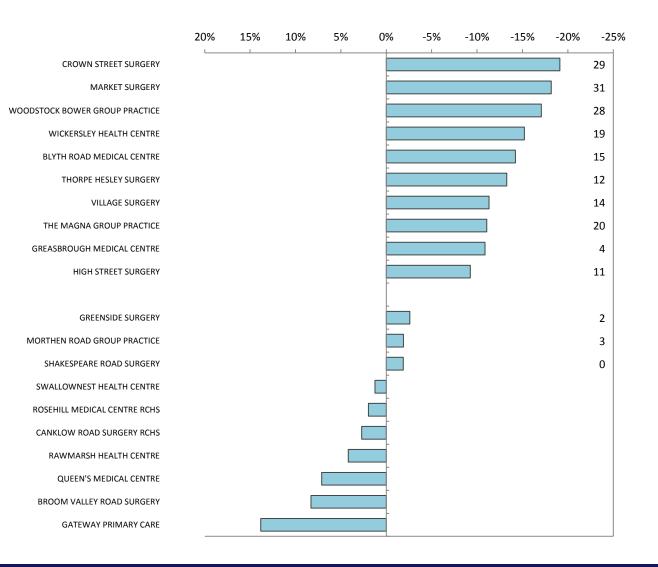


MARKET SURGERY C87029 CROWN STREET SURGERY C87030 WOODSTOCK BOWER GROUP PRACTICE C87003 WICKERSLEY HEALTH CENTRE C87015 **BLYTH ROAD MEDICAL CENTRE C87616** THORPE HESLEY SURGERY C87604 VILLAGE SURGERY C87022 THE MAGNA GROUP PRACTICE C87006 **GREASBROUGH MEDICAL CENTRE C87603** CLIFTON MEDICAL CENTRE C87017 **HIGH STREET SURGERY C87018 BROOKFIELD SURGERY C87023 TREETON MEDICAL CENTRE C87014** ST ANN'S MEDICAL CENTRE C87005 YORK ROAD SURGERY C87010 STAG MEDICAL CENTRE C87007 **BRINSWORTH MEDICAL CENTRE C87009 DINNINGTON GROUP PRACTICE C87002 KIVETON PARK MEDICAL PRACTICE C87004** DR SHRIVASTAVA'S PRACTICE C87031 **BROOM LANE MEDICAL CENTRE C87012** MANOR FIELD SURGERY C87620 MORTHEN ROAD GROUP PRACTICE C87016 PARKGATE MEDICAL CENTRE C87013 **GREENSIDE SURGERY C87020** SHAKESPEARE ROAD SURGERY C87608 THRYBERGH MEDICAL CENTRE C87617 SWALLOWNEST HEALTH CENTRE C87008 **ROSEHILL MEDICAL CENTRE RCHS C87609 RAWMARSH HEALTH CENTRE C87024** CANKLOW ROAD SURGERY RCHS C87610 QUEEN'S MEDICAL CENTRE C87606 **BROOM VALLEY ROAD SURGERY C87621** GATEWAY PRIMARY CARE C87622



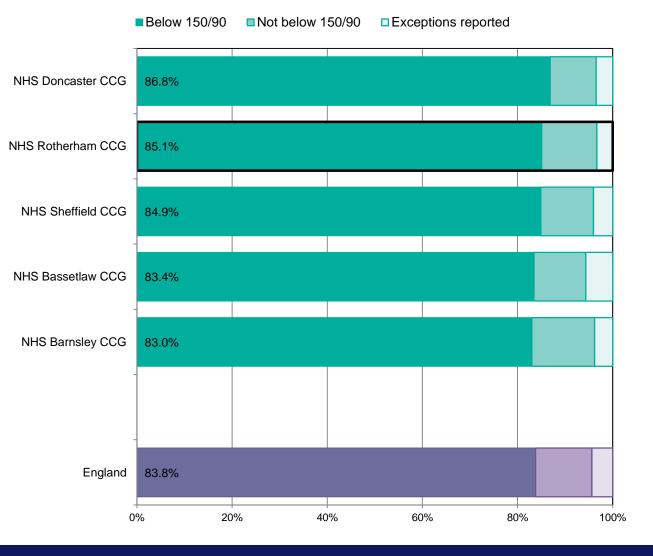
- in total, including exceptions, there are 933 people with a recorded CHA2DS2-VASc score >= 2 who are not treated
- GP practice range: 0.0% to 35.5%

In patients with AF with a CHA2DS2-VASc score of 2 or more, the percentage treated with anti-coagulation therapy by GP practice – opportunities compared to GP cluster



 using the GP cluster method of calculating potential gains, if each practice was to achieve as well as the upper quartile of its national cluster, then an additional 287 people would be treated

Details of this methodology are available on slide 9. Click <u>here to view them.</u> Percentage of patients with a history of stroke whose last blood pressure reading (measured in the preceding 12 months) is 150/90 mmHg or less by CCG Comparison with CCGs in the STP

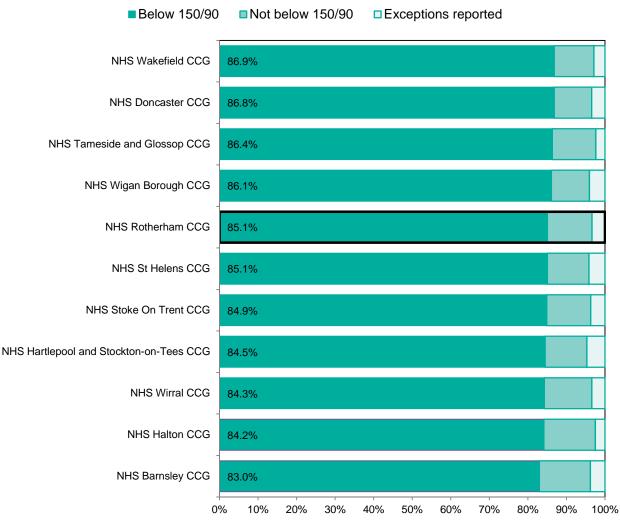


- 5,416 people with a history of stroke or TIA* in NHS Rotherham CCG
- 4,608 (85.1%) people whose blood pressure is <= 150 / 90
- 181 (3.3%) people who are exceptions
- 627 (11.6%) additional people whose blood pressure is not <= 150 / 90

*Using the QOF clinical indicator STIA003 denominator plus exceptions

Percentage of patients with a history of stroke whose last blood pressure reading (measured in the preceding 12 months) is 150/90 mmHg or less by CCG

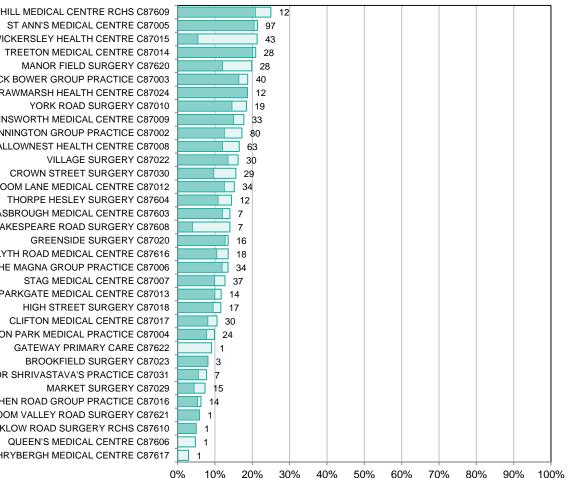
Comparison with demographically similar CCGs



Percentage of patients with a history of stroke whose last blood pressure reading (measured in the preceding 12 months) is not 150/90 mmHg or less by GP practice

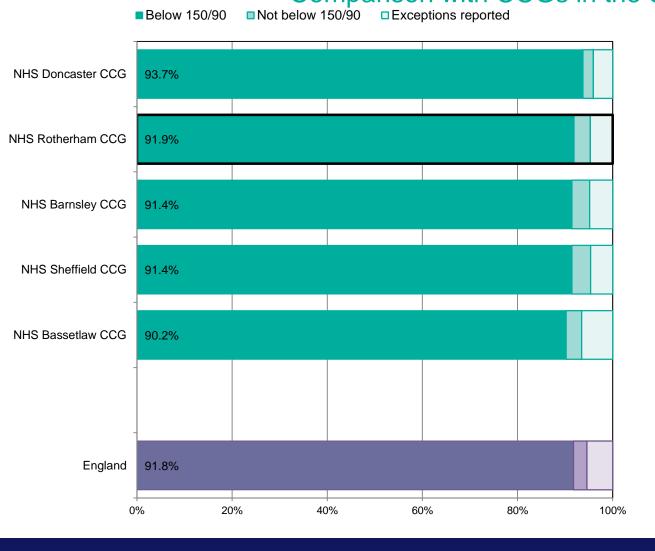
Exceptions reported No treatment

ROSEHILL MEDICAL CENTRE RCHS C87609 ST ANN'S MEDICAL CENTRE C87005 WICKERSLEY HEALTH CENTRE C87015 **TREETON MEDICAL CENTRE C87014** MANOR FIELD SURGERY C87620 WOODSTOCK BOWER GROUP PRACTICE C87003 **RAWMARSH HEALTH CENTRE C87024** YORK ROAD SURGERY C87010 **BRINSWORTH MEDICAL CENTRE C87009 DINNINGTON GROUP PRACTICE C87002** SWALLOWNEST HEALTH CENTRE C87008 VILLAGE SURGERY C87022 **CROWN STREET SURGERY C87030 BROOM LANE MEDICAL CENTRE C87012** THORPE HESLEY SURGERY C87604 **GREASBROUGH MEDICAL CENTRE C87603** SHAKESPEARE ROAD SURGERY C87608 **GREENSIDE SURGERY C87020 BLYTH ROAD MEDICAL CENTRE C87616** THE MAGNA GROUP PRACTICE C87006 **STAG MEDICAL CENTRE C87007** PARKGATE MEDICAL CENTRE C87013 **HIGH STREET SURGERY C87018** CLIFTON MEDICAL CENTRE C87017 **KIVETON PARK MEDICAL PRACTICE C87004** GATEWAY PRIMARY CARE C87622 **BROOKFIELD SURGERY C87023** DR SHRIVASTAVA'S PRACTICE C87031 MARKET SURGERY C87029 MORTHEN ROAD GROUP PRACTICE C87016 BROOM VALLEY ROAD SURGERY C87621 CANKLOW ROAD SURGERY RCHS C87610 QUEEN'S MEDICAL CENTRE C87606 THRYBERGH MEDICAL CENTRE C87617



- in total, including exceptions, there are 808 people whose blood pressure is not $\leq 150 / 90$
- GP practice range: 2.9% to 25.0%

Percentage of patients with a stroke shown to be non-haemorrhagic, or a history of TIA, who have a record in the preceding 12 months that an anti-platelet agent, or an anti-coagulant is being taken by CCG Comparison with CCGs in the STP

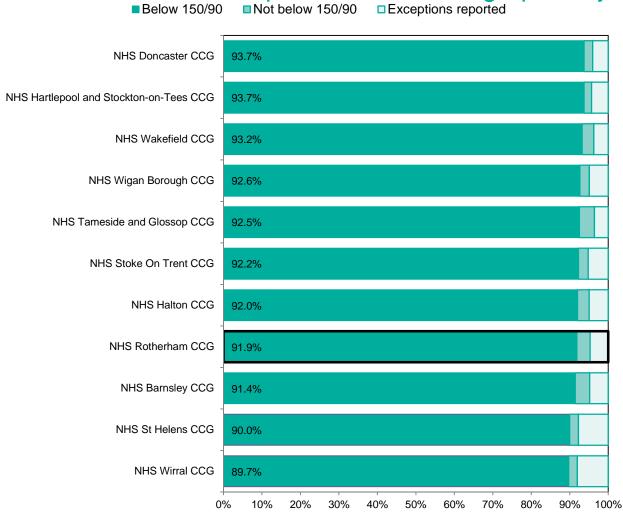


- 3,575 people with a stroke shown to be non-haemorrhagic* in NHS Rotherham CCG
- 3,284 (91.9%) people who are taking an anti-platetet agent or anticoagulant
- 168 (4.7%) people who are exceptions
- 123 (3.4%) additional people with no treatment

*Using the QOF clinical indicator STIA007 denominator plus exceptions

Percentage of patients with a stroke shown to be non-haemorrhagic, or a history of TIA, who have a record in the preceding 12 months that an anti-platelet agent, or an anti-coagulant is being taken by CCG

Comparison with demographically similar CCGs



Percentage of patients with a stroke shown to be non-haemorrhagic, or a history of TIA, who do not have a record in the preceding 12 months that an anti-platelet agent, or an anti-coagulant is being taken by GP practice

■ No treatment ■ Exceptions reported

30

21

4

5

11

31

16

8

11

21

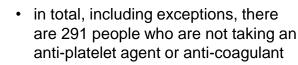
8

1

21

11

WICKERSLEY HEALTH CENTRE C87015 WOODSTOCK BOWER GROUP PRACTICE C87003 ROSEHILL MEDICAL CENTRE RCHS C87609 **RAWMARSH HEALTH CENTRE C87024 TREETON MEDICAL CENTRE C87014** SWALLOWNEST HEALTH CENTRE C87008 **BRINSWORTH MEDICAL CENTRE C87009** PARKGATE MEDICAL CENTRE C87013 VILLAGE SURGERY C87022 **STAG MEDICAL CENTRE C87007** MANOR FIELD SURGERY C87620 **BROOM VALLEY ROAD SURGERY C87621** ST ANN'S MEDICAL CENTRE C87005 **BLYTH ROAD MEDICAL CENTRE C87616 KIVETON PARK MEDICAL PRACTICE C87004** QUEEN'S MEDICAL CENTRE C87606 **GREENSIDE SURGERY C87020** 5 **HIGH STREET SURGERY C87018** MARKET SURGERY C87029 8 THORPE HESLEY SURGERY C87604 3 YORK ROAD SURGERY C87010 4 **GREASBROUGH MEDICAL CENTRE C87603** 2 **CROWN STREET SURGERY C87030** 7 **BROOM LANE MEDICAL CENTRE C87012** 8 MORTHEN ROAD GROUP PRACTICE C87016 7 CLIFTON MEDICAL CENTRE C87017 8 **DINNINGTON GROUP PRACTICE C87002** 15 THRYBERGH MEDICAL CENTRE C87617 1 THE MAGNA GROUP PRACTICE C87006 8 SHAKESPEARE ROAD SURGERY C87608 1 **BROOKFIELD SURGERY C87023** DR SHRIVASTAVA'S PRACTICE C87031 CANKLOW ROAD SURGERY RCHS C87610 GATEWAY PRIMARY CARE C87622



• GP practice range: 0.0% to 18.0%

0%

10%

20%

30%

40%

50%

60%

70%

80%

90%

100%

Diabetes

Diabetes prevention and management

Diabetes costs the NHS £9.8 billion per year – and the prevalence is rising

Type 2 diabetes is often preventable People at high risk of developing type 2 diabetes can be identified through the NHS Health Check, and the disease can be prevented or delayed in many through intensive behaviour change support.

Complications of diabetes are preventable Diabetes is a major cause of premature death and disability and greatly increases the risk of heart disease and stroke, kidney failure, amputations and blindness. 80% of NHS spending on diabetes goes on managing these complications, most of which could be prevented. There are 8 essential care processes, in addition to retinal screening, that together substantially reduce complication rates. Despite this, around a half of people with diabetes do not receive all 8 care processes, and there is widespread variation between CCGs and practices in levels of achievement

Type 2 Diabetes in numbers

- diagnosed prevalence 3.0 million
- undiagnosed diabetes 900,000
- non-diabetic hyperglycaemia (high risk of diabetes) 5 million

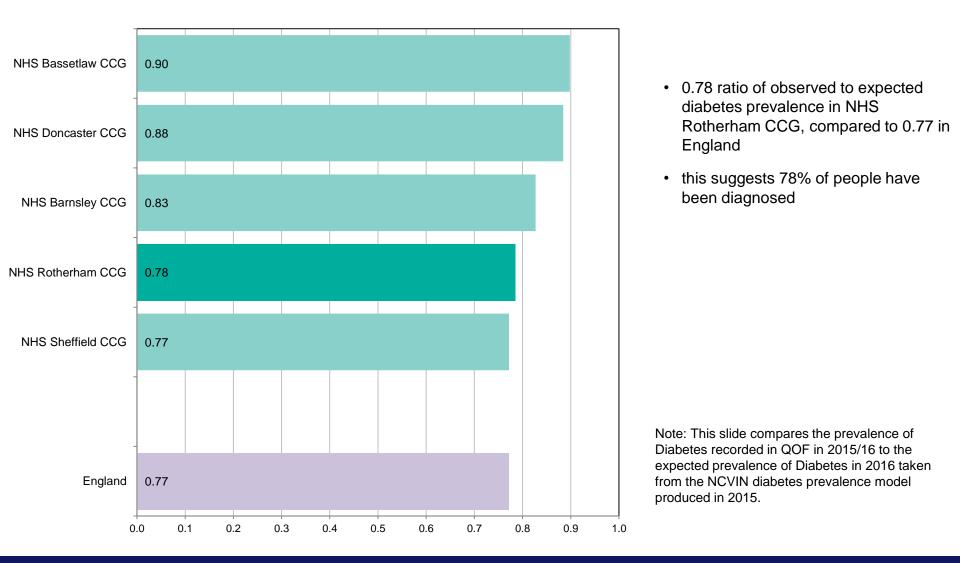
What questions should we ask in our CCG?

- 1. for each indicator how wide is the variation in achievement and exception reporting?
- 2. how many people would benefit if all practices performed as well as the best?
- 3. how can we support practices who are average and below average to perform as well as the best in:
 - detection of diabetes
 - delivery of the 8 care processes and achievement of the 3 treatment targets
 - identification and management of Non-diabetic hyperglycaemia

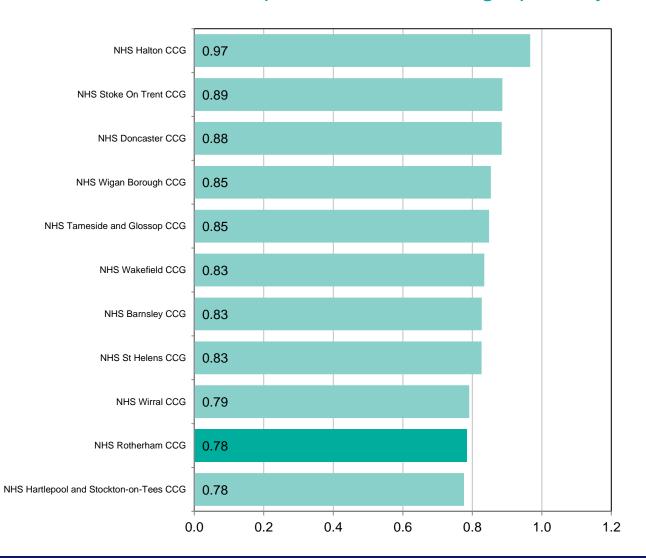
What might help

- ensure universal participation by practices in the National Diabetes Audit (NDA)
- benchmark practice level data from the NDA and support practices to explore variation
- increase support for patient education and shared management
- maximise uptake of the NHS Health Check to aid detection of diabetes and Non Diabetic Hyperglycaemia
- maximise uptake of the NHS Diabetes Prevention Programme

Diabetes observed prevalence compared with expected prevalence by CCG Comparison with CCGs in the STP



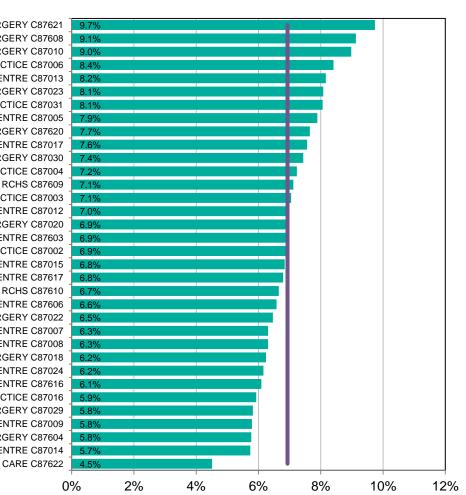
Diabetes observed prevalence compared with expected prevalence by CCG Comparison with demographically similar CCGs



Diabetes prevalence by GP practice

GP practice ——CCG

BROOM VALLEY ROAD SURGERY C87621 SHAKESPEARE ROAD SURGERY C87608 YORK ROAD SURGERY C87010 THE MAGNA GROUP PRACTICE C87006 PARKGATE MEDICAL CENTRE C87013 **BROOKFIELD SURGERY C87023** DR SHRIVASTAVA'S PRACTICE C87031 ST ANN'S MEDICAL CENTRE C87005 MANOR FIELD SURGERY C87620 CLIFTON MEDICAL CENTRE C87017 **CROWN STREET SURGERY C87030 KIVETON PARK MEDICAL PRACTICE C87004 ROSEHILL MEDICAL CENTRE RCHS C87609** WOODSTOCK BOWER GROUP PRACTICE C87003 BROOM LANE MEDICAL CENTRE C87012 **GREENSIDE SURGERY C87020 GREASBROUGH MEDICAL CENTRE C87603 DINNINGTON GROUP PRACTICE C87002** WICKERSLEY HEALTH CENTRE C87015 THRYBERGH MEDICAL CENTRE C87617 CANKLOW ROAD SURGERY RCHS C87610 QUEEN'S MEDICAL CENTRE C87606 VILLAGE SURGERY C87022 STAG MEDICAL CENTRE C87007 SWALLOWNEST HEALTH CENTRE C87008 **HIGH STREET SURGERY C87018 RAWMARSH HEALTH CENTRE C87024 BLYTH ROAD MEDICAL CENTRE C87616** MORTHEN ROAD GROUP PRACTICE C87016 MARKET SURGERY C87029 **BRINSWORTH MEDICAL CENTRE C87009** THORPE HESLEY SURGERY C87604 **TREETON MEDICAL CENTRE C87014** GATEWAY PRIMARY CARE C87622



- GP practice range of observed diabetes 4.5% to 9.7%
- there are an estimated 3,945 people with undiagnosed diabetes in NHS Rotherham CCG

Note: The estimated number of undiagnosed people with diabetes has been calculated by multiplying the estimated prevalence rate to the 2015/16 QOF list size and subtracting the number of people on the diabetes register.

Expected total prevalence of diabetes and non-diabetic hyperglycaemia

Undiagnosed diabetes prevalence

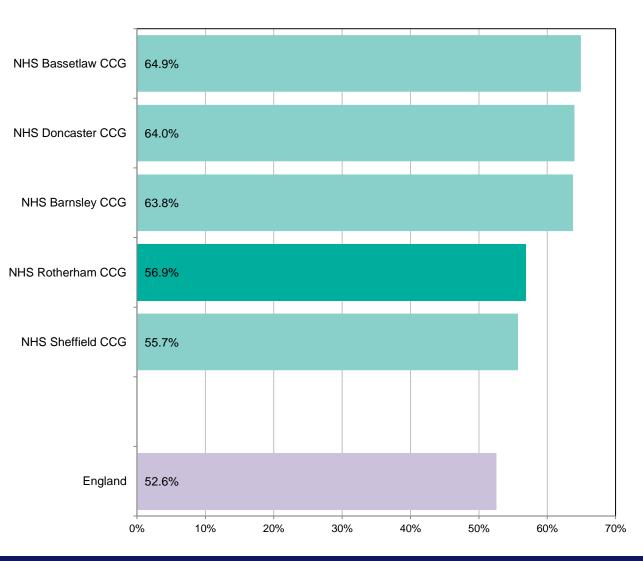
Expected non-diabetic hyperglycaemia prevalence NHS Doncaster CCG 7.9% .0% 11.7% NHS Bassetlaw CCG 7.9% 0.9% 11.5% NHS Barnsley CCG 7.2% 1.5% 11.6% NHS Rotherham CCG 6.9% 1.9% 11.4% NHS Sheffield CCG 6.3% 1.9% 10.6% England 6.5% 1.9% 11.2% 0% 5% 10% 15% 20% 25%

- the estimated total prevalence of diabetes in NHS Rotherham CCG is 8.8% (diagnosed and undiagnosed)
- in addition, there are an estimated 11.4% of people in NHS Rotherham CCG who are at increased risk of developing diabetes (i.e. with nondiabetic hyperglycaemia)
- this means that 20.3% of the population in NHS Rotherham CCG are estimated to have diabetes, or at high risk of developing of diabetes

Note: Prevalence estimates of non-diabetic hyperglycaemia were developed using Health Survey for England (HSE) data. Five years of HSE data were combined, 2009- 2013. The estimates take into account the age, ethnic group and estimated body mass index of the population. These estimates were produced using the GP registered population.

Diabetes prevalence

People with diabetes who had eight care processes by CCG 2015/16



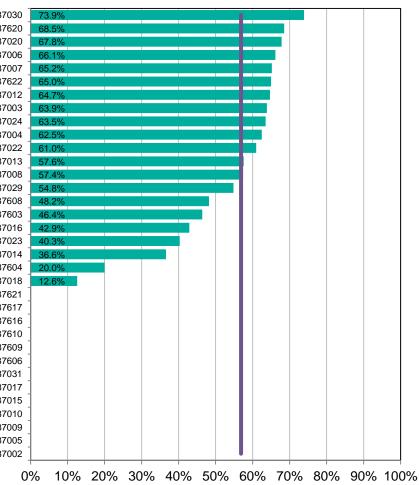
- data on care processes and treatment targets are taken from the National Diabetes Audit (NDA)
- overall practice participation in the 2015/16 audit was 81.4% in England
- in NHS Rotherham CCG, 21 out of 31 practices (67.7%) participated in the NDA. Data is not available for the remaining practices
- 56.9% of people with diabetes (of practices who participated in the audit) had the eight recommended care processes in NHS Rotherham CCG, compared to 52.6% in England

People with diabetes who had eight care processes by GP practice, 2015/16

GP practice

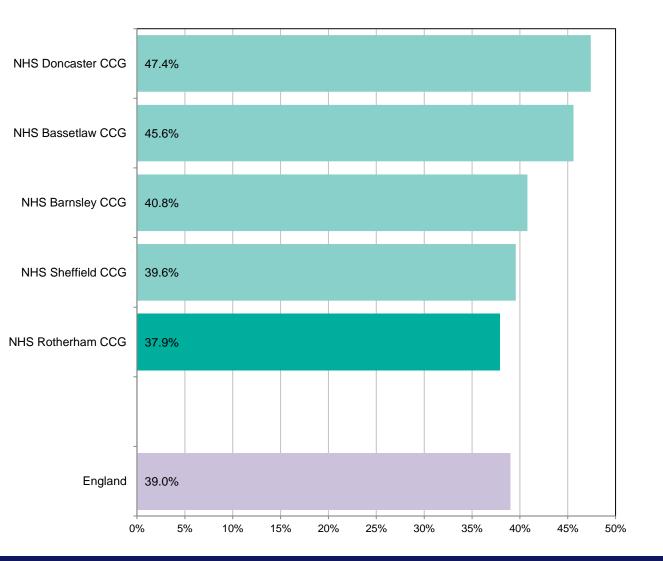
-----Average of practices in the CCG who participated in the audit

CROWN STREET SURGERY C87030 MANOR FIELD SURGERY C87620 **GREENSIDE SURGERY C87020** THE MAGNA GROUP PRACTICE C87006 STAG MEDICAL CENTRE C87007 GATEWAY PRIMARY CARE C87622 **BROOM LANE MEDICAL CENTRE C87012** WOODSTOCK BOWER GROUP PRACTICE C87003 **RAWMARSH HEALTH CENTRE C87024 KIVETON PARK MEDICAL PRACTICE C87004** VILLAGE SURGERY C87022 PARKGATE MEDICAL CENTRE C87013 SWALLOWNEST HEALTH CENTRE C87008 MARKET SURGERY C87029 SHAKESPEARE ROAD SURGERY C87608 **GREASBROUGH MEDICAL CENTRE C87603** MORTHEN ROAD GROUP PRACTICE C87016 **BROOKFIELD SURGERY C87023 TREETON MEDICAL CENTRE C87014** THORPE HESLEY SURGERY C87604 HIGH STREET SURGERY C87018 BROOM VALLEY ROAD SURGERY C87621 THRYBERGH MEDICAL CENTRE C87617 **BLYTH ROAD MEDICAL CENTRE C87616** CANKLOW ROAD SURGERY RCHS C87610 **ROSEHILL MEDICAL CENTRE RCHS C87609** QUEEN'S MEDICAL CENTRE C87606 DR SHRIVASTAVA'S PRACTICE C87031 CLIFTON MEDICAL CENTRE C87017 WICKERSLEY HEALTH CENTRE C87015 YORK ROAD SURGERY C87010 **BRINSWORTH MEDICAL CENTRE C87009** ST ANN'S MEDICAL CENTRE C87005 **DINNINGTON GROUP PRACTICE C87002**



- achievement 8 care processes: in practices who provided data via the NDA, between 12.6% and 73.9% of patients received all 8 care processes
- at least 3,952 people did not receive the eight care processes

People with diabetes who met all 3 treatment targets by CCG, 2015/16



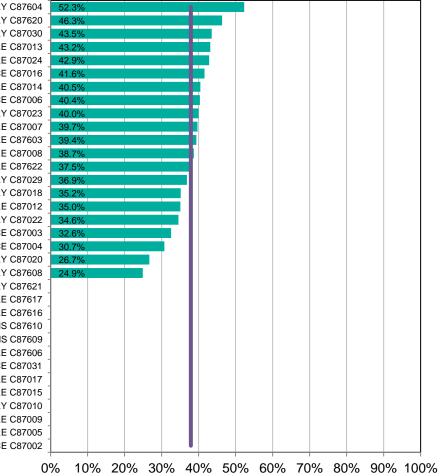
 37.9% of people with diabetes (of practices who participated in the audit) met the three treatment targets in NHS Rotherham CCG, compared to 39.0% in England

People with diabetes who met all 3 treatment targets by GP practice, 2015/16

GP practice

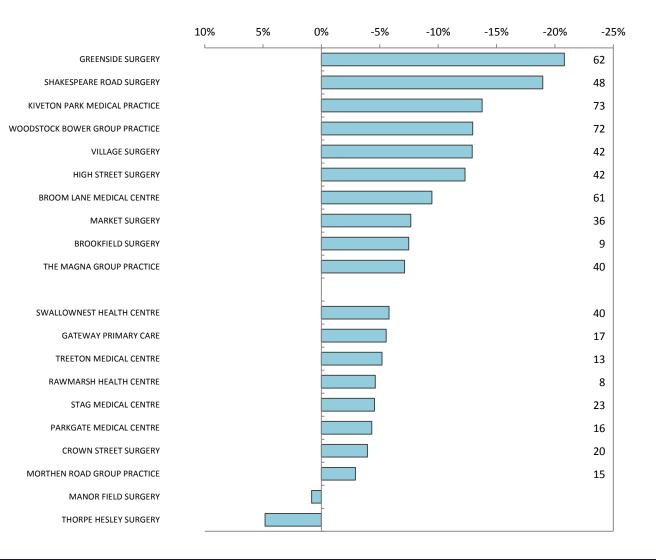
-----Average of practices in the CCG who participated in the audit

THORPE HESLEY SURGERY C87604 MANOR FIELD SURGERY C87620 **CROWN STREET SURGERY C87030** PARKGATE MEDICAL CENTRE C87013 **RAWMARSH HEALTH CENTRE C87024** MORTHEN ROAD GROUP PRACTICE C87016 **TREETON MEDICAL CENTRE C87014** THE MAGNA GROUP PRACTICE C87006 **BROOKFIELD SURGERY C87023 STAG MEDICAL CENTRE C87007 GREASBROUGH MEDICAL CENTRE C87603** SWALLOWNEST HEALTH CENTRE C87008 GATEWAY PRIMARY CARE C87622 MARKET SURGERY C87029 HIGH STREET SURGERY C87018 **BROOM LANE MEDICAL CENTRE C87012** VILLAGE SURGERY C87022 WOODSTOCK BOWER GROUP PRACTICE C87003 KIVETON PARK MEDICAL PRACTICE C87004 **GREENSIDE SURGERY C87020** SHAKESPEARE ROAD SURGERY C87608 BROOM VALLEY ROAD SURGERY C87621 THRYBERGH MEDICAL CENTRE C87617 **BLYTH ROAD MEDICAL CENTRE C87616** CANKLOW ROAD SURGERY RCHS C87610 **ROSEHILL MEDICAL CENTRE RCHS C87609** QUEEN'S MEDICAL CENTRE C87606 DR SHRIVASTAVA'S PRACTICE C87031 CLIFTON MEDICAL CENTRE C87017 WICKERSLEY HEALTH CENTRE C87015 YORK ROAD SURGERY C87010 **BRINSWORTH MEDICAL CENTRE C87009** ST ANN'S MEDICAL CENTRE C87005 **DINNINGTON GROUP PRACTICE C87002**



- achievement 3 treatment targets: in practices who provided data via the NDA, between 24.9% and 52.3% of patients achieved all 3 treatment targets
- at least 5,058 people did not meet the three treatment targets

People with diabetes who met all 3 treatment targets by GP practice, 2015/16 - opportunities compared to GP cluster



 using the GP cluster method of calculating potential gains, if each practice was to achieve as well as the upper quartile of its national cluster, then an additional 646 people would be treated

Details of this methodology are available on slide 9. Click <u>here to view them.</u>

Kidney

Management of chronic kidney disease

Chronic Kidney Disease can progress to kidney failure and it substantially increases the risk of heart attack and stroke.

Late diagnosis of CKD is common. Around a third of people with CKD are undiagnosed. More opportunistic testing and improved uptake of the NHS Health Check will increase detection rates.

Chronic Kidney Disease (CKD) is common.

It is one of the commonest co-morbidities and affects a third of people over 75. In 2010 it was estimated to cost the NHS around £1.5bn. Average length of stay in hospital tends to be longer and outcomes are considerably worse: approximately 7,000 excess strokes and 12,000 excess heart attacks occur each year in people with CKD compared to those without.

Individuals with CKD are also at much higher risk of developing acute kidney injury when they have an intercurrent illness such as pneumonia

Evidence based guidance from NICE highlights CVD risk reduction, good blood pressure control and management of proteinuria as essential steps to reduce the risk of cardiovascular events and progression to kidney failure. Despite this there is often significant variation between practices in achievement and exception reporting. What questions should we ask in our CCG?

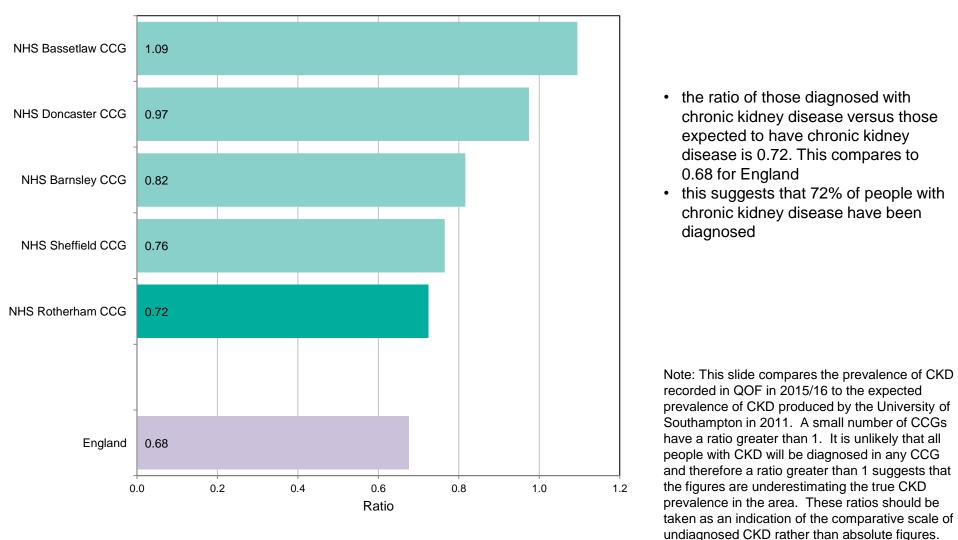
- 1. for each indicator how wide is the variation in achievement and exception reporting?
- 2. how many people would benefit if all practices performed as well as the best?
- 3. how can we support practices who are average and below average to perform as well as the best in:
 - detection of CKD
 - more systematic delivery of evidence based care

What might help

- Support practices to share audit data and systematically identify gaps and opportunities for improved detection and management of CKD.
- Promote uptake of and follow up from the NHS Health Check to aid detection and management of CKD
- Offer local training and education in the detection and management of CKD

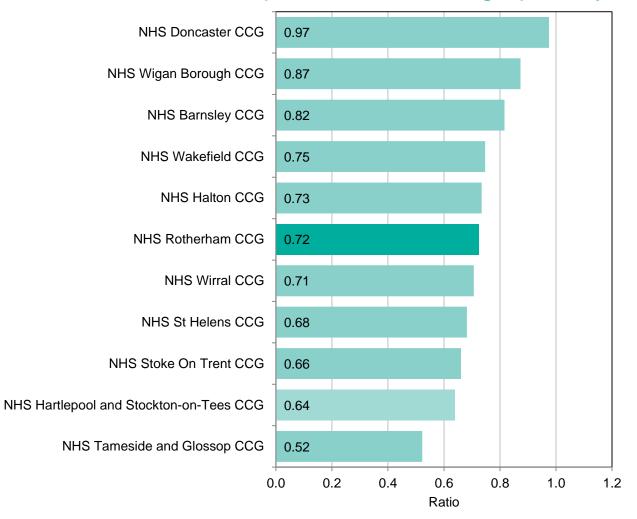
Chronic kidney disease (CKD) observed prevalence (2015/16) compared with expected prevalence (2011) by CCG

Comparison with CCGs in the STP



Chronic kidney disease (CKD) observed prevalence (2015/16) compared with expected prevalence (2011) by CCG

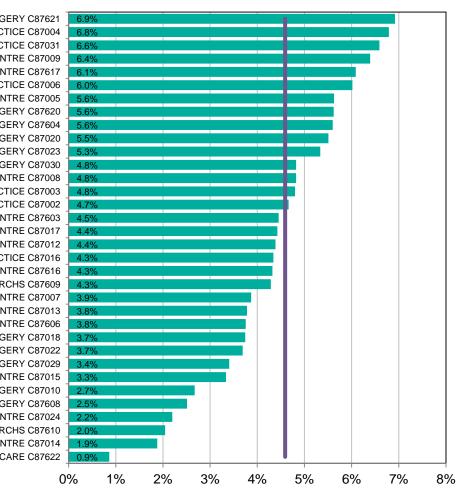
Comparison with demographically similar CCGs



CKD prevalence by GP practice, 2015/16

GP practice —CCG

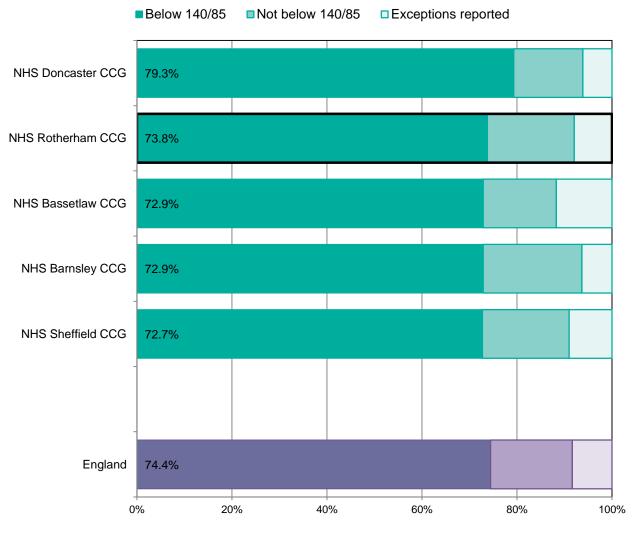
BROOM VALLEY ROAD SURGERY C87621 KIVETON PARK MEDICAL PRACTICE C87004 DR SHRIVASTAVA'S PRACTICE C87031 **BRINSWORTH MEDICAL CENTRE C87009** THRYBERGH MEDICAL CENTRE C87617 THE MAGNA GROUP PRACTICE C87006 ST ANN'S MEDICAL CENTRE C87005 MANOR FIELD SURGERY C87620 THORPE HESLEY SURGERY C87604 **GREENSIDE SURGERY C87020 BROOKFIELD SURGERY C87023 CROWN STREET SURGERY C87030** SWALLOWNEST HEALTH CENTRE C87008 WOODSTOCK BOWER GROUP PRACTICE C87003 **DINNINGTON GROUP PRACTICE C87002 GREASBROUGH MEDICAL CENTRE C87603** CLIFTON MEDICAL CENTRE C87017 **BROOM LANE MEDICAL CENTRE C87012** MORTHEN ROAD GROUP PRACTICE C87016 **BLYTH ROAD MEDICAL CENTRE C87616 ROSEHILL MEDICAL CENTRE RCHS C87609** STAG MEDICAL CENTRE C87007 PARKGATE MEDICAL CENTRE C87013 QUEEN'S MEDICAL CENTRE C87606 **HIGH STREET SURGERY C87018** VILLAGE SURGERY C87022 MARKET SURGERY C87029 WICKERSLEY HEALTH CENTRE C87015 YORK ROAD SURGERY C87010 SHAKESPEARE ROAD SURGERY C87608 **RAWMARSH HEALTH CENTRE C87024** CANKLOW ROAD SURGERY RCHS C87610 **TREETON MEDICAL CENTRE C87014** GATEWAY PRIMARY CARE C87622



- it is estimated that there are 3,579 people with undiagnosed chronic kidney disease in NHS Rotherham CCG
- GP practice range of observed CKD: 0.9% to 6.9%

Note: CCG estimates for the estimated number of people with CKD are based on applying a proportion from a resident based population estimate to a GP registered population. The characteristics of registered and resident populations may vary in some CCGs, and local interpretation is required. Percentage of patients on the CKD register whose last blood pressure reading (measured in the preceding 12 months) is 140/85 mmHg or less by CCG, 2014/15

Comparison with CCGs in the STP



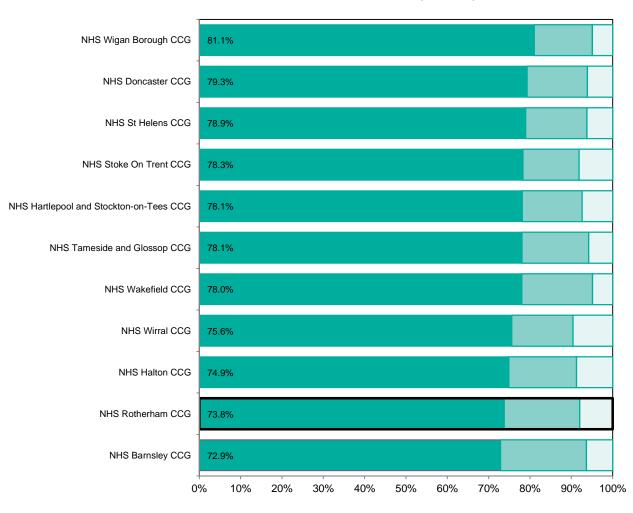
- 9,604 people with CKD (diagnosed*) in NHS Rotherham CCG
- 7,085 (73.8%) people whose blood pressure is <= 140 /85
- 766 (8%) people who are exceptions
- 1,753 (18.3%) additional people whose blood pressure is not <= 140 / 85

*Using the QOF clinical indicator CKD002 denominator plus exceptions. Note: as the CKD002 indicator was removed from the QOF in 15/16 this is historic data taken from the 2014/15 QOF.

Percentage of patients on the CKD register whose last blood pressure reading (measured in the preceding 12 months) is 140/85 mmHg or less by CCG, 2014/15

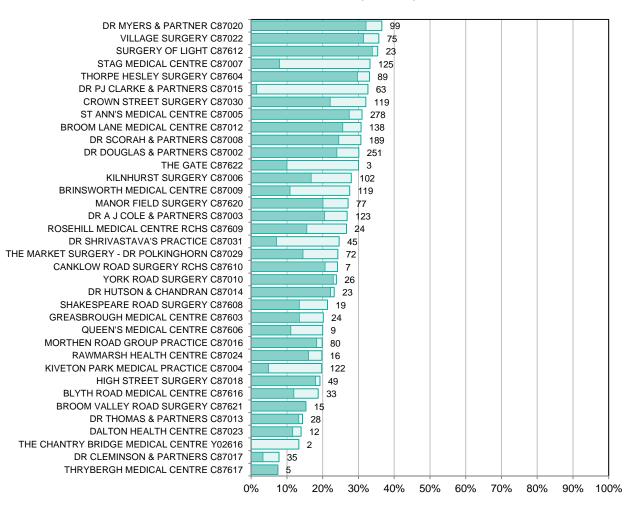
Comparison with demographically similar CCGs

Below 140/85 Not below 140/85 Exceptions reported



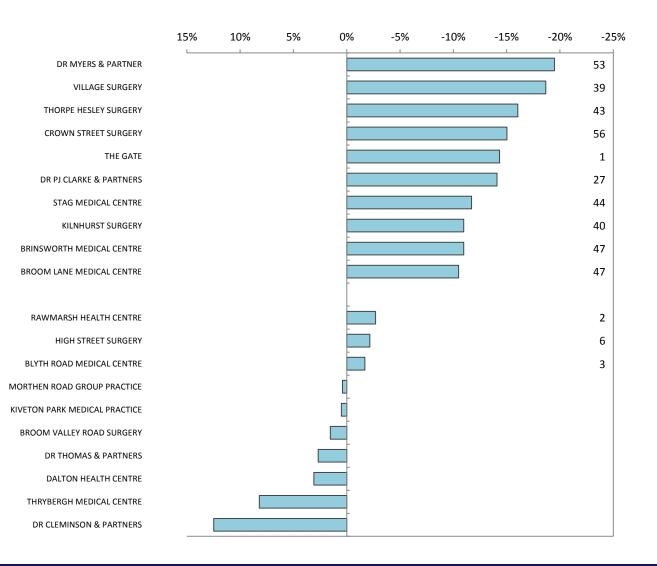
Percentage of patients on the CKD register whose last blood pressure reading (measured in the preceding 12 months) is not 140/85 mmHg or less by GP practice, 2014/15

■ Not below 140/85 ■ Exceptions reported



- in total, including exceptions, there are 2,519 people whose blood pressure is not <= 140 / 85
- GP practice range: 7.5% to 36.5%

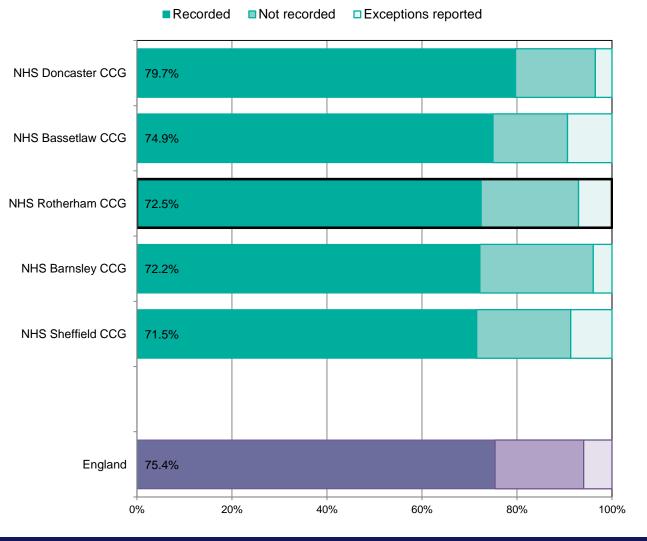
Percentage of patients on the CKD register whose last blood pressure reading (measured in the preceding 12 months) is not 140/85 mmHg or less by GP practice, 2014/15 – opportunities compared to GP cluster



 using the GP cluster method of calculating potential gains, if each practice was to achieve as well as the upper quartile of its national cluster, then an additional 765 people would be treated

Details of this methodology are available on slide 9. Click <u>here to view them.</u> Percentage of patients on the CKD register whose notes have a record of a urine albumin: creatinine ratio test in the preceding 12 months by CCG, 2014/15

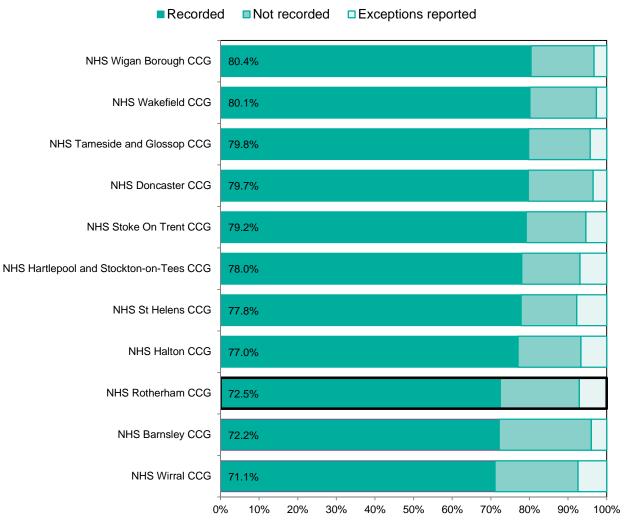
Comparison with CCGs in the STP



- 9,604 people with CKD (diagnosed*) in NHS Rotherham CCG
- 6,959 (72.5%) people who have a record of urine albumin:creatinine ratio test
- 678 (7.1%) people who are exceptions
- 1,967 (20.5%) additional people who have no record of urine albumin:creatinine ratio test

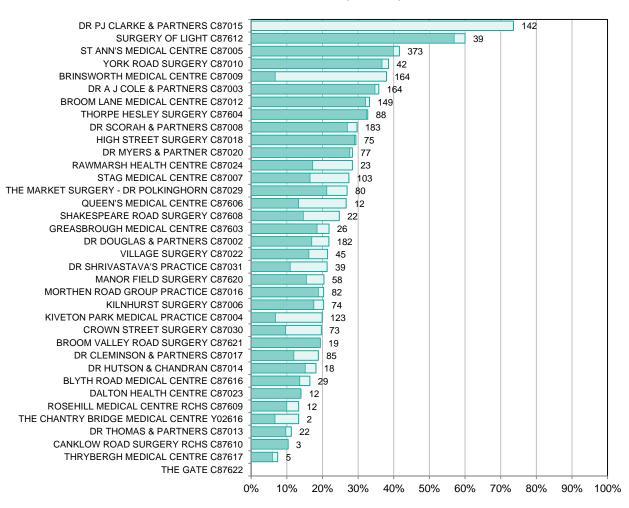
*Using the QOF clinical indicator CKD004 denominator plus exceptions. Note: as the CKD004 indicator was removed from the QOF in 15/16 this is historic data taken from the 2014/15 QOF. Percentage of patients on the CKD register whose notes have a record of a urine albumin: creatinine ratio test in the preceding 12 months by CCG, 2014/15

Comparison with demographically similar CCGs



Percentage of patients on the CKD register whose notes do not have a record of a urine albumin: creatinine ratio test in the preceding 12 months by GP practice, 2014/15

■ Not recorded ■ Exceptions reported



- in total, including exceptions, there are 2,645 people who have no record of urine albumin:creatinine ratio test
- GP practice range: 0.0% to 73.6%

Heart

Management of Heart Disease

Premature death and disability in people with CHD can be reduced significantly by systematic evidence based management in primary care

Coronary Heart Disease is one of the principal causes of premature death and disability. The key elements of management for an individual who has already had a heart attack or angina are symptom control and secondary prevention of further cardiovascular events and premature mortality. There is robust evidence to support the use of anti-platelet treatment, statins, beta-blockers and angiotensin converting enzyme inhibitors or angiotensin receptor blockers. There is also robust evidence to support good control of blood pressure. Each of these interventions is incentivised in QOF but variation in achievement and exception reporting at practice level shows that there is often considerable potential for improving management and outcomes.

Heart failure is a common and an important complication of coronary heart disease and other conditions. Appropriate treatment including up-titration of ace inhibitors and beta blockers in heart failure due to LVSD can significantly improve symptom control and quality of life, and improve outcomes for patients. Despite this, around a quarter of people with heart failure are undetected and untreated. And amongst those who are diagnosed, there is significant variation in the quality of care.

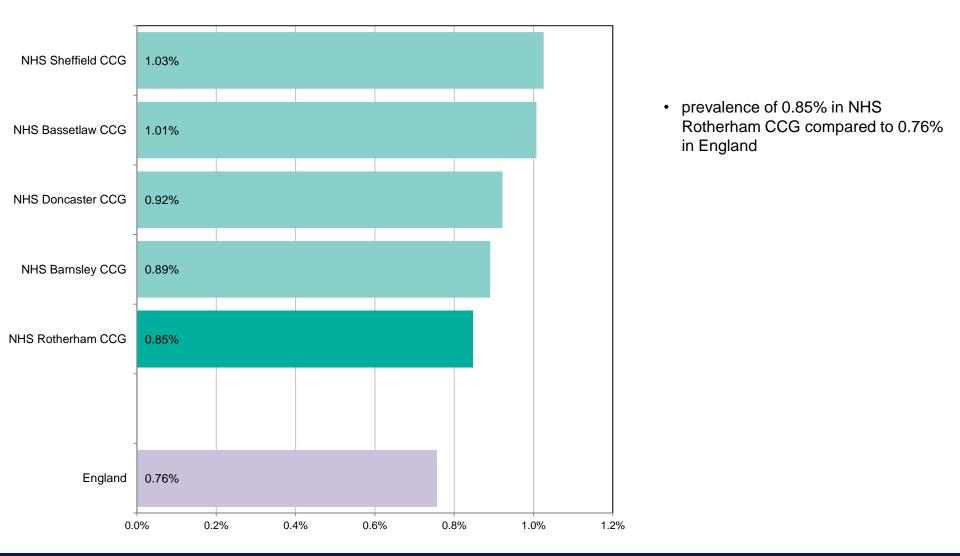
What questions should we ask in our CCG?

- 1. for each indicator how wide is the variation in achievement and exception reporting?
- 2. how many people would benefit if all practices performed as well as the best?
- how can we support practices who are average and below average to perform as well as the best in:
 - more systematic delivery of evidence based care for people with CHD
 - improved detection and management of heart failure

What might help

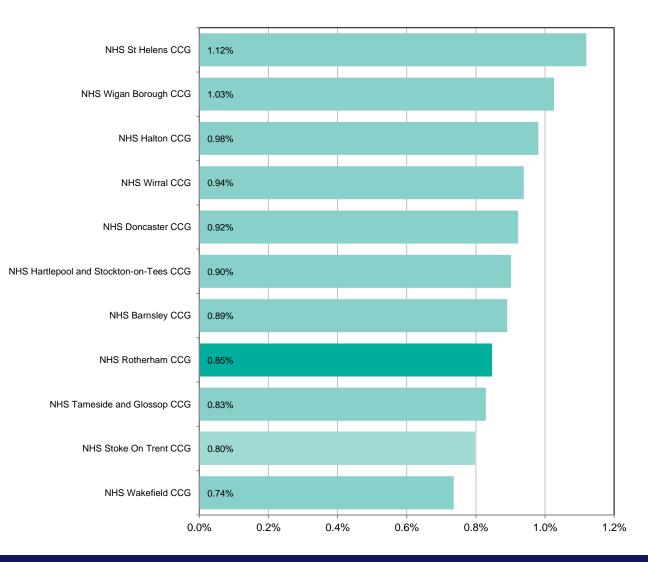
- roll out of GRASP-Heart Failure audit tool that identifies people with heart failure who are undiagnosed or under treated
- education for health professionals to promote evidence based management of CHD and high quality measurement of blood pressure
- 3. ensure access to rapid access diagnostic clinics and specialist support for management of angina and heart failure
- 4. ensure access to cardiac rehab for individuals with CHD and heart failure

Heart failure prevalence by CCG Comparison with CCGs in the STP



Heart failure prevalence by CCG

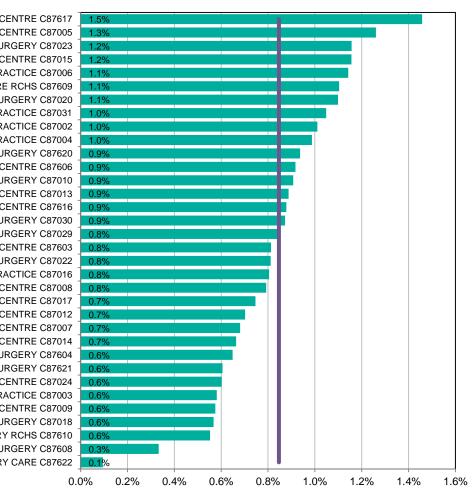
Comparison with demographically similar CCGs



Heart failure prevalence by GP practice

GP practice CCG

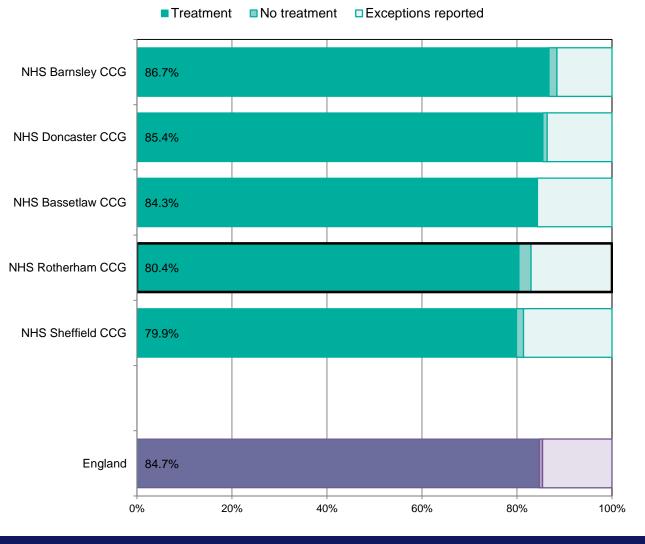
THRYBERGH MEDICAL CENTRE C87617 ST ANN'S MEDICAL CENTRE C87005 **BROOKFIELD SURGERY C87023** WICKERSLEY HEALTH CENTRE C87015 THE MAGNA GROUP PRACTICE C87006 **ROSEHILL MEDICAL CENTRE RCHS C87609 GREENSIDE SURGERY C87020** DR SHRIVASTAVA'S PRACTICE C87031 **DINNINGTON GROUP PRACTICE C87002 KIVETON PARK MEDICAL PRACTICE C87004** MANOR FIELD SURGERY C87620 QUEEN'S MEDICAL CENTRE C87606 YORK ROAD SURGERY C87010 PARKGATE MEDICAL CENTRE C87013 **BLYTH ROAD MEDICAL CENTRE C87616 CROWN STREET SURGERY C87030** MARKET SURGERY C87029 **GREASBROUGH MEDICAL CENTRE C87603** VILLAGE SURGERY C87022 MORTHEN ROAD GROUP PRACTICE C87016 SWALLOWNEST HEALTH CENTRE C87008 CLIFTON MEDICAL CENTRE C87017 **BROOM LANE MEDICAL CENTRE C87012** STAG MEDICAL CENTRE C87007 **TREETON MEDICAL CENTRE C87014** THORPE HESLEY SURGERY C87604 **BROOM VALLEY ROAD SURGERY C87621** RAWMARSH HEALTH CENTRE C87024 WOODSTOCK BOWER GROUP PRACTICE C87003 **BRINSWORTH MEDICAL CENTRE C87009** HIGH STREET SURGERY C87018 CANKLOW ROAD SURGERY RCHS C87610 SHAKESPEARE ROAD SURGERY C87608 GATEWAY PRIMARY CARE C87622



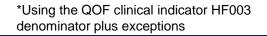
- 2,197 people with diagnosed heart failure in NHS Rotherham CCG
- GP practice range: 0.1% to 1.5%

Percentage of patients with heart failure due to left ventricular systolic dysfunction (LVSD) who are treated with ACE-I/ARB by CCG

Comparison with CCGs in the STP



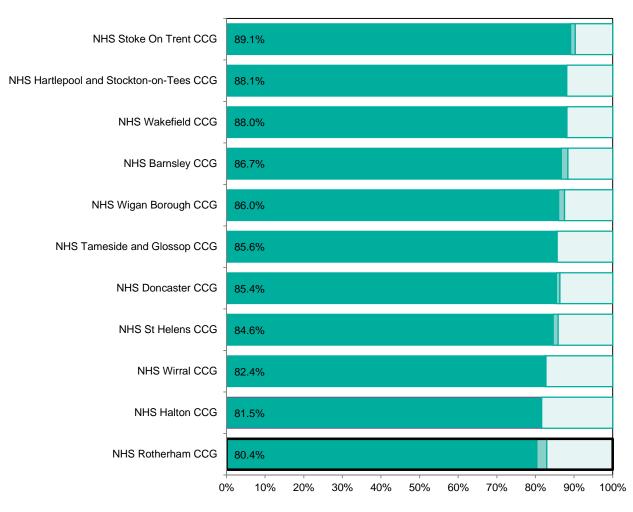
- 586 people with heart failure* with
 - LVSD in NHS Rotherham CCG
- 471 (80.4%) people treated with ACE-I or ARB
- 100 (17.1%) people who are exceptions
- 15 (2.6%) additional people who are not treated with ACE-I or ARB



Percentage of patients with heart failure due to left ventricular systolic dysfunction (LVSD) who are treated with ACE-I/ARB by CCG


Comparison with demographically similar CCGs

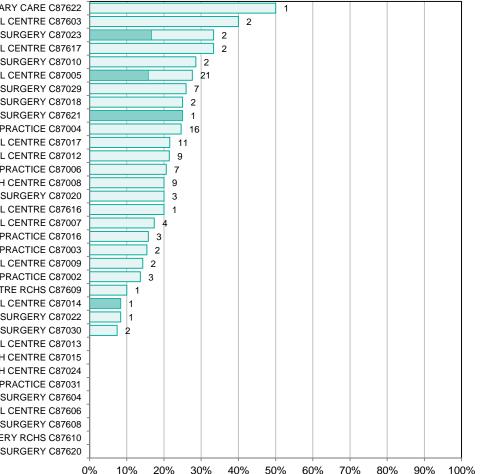
Treatment On treatment Exceptions reported



Percentage of patients with heart failure due to left ventricular systolic dysfunction (LVSD) who are not treated with ACE-I/ARB by GP practice

No treatment Exceptions reported

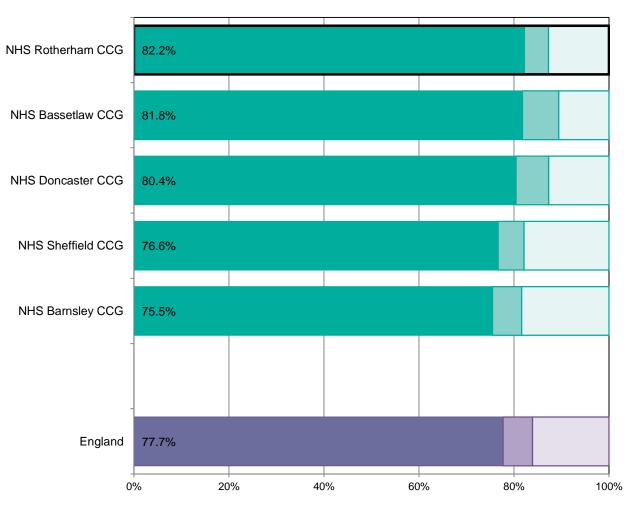




- in total, including exceptions, there are 115 people who are not treated with ACE-I or ARB
- GP practice range: 0.0% to 50.0%

Percentage of patients with heart failure due to left ventricular systolic dysfunction (LVSD) who are treated with ACE-I / ARB and BB by CCG

Comparison with CCGs in the STP



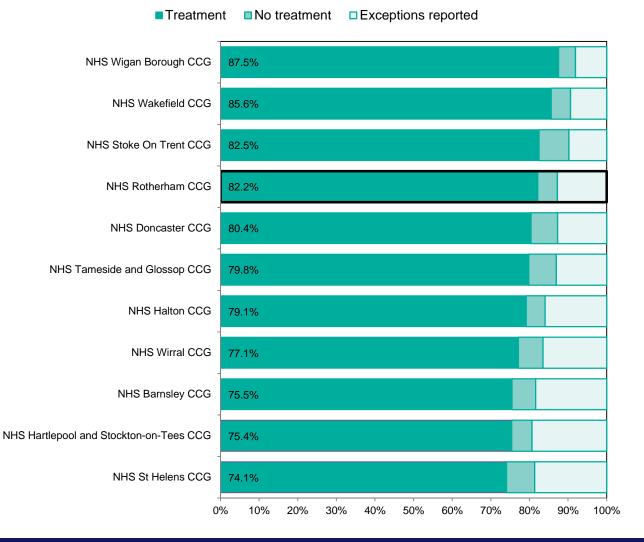
Treatment No treatment Exceptions reported

- 471 people with heart failure* with LVSD treated with ACE-I/ARB in NHS Rotherham CCG
- 387 (82.2%) people treated with ACE-I/ARB and BB
- 60 (12.7%) people who are exceptions
- 24 (5.1%) additional people who are not treated with ACE-I/ARB and BB

*Using the QOF clinical indicator HF004 denominator plus exceptions

Percentage of patients with heart failure due to left ventricular systolic dysfunction (LVSD) who are treated with ACE-I/ARB and BB by CCG

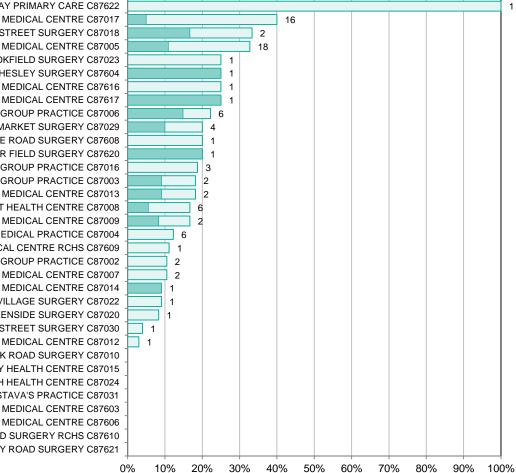
Comparison with demographically similar CCGs



Percentage of patients with heart failure due to left ventricular systolic dysfunction (LVSD) who are not treated with ACE-I/ARB and BB by GP practice

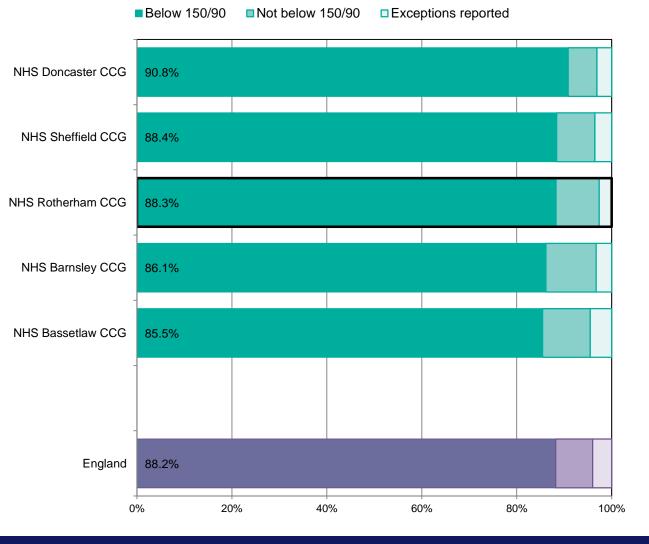
Exceptions reported No treatment

GATEWAY PRIMARY CARE C87622 CLIFTON MEDICAL CENTRE C87017 HIGH STREET SURGERY C87018 ST ANN'S MEDICAL CENTRE C87005 **BROOKFIELD SURGERY C87023** THORPE HESLEY SURGERY C87604 **BLYTH ROAD MEDICAL CENTRE C87616** THRYBERGH MEDICAL CENTRE C87617 THE MAGNA GROUP PRACTICE C87006 MARKET SURGERY C87029 SHAKESPEARE ROAD SURGERY C87608 MANOR FIELD SURGERY C87620 MORTHEN ROAD GROUP PRACTICE C87016 WOODSTOCK BOWER GROUP PRACTICE C87003 PARKGATE MEDICAL CENTRE C87013 SWALLOWNEST HEALTH CENTRE C87008 **BRINSWORTH MEDICAL CENTRE C87009 KIVETON PARK MEDICAL PRACTICE C87004 ROSEHILL MEDICAL CENTRE RCHS C87609 DINNINGTON GROUP PRACTICE C87002 STAG MEDICAL CENTRE C87007** TREETON MEDICAL CENTRE C87014 VILLAGE SURGERY C87022 **GREENSIDE SURGERY C87020 CROWN STREET SURGERY C87030 BROOM LANE MEDICAL CENTRE C87012** YORK ROAD SURGERY C87010 WICKERSLEY HEALTH CENTRE C87015 **RAWMARSH HEALTH CENTRE C87024** DR SHRIVASTAVA'S PRACTICE C87031 **GREASBROUGH MEDICAL CENTRE C87603** QUEEN'S MEDICAL CENTRE C87606 CANKLOW ROAD SURGERY RCHS C87610 **BROOM VALLEY ROAD SURGERY C87621**



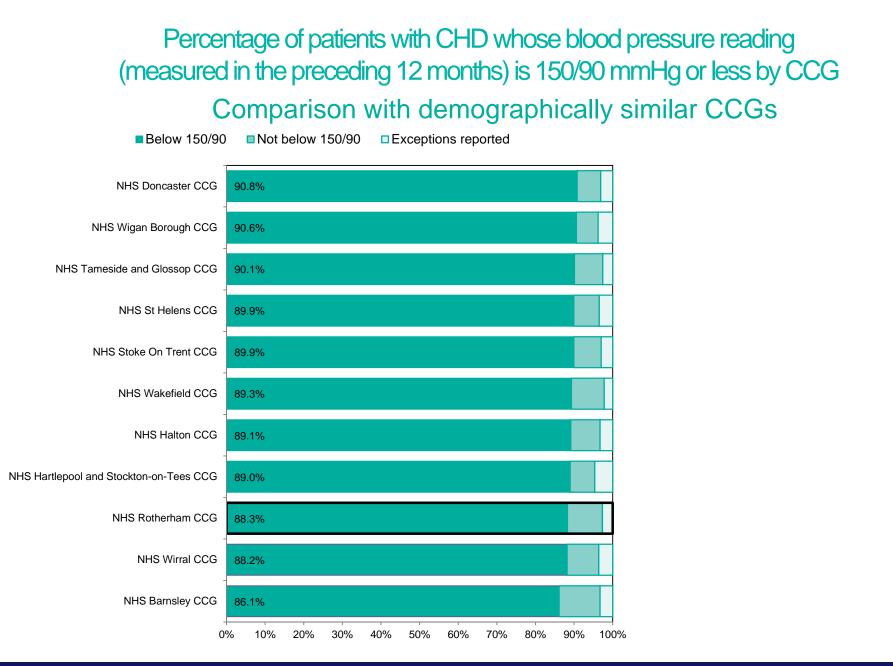
- in total, including exceptions, there are 84 people who are not treated with ACE-I or ARB
- GP practice range: 0.0% to 100.0%

Percentage of patients with CHD whose blood pressure reading (measured in the preceding 12 months) is 150/90 mmHg or less by CCG Comparison with CCGs in the STP



- 10,825 people with coronary heart disease* in NHS Rotherham CCG
- 9,557 (88.3%) people whose blood pressure <= 150 / 90
- 285 (2.6%) people who are exceptions
- 983 (9.1%) additional people whose blood pressure is not <= 150 / 90

*Using the QOF clinical indicator CHD002 denominator plus exceptions

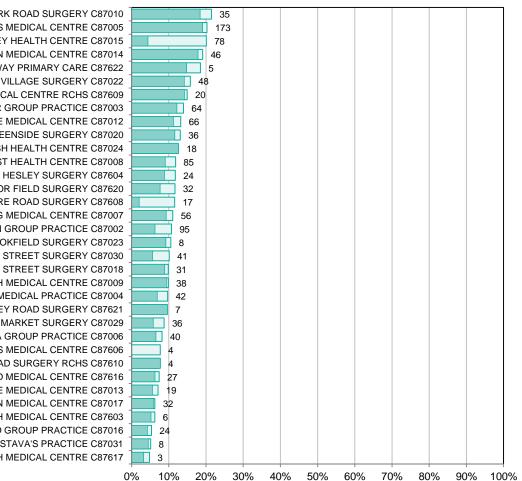


76 CVD: Primary Care Intelligence Packs

Percentage of patients with CHD whose blood pressure reading (measured in the preceding 12 months) is not 150/90 mmHg or less by GP practice

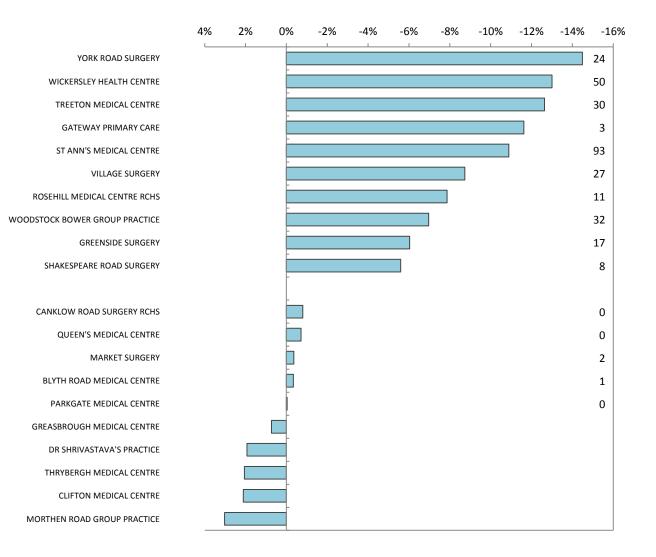
Not below 150/90 Exceptions reported

YORK ROAD SURGERY C87010 ST ANN'S MEDICAL CENTRE C87005 WICKERSLEY HEALTH CENTRE C87015 **TREETON MEDICAL CENTRE C87014** GATEWAY PRIMARY CARE C87622 VILLAGE SURGERY C87022 **ROSEHILL MEDICAL CENTRE RCHS C87609** WOODSTOCK BOWER GROUP PRACTICE C87003 **BROOM LANE MEDICAL CENTRE C87012 GREENSIDE SURGERY C87020 RAWMARSH HEALTH CENTRE C87024** SWALLOWNEST HEALTH CENTRE C87008 THORPE HESLEY SURGERY C87604 MANOR FIELD SURGERY C87620 SHAKESPEARE ROAD SURGERY C87608 STAG MEDICAL CENTRE C87007 **DINNINGTON GROUP PRACTICE C87002 BROOKFIELD SURGERY C87023 CROWN STREET SURGERY C87030** HIGH STREET SURGERY C87018 **BRINSWORTH MEDICAL CENTRE C87009 KIVETON PARK MEDICAL PRACTICE C87004 BROOM VALLEY ROAD SURGERY C87621** MARKET SURGERY C87029 THE MAGNA GROUP PRACTICE C87006 QUEEN'S MEDICAL CENTRE C87606 CANKLOW ROAD SURGERY RCHS C87610 **BLYTH ROAD MEDICAL CENTRE C87616** PARKGATE MEDICAL CENTRE C87013 CLIFTON MEDICAL CENTRE C87017 **GREASBROUGH MEDICAL CENTRE C87603** MORTHEN ROAD GROUP PRACTICE C87016 DR SHRIVASTAVA'S PRACTICE C87031 THRYBERGH MEDICAL CENTRE C87617



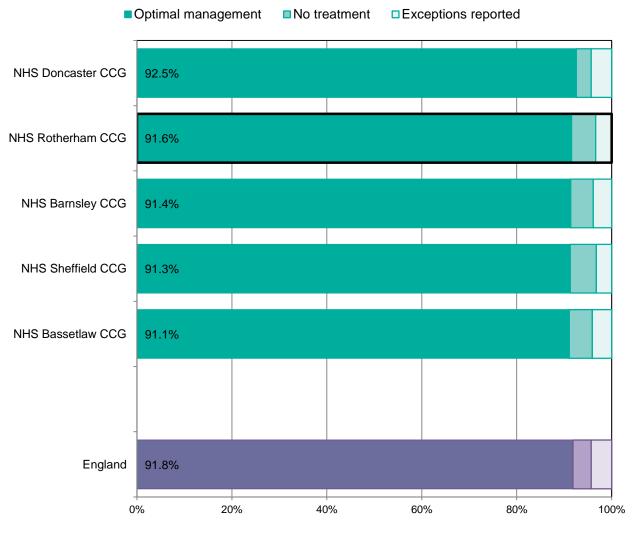
- in total, including exceptions, there are 1,268 people whose blood pressure is not <= 150 / 90
- GP practice range: 4.8% to 21.5%

Percentage of patients with CHD whose blood pressure reading (measured in the preceding 12 months) is not 150/90 mmHg or less by GP practice – opportunities compared to GP cluster



 using the GP cluster method of calculating potential gains, if each practice was to achieve as well as the upper quartile of its national cluster, then an additional 452 people would be treated

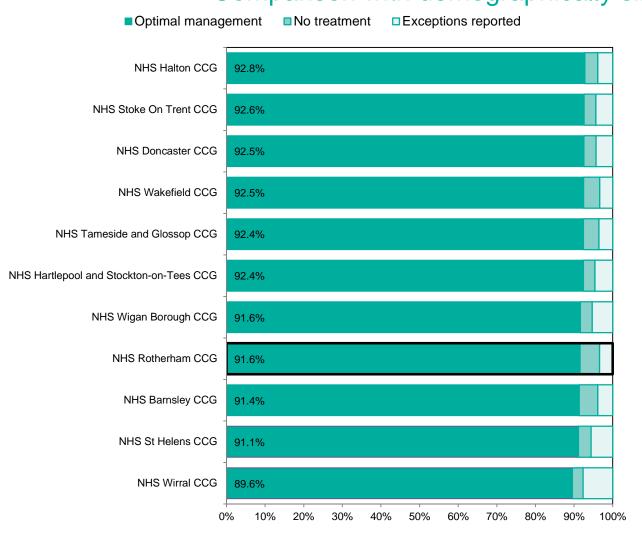
Details of this methodology are available on slide 9. Click <u>here to view them.</u> Percentage of patients with CHD with a record in the preceding 12 months that aspirin, an alternative anti-platelet therapy, or an anti-coagulant is being taken by CCG Comparison with CCGs in the STP



- 10,825 people with coronary heart disease* in NHS Rotherham CCG
- 9,911 (91.6%) people who are taking aspirin, an alternative anti-platelet therapy, or an anti-coagulant
- 366 (3.4%) people who are exceptions
- 548 (5.1%) additional people who are not taking aspirin, an alternative antiplatelet therapy, or an anti-coagulant

^{*}Using the QOF clinical indicator CHD005 denominator plus exceptions

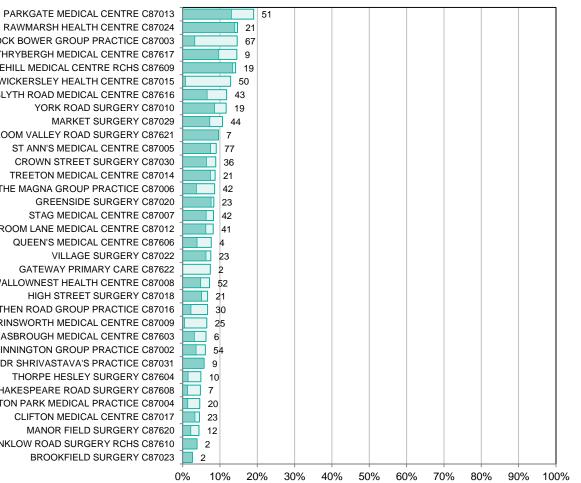
Percentage of patients with CHD with a record in the preceding 12 months that aspirin, an alternative anti-platelet therapy, or an anti-coagulant is being taken by CCG Comparison with demographically similar CCGs



Percentage of patients with CHD without a record in the preceding 12 months that aspirin, an alternative anti-platelet therapy, or an anti-coagulant is being taken by GP practice

Exceptions reported No treatment

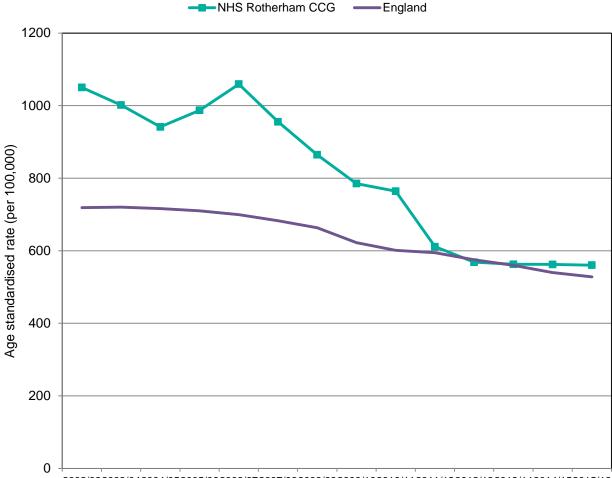
PARKGATE MEDICAL CENTRE C87013 **RAWMARSH HEALTH CENTRE C87024** WOODSTOCK BOWER GROUP PRACTICE C87003 THRYBERGH MEDICAL CENTRE C87617 ROSEHILL MEDICAL CENTRE RCHS C87609 WICKERSLEY HEALTH CENTRE C87015 **BLYTH ROAD MEDICAL CENTRE C87616** YORK ROAD SURGERY C87010 MARKET SURGERY C87029 **BROOM VALLEY ROAD SURGERY C87621** ST ANN'S MEDICAL CENTRE C87005 **CROWN STREET SURGERY C87030 TREETON MEDICAL CENTRE C87014** THE MAGNA GROUP PRACTICE C87006 **GREENSIDE SURGERY C87020** STAG MEDICAL CENTRE C87007 **BROOM LANE MEDICAL CENTRE C87012** QUEEN'S MEDICAL CENTRE C87606 VILLAGE SURGERY C87022 GATEWAY PRIMARY CARE C87622 SWALLOWNEST HEALTH CENTRE C87008 HIGH STREET SURGERY C87018 MORTHEN ROAD GROUP PRACTICE C87016 **BRINSWORTH MEDICAL CENTRE C87009 GREASBROUGH MEDICAL CENTRE C87603 DINNINGTON GROUP PRACTICE C87002** DR SHRIVASTAVA'S PRACTICE C87031 THORPE HESLEY SURGERY C87604 SHAKESPEARE ROAD SURGERY C87608 **KIVETON PARK MEDICAL PRACTICE C87004** CLIFTON MEDICAL CENTRE C87017 MANOR FIELD SURGERY C87620 CANKLOW ROAD SURGERY RCHS C87610 **BROOKFIELD SURGERY C87023**



- in total, including exceptions, there are 914 people are not taking aspirin, an alternative anti-platelet therapy, or an anti-coagulant
- GP practice range: 2.6% to 19.0%

Some data on outcomes for people with cardiovascular disease

Hospital admissions for coronary heart disease for all ages 2002/03 – 2015/16

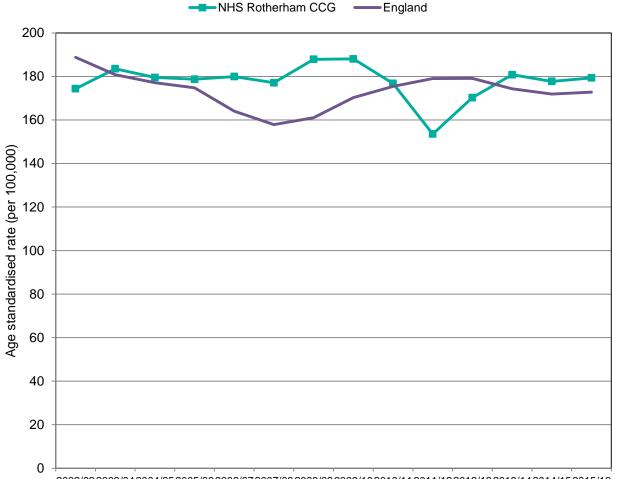


 in NHS Rotherham CCG, the hospital admission rate for coronary heart disease in 2015/16 was 560.3 (1,430) compared to 527.9 for England

2002/032003/042004/052005/062006/072007/082008/092009/102010/112011/122012/132013/142014/152015/16

Source: Hospital Episode Statistics (HES), 2002/03 - 2015/16, Copyright © 2017, Re-used with the permission of NHS Digital. All rights reserved

Hospital admissions for stroke for all ages 2002/03 – 2015/16

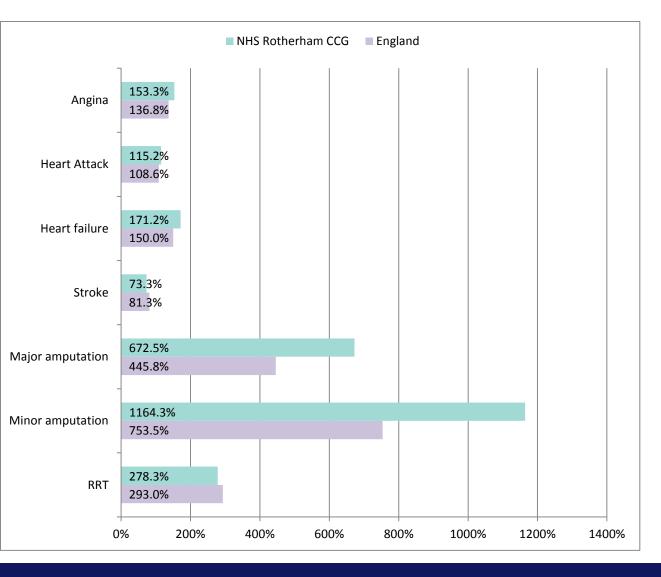


 in NHS Rotherham CCG, the hospital admission rate for stroke in 2015/16 was 179.3 (450) compared to 172.8 for England

2002/032003/042004/052005/062006/072007/082008/092009/102010/112011/122012/132013/142014/152015/16

Source: Hospital Episode Statistics (HES), 2002/03 - 2015/16, Copyright © 2017, Re-used with the permission of NHS Digital. All rights reserved

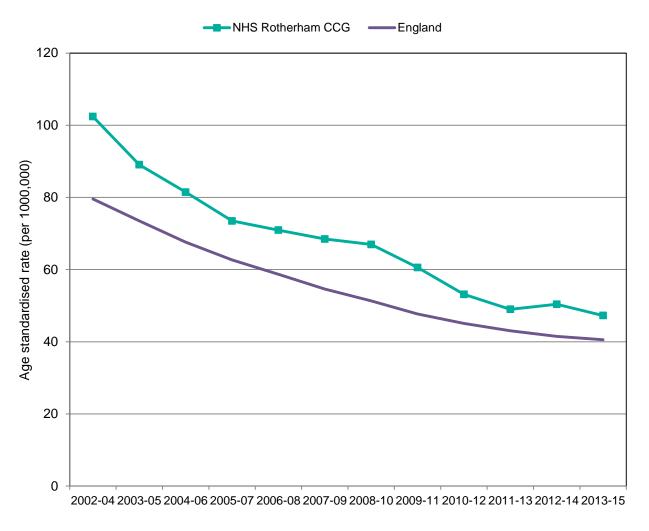
Additional risk of complications for people with diabetes, three year follow up, 2013/14



 The risk of a stroke was 73.3% higher and the risk of a heart attack was 115.2% higher compared to people without diabetes. The risk of a major amputation was 672.5% higher.

Note: This slide uses data from the National Diabetes Audit (NDA)

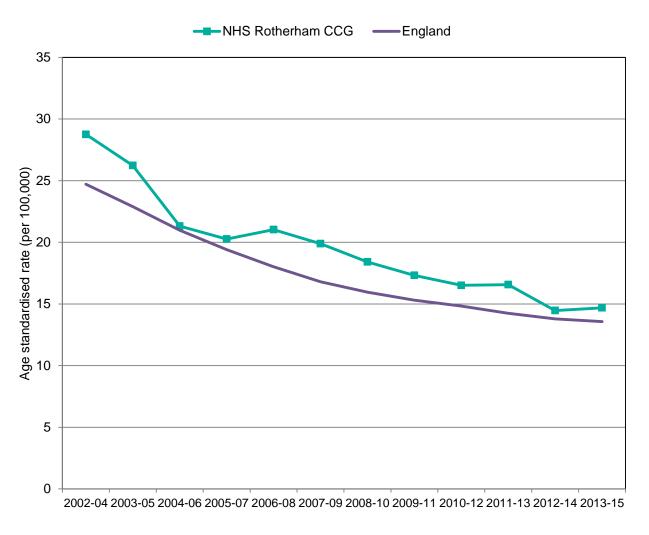
Deaths from coronary heart disease, under 75s



 in NHS Rotherham CCG, the early mortality rate for coronary heart disease in 2013-15 was 47.3, compared to 40.6 for England

Source: Office for National Statistics (ONS) mortality data 2002 - 2015

Deaths from stroke, under 75s



 in NHS Rotherham CCG, the early mortality rate for stroke in 2013-15 was 14.7, compared to 13.6 for England

Source: Office for National Statistics (ONS) mortality data 2002 - 2015

Appendix

Data sources

- Quality and Outcomes Framework (QOF), 2015/16, Copyright © 2016, re-used with the permission of NHS Digital. All rights
 reserved
- Non-diabetic hyperglycaemia prevalence estimates, NCVIN, PHE: <u>https://www.gov.uk/government/publications/nhs-diabetes-prevention-programme-non-diabetic-hyperglycaemia</u>
- Diabetes prevalence estimates, NCVIN, PHE: <u>https://www.gov.uk/government/publications/diabetes-prevalence-estimates-for-local-populations</u>
- CKD Prevalence model, G.Aitken, University of Southampton , 2014 <u>https://www.gov.uk/government/publications/ckd-prevalence-estimates-for-local-and-regional-populations</u>
- Hypertension prevalence estimates for local CCG populations. Created using data from: QOF hypertension registers 2014/15 and; Undiagnosed hypertension estimates for adults 16 years and older. 2014. Department of Primary Care & Public Health, Imperial College London https://www.gov.uk/government/publications/hypertension-prevalence-estimates-for-local-populations
- NHS Stop smoking services Copyright © 2014, NHS Digital
- Norberg J, Bäckström S, Jansson J-H, Johansson L. Estimating the prevalence of atrial fibrillation in a general population using validated electronic health data. Clin Epidemiol 2013; 5 475 – 81.
- National Diabetes Audit, 2013/14 and 2015/16, Copyright © 2016, re-used with the permission of NHS Digital. All rights reserved
- Hospital Episode Statistics (HES), 2002/03 2015/16, Copyright © 2017, Re-used with the permission of NHS Digital. All rights reserved
- Office for National Statistics (ONS) mortality data 2002 2015, Copyright © 2017, Re-used with the permission of the Office for National Statistics. All rights reserved

About Public Health England

Public Health England exists to protect and improve the nation's health and wellbeing, and reduce health inequalities. We do this through world-class science, knowledge and intelligence, advocacy, partnerships and the delivery of specialist public health services. We are an executive agency of the Department of Health, and are a distinct delivery organisation with operational autonomy to advise and support government, local authorities and the NHS in a professionally independent manner.

Public Health England Wellington House 133-155 Waterloo Road London SE1 8UG Tel: 020 7654 8000 <u>www.gov.uk/phe</u> Twitter: <u>@PHE_uk</u> Facebook: <u>www.facebook.com/PublicHealthEngland</u>

© Crown copyright 2017

You may re-use this information (excluding logos) free of charge in any format or medium, under the terms of the Open Government Licence v3.0. To view this licence, visit <u>OGL</u> or email <u>psi@nationalarchives.gsi.gov.uk</u>. Where we have identified any third party copyright information you will need to obtain permission from the copyright holders concerned.

Published June 2017 Gateway number 2017095

