

GP Out-of-Hours Surveillance System: England

20 June 2017

In This Issue:

Key Messages.

Total contacts.

Weekly summary.

Syndromic indicators.

Notes and caveats. Further information.

Acknowledgements.

Syndromic indicators at a glance:

Number of contacts and percentage of Read coded contacts.

Year: 2017 Week: 24

Key messages

Data to: 18 June 2017

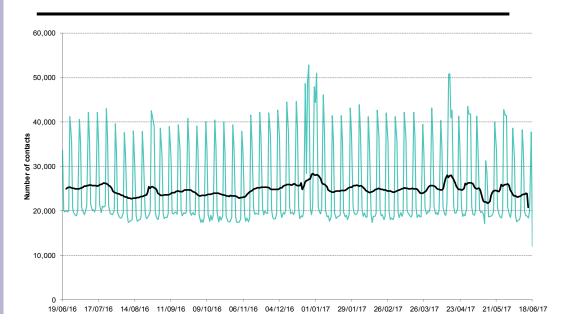
There was an increase in heatstroke consultations towards the end of week 24, in line with the warm weather (figure 11).

Note: total call levels on 18/6/17 were low and therefore data should be interpreted with caution.

A Heat-Health Watch system operates in England from 1 June to 15 September each year. As part of the Heatwave Plan for England, the PHE Real-time Syndromic Surveillance team will be routinely monitoring the public health impact of hot weather using syndromic surveillance data during this period. Heat-health watch level (current reporting week): Level 1-3 Summer preparedness - Heatwave action http://www.metoffice.gov.uk/public/weather/heat-health/

Kaviadiaatar	No. of	% Week 24	% Week 23	Trond*
Keyindicator	contacts	vveek 24	Week 23	Trend*
All OOH contacts, all causes	162,635			
Acute respiratory infection	6,854	9.98	11.01	\mathbf{A}
Influenza-like illness	44	0.06	0.07	←→
Bronchitis/bronchiolitis	54	0.08	0.09	←→
Difficulty breathing/wheeze/asthma	1,127	1.64	1.62	←→
Pharyngitis	51	0.07	0.08	←→
Gastroenteritis	2,644	3.85	3.98	←→
Diarrhoea	758	1.10	1.10	←→
Vomiting	900	1.31	1.35	←→
Myocardial infarction	619	0.90	1.07	$\mathbf{\Lambda}$
Heatstroke	16	0.02	0.00	↑

*Trend: reports on the trend seen over previous weeks in the percentage of Read coded contacts.



1: Total out-of-hours contacts:

Daily total number of out-of-hours and unscheduled contacts and 7 day average (adjusted for bank holidays).

_____F

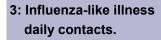
Year: 2017 Week: 24

鯋 Public Health England

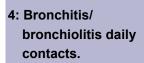
20 June 2017

2: Acute Respiratory Infection daily contacts.

Shown as a percentage of the total contacts with a Read code and as a 7 day average*.

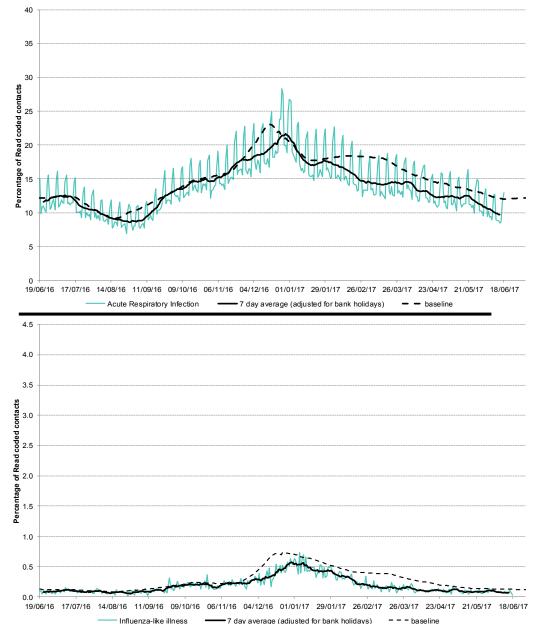


Shown as a percentage of the total contacts with a Read code and as a 7 day average*.

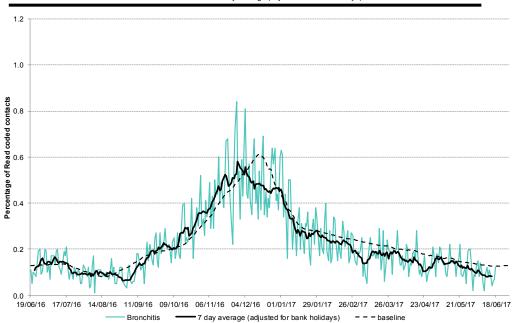


Shown as a percentage of the total contacts with a Read code and as a 7 day average*.

*7-day moving average adjusted for bank holidays.



Influenza-like illness 7 day average (adjusted for bank holidays)

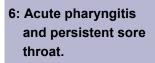


Willic Health England

20 June 2017

5: Difficulty breathing/ wheeze/asthma daily contacts.

Shown as a percentage of the total contacts with a Read code and as a 7 day average*.

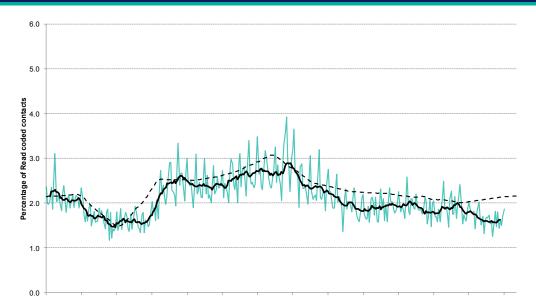


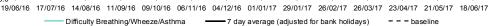
Shown as a percentage of the total contacts with a Read code and as a 7 day average*.

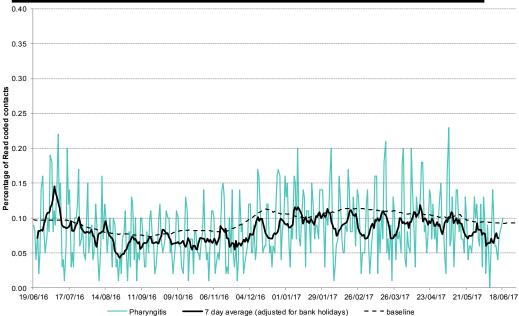
7: Gastroenteritis daily contacts

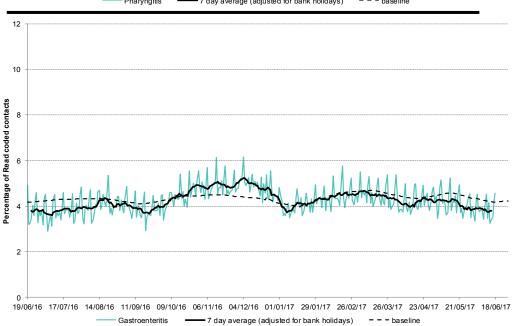
Shown as a percentage of the total contacts with a Read code and as a 7 day average*.

*7-day moving average adjusted for bank holidays.









Year: 2017 Week: 24

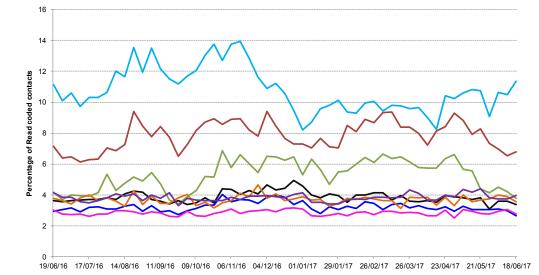
Year: 2017 Week: 24

20 June 2017

鯋

Public Health England

7a: Gastroenteritis weekly contacts by age group.

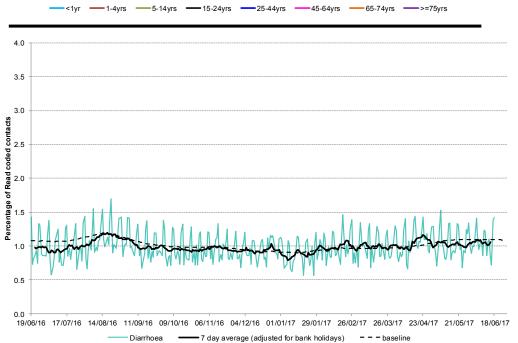


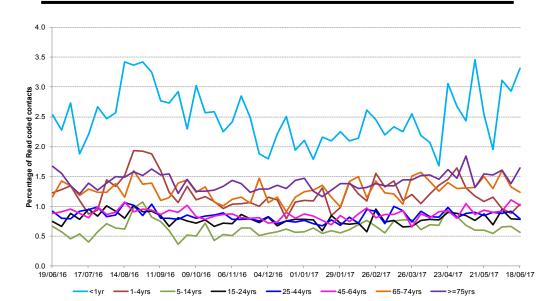
8: Diarrhoea daily contacts.

Shown as a percentage of the total contacts with a Read code and as a 7 day average*.

8a: Diarrhoea weekly contacts by age group.

*7-day moving average adjusted for bank holidays.



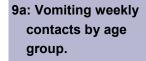


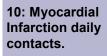
WW Public Health England

20 June 2017

9: Vomiting daily contacts.

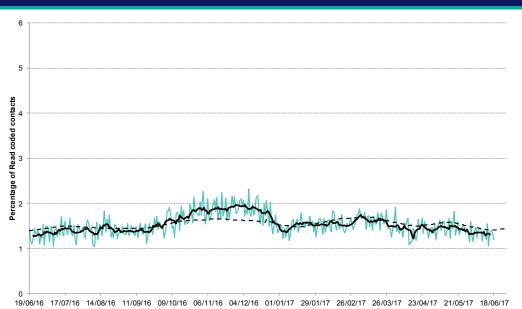
Shown as a percentage of the total contacts with a Read code and as a 7 day average*.



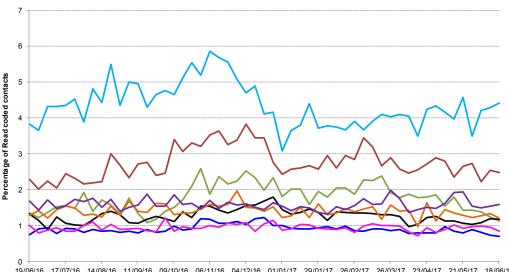


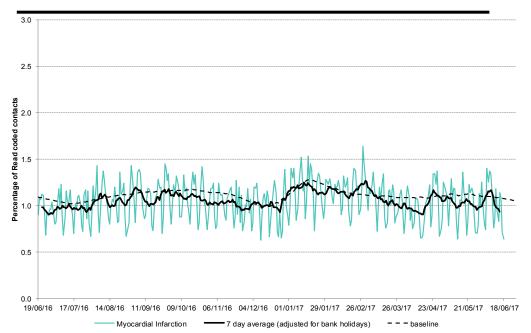
Shown as a percentage of the total contacts with a Read code and as a 7 day average*.

*7-day moving average adjusted for bank holidays.



Vomiting ---- baseline





GP OOHSS

Year: 2017 Week: 24

Year: 2017 Week: 24

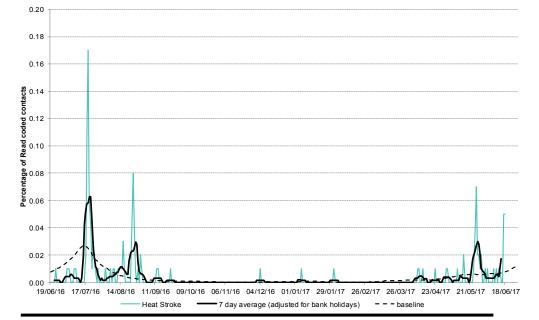
20 June 2017

11: Heatstroke contacts

Shown as a percentage of the total contacts with a Read code and as a 7 day average*.

Intentionally left blank

Intentionally left blank





20 June 2017	Year: 2017 Week: 24		
Notes and caveats:	 This bulletin presents data from the Public Health England (PHE) GP Out -of-hours\Unscheduled Care Surveillance System (GP OOHSS). Fully anonymised data from GP out-of-hours (OOH) and unscheduled care service providers in England are being transferred to the PHE for analysis and interpretation by the PHE Real-time Syndromic Surveillance Team (ReSST). This system supplements existing PHE syndromic surveillance systems by monitoring data on general practitioner consultations outside of routine surgery opening times (evenings, weekends and bank holidays) and unplanned contacts within NHS primary care. The key indicators presented within this bulletin are derived by grouping selected Read coded consultations. GP OOH consultation data are analysed on a daily basis to identify national and regional trends. A statistical algorithm underpins each system, routinely identifying activity that has increased significantly or is statistically significantly high for the time of year. Results from these daily analyses are assessed by the ReSST, along with analysis by age group, and anything deemed of public health importance is alerted by the team. Baselines represent seasonally expected levels of activity and are constructed from historical data. Furthermore, they take into account any known substantial changes in data collection, population coverage or reporting practices. Baselines are refreshed using the latest data on a regular basis. 		
Further information:	The GP Out-of-Hours Surveillance System Bulletin can also be downloaded from the PHE Real-time Syndromic Surveillance website which also contains more information about syndromic surveillance: https://www.gov.uk/government/collections/syndromic-surveillance-systems-and-analyses		
Acknowledgements:	We are grateful to Advanced Health and Care and the GP out-of-hours and unscheduled care service providers who have kindly agreed to participate in this system.		
	PHE Out-of-Hours/Unscheduled Care Surveillance		
Contact ReSST: syndromic.surveillance @phe.gov.uk	Produced by: PHE Real-time Syndromic Surveillance Team 6 th Floor, 5 St Philip's Place, Birmingham, B3 2PW Tel: 0344 225 3560 > Option 4 > Option 2 Fax: 0121 236 2215 Web: <u>https://www.gov.uk/government/collections/syndromic-surveillance-systems-and</u> <u>-analyses</u> 7		

-analyses