Public Health England

Key messages

GP OOHSS

GP Out-of-Hours Surveillance System: England

Data to: 04 June 2017

06 June 2017

Year: 2017 Week: 22

In This Issue: Key Messages. Weekly summary. Total contacts. Syndromic indicators. Notes and caveats.

Further information.

Acknowledgements.

Syndromic indicators at a glance:

Number of contacts and percentage of Read coded contacts.

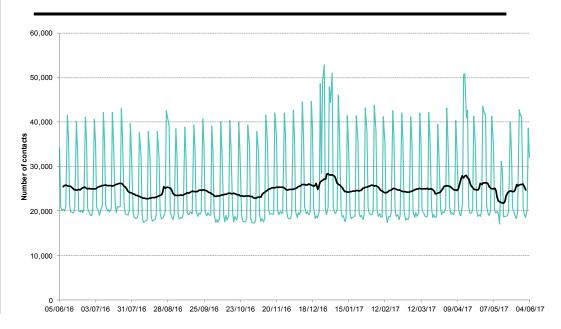
1: Total out-of-hours contacts:

Daily total number of out-of-hours and unscheduled contacts and 7 day average (adjusted for bank holidays). GP out of hours heat stroke consultations returned to expected levels during week 22 (figure 11).

A Heat-Health Watch system operates in England from 1 June to 15 September each year. As part of the Heatwave Plan for England, the PHE Real-time Syndromic Surveillance team will be routinely monitoring the public health impact of hot weather using syndromic surveillance data during this period. Heat-health watch level (current reporting week): Level 1 Summer preparedness http://www.metoffice.gov.uk/public/weather/heat-health/

Key indicator	No. of contacts	% Week 22	% Week 21	Trend*
All OOH contacts, all causes	181,157			
Acute respiratory infection	11,413	12.33	12.55	$\mathbf{\Psi}$
Influenza-like illness	90	0.10	0.09	←→
Bronchitis/bronchiolitis	123	0.13	0.14	$\mathbf{\Psi}$
Difficulty breathing/wheeze/asthma	1,569	1.70	1.77	$\mathbf{\Psi}$
Pharyngitis	92	0.10	0.09	←→
Gastroenteritis	3,816	4.12	3.97	\mathbf{V}
Diarrhoea	1,077	1.16	1.05	←→
Vomiting	1,254	1.36	1.40	$\mathbf{\Psi}$
Myocardial infarction	823	0.89	0.91	←→
Heatstroke	8	0.01	0.02	$\mathbf{\Psi}$

*Trend: reports on the trend seen over previous weeks in the percentage of Read coded contacts.

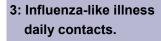


Year: 2017 Week: 22

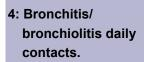
06 June 2017

2: Acute Respiratory Infection daily contacts.

Shown as a percentage of the total contacts with a Read code and as a 7 day average*.

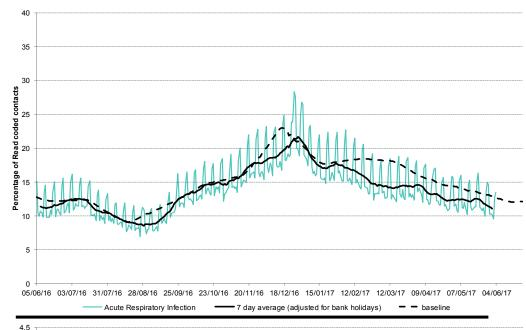


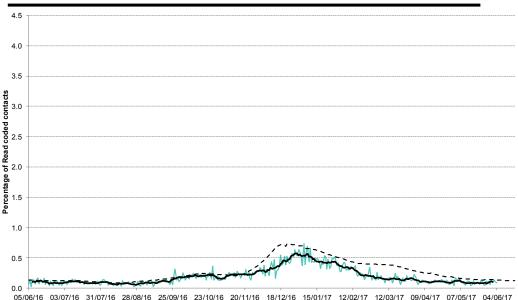
Shown as a percentage of the total contacts with a Read code and as a 7 day average*.



Shown as a percentage of the total contacts with a Read code and as a 7 day average*.

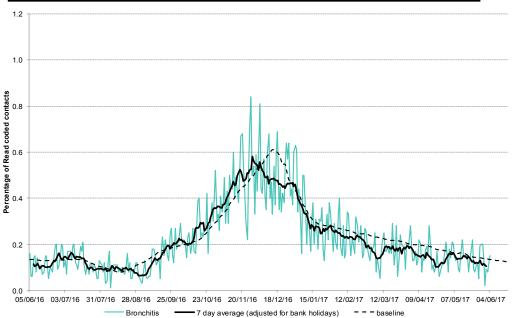
*7-day moving average adjusted for bank holidays.





Influenza-like illness 7 day average (adjusted for bank holidays)

- - - baseline



Year: 2017 Week: 22

With Public Health England

06 June 2017

5: Difficulty breathing/ wheeze/asthma daily contacts.

Shown as a percentage of the total contacts with a Read code and as a 7 day average*.

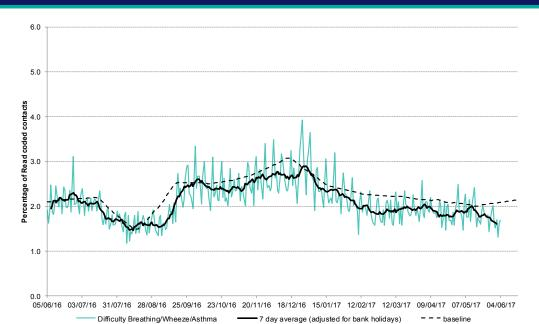
6: Acute pharyngitis and persistent sore throat.

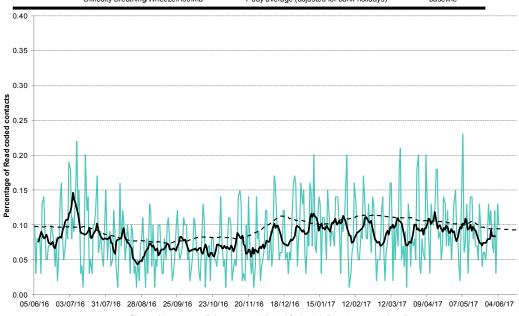
Shown as a percentage of the total contacts with a Read code and as a 7 day average*.

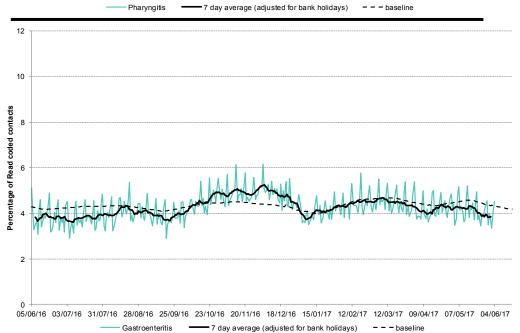
7: Gastroenteritis daily contacts

Shown as a percentage of the total contacts with a Read code and as a 7 day average*.

*7-day moving average adjusted for bank holidays.







Year: 2017 Week: 22

06 June 2017

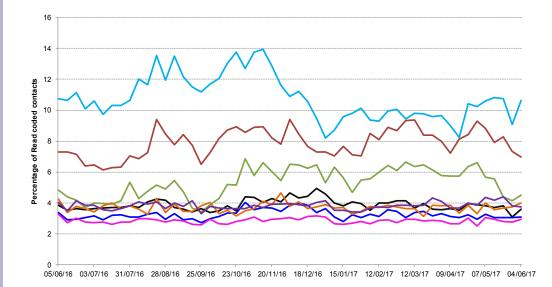
鯋

Public Health England

7a: Gastroenteritis

age group.

weekly contacts by

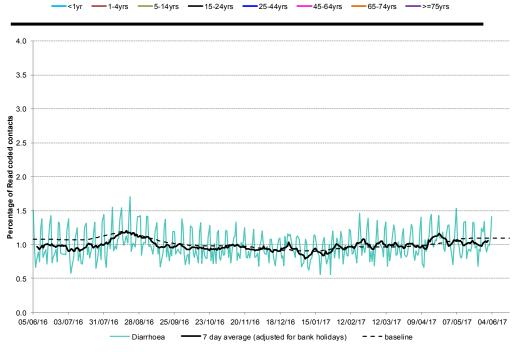


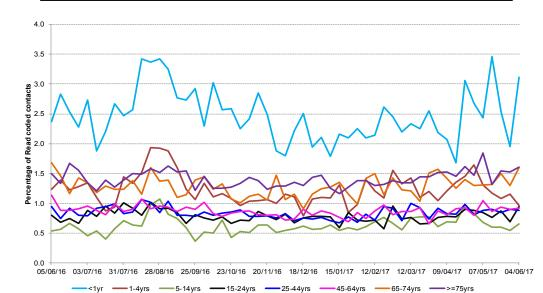
8: Diarrhoea daily contacts.

Shown as a percentage of the total contacts with a Read code and as a 7 day average*.

8a: Diarrhoea weekly contacts by age group.

*7-day moving average adjusted for bank holidays.





鯋 Public Health England

06 June 2017

9: Vomiting daily contacts.

Shown as a percentage of the total contacts with a Read code and as a 7 day average*.

9a: Vomiting weekly contacts by age group.

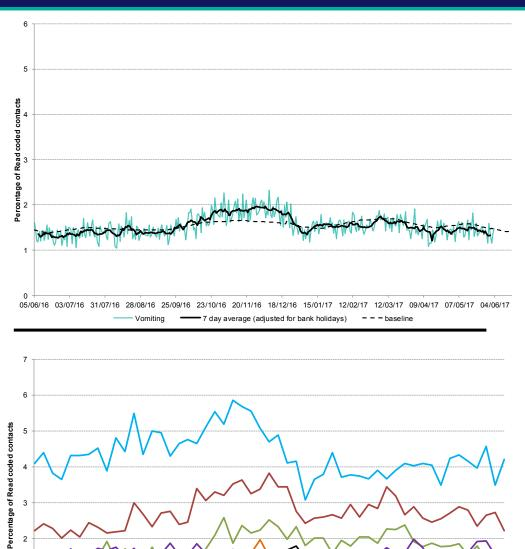
3

2

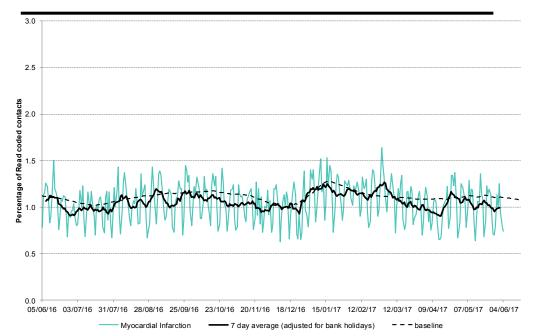
10: Myocardial Infarction daily contacts.

Shown as a percentage of the total contacts with a Read code and as a 7 day average*.

*7-day moving average adjusted for bank holidays.







GP OOHSS

Year: 2017 Week: 22

Year: 2017 Week: 22

06 June 2017

敛

Public Health England

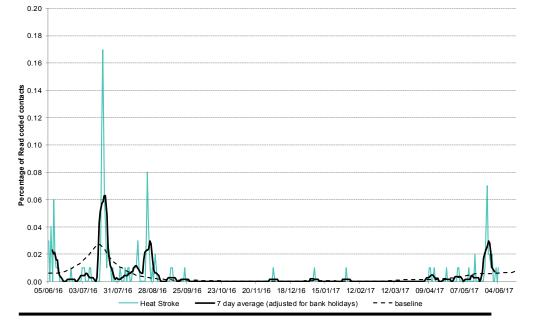
11: Heatstroke contacts

Shown as a percentage of the total contacts with a Read code and as a 7 day average*.

Intentionally left blank

Intentionally left blank

*7-day moving average adjusted for bank holidays.



06 June 2017	Year: 2017 Week: 22		
Notes and caveats:	 This bulletin presents data from the Public Health England (PHE) GP Out -of-hours\Unscheduled Care Surveillance System (GP OOHSS). Fully anonymised data from GP out-of-hours (OOH) and unscheduled care service providers in England are being transferred to the PHE for analysis and interpretation by the PHE Real-time Syndromic Surveillance Team (ReSST). This system supplements existing PHE syndromic surveillance systems by monitoring data on general practitioner consultations outside of routine surgery opening times (evenings, weekends and bank holidays) and unplanned contacts within NHS primary care. The key indicators presented within this bulletin are derived by grouping selected Read coded consultations. GP OOH consultation data are analysed on a daily basis to identify national and regional trends. A statistical algorithm underpins each system, routinely identifying activity that has increased significantly or is statistically significantly high for the time of year. Results from these daily analyses are assessed by the ReSST, along with analysis by age group, and anything deemed of public health importance is alerted by the team. Baselines represent seasonally expected levels of activity and are constructed from historical data. Furthermore, they take into account any known substantial changes in data collection, population coverage or reporting practices. Baselines are refreshed using the latest data on a regular basis. 		
Further information:	The GP Out-of-Hours Surveillance System Bulletin can also be downloaded from the PHE Real-time Syndromic Surveillance website which also contains more information about syndromic surveillance: https://www.gov.uk/government/collections/syndromic-surveillance-systems-and-analyses		
Acknowledgements:	We are grateful to Advanced Health and Care and the GP out-of-hours and unscheduled care service providers who have kindly agreed to participate in this system.		
	PHE Out-of-Hours/Unscheduled Care Surveillance		
Contact ReSST: syndromic.surveillance @phe.gov.uk	Produced by: PHE Real-time Syndromic Surveillance Team 6 th Floor, 5 St Philip's Place, Birmingham, B3 2PW Tel: 0344 225 3560 > Option 4 > Option 2 Fax: 0121 236 2215 Web: <u>https://www.gov.uk/government/collections/syndromic-surveillance-systems-and</u> <u>-analyses</u> 7		

-analyses