

Road Traffic Estimates: Great Britain 2014 Summary



In 2014 All Motor Vehicle traffic in **Great Britain was**

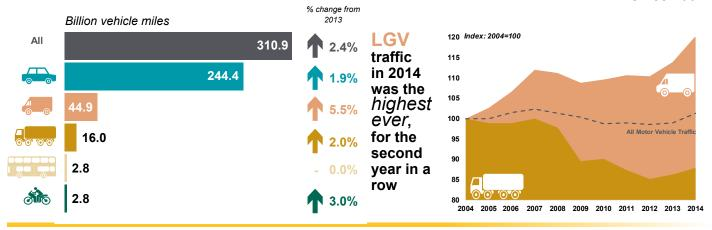
billion vehicle miles

2.4% increase from 2013

1.0% below the 2007 peak

Vehicles: 244.4 billion vehicle miles travelled by car (78.6% of traffic)

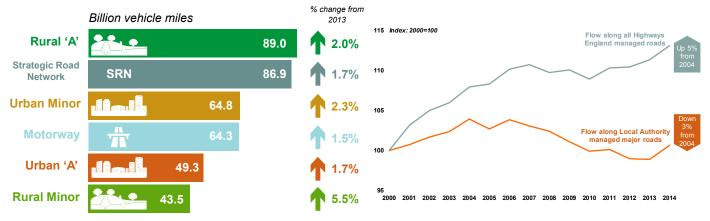
Light Goods Vehicle (LGV) traffic has grown, Heavy Goods Vehicle (HGV) traffic has fallen since 2004



Traffic on motorways in 2014 Roads: reached an all time high of 64.3

billion vehicle miles

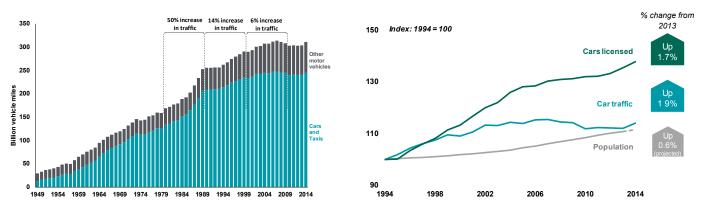
Since 2004, traffic flows along roads managed by Highways England have increased by 5%



Context:

Over the last 20 years there has been a decline in the rate of traffic growth

Car traffic per head was at its highest in 2002, and has increased in 2014 compared to 2013



Further information: www.gov.uk/government/collections/road-traffic-statistics