The Defence Logistics Support Chain Manual, has been archived.

For Logistics policy, please refer to the Defence Logistics Framework (DLF)

via www.defencegateway.mod.uk/



JSP 886 DEFENCE LOGISTICS SUPPORT CHAIN MANUAL

VOLUME 7 SUPPORTABILITY ENGINEERING

PART 8.10 SUPPLY SUPPORT

VERSION RECORD		
Version Number	Version Date	Version Description
1.0	12 Aug 08	Initial version
1.1	01 Feb 10	Renamed from Volume 7 Part 5 to Volume 7 Part 8.10
1.2	27 April 10	Updated to incorporate current policy
1.3	20 Jun 11	Updated to include policy updates and add Chapter 2
1.4	10 Aug 11	Updated to include ILS policy updates
1.5	02 Dec 11	Change to JSP Title.
1.6	15 Mar 12	Minor policy updates Chapter 1 paragraph 3 and 4
1.7	13 Feb 13	Minor Changes to Format and POC.
1.8	18 Dec 13	Changes to Chapter 2, Section 2. Deletion of Section 3 (Contracting for SupplySupport)
1.9	07 Jul 14	New Chapter 2 Section VII Annex C – Supply Support Plan Guidance.

The Defence Logistics Support Chain Manual, has been archived. For Logistics policy, please refer to the Defence Logistics Framework (DLF) via www.defencegateway.mod.uk/

Contents

Contents	
Figures	3
CHAPTER 1: SUPPLY SUPPORT POLICY	
CONTEXT	
POLICY	
MANDATED REQUIREMENTS	∠
Precedence and Authority	
KEY PRINCIPLES	
Initial Provisioning	
Codification	
Re-provisioning	
Repair and Overhaul	
ASSOCIATED STANDARDS AND GUIDANCE	
APPLICABILITY OWNERSHIP and points of contact	
·	
CHAPTER 2: SUPPLY SUPPORT ADVICE AND GUIDANCE	
SECTION I: INTRODUCTION	10
AIM	
SCOPE	
Background	
Supportability Analysis (SA)	
Supply Support Implementation	
LOGISTIC SUPPORT COMMITTEE (LSC)	
Configuration Change Management Committee (CCMC)	
SECTION II: SUPPORT SOLUTION DEVELOPMENT	
SS Requirements	
Assurance	
Maturity	
SECTION III: CONTRACTING FOR SUPPLY SUPPORT	
Defence Standard 00-600	
SS Contractual Documentation	
Materiel Management Standards	
Projects Using S2000M	
Re-provisioning (RP) (In-service phase)	2/
Purchase to payment (P2P)	
Electronic Business Capability (EBC)	
Single Item Ownership	
Agreeing the Price	
Dues In	26
Delivery	
Engineering Managed Items (EMI)	26
SECTION IV: PROCUREMENT OF THE SUPPORT PACKAGE	27
Initial Provisioning	27
Initial Support Package	
Early Optimisation	
Procurement Tailoring	
Repairables	
Affordability	
Final Spares List	
Inventory PlanningSupport Solutions Improvement Team (SSIT)	
Analysis and Modelling	
OPERATIONAL SUPPORT	
SECTION V: CODIFICATION	
Codification Guidelines	
Codification Options	

The Defence Logistics Support Chain Manual, has been archived.

For Logistics policy, please refer to the Defence Logistics Framework (DLF)

via www.defencegateway.mod.uk/

Codification Contract Conditions	
Dissemination of Codification Data	
Supply Management Data	35
SECTION VI: TECHNICAL DOCUMENTATION	35
General	
Policy Advice and Guidance	
Content	
SECTION VII: DATA MANAGEMENT	
General	
Policy	31
MANAGEMENT OF LOGISTICS INFORMATION	
Assumptions	
Electronic Data Interchange (EDI)	
Configuration Management	
Logistic Information Repository (LIR)	40
ANNEX A: SUPPLY SUPPORT - QUICK REFERENCE GUIDE	41
ANNEX B: GENERAL REQUIREMENTS FOR GUIDANCE CONFERENCES	
Initial Provisioning Guidance Conference Requirements	43
ANNEX C: SUPPLY SUPPORT PLAN GUIDANCE TEMPLATE (INCLUDING SUPPL	Y SUPPORT
INSTRUCTION)	
Introduction	
Supply Support Strategy	
Scope	
Related Documents	
Reference Documents	
Programme Management	
Programme Requirements	
Key Personnel	
Planning	
Meetings and Reviews	
Risks and Assumptions	
Item Maintenance	
Maintenance Policy	
Technical Documentation	
Configuration Management	
Complete Equipment Schedule	
Special Tools and Test Equipment (STTE)	
Equipment Failure Reporting	
Provision and Stockholdings	
Initial Provisioning	
NATO Codification	
Range and Scale	
Re-Provisioning	
Order Administration	
Invoicing	
Demand Processes	
Demands	
Issues	
Distribution and Consignment Tracking	
Reverse Supply Chain	
Data Management	55
gures	_
ure 1: Scope of Supply Support Procedures	
ure 2: Scope of SSPs within the Acquisition Cycle	
ure 3: Relationship of Supply Support Procedures to Supportability Analysis	
ure 4: Supply Support Maturity Levelsure 5 – Demand Process using a CLS Model	19 51

The Defence Logistics Support Chain Manual, has been archived.

For Logistics policy, please refer to the Defence Logistics Framework (DLF)

via www.defencegateway.mod.uk/

CHAPTER 1: SUPPLY SUPPORT POLICY

CONTEXT

- 1. This chapter provides key points of policy to enable the selection of the appropriate type and level of Supply Support (SS) required for the effective Through Life Support (TLS) of equipment in accordance with MOD Integrated Logistic Support (ILS) policy.
- 2. SS is the function within ILS which links a discrete set of technical and supply aspects of support, using engineering data¹ to enable spares procurement, NATO codification and the creation of the Technical Documentation (TD). Although the emphasis of SS is primarily on the introduction to service of equipment it is also routinely applied during the In-Service phase to maintain the configuration management between the equipment and its spares, tools & test equipment and TD.
- 3. The practical application of SS on acquisition projects is enabled through the provision of Supply Support Procedures (SSP). The aim of SSP is to provide MOD Programme Boards, DE&S Project Teams and Industry with a practical guide to the planning and implementation of SS as part of the project's ILS plan, irrespective of its procurement strategy.

POLICY

4. It is MOD Policy that Integrated Logistic Support (ILS) will be applied to all equipment² acquisition including technology demonstrator programmes, major upgrades, software projects, collaborative projects, non-development and off-the-shelf procurement. SS is an integral part of ILS and this document provides the policy for all equipment acquisition projects to produce SSP.

MANDATED REQUIREMENTS

5. It is mandated that all MOD equipment acquisition projects comply with relevant legislation and safety requirements. SSP are not required to comply with specific safety or legislative requirements, however the output of SS processes is crucial to the activities required to maintain a safe working environment for the equipment user and maintainer.

PRECEDENCE AND AUTHORITY

- 6. Ownership of Logistics policy in support of the Logistics Process falls to the Assistant Chief of Defence Staff Logistics Operations (ACDS Log Ops) as CDM's Process Architect. This role is exercised through the Defence Logistics Policy Working Group (DLPWG) and the Defence Logistics Steering Group (DLSG) reporting up to the Defence Logistics Board (DLB). It is against this governance framework that sponsorship³ for ILS policy is delegated to Hd JSC SCM.
- 7. <u>JSP 899: Logistics Process Roles and Responsibilities</u>, requires that support solutions must comply with the Support Solutions Envelope (SSE). D JSC is the single

¹ Engineering data derived from the ILS process of Supportability Analysis (formerly known as Logistics Support Analysis).

² 'Equipment acquisition' includes equipment, Information, software, services, service systems and system of systems

³ Sponsor - The person responsible for the content, currency and publication of a JSP (as per letter of delegation). Responsibility established through Letters of Delegation (LoD), issued through the DLPWG chair and exercised through Terms of Reference.

The Defence Logistics Support Chain Manual, has been archived. For Logistics policy, please refer to the Defence Logistics Framework (DLF) via www.defencegateway.mod.uk/

point of authority for support solution development and has sponsorship of the SSE. Project Teams (PTs) are responsible for their own internal support solution assurance and are required to demonstrate compliance with key policies and governance as signposted by the SSE.

8. All equipment acquisition projects must produce SSPs in the Assessment phase of the CADMID cycle as part of their ILS plan; however their scope must be 'through life' and detail the activities designed to deliver the outputs in Figure 1 below:

Figure 1: Scope of	Supply Support	Procedures
--------------------	----------------	------------

Activity	Output	Timescale
Scope Requirement	SS Element Plan	By Main Gate (MG)
Design for SS	Data for codification. Procurement recommendations. Initial Provision List (IPL). Re-provision requirements.	Sufficient time to meet spares procurement, TD requirements and component identification timescale
Deliver SS	Populate Logistic information systems. Deliver spares.	By Logistic Support Date (LSD)
In-Service Review	Updated spares holding	Configuration Change Management Committees in accordance with the project schedule

KEY PRINCIPLES

9. Cost-effective materiel management is achieved by the provision of structured SS information flows enabled by exchange of consistent and unambiguous data between the contracting parties. The key principles of the SSPs are:

Initial Provisioning

10. Initial Provisioning (IP) is the process of identifying, listing and presenting the support items and spares⁴ necessary to provide adequate spares support for an initial in-service period, usually 2 years. The main output of IP is that procedures and processes for the purchase and delivery of the initial spares, as agreed on the Master Initial Provisioning list during the manufacture phase of the CADMID cycle, will be in place to meet the project Logistic Support Date (LSD). The Project Team (PT) will need to have procedures in place to ensure a supply of spare parts before, or at least as soon as the equipment or platform is bought into use; DEFCON 82 is used to cover this requirement in a contract with industry.

Codification

- 11. It is MOD policy that all items held within the Defence Inventory are to be codified, by the allocation of a unique NATO Stock Number (NSN) in accordance with NATO and UK National Codification Bureau (UK NCB) procedures. The requirement to codify applies equally to items procured under Urgent Operational Requirement (UOR) arrangements. The selection of items requiring NATO codification is generally based on the Illustrated Parts List. To do this the PT will need:
 - a. To ensure that procedures are in place to obtain all relevant source data; DEFCON 117 is used to cover this requirement in a contract with industry.

⁴ Spares includes repairable and consumable items.

The Defence Logistics Support Chain Manual, has been archived. For Logistics policy, please refer to the Defence Logistics Framework (DLF) via www.defencegateway.mod.uk/

- b. To ensure that the contractor has procedures in place to supply UK NCB with the source data.
- c. To ensure that the contractor meets the UK NCB's requirements to communicate any codification relevant messages and exchange data.
- d. All items of supply, procured using public funding by DE&S PTs or by Industrial partners under Contractor Logistic Support (CLS) arrangements, which enter or are likely to enter the Joint Support Chain (JSC), must be codified with a NSN.
- e. All items to be procured as spares and NATO codified must be introduced to the relevant Base Inventory System (BIS) (e.g. CRISP, SCCS, SS3). Normally this is done automatically via the Electronic Supply Management Data (ESMD) link with ISIS. Once the Item Data Record is established it should be regularly reviewed to ensure it is up to date.

Re-provisioning

- 12. Re-Provisioning is the routine process of re-stocking items that have been consumed. Spares replenishment will be required to maintain the availability of the equipment through life and orders need to be placed taking into account the procurement lead time of the items concerned; different categories of spares will be managed in different ways, for example, items classified as 'mission essential', repairables or Capital spares will require proactive management, whereas consumable items will require routine re-provisioning which is normally undertaken automatically by the relevant BIS. When setting up a support solution it is necessary to determine the responsibility for re-provisioning and repair (contractors, MOD or other organisations) and ensure there is an efficient process by which they are managed.
- 13. When the equipment's in-service use has matured and sufficient spares consumption data has built up spares holdings can be optimised further. Optimisation can be enabled by the BIS, using defined algorithms, and modelling tools. In addition, a greater understanding of inventory behaviour can be gained through the application of analytical techniques. Optimised Support Planning (OSP) is a planning process that provides DE&S PTs with the ability to make best use of their resources by providing the appropriate level of equipment support.
- 14. Continuous monitoring of 'In Service' spares usage will be required to allow timely replenishment and also to inform future spares procurement decisions. Consumption of spares used in repairs should also be monitored to ensure an efficient repair loop. Efficient business optimisation procedures should include a regular 'In Service' stockholding reviews.
- 15. As the defence equipment nears the end of its service life then consideration must be given to the disposal of the spares inventory and associated support equipment. Spares replenishment should reduce with the reduction in numbers of the end item. All options for final disposal should be considered such as sale, scrap etc.
- 16. Initial and Re-provisioning is enabled by the following SS procurement processes:
 - a. **Procurement Planning.** This process establishes a method of requesting quotations, issuing formal quotations and Customer Price Lists. This activity is usually undertaken by using the Purchase to Payment (P2P) system. The output of Procurement Planning is requests for quotation by the PT, issuing of formal

The Defence Logistics Support Chain Manual, has been archived. For Logistics policy, please refer to the Defence Logistics Framework (DLF) via www.defencegateway.mod.uk/

quotations and Customer Price Lists by the Contractor, and the subsequent decision by the PT.

- b. **Order Administration.** This embraces all the activities undertaken in connection with processing an order, from the time it is placed by the customer with a supplier, through all associated amendment, diversion, inquiry, progression and advice stages, to confirmation of delivery of the ordered articles. This activity will be undertaken electronically using P2P processes. The output from this process is a pre-negotiated contractual framework by which the Customer may place and progress orders with the Contractor. The contractual framework provides the ability to use standardized messages, known as transactions, for the exchange of data between computer systems. P2P uses standard messages, for placement of the order and confirmation of receipt, enabling automatic exchange of data between computer systems.
- c. **Invoicing.** When an order is delivered an invoice will be generated by the contractor for payment. An invoice is normally an individual request for payment on a single or multiple order delivery. This activity is normally carried out using the P2P system.
- 17. As the MOD moves to Contractor Logistics Support (CLS) and Contracting for Availability (CFA) and Contracting for Capability (CFC) type arrangements and the contractor takes over responsibility for spares provisioning these processes will be suitably modified. However, the Department cannot afford to be unsighted on issues further down the Supply Chain as ultimately the risk of insufficient serviceable platforms or equipments remains with the MOD. The PT must therefore be confident that the package offered is optimised to ensure operational availability and satisfy the data and information exchange requirements of MOD procurement, inventory management, asset management and accounting systems.
- 18. The introduction of single item ownership and the 'gatekeeper' role across DE&S will result in common items used across multiple equipments and platforms being supplied from one authorised DE&S source of procurement. This will mean that some spares are provided from outside the equipment project team under an Internal Business Agreement.

Repair and Overhaul

19. Repair & Overhaul procedures cover the management of the repair of items, to reestablish them as serviceable spares. It includes all the activities from the time the repair order is placed by the customer with a supplier, through all associated amendment, diversion, inquiry, progression and advice stages, to confirmation of delivery of the repaired articles. For simple items this activity will normally be the same as for spares provisioning but more complex Engineering Managed Items will merit more proactive management through the employment of an asset management system.

ASSOCIATED STANDARDS AND GUIDANCE

- 20. General SS advice and guidance can be found in this document. There are several references that can be used in conjunction with this guide:
 - a. JSP 886: Defence Logistic Support Chain Manual:
 - (1) Volume 1 Part 4: Support Solution Matrix.

The Defence Logistics Support Chain Manual, has been archived. For Logistics policy, please refer to the Defence Logistics Framework (DLF) via www.defencegateway.mod.uk/

- (2) Volume 2 Part 1: Policy & Process for Inventory Management.
- (3) Volume 2 Part 2: Project Team Inventory Planning.
- (4) Volume 2 Part 3: Single Ownership of Items of Supply in the Defence Inventory
- (5) Volume 2 Part 4: NATO Codification in the United Kingdom.
- (6) Volume 2 Part 5: Purchasing Inventory using P2P.
- (7) Volume 3 Part 2: Contractor Logistic Support.
- (8) Volume 3 Part 3: Purple Gate.
- (9) Volume 3 Part 5: Packaging for the Handling, Storage and Transportation of Materiel.
- (10) Volume 3 Part 7: Consignment Tracking.
- (11) Volume 3 Part 8: Reverse Supply Chain.
- (12) Volume 3 Part 12: Deployable Stocks.
- (13) Volume 7 Part 1: ILS Policy.
- (14) Volume 7 Part 2: ILS Management.
- (15) Volume 7 Part 3: Support Analysis (SA) Guide.
- (16) Volume 7 Part 5: Management of Support Information.
- (17) Volume 7 Part 6: ILS Tailoring.
- (18) Volume 7 Part 8.05: Technical Documentation.
- (19) 7 Part 8.14: Management of Items Requiring Special Identification.
- b. <u>Support Solutions Envelope (SSE)</u>.
- c. <u>Electronic Business Capability Website</u>.
- d. Acquisition Operation Framework (AOF).
- e. <u>DEFSTAN 00-600: Integrated Logistic Support. Requirements for MOD Projects.</u>

APPLICABILITY

21. This policy is to be applied to all equipment acquisition projects including those using CLS, CfA and CfC arrangements.

The Defence Logistics Support Chain Manual, has been archived.

For Logistics policy, please refer to the Defence Logistics Framework (DLF)

via www.defencegateway.mod.uk/

OWNERSHIP AND POINTS OF CONTACT

- 22. The sponsor for Supply Support policy is DES JSC SCM-TLS-ILS. DES JSC SCM-TLS-SupSpt is responsible for formulating SS policy, which is subject to ratification by the DLPWG. Assistance is available as follows:
 - a. Policy Sponsor for technical matters:

DES IMOC JSC SCM-TLS-Supply Support.
Tel: Mil: 9679 Ext 80398. Civ: 030679 80398.

b. Document Editor for editorial matters:

ACDS LOGOPS-Def Log Pol-JSP886.

Tel: Mil: 9679 Ext 80953. Civ: 030679 80953.

The Defence Logistics Support Chain Manual, has been archived.

For Logistics policy, please refer to the Defence Logistics Framework (DLF)

via www.defencegateway.mod.uk/

CHAPTER 2: SUPPLY SUPPORT ADVICE AND GUIDANCE

SECTION I: INTRODUCTION

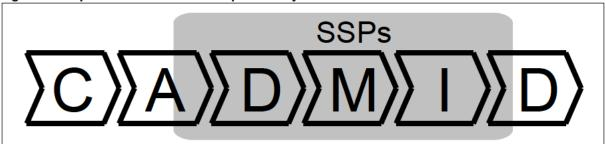
AIM

23. The aim of this advice and guidance document is to provide the acquisition community⁵, particularly Integrated Logistic Support Managers (ILSMs) within Defence Equipment & Support (DE&S) Project Teams (PTs) with a practical guide to planning and implementing through-life supply support (SS) procedures within an ILS programme. It is the responsibility of the ILSM to ensure that SS Procedures (SSPs) are comprehensively planned and implemented to ensure the new equipment is supportable and supported when it is handed over to the user.

SCOPE

24. SS is the function that enables the identification of spares, tools and test equipment needed to support equipment through-life, across the CADMID⁶ acquisition cycle. SS is a shared space where supportability engineering and supply chain experts come together to ensure that supportability engineering data collected during the assessment and demonstration phases is fully utilised to provide the necessary management information throughout the in-service phase to enable a fully optimised joint support chain⁷. This document has been prepared to reflect both the 'through-life' and 'shared space' aspects for the benefit of the equipment acquisition⁸ community. The category and scale of the project, the proposed use of the equipment and the selected support solution(s) will significantly influence the SS requirements. The scope of SSPs in relation to the acquisition cycle can be seen at Figure 2.





BACKGROUND

25. SSPs manage the procurement of the initial spares pack (ISP) during introduction to service in the Assessment, Demonstration & Manufacture phases of the CADMID cycle

⁵ The acquisition community refers to the MOD unified customer and includes DE&S Project Teams, Programme Support Functions and Operating Centres; Heads of Capability and Programme Boards; Front Line Commands and other customers.

⁶ CADMID - Concept, Assessment, Demonstration, Manufacture, In-Service, Disposal. For service provision Disposal is replaced by Termination so CADMIT.

⁷ Joint Support Chain is the in-service operation of Support Solutions, including the physical flow of materiel, people, services and information. The Joint Supply Chain (JSC) is that element of the Support Chain that covers the policies, end-to-end processes and activities associated with receipt of stocks from trade to their delivery to the demanding unit and the return loop for all 3 Services. DE&S Corporate Governance Portal provides full details of the Joint Support Chain

⁸ Throughout this document 'Equipment acquisition' includes equipment, Information, software, services, service systems and system of systems procured in support of Defence capability.

The Defence Logistics Support Chain Manual, has been archived. For Logistics policy, please refer to the Defence Logistics Framework (DLF) via www.defencegateway.mod.uk/

and allow for re-provisioning during the in-service phase. SSPs also enable delivery of vital information required for the technical documentation (TD). SS uses the output from the <u>Supportability Analysis (SA)</u> to develop the following project outcomes:

- a. **Initial Provisioning (IP).** Identifying, cataloguing and procuring the spares and support items necessary to support the through-life operation of the equipment. IP produces the Initial Spares pack (ISP) which will provide spares support for an initial in-service period, usually 2 years. The final ISP will normally be a trade off between the range and scale of spares identified by the SA data, enhancements proposed through the application of spares modelling techniques and the available funding. It is important to notify the contract dues-in data for these items to the relevant PT who can update the Base Inventory System (BIS) ⁹ and monitor the delivery of the ISP to enable a credible assessment of logistic readiness against agreed project milestones, such as the Logistic Support Date (LSD). It is also important to provide Joint Support Chain Services (JSCS) with delivery and consignment details, particularly volumetric data and storage requirements. After the initial in-service period re-provisioning is to be carried out in accordance with the mandated project inventory plan¹⁰.
- b. IP includes screening, to identify items already in the Defence inventory, and negotiating agreements for their provision with the DE&S PTs, managing these items¹¹. It is essential that the PT identifies and contracts for the delivery of all the supply management data (SMD) required for the support of the equipment throughlife. IP attempts to answer the questions "which spares do you require?" and "how many of each?" for this initial period in service. Once the range of spares is known then work can be undertaken to establish the scale, or how many, are required for a specific application within the project. For example, scales of spares will need to be provided for operational support, depot support, installation, trials and setting to work and support and test equipment. The scales will establish requirements for spares holding and will form the basis of re-provisioning activity throughout the equipment life. It is essential that the initial spares requirement is optimised at platform level rather than for individual system / equipment requirements and as such procurement of the Initial spares package (ISP) will normally wait until ranging and scaling has been carried out for the whole platform.
- c. Predictions made during the demonstration phase are replaced with actual inservice data, enabling more refined arrangements to be implemented for the longer

Comprehensive RNSTS Inventory System Project (CRISP) used predominantly for the management of items to support the maritime environment. Stores System 3 (SS3) used predominantly for the management of items to support the Land environment and for general stores ranges. Supply Central Computer System (SCCS) used predominantly for the management of items to support the Air environment. Management of Equipment Resources, Liabilities and Information Networks (MERLIN) is used predominantly for the management of registered number equipments that require asset management to comply with the Road Traffic Act.

D JSC policy is progressive convergence towards a single defence inventory, where each item must have a unique NSN, a single owner and be hosted on one BIS. In November 2007 SS3 was nominated as the target base inventory system (TBIS) and it is expected that, in future, it will be the default system to which all items will be loaded. Projects are to seek guidance from DES JSC SCM-SSIT about the BISs and associated Domestic Management Codes (DMCs) that their project should use.

⁹ The MOD has a number of BIS to provide approved stock accounting systems. These systems are feeders to the MOD Fixed Assets Register (FAR) and as such are Resource Accounting and Budgeting (RAB) compliant. The majority of items, including minor equipments are hosted on:

¹⁰Advice and guidance on inventory planning and management can be found in JSP 886, Volume 2, Part 2.

Management of the Defence Inventory is based on the principle of Single Item Ownership of all Items of Supply including the hosting of items on a single Base Inventory System (BIS). Details can be found in JSP 886, Volume 2, Part

The Defence Logistics Support Chain Manual, has been archived. For Logistics policy, please refer to the Defence Logistics Framework (DLF) via www.defencegateway.mod.uk/

term support of the equipment. Despite thorough analysis and demonstration, complex platforms and their associated support will need to be refined through modification during the initial period in service. Modification may affect the support requirements and so any long-term support arrangements need to cater for these potential changes.

- d. **NATO Codification.** Identification of items likely to enter the Joint Supply Chain (JSC)¹²; codify those items which are not codified, and add UK interest to foreign items not on ISIS¹³. This allows the JSC Logistics Information Systems (LogIS) to use commonly constructed special identifiers. It is Defence policy that all items of supply that enter the Joint Supply Chain (JSC) and are managed, demanded or tracked on JSC LogIS are to be NATO codified. PTs are to mandate the supply, from design authorities and manufacturers, the essential SMD required for the identification and codification of items of supply in accordance with the minimum data requirement set as specified in JSP 886 Volume 2 Part 4: NATO Codification.
- e. **Illustrated Parts Catalogue.** Identification of the items to appear in catalogue elements of the TD, principally in the Illustrated Parts Catalogue (IPC), and their inclusion in the TD schedule. This is determined from the list of probable and selected possible in-service activities determined by the supportability analysis (SA)¹⁴.

SUPPORTABILITY ANALYSIS (SA)

- 26. SA consists of a series of investigations designed to identify and assist in the selection of the maintenance plan, which combined with the other elements, provides the optimum support solution for the system. An early task is to develop the support strategy with its associated maintenance strategy. A key SA task is to develop the maintenance plan; this in turn identifies the maintenance tasks. Task analysis then identifies the tools, inspection equipment, spares and TD¹⁵ required to carry out each maintenance task within the following categories:
 - a. **Preventative Maintenance.** This comprises items that are replaced, regardless of condition, after a stated period of use. This may be measured in calendar time, elapsed running time or other usage criteria such as distance, landings, firings, dives, etc. These items will be codified and included in the ISP. The spares required to support this type of maintenance are considered easy to predict in range and scale.

¹² Entering the JSC includes but is not limited to the physical movement of the item through the JSC. It also incorporates any of the following functions: demanding and receipting of materiel and the subsequent through life management and accounting of materiel including its subsequent disposal. These functions will take place using either base or deployed in-service MOD Logistic Information systems. Where a CLS contract is in place with a bespoke CLS system, items must still be codified in order to enable a seamless interface with MOD Log IS.

¹³ Item of Supply Information System (ISIS); is the UK National Codification Bureau's database which contains over 5½ million items of supply, 11 million manufacturer's part numbers, 30 million item characteristics and 8 million Supply Management Data records.

¹⁴ SA is a structured method of analysing the support implications of items of a product as they are being developed, with the aim of identifying features of the design that could result in excessive expense In-Service. Once identified, these areas can be the subject of trade-offs to revise the design in order to reduce later costs. SA helps identify the optimum support system resource requirements for the whole life of that system. During the design stage of a project the SA process assists the design engineer to incorporate supportability requirements into equipment design. As the design becomes fixed, the SA process generates data which defines the specific resources required to support equipment throughout the in-service phase. This data is used by the SS function to plan, procure, deliver and manage support resources to ensure deployed systems meet the readiness and supportability objectives at optimum Whole Life Cost (WLC). Advice and guidance on SA can be found in JSP 886 Volume 7 Part 3.

¹⁵ Trade skills (considered under Human Factors Integration) and facilities considered separately.

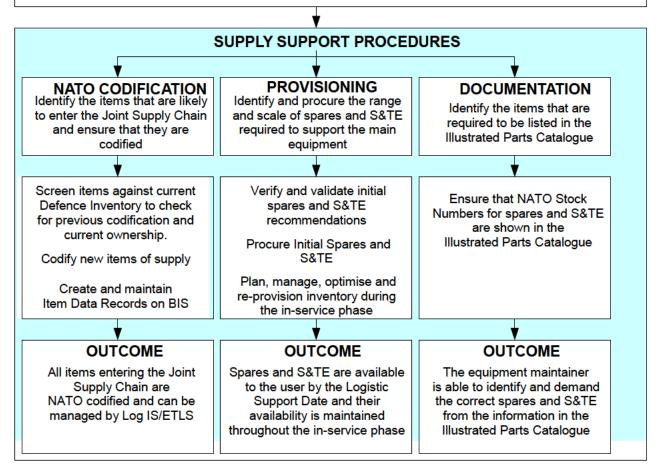
The Defence Logistics Support Chain Manual, has been archived. For Logistics policy, please refer to the Defence Logistics Framework (DLF) via www.defencegateway.mod.uk/

- b. Reliability Centred Maintenance (RCM). This comprises of items that are replaced based on their condition. The condition can be determined by visual inspection and or non destructive measuring techniques. Typical items are tyres, brake components, track, condition monitored assemblies, and safety critical items. These items will probably be codified and in the ISP. The spares required to support this type of maintenance are relatively easy to predict in range but the scale can be more difficult to determine.
- c. **Corrective Maintenance.** This comprises items that are replaced when they fail. Some of these items will be NATO codified and in the ISP, but probably not to the correct scale. The spares required for this type of maintenance are difficult to predict in both range and scale.
- 27. Figure 3 below, illustrates the relationship of SS to SA. The three outcomes are interrelated and the configuration management of the data used to determine each is essential.

Figure 3: Relationship of Supply Support Procedures to Supportability Analysis

SUPPORTABILITY ANALYSIS

Develops the Maintenance Plan required to support the equipment through-life Identifies the Maintenance actions and servicing and repair activities based on the Maintenance Plan Identifies the spares, S&TE, facilities and documentation required to complete the maintenance actions. Predicts the probability of the maintenance actions occurring and sets the repair level



28. SA, IP and TD data is collected and stored as part of a shared data set (and associated systems) known as the Logistics Information Repository (LIR). The LIR can be used to generate reports detailing resource requirements for each line and level of maintenance based on the selected repair policy. There is no set format or template for a

The Defence Logistics Support Chain Manual, has been archived. For Logistics policy, please refer to the Defence Logistics Framework (DLF) via www.defencegateway.mod.uk/

LIR, it must be tailored to the individual requirements of the project; for small projects a LIR may be as simple as a spreadsheet or stand alone database, whereas larger, complex projects will need a fully integrated toolset capable of meeting standardised SA, IP and TD¹⁶ requirements. Data and information created during the SA tasks is used many times throughout the life of the equipment, thus the updating and configuration management of the LIR is essential to ensure the continued availability, reliability and maintainability (ARM) of the equipment / platform.

SUPPLY SUPPORT IMPLEMENTATION

- 29. **Introduction to Service (CADM) phases.** This involves the following business processes:
 - a. Identification of Items for NATO Codification.
 - b. Codification and transfer of Item data to BIS via Electronic Supply Management Data (ESMD) interface.
 - c. Identification of Items for inclusion in TD.
 - d. Cooperate with TD to ensure appropriate standards are met.
 - e. Identification of Items for IP.
 - f. Inventory optimisation through modelling, ranging and scaling 17.
 - g. Screening against existing Defence inventory to prevent duplication of supply.
 - h. Procurement of IP and transfer of contract data to BIS.

LOGISTIC SUPPORT COMMITTEE (LSC)

- 8. The Logistic Support Committee (LSC) is the SS management control mechanism applied during the introduction to service of new equipment and is a formal gathering which is held to discuss support and in-service matters. It takes forward ILS elemental plans and although it is a committee the driver is the MOD ILS Manager (MILSM). The LSC forms the heart of the ILS management process through the life of the project. The MILSM should identify a functional specialist to cover SS on a project by project basis, depending on the acquisition phase. The SS functional specialist may well be from an Agency or other organisation that require a Customer Supplier Agreement (CSA) or Service Level Agreement (SLA) before any work can be carried out on behalf of the project.
- 9. **In-Service Phase.** During the in-service phase SSPs facilitate the effective materiel management by the Log IS, particularly BIS and Engineering through-Life Support (ETLS) systems. <u>JSP 886 Volume 2, Part 1: Inventory Management</u>, describes the end to end Inventory Management (IM) procedures necessary for PTs to follow from IP to the inservice support and management of inventory, culminating in eventual disposal. <u>JSP 886 Volume 2, Part 2: Inventory Planning</u> describes the IM procedures for re-provisioning (RP), modification and inventory sustainability activities throughout the life of the equipment. It is essential that planning for the in-service phase takes into account the MOD policy for the

¹⁶ For example: ASD S3000L for SA, S2000M for IP and S1000D for TD.

¹⁷ Policy on logistic modelling is contained in JSP 886 Volume 2 Part 2: Project Team Inventory Planning. All of the models used are to be validated and verified; guidance is available from DES JSC SCM-SCO-Analysis.

The Defence Logistics Support Chain Manual, has been archived. For Logistics policy, please refer to the Defence Logistics Framework (DLF) via www.defencegateway.mod.uk/

effective operation of the 'Purple Gate', which is the process to ensure the regulation of materiel flow into the JSC for sustainment of deployed force elements and is contained in JSP 886 Volume 3, Part 3: Purple Gate. The maintenance of a seamless, single supply chain to a theatre of operations is an essential component of the JSC. When approved and employed, separate contractor supply chains are to seamlessly interface with the JSC. The Purple Gate policy controls the entry of materiel into the JSC at pre-designated nodes. This is the key enabler of seamless supply, which must be followed by all PTs and their contractors. PTs are to mandate that direct delivery of materiel and equipment from contractors for deployed units is to a nominated Purple Gate location. PTs and contractors are to comply with Purple Gate and consignment tracking policy contained within JSP 886 Volume 3 Part 7: Consignment Tracking for the movement of sustainment materiel and Urgent Operational Requirements (UORs) into and out of operational theatres. This includes the provision of data and information essential for consignment tracking.

CONFIGURATION CHANGE MANAGEMENT COMMITTEE (CCMC)

10. The Configuration Change Management Committee (CCMC) is the SS management control mechanism applied during the in-service phase and is a formal gathering which is held to discuss support matters post Logistic Support Date (LSD) and to authorise changes to the product, associated elements or the support. The CCMC forms the heart of the ILS management post LSD. The MILSM should identify a functional specialist to cover SS on a project by project basis. The SS functional specialists may well be from an Agency or other organisation that require a Customer Supplier Agreement (CSA) or Service Level Agreement (SLA) before any work can be carried out on behalf of the project.

SECTION II: SUPPORT SOLUTION DEVELOPMENT

SS REQUIREMENTS

- 11. SS requirements and procedures will depend on the type of support solution selected by the PT. The following support solution options are not definitive but are intended to illustrate how the SS aspects are influenced by the support solution type.
 - a. **MOD Managed Support.** Traditionally the MOD has used various options of MOD managed support, ranging from total MOD control, including in-house spares manufacture and repair, to the more prevalent MOD control of the decision process for spares procurement and repair contracting. MOD Managed Support is typified by MOD staff using bespoke Log IS and modelling techniques to forecast spares and repair requirements which are met from Industry. The PT is fully responsible for defining the SS requirements and ensuring their delivery:
 - b. **CLS**. CLS is a range of support options that involves the transfer of responsibility for delivering an agreed level of equipment support, to a contractor. CLS does not reduce the need for ILS, but should reinforce its applicability, giving the contractor the incentive to undertake the SA and maintain the SS data to minimise their WLC. The DE&S PT is responsible for defining the SS requirements and ensuring that the contractor delivers the agreed SS data required to support and sustain the equipment through-life. The PT will be responsible for monitoring the performance of an in-service support CLS contract. Advice and guidance on CLS can be found in JSP 886 Volume 3 Part 2: Contractor Logistic Support.
 - c. **Availability Contracts.** Contracting for Availability (CfA) is a contracting strategy designed to support equipment at an agreed availability level over an agreed

The Defence Logistics Support Chain Manual, has been archived. For Logistics policy, please refer to the Defence Logistics Framework (DLF) via www.defencegateway.mod.uk/

period of time. Often better value for money can be achieved by letting the contract over longer periods. CfA agreements often use the MOD infrastructure; the JSC, TD and engineering reporting; as part of the support solution. Where the CfA support solution touches the MOD support chain it is to conform to the MOD policy and procedures, eg. the Purple Gate. It is the responsibility of the PT to set the SS requirement.

d. **Capability Contracts.** Contracting for Capability ¹⁸ (CfC) arrangements places the responsibility for delivery of the entire capability provision with a contractor. The contractor would be responsible for providing the 4 pillars of operational capability Manpower, Equipment, Training and Sustainability ¹⁹ (METS). The MOD retains control of particular Defence Lines of Development (DLODs) such as Doctrine and Concepts and still sets the requirement which may put constraints onto the contractor, eg. equipment must be optimised for strategic air transport. The PT will be responsible for setting requirements, such as the need to carry out ILS, however all of the SS data will remain with the contractor and the PT will only be responsible for monitoring availability.

ASSURANCE

- 12. All Defence equipment acquisition projects are required to develop assured support solutions, based on tailored, independent assessments of support risks to the project in terms of operational effectiveness and / or through- life cost. PT Leaders are required to ensure that support solutions are coherent and comply with MOD and DE&S policy as articulated within the Support Solutions Envelope (SSE) governing policies (GPs).
- 13. DE&S Corporate Governance Portal Index requires that PTs must assess compliance of developing support solutions through life, with key policies signposted by the SSE, underpinning the development of effective and coherent support solutions for all projects and Urgent Operational Requirements (UORs). Key project milestones and decision points must refer to SSE development as evidence that the project's support solution will meet user requirements, be coherent with other support solutions and address all DLODs. PTs should be able to demonstrate they have optimised their support solution, exploiting opportunities to achieve value for money and sharing best practice.
- 14. PTs must engage with the Support Solutions Improvement Team (DES JSC SCM-SSIT), whose role is to provide customers with an integrated service from the outset of a project, working in conjunction with SSE GP Sponsors and Subject Matter Experts (SME's), particularly where detailed technical knowledge, including possible exception to the rule, needs to be applied.
- 15. The SSE Development Matrix is the recommended method for recording the assessment of a support solution for compliance with policy and best practice. It is a traffic light reporting system that enables a PT, with advice and guidance from the DES JSC SCM-SSIT, to manage its activity. It does so by providing an information and evidence repository in which the PT is able to record decisions and activities against each GP. As a

¹⁸ We define capability as the integral sum of personnel, training, equipment, logistics, information, infrastructure, concepts and doctrine and organisation. The basic currency of Departmental planning is the 'force element at readiness' (FE@R), where readiness is the preparedness of individual force elements for tasking and is measured in terms of manpower, equipment, training and sustainability, and is graduated according to the timescale within which that force element may be required to deploy.

¹⁹ The ability of a force to maintain the necessary level of combat power for the duration required to achieve its objectives. (AAP-6)

The Defence Logistics Support Chain Manual, has been archived. For Logistics policy, please refer to the Defence Logistics Framework (DLF) via www.defencegateway.mod.uk/

project moves through the acquisition cycle, the evidence requirements it is required to demonstrate for each GP will change. There are therefore 4 versions of the Development Matrix - one for each of the major decision points:

- a. Initial Gate (IG).
- b. Main Gate (MG).
- c. Logistic Support Date (LSD) Review.
- d. In-Service Review (ISR).

In addition, there is a separate Development Matrix specifically designed for UORs. An evidence guide for SS requirements can be seen at Annex A.

MATURITY

- 16. The maturity of the product spares provisioning and management can be assessed during the life cycle of a project using the 9 Support Maturity Levels (SML) which are defined, along with suggested milestones, in Volume 7 Part 2 Chapter 2.
- 17. To enable the project to assess maturity against the success criteria, the measure of effectiveness for each SML detailed in Figure 4 is to be agreed with the Contractor and included in the development or support contract.

18. Ultimate Success Criteria.

- a. Spareable items have been categorised identifying Engineered Managed Items, Attractive items, Permanent, Limited or Consumables, (PLC), spares, Capital spares and those spares that need to be uniquely identified. A spare may be categorised in a number of these categories.
- b. Spares Availability meets customer and contract requirement.
- c. Supply Support solution provides VfM throughout the Support Maturity Levels.
- d. Optimum stock levels are maintained throughout the SMLs taking consideration of usage, lead times, repair Turn-Around-Times and storage costs. Modeling techniques should be employed where possible.
- e. Understanding of inventory segmentation and business cost drivers to allow for trend analysis.
- f. Mature and detailed Supply Support Plan to mitigate the risk of lack of continuity.
- g. Mature and detailed Disposal Plan to allow for accurate financial forecasting and inventory planning.

19. Spares Provisioning and Management.

a. The range of spares required to underpin the Maintenance Plan for all Maintained Items has been defined.

The Defence Logistics Support Chain Manual, has been archived. For Logistics policy, please refer to the Defence Logistics Framework (DLF) via www.defencegateway.mod.uk/

- b. A dataset for each spareable item has been defined in the right format in accordance with UKNCB guidance and the appropriate standard such as S2000M and agreed between contracting parties
- c. The initial scale of project related spares has been established
- d. Key Performance Indicators are defined
- e. The process for optimisation and inventory modelling has been put in place
- f. The process for ranging and scaling spares has been established
- g. The responsibility for initial spares procurement in accordance with single item ownership policy has been established
- h. Wider spares provisioning is coherent with single item ownership
- i. Responsibility for the procurement of spares replenishment has been established with single item ownership policy.
- j. Commercial responsibility for codification arrangements has been allocated.
- k. Spares provisioning is consistent with current supply chain procedures or as agreed including such things as purchase order acknowledgment, goods receipting and invoicing.
- I. Where assets require it, a mechanism exists for feedback reporting of failures and repairs compatible with current spares management systems including base inventory management systems and engineering and asset management systems.
- m. Ranging and scaling is reviewed regularly against performance Obsolescence Management plan targets that are maintained up to date through life.
- n. The assumptions used to meet the CONUSE and CONEMP or Use Study are explicitly stated
- o. The balance between demand and supply is dynamically managed through life.
- p. The resources required to deliver spares provisioning and management, (SP&M), have been mapped
- q. The contribution SP&M makes in the context of the overall capability is understood including the provisioning of SP&M data in the LogIP.
- r. The cost of providing SP&M is understood and actions have been taken to ensure Value for Money .
- s. The joint process for endorsing the SP&M has been agreed by all parties.

The Defence Logistics Support Chain Manual, has been archived. For Logistics policy, please refer to the Defence Logistics Framework (DLF) via www.defencegateway.mod.uk/

Figure 4: Supply Support Maturity Levels

	Figure 4: Supply Support Maturity Levels		
Support Maturity Level	Measure Of Effectiveness	Risk if not in place	
1	 CONUSE, CONOPS OR CONEMP developed to influence the URD and SRD for Supply Support requirements. 	 Baseline requirements not established to enable effective supply support modelling. This could lead to over/under stocking and inability to support equipment. 	
2	 ILS SOW developed for inclusion in ITT, specifically identifying Supply Support requirements. Contract Data Requirement (CDR) developed for inclusion in ITT, specifically identifying Supply Support deliverables, including DEFCON 82 and 117. The process for endorsing SP&M has been agreed by all parties. Identify Supply Support Key User Requirements for inclusion into SRD 	Supply support not considered as part of the support solution development leading to potential inability to support the equipment through-life.	
3	 Draft Supply Support Plan. Development of MDAL, in particular related to modelling parameters. Identification of modelling tool/s that will be used. Evidence of initial spares modelling conducted indicating draft range and scale. Initial long lead items identified where possible. Evidence to justify spare selection i.e. to support a maintenance task/s. Draft IPL, utilising information from DEFCON 82 data. Evidence of codification activities started. Evidence of LIR population. Evidence of obsolescence management influence. Draft of Disposal Plan. 	 Supply support not considered as part of the support solution and is likely to increase costs and impact on availability later in the product life. Supply support does not influence the product design development. This will impact on cost and ability to sustain equipment through-life. Inefficient management of inventory and assets would impact on availability and costs. 	

The Defence Logistics Support Chain Manual, has been archived.

For Logistics policy, please refer to the Defence Logistics Framework (DLF)

via www.defencegateway.mod.uk/

		gateway.mod.uk/
4	 Review and update as appropriate of Supply Support Plan. Spares modelling updated to indicate more comprehensive draft range and scale. Long lead items list updated where possible. Update to evidence to justify spare selection i.e. to support a maintenance task/s. Updated draft IPL. Further evidence of codification activities. Evidence of LIR population updates. Evidence of obsolescence management influence. 	 Supply support not considered as part of the support solution and is likely to increase costs and impact on availability later in the product life. Supply support does not influence the product design development. This will impact on cost and ability to sustain equipment through-life. Inefficient management of inventory and assets would impact on availability and costs.
5	 Supply Support Plan reviewed and amended as appropriate Reference to ITEAP as applicable. Long lead items confirmed. Final IPL translated into formal DEFCON 82. Confirm all items entering MOD supply chain are codified (DEFCON 117). Confirm that all required spares are contained in AESP/IETP. Report of deficiencies/issues to be resolved before declaration of LSD. Confirmation of supply chain responsibilities. Demonstration of physical spares on shelves relative to the support solution. Obsolescence Management Planning validated 	 Supply support not considered as part of the support solution and is likely to increase costs and impact on availability later in the product life. Supply support does not influence the product design development. This will impact on cost and ability to sustain equipment through-life.
6	 Any actions from the Log Demo have been completed to allow declaration of LSD. Agreed range and scale of correctly packaged spares to support initial deployed capabilities are on the shelf or available in line with support solution Confirm all items entering the MOD supply chain are created on store systems, utilising information from DEFCON 117, and dues in are managed. 	 Initial spares not sufficient to support initial delivery of capability Excessive initial spares pack leading to unnecessary purchase costs and storage costs. Inefficient management of inventory data would impact on asset visibility, availability and costs.

The Defence Logistics Support Chain Manual, has been archived.

For Logistics policy, please refer to the Defence Logistics Framework (DLF)

via www.defencegateway.mod.uk/

7	 Depending on the duration between LSD and ISD there may be feedback from in service use that could become issues to be resolved prior to declaration of ISD. Agreed range and scale of spares to support full operation of the support solution 	 Range and Scale of spares not sufficient to support capability Excessive spares holdings leading to unnecessary purchase costs and storage costs.
8	 Measurement and reporting against contracted KPI's. Evidence of obsolescence management. Review and update of Disposal Plan. Supply Support Plan reviewed and updated Supply Support reviews conducted to ensure best value from support solution. LogIS cleansed and updated throughout equipment life. 	 Contractor and system performance fails against KPIs and requirement, and will impact on ability to support equipment. Depreciation not considered and Net Book Value (NBV) higher than actual inventory worth. Supply Support solution does not adapt to information gathered through trend analysis. Supply Support solution is not recorded and risks lack of continuity. Inefficient management of inventory data would impact on asset visibility, availability and costs.
9	Activation of disposal plan.	 Unplanned write-offs from Statement of Financial Position (SoFP) and depreciation not considered. Incorrect disposal procedures not in line with policy or legal requirements.

SECTION III: CONTRACTING FOR SUPPLY SUPPORT

20. SS contracting arrangements differ across the CADMID cycle. Policy advice and guidance for PTs contracting for SS during the introduction to service (CADM phases) of new equipment is found within this document, however policy, advice and guidance for contracting for in-service SS is contained within JSP 886 Volume 3 Part 2: Contractor Logistic Support. The category²⁰ and scale²¹ of the project will influence the contracting method used for IP and NATO codification. Electronic Data Interchange (EDI) arrangements for NATO Codification are detailed in JSP 886, Volume 2 Part 4: NATO Codification.

DEFENCE STANDARD 00-600

21. The current policy for support solution development, promulgated via <u>DE&S</u> <u>Corporate Governance Portal Index</u>, mandates the use of the ILS methodology. The mandated standard for contracting for ILS is DEFSTAN 00-600 – 'Integrated Logistic Support Requirements for MOD Projects' which superseded DEFSTAN 00-60²².

²⁰ Defence equipment acquisition projects are categorised by the Investment Approvals Board (IAB) as follows: Cat A = above £400M, Cat B = £100M - £400M, Cat C = £20M - £100M, Cat D = < £20M.

²¹ A large scale complex equipment project such as a major warship would need to contract to a recognised material management standard such as ASD S2000M to effectively manage and integrate the massive amounts of SS data; smaller equipments such as a new combat helmet may not need this level of standardisation.

²² There are still projects contracted to DEFSTAN 00-60 and these will continue until contract termination.

The Defence Logistics Support Chain Manual, has been archived.

For Logistics policy, please refer to the Defence Logistics Framework (DLF)

via www.defencegateway.mod.uk/

SS CONTRACTUAL DOCUMENTATION

- 22. SS contract deliverables (tasks, outputs and timescales) are detailed in Clause 17.11 of DEFSTAN 00-600 and can also be found at paragraph 8 of chapter 1 of this publication. The following 3 contractual documents contain key SS planning information:
 - a. **Supply Support Plan.** The SS plan provides the SS elements of the ILS programme, described in clause 8.2 of DEFSTAN 00-600, and will be updated throughout the life of the equipment. An example outline of a SS plan, identifying typical areas that may be addressed, can be seen in JSP 886 Volume 7, Part 2, Annex K.
 - b. **Use Study.** The SA 'Use Study' task will provide the basic information that each tenderer will need in order to plan for ILS. Typical SS areas that may be addressed within the Use Study cab be seen in JSP 886, Volume 7, Part 2, Annex H.
 - c. **Statement of Work (SOW).** SS areas to be addressed in the SOW will depend upon the nature of the project. For guidance, aspects of SS that may be included are shown in JSP 886, Volume 7, Part 2, Annex C.

MATERIEL MANAGEMENT STANDARDS

- 23. Key to the provision of cost effective materiel management is the ability to regularly, rapidly and efficiently exchange data between the contracting parties throughout the acquisition and support processes. In today's highly technological market place, it is vital that computer applications utilise common standards so that vendor and client can exchange information rapidly and accurately at minimum cost; and that means with minimum human intervention. Policy advice and guidance on the management of support information can be found in <u>JSP 886</u>, <u>Volume 7</u>, <u>Part 5</u>. The need for and benefit which can be derived from contracting to a materiel management standard will depend on the following factors:
 - a. **Project Type**. (ie. platform / equipment; major / minor; complex / simple Project).
 - b. **Procurement Type**. (i.e. Developmental Item (DI), Non-Developmental Item (NDI), Commercial Off the Shelf (COTS), Government Furnished Equipment (GFE)).
 - c. **Procurement Phase**. (ie. Manufacture = IP; In-Service = RP).

ASD SPECIFICATION 2000M (S2000M)

- 24. S2000M is the MOD's preferred standard that specifies the information exchange requirements for most materiel management functions commonly performed in supporting international projects. S2000M is based on a business model agreed between military customers and industry suppliers. Using a common data set, S2000M defines business rules to be followed at various stages of the materiel management process, and provides various sets of standard messages that are to be used by business partners to exchange information in an unambiguous way. Specification S2000M is arranged in six chapters:
 - a. **Chapter 1**: Provisioning defining how the supplier should provide information to the customer about the selection of support items and spares.
 - b. **Chapter 2**: Procurement Planning defining how the supplier should provide information on parts offered for sale and how prices should be agreed.

The Defence Logistics Support Chain Manual, has been archived. For Logistics policy, please refer to the Defence Logistics Framework (DLF) via www.defencegateway.mod.uk/

- c. **Chapter 3**: Order Administration covering placement of orders, monitoring of order processing and delivery.
- d. **Chapter 4**: Invoicing defining how invoice data is to be transmitted to the customer.
- e. **Chapter 5**: Repair Administration covering management of repair orders, monitoring spares consumption and repair forecast planning.
- f. **Chapter 6**: S2000M Light providing guidance on how to operate "light" S2000M procedures covering the essential business processes, while still operating to the principles described in the "full" specification (chapters 1 to 5).
- 25. It is recommended that PTs, procuring large and complex platforms such as a major warship or aircraft, use S2000M Chapter 1²³; however this will require bespoke IS capable of integrating, managing and delivering SS, SA and TD data and information in accordance with the S2000M processes and messaging format. Smaller projects may benefit from using S2000M Chapter 6. S2000M enables users to exploit the maximum efficiencies offered by modern EDI techniques, using either the original S2000M protocol, or the UN/EDIFACT standard. S2000M uses the international EDI standard, EDIFACT. The EDIFACT standards are widely used around the world; they are supported on IT networks and Value Added Networks and a large number of subsets and software packages are readily available. S2000M is particularly powerful when used with ASD S1000D for TD and ASD S3000L for the SA/LIR.

PROJECTS USING S2000M

- 26. The contract shall specify the agreed S2000M issue, revision, and change pack. Only in exceptional circumstances should individual changes, from a change pack, be adopted in isolation. S2000M configuration control is detailed in Chapter 1 of S2000M.
- 27. S2000M includes reference to a Guidance Conference at which requirements relating to IP are agreed as a preliminary to commencement of activity. The requirement for holding IP Guidance Conferences is contained within JSP 886 Volume 7 Part 2 and the conditions, under which they are to be held, are defined in Annex B of this document.
- 28. S2000M contains a number of options that have to be tailored to fit a customer/contractor application; options may vary from the adoption of national-specific features, to the agreement of the 'conditionality' of a data element, and even to the adoption of selected data elements only. PT SSPs should identify those aspects of S2000M that MOD has tailored to meet its generic requirements. Guidance on tailoring is given at JSP 886 Volume 7 Part 6: ILS Tailoring. SSPs should also identify those occasions when MOD has introduced a variance from S2000M to enable compatibility with other standards.
- 29. Further information on S2000M can be found at the <u>ASD S2000M Website</u> or by contacting the <u>Supply Support Policy Team</u>.

²³ It is MOD policy that all new contracts should be completed with eProcurement conditions, with a view of going onto P2P so S2000M Chapters 2 – 5 are not currently used by the UK MOD.

The Defence Logistics Support Chain Manual, has been archived. For Logistics policy, please refer to the Defence Logistics Framework (DLF) via www.defencegateway.mod.uk/

RE-PROVISIONING (RP) (IN-SERVICE PHASE)

30. It is important to give early consideration to the MOD requirements for RP within a CLS contract for in-service support. MOD is committed to more effective trading partnerships with its suppliers through exploitation of electronic tools. The MODs eProcurement vision is for an end to end fully electronic process integrated with financial, logistics and service support processes. eProcurement can act as a driver and provide the necessary information to control and better manage procurement. eProcurement does require changes in traditional procurement methods but the introduction of eProcurement brings benefits to both the Business Unit, at a local level, and the Department as a whole. eProcurement benefits can be realised through timely, relevant and accurate management information allowing for and increased visibility which leads to better negotiation, and opportunities for the aggregation of contracts.

Purchase to payment (P2P)

- 31. Purchase to payment (P2P) is the MOD's preferred strategic ePurchasing tool and; it enables electronic ordering receipting and invoicing. It utilises a Commercial off the Shelf (COTS) Information System (IS) solution that meets both MOD commercial and financial policy, giving global visibility of all purchasing activity. P2P is a combined electronic purchasing application which fully supports the business process. It provides a three-way match against an order, receipt and invoice or a two-way match against an order and invoice (this is based on the business need). It is MOD policy that all new contracts should be completed with eProcurement conditions, with a view of going onto P2P.
- 32. At the tactical level P2P provides users with the ability to manage purchases on line, including sending purchase orders and receiving responses from trading partners electronically using the Defence Electronic Commerce Service (DECS). Trading partners submit their invoices electronically to P2P, thus doing away with the MOD Form 640 paper based payment processes. This considerably improves the time taken from delivering the goods or services ordered from the trading partner to authorising payment. The main benefits that arise through using the P2P processes are:
 - a. A single record of contracts on one system thus providing a comprehensive source of management information about on line contracts, purchases and payments. Whilst P2P is a primary source of contract information, contract information will continue to be available on BIS.
 - b. Electronic messaging between the MOD and Trading Partners with no resulting paperwork.
 - c. Automated ordering and approval to speed up workflow through P2P.
 - d. System controlled authorisation and approval of contracts, purchase orders, amendments and payments.
 - e. Simple process for recording receipts.
 - f. Electronic invoice and payment system with no use of MOD Form 640s and no further requirement for the manual checking of claims for payment by the Defence Bills Agency (DBA).
 - g. Prompt payments to Trading Partners.

The Defence Logistics Support Chain Manual, has been archived. For Logistics policy, please refer to the Defence Logistics Framework (DLF) via www.defencegateway.mod.uk/

- h. Automatic feed of information about invoices and payments to update the accounts on Defence Financial Management System (DFMS).
- i. Earlier visibility of materiel in the supply chain through production of advanced shipping notification.
- 33. Further information on P2P is contained in JSP 886 Volume 2 Part 5: Purchasing Inventory using P2P.

Electronic Business Capability (EBC)

- 34. EBC is being rolled out across the Land environment PTs to enable direct communications between Stores System 3 (SS3) and trading partners operating CLS contracts, via the SC EAI Service²⁴ and DECS by utilising an XML message format based on OAGIS 9. However, unlike other demand requirements processed by DECS, the requests generated by SS3 will be routed directly to the contractor and not through the MOD P2P system or processes. SS3 EBC supports both the forward and reverse JSC processes by passing messages to and receiving messages from the CLS supplier. The SC EAI service fulfils an important role in the transformation and routing of transactional data flowing between SS3 and the CLS contractors systems. CLS transactions will be electronically passed from SS3 to the SC EAI service and transformed into XML messages. The messages are passed to the DECS for onward routing to the CLS contractor. Likewise messages received from the contractor via DECS are transformed by the SC EAI service into the appropriate transactions and passed to SS3 or VITAL.
- 35. As the Defence electronic gateway to industry DECS handles the routing of all EBC CLS messages to and from industry. All CLS contractors have to be DECS registered to conduct business through the system. Further information is available from Electronic Business Capability Website.

THE GATEKEEPER ROLE

36. It is DE&S policy that PTs, including those involved in delivering capabilities against Urgent Operational Requirements (UORs), are required to undertake the process of Standardisation Analysis, by engaging with "Gatekeepers", to ensure the utilisation of common Defence materiel, this policy is promulgated in JSP 886, Volume 7, Part 8.15. Standardisation analysis is an Integrated Logistic Support (ILS) activity requiring Project Teams (PTs) to carry out 'front-end' analysis during the Concept / Assessment / Demonstration phases to identify, and where possible utilise existing support infrastructure, equipment, materiel and services. Standardisation will be included as part of the Invitation to Tender Contract. Standardisation Analysis aims to avoid the uncontrolled acquisition of new equipment and services and focuses on "interoperability" aspects with MOD capabilities, NATO and other alliance partners. Lack of standardisation can adversely affect supportability, interoperability and operational effectiveness. Standardisation will reduce duplication within the Defence inventory, and minimise the impact of the introduction of equipment on the existing support infrastructure.

²⁴ The SC EAI (Enterprise Application Integration) Service fulfils an important role in the transformation and routing of transactional data flowing between SS3 and DECS. CLS transactions will be automatically transmitted to SC EAI from SS3 and transformed into XML messages.

The Defence Logistics Support Chain Manual, has been archived.

For Logistics policy, please refer to the Defence Logistics Framework (DLF)

via www.defencegateway.mod.uk/

SINGLE ITEM OWNERSHIP

37. The PT should not limit itself to procuring spares from the prime contractor. Many parts may already be codified or available from other sources at a lower price. If an item is found to be already provisioned by the MOD, the managing PT needs to be notified of the requirement for the item by the new equipment; this is a mandatory requirement under the Single Item Ownership policy promulgated in JSP 886, Volume 2, Part 3. The future management of the item may need to be agreed between the two PTs. The item should normally be deleted from the IPL. If the item is already provisioned by another PT, and that team retains management of it, any additional requirement may still have to be funded by the "new" project.

AGREEING THE PRICE

38. The contractor is normally required to provide prices in their recommended parts list however if, following IP, the quantity required varies a great deal from that recommended there may be a need to negotiate a revised price. Agreeing the price with the contractor is largely a contracts and finance function however the ILSM may be able to bring expertise to bear by involving the DE&S Inventory Manager / Supply Manager and their provisioning staff.

DUES IN

39. Once the order or contract is placed delivery needs to be monitored and progressed. Dues In can also be created to monitor deliveries of items being supplied against a CLS agreement. A copy of the contract, or reference document, must be sent to the DE&S Inventory Manager / Supply Manager for their provision staff who will record details of items due in from the contractor on the selected BIS for specified depot(s). The Dues In record is then used to monitor the delivery of the IPL. Guidance on the CLS options and P2P are at JSP 886 Volume 3 Part 2: Contractor Logistic Support, JSP 886 Volume 3, Part 5: Packaging and in the AOF Commercial Toolkit.

DELIVERY

40. Delivery is traditionally arranged "ex-works", with the MOD arranging collection from the manufacturers' premises through Joint Supply Chain Services (JSCS). Before arranging ex-works contracts, the PT is to ensure that the appropriate Internal Business Agreement is in place with JSCS to cover the required ex-works service. The PT should ensure that Defence Contract Clause 129 (DEFCON 129) is included in the contract; this DEFCON lays down the conditions for packaging and labelling.

ENGINEERING MANAGED ITEMS (EMI)

41. In addition to the main equipment/platforms many of the spares, particularly spare main assemblies and repairable LRUs will be high value assets or critical to operational success and will be controlled under EMI policy and procedures. It is important to ensure that EMIs are easily identifiable at point of delivery to ensure the appropriate procedures governing the receipt, storage, maintenance and issue of assets controlled under EMI policy can be implemented. EMIs are tracked through-life by a unique serial number which has to be recorded on deployed inventory management systems²⁵ and E&AM IS²⁶ at point

²⁵ BIS do not require serial numbers to be recorded.

²⁶ Current E&AM systems in-service are JAMES, UMMS, LITS and WRAM.

The Defence Logistics Support Chain Manual, has been archived. For Logistics policy, please refer to the Defence Logistics Framework (DLF) via www.defencegateway.mod.uk/

of receipt. PTs should ensure that EMI special requirements²⁷ in their included in their contract with their industrial supplier early in the acquisition cycle during the assessment/demonstration phases. EMI policy can be found at Chapter 3 of JSP 886 Volume 7 Part 8.14: Management of Items Requiring Special Identification.

SECTION IV: PROCUREMENT OF THE SUPPORT PACKAGE

42. In addition to the procurement of the main equipment there is a need to procure a support package. This will consist of spares to support the main equipment, tools and test equipment to enable the maintenance plan, spares to support the support and test equipment, spares to support the training equipment and technical documentation.

INITIAL PROVISIONING

43. Within the SSP IP is the first step in the formal process for the acquisition of initial spares to support Defence equipment. The procedures define the detailed methods by which the initial spares support requirements are identified listed and presented to the MOD Integrated Logistic Support Manager (MILSM).IP should not normally begin until the design is frozen; this is likely to be at the beginning of the Manufacturing phase of the CADMID cycle. Orders for spare parts are therefore normally placed after the main production contract to be delivered by Logistic Support Date (LSD). An exception is where the design is already frozen (eg. an off the shelf buy).

INITIAL SUPPORT PACKAGE

- 44. The PT should ensure that DEFCON 82 is included in the contract. This DEFCON lays down the conditions for supply of initial spares. The ISP ensures that the physical deliverables of the support solution are in position to meet the requirements of the LSD and ensures through-life support is in place where appropriate. The quality of the ISP will depend on the availability of engineering data output from the ILS supportability analysis (SA) activities such as the level of repair analysis (LORA), maintenance task analysis (MTA) and failure modes effects and criticality analysis (FMECA). For a COTS / MOTS solution SA data should be purchased with the equipment subject to ITAR requirements. Whether the project will identify and procure the ISP or industry depends on the project support solution strategy. Even if the task lies with Industry the PT, as intelligent decider, needs to understand the factors and criteria used to compile the ISP and be able to analyse and assess the quality of the deliverable. Further advice and guidance on how to carry out this analysis can be found in JSP 886 Volume 2 Part 2: Inventory Planning.
- 45. The ISP comprises those elements that are necessary to operate and maintain the equipment which are calculated on the MOD deployment and operating forecasts. It is an addition to the contract element for the main equipments. The ISP divides into parts:
 - a. Those items where the full through life requirement is procured; for example the repair pool, the special tools and test equipment and insurance spares. The range and scale may be amended during the life of the equipment. Elements may be amended due to modification of the equipment or its support solution or through inventory optimisation techniques based on the collection of equipment through-life R&M data.

²⁷ Special requirements could include providing the PT with a list of the asset serial numbers, ensuring the assets carry their serial number, providing additional data elements to satisfy specific data fields on the relevant E&AM system, populating the E&AM system data fields at the contractor's storage facility etc.

The Defence Logistics Support Chain Manual, has been archived. For Logistics policy, please refer to the Defence Logistics Framework (DLF) via www.defencegateway.mod.uk/

- b. Those items where a specific period of support is procured; for example consumable spares. The period, often two years, is a critical factor in the calculation of the range and particularly, scale. After the completion of the initial period the supply of spares reverts to MOD provisioning and procurement or a CLS arrangement in accordance with the project inventory plan.
- 46. The ISP may also include contractor repair support for a specified period; where all repairs arising are repaired and returned to the MOD within the terms of the support contract.
- 47. The delivered ISP will depend on:
 - a. The SA output of identified maintenance tasks.
 - b. The affordability of the package.
 - c. The assessment of procurement risk.

EARLY OPTIMISATION

- 48. When new equipment is brought into service it is vital that its operational efficiency is not impaired by a lack of spares, special tools and TD. Spares requirements predictions made during the demonstration phase will eventually be replaced with actual in-service data, enabling more refined arrangements to be implemented for the longer term support of the equipment. However it is important to optimise the spares at the earliest opportunity, often when there is little or no usage data available. This means that the aim of ensuring that there are sufficient spares to ensure the required availability for the deployed fleet from the LSD, while ensuring that there is no over procurement by range, is difficult; If the ISP is too lean there is a risk of compromising operational capability, while if the package is too lavish then some items will be redundant and scarce resources will have been wasted. Many legacy projects have been marred by excessive surplus unused spares still existing within the MOD inventory at the end of the equipment's life. Where the Initial Support Period is 2 years a formal review of the ISP should be carried out between 12 to 18 months.
- 49. It is important that platforms/equipment procured under UOR arrangements are delivered with the right ISP. UORs are usually procured for special requirements of a particular military operation or campaign and as such will have a shorter in-service life than most Defence equipment procured as part of the Equipment Procurement Plan (EPP). This may mean that the UOR is delivered with a lifetime buy of spares and in this case it is even more important to get the range and scale of spares correct; this may mean that extra time will be needed to apply analysis and modelling techniques or compare inservice data from comparable equipments deployed on comparable operations. The continuous review, and subsequent amendment, of the initial ranging and scaling of spares for UORs from the point of fielding onwards in order to take into account evolving demand profiles, failure mechanisms and consistent damage patterns is essential. If UORs, originally fielded for a specific operation, then move onto a campaign footing, as soon as it is identified that the UOR will endure over the initial 2 years for which the ISP was designed, it should be subject to further ranging and scaling activity.
- 50. There are a range of Inventory analysis and simulation tools and techniques available to help achieve this aim; at their most complex, these could include taking a wide range of data (engineering, supply chain, financial and operational) and putting it through a

The Defence Logistics Support Chain Manual, has been archived. For Logistics policy, please refer to the Defence Logistics Framework (DLF) via www.defencegateway.mod.uk/

suite of sophisticated modelling and simulation tools, analysing the output and presenting an optimised inventory to meet a required level of availability within budgetary constraints. This can be achieved, for both IP and RP, including sustainability planning in support of contingent military operations.

- 51. When analysing the proposed ISP the PT should ask the following questions:
 - a. How was Ranging and Scaling Activity sourced; in-house, through SCM-SCO or through a Contractor? Where impartiality or increased confidence levels are required 'comparative analysis' can be carried out using a combination of resources.
 - b. What Optimisation Tools and Methodologies have been applied to the ISP? This might range from simple engineering judgement, single item modelling through to Multi-Indenture Multi-Echelon (MIME) modelling analysis. Best practice involves the use of a tool which has been Validated & Verified (V&V) by SCM-SCO to ensure accuracy of output and suitability for inventory optimisation. Where V&V has not taken place the Inventory plan should demonstrate that the PT has actively encouraged V&V of the tool and have advised SCM SCO and that a form of comparative analysis has been used in the interim period.
 - c. When is ISP Analysis planned to be undertaken and reviewed? The PT should detail in the Inventory Plan the date and designated key points on the CADMID cycle when ISP analysis is to be carried out and reviewed.
 - d. What Approach has been adopted for the Management of Repairables? The PT needs to understand how repairables are going to be managed, reviewed and optimised in relation to Initial Provisioning (IP), Re-provisioning (RP) and the warranty period, and what measures are in place to improve the performance of repairables within the inventory. By applying realistic data to repair management calculations PTs will increase system availability, reduce operational risk, and improve coherence with the JSC. Additionally, logistics analysis may result in a reduction in the equipment tied up in the repair loop, or result in disposal action. Particular attention is drawn to the need to be realistic when using reverse supply chain processing time (RSCPT) parameters, currently detailed in JSP 886 Volume 3 Part 8: Reverse Supply Chain; in particular, this states that materiel for return will be moved at a routine Standard Priority Code (SPC). The value of the materiel should not be used to determine movement priority. Items in short supply may be given a higher priority for movement by the PT provided they are prepared to accept the additional cost that may arise from this decision.
 - e. Are there any Reasons that legitimately impede further Inventory Optimisation? The following list is not prescriptive but it does indicate where routine optimisation may not be carried out:
 - (1) Inventory level influences such as CLS / IOS / CfA / CfC, current or future, whereby inventory has yet to pass to the contractor, or is being held on balance sheet until consumed or reviewed by the contractor for disposal.
 - (2) Planned inventory transfers out of PT / Business Unit / Environment. (This in itself should not preclude optimisation).

The Defence Logistics Support Chain Manual, has been archived.

For Logistics policy, please refer to the Defence Logistics Framework (DLF)

via www.defencegateway.mod.uk/

PROCUREMENT TAILORING

- 52. Procurement tailoring is an appreciation of the criticality of a spare against its ease of procurement so that informed decisions can be made about the inclusion, or not, of items in the IPL. Another factor is the predicted probability of use of the item derived from modelling. There are four categories of items:
 - a. **Critical / Difficult to Procure.** These items should remain on the list almost regardless of their probability of use. For example a ship's propeller shaft may not be expected to fail but if it does its long procurement lead-time would adversely affect the ship's availability. Difficulty in procurement can be due to long lead times, strategic materials, foreign procurement, and competition for resources etc.
 - b. **Critical / Easy to Procure.** These should remain on the list but consideration should be given to reducing the quantities. Additional procurement can take place once usage has been proven.
 - c. **Not Critical / Difficult to Procure.** Unless the probability of use is high and preferably proven, consideration should be given to taking these items off the list.
 - d. **Not Critical / Easy to Procure.** These items should be taken off the list. Buy as required.

REPAIRABLES

53. The repairables, also known as major spares and rotables are maintained by specialist repair and are rarely scrapped. They are critical to assuring the required availability of the main equipment. By their nature it is likely that repairables will also be EMIs. The range for these items is normally easy to determine although the scale can be very complicated to calculate. It is commonly stated that the procurement of repairables follows the Pareto principle in that they represent 20% of the quantity of spares but 80% of the cost of the spares, therefore more effort should be used to calculate their range and scale. The determination of the quantity of major spares required to meet the equipment availability targets is a major task. The requirement must be modelled using the guidance on inventory planning from DE&S SCM Analysis Team. This is to either establish the requirement for MOD support or to act as a comparator for an Industry calculated figure. The data used for the modelling must be accurate and realistic and agreed prior to the modelling. The calculations result in the quantities, commonly known as repair pools, of major spares required to support the projected equipment fleet size at the planned utilisation. Quantities to satisfy logistic sustainability requirements are calculated separately.

AFFORDABILITY

54. The project will have a budget for the procurement of the initial spares. The modelling and calculations described above will result in a spares procurement list. Typically the cost of the list and the available budget will be divergent. The DE&S PT will need to tailor the list to match the available funds; this should be carried out in conjunction with the prospective in-service managers, to allow mitigation of any increased risk. In addition the DE&S finance staff should be consulted to determine funds that may be available to buy out some of the risk.

The Defence Logistics Support Chain Manual, has been archived.

For Logistics policy, please refer to the Defence Logistics Framework (DLF)

via www.defencegateway.mod.uk/

FINAL SPARES LIST

55. The final IPL should represent an optimised compromise. This list needs to be signed off by the PT and, if appropriate, put to contract. In a large project there may be progressive iterations²⁸ of the list as the deliveries of the equipments are made.

INVENTORY PLANNING

56. Inventory planning policy is contained within JSP 886 Volume 2, Part 2: Inventory Planning. PTs are to consult with DES SCM about the production of the mandatory Inventory Plan for the project and determining the methodology to be used in determining the range and scale of spares.

SUPPORT SOLUTIONS IMPROVEMENT TEAM (SSIT)

- 57. The SSIT provide focus at the PT and Operating Centre (OC) level for efficiency and effectiveness improvements within the Supply Chain Management (SCM) disciplines by joint working with senior SCM and OC reps network to identify problem areas and their solutions including requirements for policy and process improvements, better ways of working and training requirements / interventions. Specifically they:
 - a. Provide a forum for SCM problem resolution, mentoring and sharing of LFE and best practice.
 - b. Ensure that Defence has a comprehensive and up-to-date body of inventory planning policy to meet all requirements and advise on the application of that policy.
 - c. Provide all PTs with the best inventory planning support, in line with their needs, circumstances and the applicable single-Service regulations and procedures, to agreed time, quality and cost.
 - d. Assist PTs to progress or maintain a 'Green' assessment, an optimised inventory and efficient inventory performance statistics.
- 58. The SSIT provides SMEs on inventory planning and GP 3.3 within the SSE. When approaching Main Gate approvals, PTs will require to comply with GP3.3 to ensure that their support solution meets the requirements of inventory planning policy. The SSIT will work with PTs, from very early on in the CADMID cycle, to assist them in determining how best to plan their future inventory.

ANALYSIS AND MODELLING

- 59. DE&S SCM Analysis Team provides a full suite of logistics modelling techniques, from single item modelling through to complex modelling, to assist PTs in providing optimised support solutions enabling system availability. This includes the following:
 - a. Level of Repair.
 - Ranging and Scaling of Inventory.
 - c. Force Elements at Sustainability (FE@S)²⁹ requirements.

²⁸ Projects using ASD S2000M may have a draft, formal and master IPL.

The Defence Logistics Support Chain Manual, has been archived. For Logistics policy, please refer to the Defence Logistics Framework (DLF) via www.defencegateway.mod.uk/

- d. Validation and Verification of logistics modelling tools.
- e. Comparative Analysis.
- f. Simulation to test the modelling results against "real life".
- g. Responsible for the Support and maintenance of the Asset Optimisation tool.
- h. Development and implementation of inventory segmentation techniques across DE&S.
- i. Algorithm development and implementation advice in support of MOD Inventory Provisioning.

OPERATIONAL SUPPORT

- 60. Units deploying on contingent operations at short notice will require immediate intheatre supply support until the theatre specific joint supply chain is established. Further guidance is given in JSP 886 Volume 3 Part 12: Deployable Stocks. The Maritime, Land and Air environments approach this problem differently:
 - a. **Maritime.** Maritime platforms deploy with a spares outfit derived from the Onboard Documentation (OBD), specifically the OBD Volume 3: Consolidated Allowance List (CAL) which is an authorised list of spares and Support and Test Equipment designed to support the vessel for a limited period of time. The CAL is compiled from equipment scales and lists generated by DE&S PTs and will be optimised through-life. Items annotated as critical or mission essential are always to be carried by the vessel. In addition to the CAL platforms deploying to specific theatres or operations will also be required to embark specialist Military Tasking Equipment (MTE). Advice and guidance is available from DES JSC SCM-SCO-Analysis.
 - b. **Land.** Priming Equipment Pack (PEPs) are pre-scaled materiel packs, maintained at an appropriate readiness to meet a units Readiness & Preparation Time (RPT), for deployment on contingent operations. They contain the range and depth of materiel required to sustain a deploying force for 28 days, split between units and their formation level supporting RLC & REME units, with the balance being held by the Logistic Brigade (Log Bde) in the force area. PEPs aim is to improve operational effectiveness by delivering the materiel required for deployment on contingent operations and major exercises in order to:
 - (1) Create materiel scales based on previous operational analysis which are optimised for specific contingent operations.
 - (2) Reduce the initial strain on the strategic Supply Chain to meet high priority and routine demands prior to deployment additionally removing this burden from Unit QMs prior to deployment.
 - (3) Provide Land and Commodity PTs with liabilities prior to the mounting of contingent operations.

²⁹ FE@S is a metric used by RP Centre used to assess the shortfall in sustainability stocks held in support of contingent operations. It is only based on the Equipment DLOD and unlike the readiness metric, FE@R, does not give a pan-DLOD assessment of logistic sustainability.

The Defence Logistics Support Chain Manual, has been archived. For Logistics policy, please refer to the Defence Logistics Framework (DLF) via www.defencegateway.mod.uk/

- (4) Provide FLCs with detailed availability of materiel fulfilment against each contingent operation (Fill Status).
- (5) Prime the lines of support within the operational supply chain.
- (6) Improve the level of demand fulfilment during the deployment.

Advice and guidance on PEPs is available from DES JSC SCM-SCO-FI-PEP (PEPs Team)

- c. **Air.** Military Air Environment (MAE) equipments are also supported by a PEP, sometimes referred to as a "fly away pack" or "deployed spares pack". The PEP is deployed at the same time as the main equipments and provides limited support until a more permanent system is established. All deployable MAE equipments are required to have a PEP calculated. Advice and guidance is available from DES JSC SCM-SCO-Analysis-SL.
- 61. There may be a requirement for certain spares to be held on the equipment (Built-in Spares), at the unit, or at a secondary stores point (Royal Fleet Auxiliary (RFA) or Secondary Depot) in addition to the primary stockholding point (MOD depot or industry). During steady state peacetime operations the spares holdings for these locations are calculated automatically based on spares usage, equipment usage, equipment holdings and local input. Initial stocks need to be calculated as part of SSPs and distributed to the stock holding units as part of the equipment deployment plan. The range and scale for each type of holding unit needs to be calculated in collaboration with the relevant FLC. The aim should be to have the unit and secondary depot holdings as slim as possible initially and to build up stocks based on usage data.

Logistic Sustainability and Contingent Operations.

- 62. Logistic sustainability requirements are mandatory and listed in the Support Solutions Envelope (SSE) under Key Support Area (KSA) 1. The sponsor, ACDS (Log Ops) D Def Log Pol, provides advice and guidance. In general the requirement is for the equipment, associated support and munitions to be procured and maintained to satisfy the Defence Capability requirements. The majority of the sustainability requirement is calculated by DE&S and any shortfalls are reported to RP Centre via the FE@S metric.
- 63. The inventory plan is to identify the spares required to sustain the equipment in the most likely, most demanding contingent operation. This identifies the items that are different in range and/or scale to normal peacetime and Standing Military Task usage. In general the majority of the affected spares are associated with elements of the equipment with significantly different duty cycles in peace and war. For example the quantity (more shots fired) and severity (greater released energy) of usage of weapon systems can increase spares usage significantly. This also has the potential for severe embarrassment if the equipment does not perform in its war role when called upon to do so.
- 64. The output of the Munitions Stockpile Planning process is production of a Munitions Stockpile Register (MSR) endorsed by the Policy and Programme Steering Group (PPSG) in MOD Centre stating overall quantities required for each munition type (and includes those coming into service). Ultimately this will lead to DE&S PTs arranging contracts with the manufacturers to deliver the munitions over a stated particular time period taking into account; operational tempo, manufacturing rate, budget available and the overall stock level to be maintained.

The Defence Logistics Support Chain Manual, has been archived.

For Logistics policy, please refer to the Defence Logistics Framework (DLF)

via www.defencegateway.mod.uk/

SECTION V: CODIFICATION

CODIFICATION GUIDELINES

- 65. It is MOD policy that projects must NATO Codify their equipments, including those procured under UOR procedures, if they are likely to enter the joint supply chain, unless dispensation has been actively granted as part of the support solution assurance process. NATO codification procedures results in a unique thirteen figure code known as a NATO Stock Number (NSN). The codification policy and processes are given in JSP 886 Volume 2 Part 4: NATO Codification. All items of supply, procured using public funding by DE&S PTs or industrial partners under CLS arrangements, which enter or are likely to enter the JSC, must be NATO codified. The requirement to codify is irrespective of both the number of times the item of supply is required and the value of the item and applies equally to items that support equipment procured under a UOR.
- 66. NATO codification is required to allow the MOD Log IS to be used to identify, receive, store, maintain, demand, issue, consignment track (CT) and account for materiel. The following categories of item are to be codified:
 - a. The main equipment and its derivatives; these NSNs are used as a primary reference on asset management systems in conjunction with other appropriate equipment identifiers such as Serial Numbers, Maritime Call Sign, Equipment Registration Marks or Tail Numbers. Specifically:
 - (1) On MERLIN the equipment NSNs are linked to Liability and Asset Codes to uniquely identify the equipment and any significant derivatives.
 - (2) Munitions NSNs are used to create the new item data records on ASTRID and generate the Ammunition Descriptive Asset Code (ADAC).
 - (3) On JAMES vehicles and EMIs with NSNs and/or Asset Codes are linked to unique serial numbers to enable accurate through-life asset engineering and safety management.
 - b. The spares that are going to be procured; spares are items required to support the maintenance of the equipment through-life. Spares may be required to support Complete Equipment Schedule (CES) items.
 - c. The Special Tools and Test Equipment (STTE) that are going to be procured.
 - d. The items of Complete Equipment Schedule (CES) that are going to be procured. CES items are those required to operate the equipment.
 - e. Associated items, such as training aids, if appropriate.
 - f. Items that are not being procured, but are likely to be needed in the future, should also be codified and included in the TD, so as to aid their identification and future procurement.

CODIFICATION PROCEDURES

67. The control and procedures of NATO codification for all UK based entities and for facilitating the codification of foreign items is the responsibility of DES JSC SCM-UK-NCB.

The Defence Logistics Support Chain Manual, has been archived.

For Logistics policy, please refer to the Defence Logistics Framework (DLF)

via www.defencegateway.mod.uk/

CODIFICATION OPTIONS

68. It is normal for codification of large projects to be arranged by the Prime Contractor using specialised contract cataloguing firms to carry out the screening and codification applications. For small projects, including modifications and UORs, it may be more appropriate for the PT to carry out the screening and to raise codification applications directly with the UKNCB.

CODIFICATION CONTRACT CONDITIONS

69. The project should ensure that Defence Contract Clause 117 (DEFCON 117) is included in the contract. This DEFCON lays down the conditions for supply of data for NATO Codification purposes and makes it clear that where data is supplied by a manufacturer and is marked to indicate its proprietary nature, it shall be used solely for codification purposes and shall not, without written permission of the manufacturer, be reproduced or disclosed to any third party. The Design Control Authority is not required to disclose particulars of proprietary processes, manufacturing techniques or proprietary material specifications.

DISSEMINATION OF CODIFICATION DATA

- 70. The PT needs to ensure that NSNs discovered as part of the screening, including foreign NSNs, created or changed during codification are promptly disseminated to all interested members of the MOD and Industry. This is to ensure that:
 - a. The TD contains the latest accurate detail.
 - b. That items being delivered are labelled correctly.
 - c. That item creation and contract dues in creation on the BIS is accurate and the labelling of the items reflects the latest standard.

SUPPLY MANAGEMENT DATA

71. Supply Management Data (SMD) is created as part of the codification process. The SMD information is automatically sent from the Item of Supply Information System (ISIS), which is the database of codified items, to nodes in the supply system. This SMD is then used to create a record of the new or amended item on the BIS. The development of Electronic SMD (eSMD) now means that the NSN data is electronically transmitted from ISIS enabling automatic item header creation on the relevant BIS.

SECTION VI: TECHNICAL DOCUMENTATION

GENERAL

72. TD is defined as the information necessary to operate, maintain, repair, support and dispose of equipment throughout its life. This information includes SA data, data modules, text or illustrations, reproducible master mater al, interactive electronic technical publications (IETPs) and any output derived from such regardless of the media. The aim is to provide a suite of TD for the equipment, allowing it to be managed, operated and maintained effectively, efficiently and safely. To achieve this aim, the various users of the TD: operators, maintainers, managers and contractors, must be able to access the TD, in an appropriate manner, wherever they, or the equipment, are deployed.

The Defence Logistics Support Chain Manual, has been archived.

For Logistics policy, please refer to the Defence Logistics Framework (DLF)

via www.defencegateway.mod.uk/

POLICY ADVICE AND GUIDANCE

73. It is MOD policy that TD shall be produced and delivered in electronic format and will be provided to every equipment to support, maintain, train and provide technical support from the first usage. This allows it to be operated, managed, maintained and disposed of effectively, efficiently and safely. Key points of policy and guidance in the selection of the type and appropriate level of Technical Information and Data for through life support are contained in JSP 886 Volume 7, Part 8.05: Technical Documentation. General advice and guidance on TD is available on the EngTLS-Technical Documentation Website.

CONTENT

74. The main requirement is that the TD reflects the latest version of the maintenance plan, the build standard of the equipment and contains the correct NSNs. It is a major configuration management task to ensure that the details contained in the TD are coherent. If the prime contractor is carrying out the SA, managing the IP and codification and the production of the TD there should not be any need for the MOD to be involved in the specifications used for data transfer and manipulation.

SS Requirements

- 75. It is important to ensure that all the SS information within the following parts of the TD are correct:
 - a. **User Instructions.** This lists the procedures required to operate the equipment. The instructions may list deviations to cater from climatic and other variations. The user instructions may list initial actions to be taken to identify and correct simple failures.
 - b. **Maintenance Tasks.** This lists the periodic inspections and maintenance that need to be carried out.
 - c. **Repair Tasks.** Provides details of the repair tasks that can be carried out; there may be separate sections to cover different levels of repair.

76. Catalogues:

- a. **Illustrated Parts List.** An illustrated list which identifies the hierarchical location and gives technical data of a spare.
- b. **Illustrated Parts Catalogue.** An illustrated catalogue containing the technical drawings of equipment, assemblies and spares and their NSNs.
- c. Other Item Lists. eg. Complete Equipment Schedule or a Special Tool List.

SECTION VII: DATA MANAGEMENT

GENERAL

77. SSPs require the routine and repeated transfer of large amounts of data between the contractor, sub contractors and the MOD with iterative changes to content and quantity. It is a significant task to maintain the configuration management of this data as the equipment design and support solution evolves over the life of the equipment.

The Defence Logistics Support Chain Manual, has been archived. For Logistics policy, please refer to the Defence Logistics Framework (DLF) via www.defencegateway.mod.uk/

78. Contracting for the essential SS data, required to effectively manage the support of equipment through-life, during the equipment design and manufacture stages is essential for any equipment acquisition project if the equipment WLC are to be optimised and value for money is to be achieved. It is not unusual for the Defence acquisition cycle (CADMID)³⁰ of a military platform to be in excess of 40 years³¹ which makes it extremely difficult for a project ILSM to fully understand what Log IS data fields will need to be populated by the LSD to provide the necessary information to fulfil the logistics support and sustainability³² requirements of the operational commanders some 40 years in the future.

POLICY

79. Current MOD policy states that PTs are to plan, develop and assure support solutions 'through-life', thus optimising supportability and through-life finance (TLF) and reducing risk, through the application of ILS. Policy and guidance on ILS is contained in JSP 886 Volume 7 Part 1: ILS Policy. There are no legal or safety requirements arising from applying ILS however PTs are required to demonstrate that they have applied ILS to influence the design of their support solution. The UK Defence Standard for the application of ILS is DEFSTAN 00-600 which is applicable to Defence acquisition and support contracts.

MANAGEMENT OF LOGISTICS INFORMATION

- 80. The MOD has accumulated a large number of diverse, interdependent Log IS and applications. These impose a significant training and support burden to Front Line Commands, and present an overhead on operational effectiveness that must be controlled. Also, Defence Logistics³³ has an ever increasing requirement to exploit the information contained within these systems more efficiently and effectively. The Defence Logistic Information Strategy³⁴ identifies that this can be best achieved through maximising re-use of existing and planned systems, and limiting future proliferation. Logistic information requirements planning (LIRP) enables PTs to understand their logistic information needs to support their equipment through-life. It ensures that PTs align with MOD Logistics Information Policy, contained in JSP 329: Information Coherence for Defence, and aids understanding of how Log IS can best support their equipment. By treating information as a key asset, LIRP provides the clarity needed for effective through life decision making, by assessing the cost and utility of logistics information and reducing operational risk.
- 81. The final deliverable from the LIRP process will be a project specific Logistics Information Plan (Log IP)³⁵ tailored to meet the needs of the PT and Industry by identifying the critical logistics information triggers and exchange requirements necessary to ensure the support solution functions effectively. The Log IP identifies who owns and delivers the

³⁰ Concept, Assessment, Demonstration, Manufacture In-service, Disposal

³¹ Nimrod developed 1964, FV 430 series developed 1961, T42 Destroyer developed 1968

³² The ability of a force to maintain the necessary level of combat power for the duration required to achieve its objectives. (AAP-6)

³³ Logistics is defined as the science of planning and carrying out the movement and maintenance of forces. It comprises the aspects of military operation which deal with: design and development, acquisition, storage, movement, distribution, maintenance, recovery and disposal of materiel; transport of personnel; acquisition or construction, operation and disposition of facilities; acquisition or furnishing of services; and medical and health service support. (JDP 4-00)

³⁴ Defence Logistics Information Strategy (Interim Version) - A Paper by ACDS (Log Ops) -1 Sep 2009

³⁵ DEFSTAN 00-600 Clause 14 requires the contractor to supply information for the LIP.

The Defence Logistics Support Chain Manual, has been archived. For Logistics policy, please refer to the Defence Logistics Framework (DLF) via www.defencegateway.mod.uk/

logistic information needed to support their capability through life, and when complete shall form part of the contracting schedule for the project. The benefits of developing the Log IP are:

- a. A clear picture of information exchange requirements between MOD and Industry to support the capability through-life.
- b. Identifies logistics information needs, owners, costs, roles and responsibilities ensuring they are contracted for up-front.
- c. PTs will be able to identify the costs of exchanging logistics information with industry and interfacing with the Defence infrastructure.
- d. The PT has assurance that their support solution is interoperable with the Defence log IS and services.
- e. Alignment with current MOD policy for information management and architecture.
- f. The PT will be able to identity operational risk and understand the implications of failing to comply with Logistics Information Policy.
- g. Enables shared situational awareness to the end user and industry to enable effective logistics decision support.
- h. To enable effective through-life SSPs it is crucial that the LIP includes sufficient detail³⁶ to identify:
 - (1) What data and information management systems will be used through-life by:
 - (a) The PT / Industry during the introduction to service (CADM phases) for storage, manipulation and exchange of supportability analysis, initial provisioning, NATO codification and technical documentation data³⁷.
 - (b) The PT / Industry / User during the in-service phase for the management of the support chain (eg. base inventory, deployed inventory, consignment tracking, repair and engineering, asset management and eProcurement systems).
- i. The PT / Industry / Disposal Agency to secure the best possible financial return in the disposal of surplus MOD materiel and equipments.
- j. What IS data fields are required to be populated. The UKNCB has a minimum data set to populate ISIS; this enables the automatic Item Data Record (IDR) creation on the MOD BIS³⁸.

³⁶ DEFSTAN 00-600 Clause 14 requires that the contractor develops a set of logistics Information Systems and Services (IS&S) requirements and delivers a Logistics IS&S implementation plan and support agreement with Hd LogNEC

³⁷ Complex platform acquisition projects will benefit from the use of a materiel management standard. ASD Specification 2000M (S2000M) is a standard that specifies the information exchange requirements for most materiel management functions commonly performed in supporting international projects. Using a common data set, S2000M defines business rules to be followed at various stages of the materiel management process, and provides various sets of standard messages that are to be used by business partners to exchange information in an unambiguous way.

The Defence Logistics Support Chain Manual, has been archived. For Logistics policy, please refer to the Defence Logistics Framework (DLF) via www.defencegateway.mod.uk/

k. How the systems will interface with each other. During the CADM phases SS Data will need to be exchanged between the OEM, the prime contractor, the contract cataloguer, the PT and the UKNCB. Every effort should be made to ensure seamless electronic data exchange.

ASSUMPTIONS

82. It will be necessary to make assumptions early in the projects lifecycle regarding the data requirements of Log IS which will be used to support the equipment during the inservice phase. Assumptions can be based on what Log IS is in-service today, what are the OSDs of theses systems and what are the planned replacements and their ISDs. The UKNCB minimum data requirement for ESMD is a good indicator.

ELECTRONIC DATA INTERCHANGE (EDI)

- 83. It is essential that the data used in the design for the codification of items, to populate the TD and to procure the IP spares is as coherent and up to date as possible. The aspiration is to minimise the waste codify the minimum, restrict the technical publications to the aspects which will be carried out in-service and only procure the spares that will be used in-service. An EDI Service Agreement can be used to establish the business rules, DEFFORM 30 can be used for this purpose and it must be included in all Invitations to Tender for contracts that will be run on Purchase to Payment (P2P). PTs and Industry must familiarise themselves with the scope and coverage of the DEFFORM 30 before taking procurement action. The size and scope and complexity of the project determines the difficulty in managing the data:
 - a. Small projects where the equipment build standard only comprises of a few thousand items or less, is probably manageable without resorting to specialised software. The design in these types of projects is often stable which eases the configuration management problems. It would be normal for a minority (nominally 10% but variable by equipment) of the build standard to be considered as spares. DEFCON 82 and the DES SCM UKNCB e-Tasking system can be used in this case.
 - b. Larger complex projects, particularly those with a high new technology element, a high number of items in the build standard or the involvement of sub contractors, need dedicated data management techniques and systems. In these cases the use of ASD standards S1000D and S2000M should be encouraged. Advice on the appropriate standards to use should be sought from ACDS (Log Ops) Log Info and DES JSC SCM-EngTLS-SS.

CONFIGURATION MANAGEMENT

- 84. It is normal for the manufacturer, as the Design Authority (DA), to be formally responsible for the configuration management of the design. Occasionally a separate DA is appointed. It is the responsibility of the DA to:
 - a. Maintain a historical record of the design, including configuration changes.
 - b. Maintain the relationship between items in the design; this may be through the adoption of an indenture notation system.

³⁸ The MOD BIS are currently Stores System 3 (SS3), CRISP and SCCS

The Defence Logistics Support Chain Manual, has been archived. For Logistics policy, please refer to the Defence Logistics Framework (DLF) via www.defencegateway.mod.uk/

- c. Maintain a full drawing repository of the design recording the shape, materiel, techniques and tolerances for each item.
- d. Maintain the record of Manufacturers Part Numbers (MPNs), where allocated the associated NSN, and the associated sub-contractors' MPNs.
- e. The responsibility for the configuration management of data being passed between industry and MOD needs to be agreed and a system developed that allows this to be achieved while imposing the minimum of delay. Generally, the larger the project the more difficult it is to ensure the configuration management of the data. This can be achieved in a variety of methods:
 - (1) Passing the data through a node, often the DA, as part of each transmission of data to ensure that the base data is correct.
 - (2) Adoption of a recognised standard, such as ASD S2000M, which has data checking protocols incorporated into it.

LOGISTIC INFORMATION REPOSITORY (LIR)

- 85. The Configuration Management data is the primary source for the item identification data used in the Supportability Analysis (SA). The data derived from the SA is stored in the Logistics Information Repository (LIR); this can be a formal record constructed to the guidance given in DEFSTAN 00-600 or a less formal record. The following record sets are derived from the LIR:
 - a. Hierarchical structure, showing items' relationship to the equipment, used to construct the Maintenance Tasks, Illustrated Parts List (IPL) and Complete Equipment Schedule (CES).
 - b. Items associated with repair tasks used in the preparation of Maintenance Tasks.
 - c. Items identified as spares used in the preparation of IPL.
 - d. Codified items used in the construction of the Maintenance Tasks, IPL and CES.
 - e. Items identified as special tools, used in the construction of the Maintenance Tasks, IPL and CES.

The Defence Logistics Support Chain Manual, has been archived. For Logistics policy, please refer to the Defence Logistics Framework (DLF) via www.defencegateway.mod.uk/

ANNEX A: SUPPLY SUPPORT - QUICK REFERENCE GUIDE

- Key Policy and Standards:
 - a. JSP 886 Volume 7 Part 8.10: Supply Support Procedures.
 - b. <u>DEFSTAN 00-600 Integrated Logistic Support Requirements for MOD Projects.</u>
 - c. ASD Specification 2000M (S2000M).
 - d. DE&S Corporate Governance Portal Index.
 - e. <u>Support Solution Envelope</u>: The SSE Contains the relevant Governing Policies.
 - f. AOF Guidance on Develop Supply Support Plan.
 - g. **Reference Material.** There are several references that should be used in conjunction with this guide:
 - (1) JSP 886 The Defence Logistics Support Chain Manual:
 - (a) Volume 1 Part 4: Support Options Matrix.
 - (b) Volume 2 Part 1: Policy & Process for Inventory Management.
 - (c) Volume 2 Part 2: Project Team Inventory Planning.
 - (d) Volume 2 Part 3: Single Ownership of Items of Supply.
 - (e) Volume 2 Part 4: NATO Codification in the United Kingdom.
 - (f) Volume 2 Part 5: Purchasing Inventory Using P2P.
 - (g) Volume 3 Part 2: Contractor Logistic Support.
 - (h) Volume 3 Part 3: The Reverse Supply Chain.
 - (i) Volume 3 Part 7: Consignment Tracking.
 - (j) Volume 7 Part 2: ILS Management.
 - (k) Volume 7 Part 3: Support Analysis.
 - (I) Volume 7 Part 5: Management of Support Information.
 - (2) The Support Solutions Envelope (SSE).
 - (3) The Electronic Business Capability.
 - (4) Project Documentation Affecting Supply Support Requirements.
 - (5) User Requirement Document (URD).
 - (6) Systems Requirement Document (SRD).

The Defence Logistics Support Chain Manual, has been archived.

For Logistics policy, please refer to the Defence Logistics Framework (DLF)

via www.defencegateway.mod.uk/

- (7) Use Study.
- (8) Statement of Work.
- (9) Policy Outputs Advice and Guidance
- 2. An SSE Supply Support Evidence Aide Memoire is at Figure 4 below.

Figure 5: SSE Supply Support Evidence Aide Memoire

JSP 886 Volume 7 Part 1 JSP 886 Volume 7 Part 8.10	SS Strategy (Concept / Assessment Phase) Consider: Acquisition Strategy, ILS Strategy and SSE KSAs	DEFSTAN 00-600 JSP 886 Volume 1 Parts 1, 2, 3 & 4 JSP 886 Volume 7 Part 2 JSP 886 Volume 7 Part 8.10 DACMT ILS Community Website ASD S2000M OAGIS9 SO 8000 ISO 22745 LCIA
	SS Resources (Concept / Assessment Phase) Consider: TLF, Initial Spares, S&TE, Lifetime buys. (Part of BC for IG / MG submissions)	
	SS Plan (by MG) Consider: SS Schedule, IP Guidance document, data exchanges and standards, FLIS, e-business	
JSP 886 Volume 2 Part 1 JSP 886 Volume 2 Part 4	Conduct SS Activities (Demonstration / Manufacture Phase) Consider: Initial Provisioning, NATO Codification, Technical Documentation provision, spares optimisation	JSP 886 Volume 2 Part 4 JSP 886 Volume 7 Part 8.10 DEFCON 82 DEFCON 117 ASD S1000D
JSP 886 Volume 2 Part 1 to 5 JSP 886 Volume 3	Deliver In-Service SS (by LSD) Consider: Populate LogIS, deliver spares, reprovisioning, Inventory Management, repair and overhaul, Purple gate, CLS	JSP 886 Volume 1 Part 1, 2 & 3 DEFCON 129 ESCIT OSP
JSP 886 Volume 1 Part 3	Monitor, Review & Update (Through Life) Consider: Spares optimisation, Configuration Management, Modifications and upgrades	JSP 886 Volume 2 Part 2

The Defence Logistics Support Chain Manual, has been archived. For Logistics policy, please refer to the Defence Logistics Framework (DLF) via www.defencegateway.mod.uk/

ANNEX B: GENERAL REQUIREMENTS FOR GUIDANCE CONFERENCES

- 1. The tenderer shall ensure concise understanding of MOD requirements. Any matters requiring further information or resolution can be raised either at bidders' conferences prior to the submission of tenders or at clarification meetings or Guidance Conferences prior to the award of the contract.
- 2. Guidance Conferences may be held after the award of the contract but will have the sole purpose of agreeing how the detailed requirements of the contract are to be implemented. The onus will be on the contractor to raise dilemmas, propose solutions and seek agreement to outstanding issues to which the MOD will respond. These conferences may expose issues the resolution of which may require a change to the contract. However, the conference itself is an inappropriate forum to propose any amendments to the contract or to the contract price; such proposals can only be discussed at separate formal contractual negotiations.
- 3. After contract award, ILS review / coordination meetings should be held, as part of the project review process, appropriate to the phase to monitor and to facilitate the Contractor's progress with the ILS Programme.

Initial Provisioning Guidance Conference Requirements

- 4. The IP Guidance Conference will be jointly chaired by the MOD ILS manager or nominated representative and the contractor's ILS manager or nominated representative.
- 5. The conference will be called by the MOD at a date and time agreed with the contractor.
- 6. The conference format and agenda shall cover a list of topics which should be developed and tailored to suit individual project requirements. The following should normally be included in the agenda:
 - a. Confirmation and explanation of the contractor's approach to IP in order to reflect the developing maintenance concept and support policy.
 - b. Establishment of the level of IP presentation required.
 - c. Outline for the IP programme.
 - d. Timescales for the IP programme.
 - e. Requirement for advance part-number orientated Initial Provisioning Lists (IPL).
 - f. Customer's support parameters on which all spares recommendations shall be based.
 - g. Parts data commonality.
 - h. Concurrent ordering of production and spare, line replaceable items, together with any procedures to be followed.

The Defence Logistics Support Chain Manual, has been archived.

For Logistics policy, please refer to the Defence Logistics Framework (DLF)

via www.defencegateway.mod.uk/

ANNEX C: SUPPLY SUPPORT PLAN GUIDANCE TEMPLATE (INCLUDING SUPPLY SUPPORT INSTRUCTION)

- 7. This document has been produced to assist ILS Managers in the production of Project-specific Supply Support Plans as part of the Integrated Logistic Support (ILS) programme, described in clause 8.2 of DEFSTAN 00-600.
- 8. This template amalgamates the previous Supply Support Plan guidance and the Supply Support Instruction template (previously documented in JSP 886 Volume 3 part 2) to create a single source of Project-specific Supply Support information.
- 9. This template is neither mandatory nor prescriptive and should be modified as appropriate by the user. It is applicable to full development projects and should be tailored to be used for the development of equipment, training facilities, support facilities, software and weapons systems during initial and update programmes, or to Non-Development Items (NDI)/Commercial Off-The-Shelf (COTS) systems and equipments.
- 10. Comments in italics are provided as detailed guidance on phraseology and should be tailored to suit the Project.
- 11. Form numbers enclosed in square brackets [] are provided as a reference only. The forms detailed are not exhaustive and are included as examples of existing forms to support the appropriate activity.

The Defence Logistics Support Chain Manual, has been archived.

For Logistics policy, please refer to the Defence Logistics Framework (DLF)

via www.defencegateway.mod.uk/

TEMPLATE

INTRODUCTION

Supply Support Strategy

1. Describe the project's Supply Support strategy; a high level plan in accordance with DEFSTAN 00-600 as to how Supply Support activities will be undertaken and managed.

(Initial Provisioning, Ranging & Scaling and NATO Codification activities undertaken as part of the acquisition process shall comply with the requirements of DEFSTAN 00-600 except where specific exclusions are detailed. Repair & Overhaul, Invoicing and Order Administration are to be conducted using the Purchase to Payment (P2P) application.)

Scope

2. Detail the scope and aim of the document.

(This plan describes the project approach to Supply Support, to meet the tailored DEFSTAN 00-600 requirements of this project).

Related Documents

3. List the documents to which this plan is linked.

(This plan is part of the:

- a. Integrated Logistics Support Plan.
- b. Through Life Management Plan.)

Reference Documents

4. List the reference documents that are applicable to this plan.

(The following references were used:

- a. DEFSTAN 00-600; Integrated Logistic Support Requirements for MOD projects.
- b. JSP 886 Volume 3; Supply Chain Management.
- c. JSP 886 Volume 7 Part 2; Integrated Logistic Support.
- d. JSP 886 Volume 7 Part 8.10; Supply Support.
- e. S2000M NATO Supply Support Standard.)

The Defence Logistics Support Chain Manual, has been archived.

For Logistics policy, please refer to the Defence Logistics Framework (DLF)

via www.defencegateway.mod.uk/

PROGRAMME MANAGEMENT

Programme Requirements

5. Detail the Supply Support programme to be undertaken for the project and the required outcome.

(The aim of the Supply Support programme is to ensure the identification of documents, Initial Provisioning, NATO codification, Re-Provisioning and Order Administration data and identify processes and the required range and scale to maintain equipment in accordance with the maintenance policy. The objectives are:

- a. Where practical and cost effective all Supply Support Procedures will conform to the requirements of DEFSTAN 00-600. Initial Provisioning Lists, Illustrated Parts Catalogues and Drawings shall be in electronic format.
- b. All spares are to be NATO codified in accordance with standard procedures unless it can be shown that to do so would incur unnecessary cost.
- c. The full range and scale of spares and consumable items required to support initial products, including all required data must be available to the supply system for a minimum of three months prior to the LSD.
- d. The method and processes that will be used for Re-Provisioning, Repair and Overhaul and Order Administration must be detailed and accepted by stakeholders prior to the LSD.)

Key Personnel

6. List the key personnel involved with the Supply Support programme, ensure contact details are given.

(The key personnel involved with the Supply Support programme are:

- a. MOD Supply Support Manager.
- b. MOD Supply Manager.
- c. MOD Designated Officer (DESO).
- d. MOD Inventory Manager.
- e. MOD ILS Manager.
- f. Contractor ILS Manager.)

Planning

7. Detail the responsible party for drafting, reviewing and maintaining this plan.

(The MOD Supply Support Manager is responsible for drafting reviewing and maintaining the Supply Support plan.)

The Defence Logistics Support Chain Manual, has been archived.

For Logistics policy, please refer to the Defence Logistics Framework (DLF)

via www.defencegateway.mod.uk/

Meetings and Reviews

8. Detail the dates for meetings and review of the Supply Support programme and plan.

(Supply Support will be an agenda item for the Logistic Support Committee (LSC) which is held every 6 months and will also be considered at all Programme and Project Reviews and Supportability Analysis Reviews.)

Risks and Assumptions

9. Provide link to the project's Risk Register and list any key Supply Support risks and assumptions.

(The PTs risk register can be found here (link to document) and Master Data and Assumptions List (MDAL) can be found here (link to document).)

ITEM MAINTENANCE

Maintenance Policy

10. The PT is to detail the maintenance policy for equipment, or provide link to maintenance plan.

(The maintenance policy for this equipment is for repairs to be carried out at 1st, 2nd and 3rd line. Repairs that cannot be undertaken at 3rd line are to be returned to Bicester stores using the Reverse Supply Chain (RSC), where repair will be arranged with the contractor.)

Technical Documentation

11. Detail equipment's Technical Documentation and provide links where possible. PT is to detail the process of updating documentation.

(Technical information for the PT equipment is detailed in:

- a. Equipment A DMC/IMC IETP 123 Link to document.
- b. Equipment B DMC/IMC IETP 456 Link to document.

These documents are reviewed at the LSC and when there are any changes to the equipment. They are updated by the Technical Documentation manager.)

Configuration Management

12. Explain the processes and responsibilities for configuration management.

(Configuration is managed as per JSP 886 Volume 7 Part 8.12. The PT is the Post Design Services authority and therefore no modifications are to be carried out without approval. A Configuration Management Approvals Board has been established with the contractor and Front Line Command (FLC) to review any proposals.)

The Defence Logistics Support Chain Manual, has been archived.

For Logistics policy, please refer to the Defence Logistics Framework (DLF)

via www.defencegateway.mod.uk/

Complete Equipment Schedule

13. Describe the process for issuing Complete Equipment Schedule (CES) items.

(CES items are issued on initial deployment as per FLC instruction. If replacement CES items are required, the DESO will arrange a Task Issue (see paragraph 3) with FLC authority.)

Special Tools and Test Equipment (STTE)

14. Detail any STTE applicable to the PT's equipments and the processes employed to manage the STTE.

(Units are responsible for maintaining STTE at scaled level by following the demand process. The STTE applicable to this equipment is 1 x Test Equipment/Simulator held at Level 3 units.)

Equipment Failure Reporting

15. Detail the procedures for Equipment Failure Reporting and how the resultant action is managed.

(This equipment requires 100% equipment failure reporting. The unit must complete the appropriate form [AF G8267A/B, MOD Form 683, S2022a, LITS failure report] once the failure has been identified. This trend analysis is monitored by the contractor and presented to the PT in a monthly report.)

PROVISION AND STOCKHOLDINGS

Initial Provisioning

16. Detail project's Initial Provisioning Lists and supporting data for LogIS, including volumetric information and the process being undertaken to gather this information.

(The Initial Provisioning List for this equipment can be found here (link to IPL). This information is a deliverable within the contract and monthly meetings are held with the contractor to ensure compliance.)

NATO Codification

17. It is mandated that all items entering the Joint Support Chain must have an NSN. PT should provide details of any items not codified, and ongoing action to rectify.

(All items within this equipment are codified, the Supply Support manager is responsible for codifying any new items.)

18. Detail arrangements with other PTs regarding provision and management of items subject to multi-applicability.

(The following items have multi-applicability with other PTs:

a. Item A. Managed by this PT under Internal Business Agreement (IBA) 1234. PT1's requirement is qty 200 per year.

The Defence Logistics Support Chain Manual, has been archived. For Logistics policy, please refer to the Defence Logistics Framework (DLF) via www.defencegateway.mod.uk/

b. Item B. Managed by PT 2 under IBA 5678. This PT's requirement is 50 per year.)

Range and Scale

19. Detail the process undertaken when conducting Ranging & Scaling and the frequency of the activity.

(Ranging & Scaling was conducted in the manufacture stage of the project in conjunction with the SCO Modelling team and documented here (link to document). This is reviewed annually with the FLC and Contractor).

Re-Provisioning

20. The PT is to describe the Re-Provisioning process; the routine process of re-stocking items that have been consumed, by detailing procedures for: request for quotations, receiving and reviewing formal quotations and the creation of customer price lists.

(Any requirement for a quotation is highlighted to the commercial team and a range of quotes are gathered. These are passed to a panel consisting of the Supply Manager, ILS Manager and Commercial Manager to determine best Value for Money. The Commercial Manager then places the contract with the supplier.)

Order Administration

21. Detail the process of placing orders with suppliers including: amendment, diversion orders, progression and non-conformance.

(An order [DeForm 300] is raised and authorised by a Supply Team member with the appropriate delegation, this is confirmed by a member of the finance team and sent to the contractor. The contractor then responds with confirmation of acceptance. Any amendments follow the same process using an amendment order form [DeForm 301]. Diversion orders are managed as per Defcon 113 [MOD Form 199]. Order progression and non-conformance is a standing agenda item at the monthly meeting with the contractor.)

Invoicing

22. Detail the process of how payment is sought by the contractor and how invoices are processed and managed.

(The invoicing process is managed through P2P. The contractor raises the invoice and this is approved by the commercial officer, supply manager and finance officer before payment is authorised to the contractor.)

DEMAND PROCESSES

Demands

23. The PT is to detail the processes for placing and satisfying demands, ensuring consideration of the following circumstances:

The Defence Logistics Support Chain Manual, has been archived. For Logistics policy, please refer to the Defence Logistics Framework (DLF) via www.defencegateway.mod.uk/

a. Submission of Demands.

(All units submit demands as per JSP 886 using MJDI. Electronic Business Capability (EBC) which automatically relays this information to the contractor system for action.)

b. Special Instructions.

(For operational deployments, Special Operations Codes (SOC) are to be quoted on all demands (i.e. **00). Special Exercise Codes (SEC) are to be quoted on demands in support of specific training commitments, if authorised. If the unit requirement is to collect the equipment, authority must be given by the unit Chain of Command to do so and to categorise the demand as a Priority 05, as per JSP 886 Volume 3 Part 1. If authorised, the unit is to specify "Unit Collect" within the special instructions. Where an item is required on a specific day, the unit is to put "RDD Essential" within the special instructions and liaise with the DESO.)

c. Rejection of Demands.

(Demands will be rejected in accordance with EBC procedures. Any rejected demands will be sent to the DESO for follow up action.)

d. Referral of Demands.

(Referred demands are demands that do not enter the EBC process and are sent to the DESO to verify. The reasons for referred demands are:

- (1) Excess quantity.
- (2) Unit not entitled.)

e. **Demand Progress Enquiries.**

(Units are to use MJDI or contact the DESO for all demand enquiries.)

f. Cancellation/Amendment of Demands.

(If it is necessary to cancel or amend a demand, units are to use MJDI. EBC will inform the contractor system of any changes and provide response.)

g. Demand Transmission.

(Demands will be sent to and processed by the contractor using EBC, in accordance with the Standard Priority Code detailed in JSP 886, Volume 3, Part 1.)

h. Out of Hours.

(Units should contact the Out of Hours duty mobile (phone number) when urgent demand queries arise.)

The Defence Logistics Support Chain Manual, has been archived.

For Logistics policy, please refer to the Defence Logistics Framework (DLF)

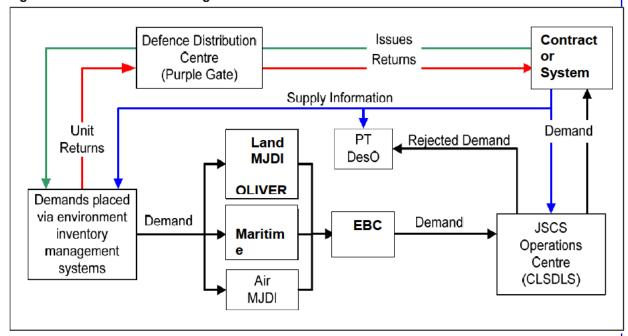
via www.defencegateway.mod.uk/

Supply Response.

(If the contractor is unable to satisfy the demand, the PT DESO will be notified and the PT will take ownership of the issue. EBC will provide the unit a Supply Response and the unit is to liaise with the PT DESO.)

i. **Demand Process.** Figure 5 below shows an example of a demand process using a CLS Model.

Figure 5 - Demand Process using a CLS Model



ISSUES

24. Provide processes for issuing equipment, ensuring details of the following circumstances:

Contractor Issues.

(The contractor will provide a Direct Supply (DS) service to demanding units via Purple Gate (Logistic Services Bicester) (ensure Point of Contact (POC) details are given). The contractor is affiliated to the Joint Supply Chain (JSC) within the contract as a Start and End Node as detailed in JSP 886 Volume 3 Part 3 – The Purple Gate. The contractor will deliver the item to Traffic Branch Log Svcs Bicester using the following address:

Traffic Branch
Building E1, E Site
DE&S Logistic Services Bicester
Graven Hill
BICESTER
Oxon OX25 2LD)

The Defence Logistics Support Chain Manual, has been archived. For Logistics policy, please refer to the Defence Logistics Framework (DLF) via www.defencegateway.mod.uk/

b. Part-Issues.

(If the contractor is unable to satisfy a demand in full, a part-issue will be sent. The contractor will quote a sequential delivery number on each Advanced Shipping Notice (EBC M3 Msg) and EBC notifies the demander of this event. The unit is to contact the DESO if there are any issues.)

c. Dues Out.

(If a demand cannot be satisfied in full, or a part issue is not acceptable, then the contractor notifies the unit electronically (EBC M5 msg) and the unit Is to contact the DESO if there are any issues. The contractor maintains 'Dues Out' information and updates the Forecast Delivery Date on a daily basis; this is shared with the DESO at bi-weekly meetings who informs units of the relevant information. Demand verification takes place every 3 months.)

25. **Task Issue/Loan Process.** Provide details of the processes used to satisfy Task Issues and Loans.

(Issue Orders will be used to issue initial equipment entitlements, Forward Repair Pools (FRP), tasked issues and other special requirements in accordance with direction from FLCs. Such issue orders will not utilise the CLSDLS/EBC system. Task Issues and Loans are manually recorded on an offline spreadsheet and reviewed monthly for loan returns.)

26. **Customer Focus.** Detail how customers can provide feedback to enable support improvement.

(Units are encouraged to make observations whether good or bad to enable support improvement. Units wishing to make observations, complaints or requests for change should use a copy of the Customer Observation Form (link to document), via the FLC Chain of Command, to the DESO.)

27. **Business Continuity.** Explain the business continuity procedures in place in the event of connectivity breakdown between contractor and PT/unit.

(Should connectivity from the unit to the contractor be broken, demand communication will be managed through fax between the contractor and Log Svcs. The contractor will use the unique demand reference to ensure there is no duplication.)

DISTRIBUTION AND CONSIGNMENT TRACKING

28. **Supply Chain Pipeline Times.** Detail the Supply Chain Pipeline times (SCPT) the contactor is to adhere to (PTs must make these SCPTs available to the contractor).

(The contractor is to comply with the Standard Priority System (SPS) CLS Supply Chain Pipeline Times as detailed in JSP 886 Volume 3 Part 1.)

29. **Consignment Tracking.** Explain the processes and tools used for consignment tracking including non-conformance reporting.

(All materiel routed through the JSC will be tracked using VITAL ensuring a full distribution audit trail.)

The Defence Logistics Support Chain Manual, has been archived. For Logistics policy, please refer to the Defence Logistics Framework (DLF) via www.defencegateway.mod.uk/

30. **Packaging and Dispatch.** Detail the packaging requirements and responsibilities for the equipment.

(The contractor is responsible for the packaging and labelling of equipment to a military standard as per DEFCON 129 and producing a Supply Issue Voucher (SIV) [AF G8614, D1200, MOD Form 650] to accompany the consignment. The SIV is available to the DESO by accessing the contractor system)

Provide process details for the following:

a. Package Labelling.

(The contractor is to use Package Label [DEFFORM 129J] and the Standard Priority Code Label [MOD Form 1800 Series] on all packages in accordance with JSP 886 Volume 3 Part 1 and they must be clearly marked with "for onward movement by air or surface" to the unit as per the address details on the given on the SIV. A Freight Movement Note [MOD Form 1142] or Dangerous Goods Freight Movement Note [MOD Form 1143], and where required, the associated Safety Data Sheet (SDS) must accompany consignments.)

b. Special Labels.

(Should the unit require special delivery procedures (as detailed in Section 5), the contractor is to attach an additional orange label to the package with the special phrase in accordance with JSP 886 Volume 3 Part 1.)

REVERSE SUPPLY CHAIN

31. **Declaration of Unit Surpluses.** The PT is to detail the process for requesting disposal and backloading instructions.

(Units holding surplus items request disposal instructions using their LogIS [AF G8621] which is forwarded to the contractor by EBC (Msg M9) or manual monthly stock report [G067]. The contractor will decide the disposal or backloading route and respond (EBC Msg M11). Disposal Restriction Codes provide the units instructions on disposal and return of items. These are reviewed annually to ensure accuracy.)

32. **Disposal of Surplus Stocks.** Detail the guidance regarding disposal of surplus stocks that must be adhered to.

(All materiel backloading is to be via the JSC. Stores not required are to be disposed of through the appropriate Disposal Services Authority (DSA) Marketing Agreement in accordance with JSP 886 Volume 3 Part 16.)

33. **Management of Repairables Items.** Describe the process and tools used to manage repairable items including the use of the Reverse Supply Chain ensuring the following situations are described:

a. Recall Notification.

(On receipt of a replacement demand for a repairable item, the appropriate form will be automatically issued by the LogIS [AF G8883, S331] and information sent to the contractor via EBC M10 Msg.)

The Defence Logistics Support Chain Manual, has been archived.

For Logistics policy, please refer to the Defence Logistics Framework (DLF)

via www.defencegateway.mod.uk/

b. Back Loading.

(Units are to ensure that carcasses are accurately recorded on LogIS as unserviceable and issued to the contractor. The carcass should be correctly packaged and labelled using the appropriate SPC Label [MOD Form 1800 Series] and marked 'For Onward Movement to contractor' to allow movement through the JSC. The following equipment has a Special to Contents Container (STC):

LRU A (NSN) – STC (NSN). The unit must ensure completion of the appropriate forms: [Freight Movement Note - MOD Form 1142, Dangerous Good Freight Movement Note – MOD Form 1143, Safety Data Sheets, Incident Report - MOD Form 683, Equipment Failure Report – AF G8267A/B,LITS failure report, S2022a AF G8883, S331.)

c. Movement Priority.

(The SPC for repairables through the Reverse Supply Chain (RSC) is SPC 13 for non-operational units. Higher priority can be negotiated for exceptional circumstances and operational units with the DESO and FLC.)

d. Direct Exchange.

(If unit collect is authorised, the carcass may be returned on collection and a direct exchange made. The unit is to liaise with the DESO who will arrange a collection/drop-off date with the contractor.)

e. Action By Contractor.

(On receipt of a repairable item the contractor must complete any receipting paperwork (AF G8883, S331) and update contractor LogIS to allow EBC to send M12 message confirming receipt to unit.)

f. Hastening Overdue return of Repairable Items.

(The contractor is to hasten units at monthly intervals for two months; the DESO is notified through a report on the third month for escalation through the FLC Chain of Command.)

g. Repair Plan.

(Repair quantities are recommended by the contractor to the Inventory Manager on a monthly basis. The Inventory Manager reviews the recommendation and authorises repair to commence. The contractor maintains repair records on contractor LogIS and repair activity is reviewed at a monthly meeting.)

h. **Classified Consignments.** Detail classified items and any specific security instructions that apply.

(The following equipments are of a classified nature and must be managed in accordance with JSP 440 – Defence Manual of Security:

(1) LRU B (NSN) – Cryptographic.

The Defence Logistics Support Chain Manual, has been archived.

For Logistics policy, please refer to the Defence Logistics Framework (DLF)

via www.defencegateway.mod.uk/

- (2) LRU C (NSN) Secret).
- i. **Discrepancies.** Describe the process undertaken for reporting and rectifying discrepancies.

(Any discrepancies are reported to the DESO for investigation and rectification [MOD Form 445]. The DESO records and manages all discrepancies in accordance with JSP 886 Volume 4 Part 1.)

DATA MANAGEMENT

34. **Supply Support Information Exchange.** Detail the sources of supply support information, how the data is exchanged and the regularity of exchanges.

(The Supply Support information for this equipment is held and managed by the contractor. The contractor passes Item Data Records and procurement information to the Inventory Manager on a monthly basis to allow MOD LogIS to be updated. The contractor records and monitors equipment usage, trend analysis and failure rates and reports this information to the PT in a monthly report. Any changes to technical specifications, NSN or alternative items are reported to PT immediately.)

35. **Item Data Record Upkeep.** Describe the process for updating Item Data Records on LogIS including responsibilities and regularity.

(It is the responsibility of the contractor to maintain Item Data Records on the contractor LogIS and to notify the equipment Inventory Manager in a monthly report. It is the Inventory Manager's responsibility to ensure MOD LogIS is coherent with the contractor system.)