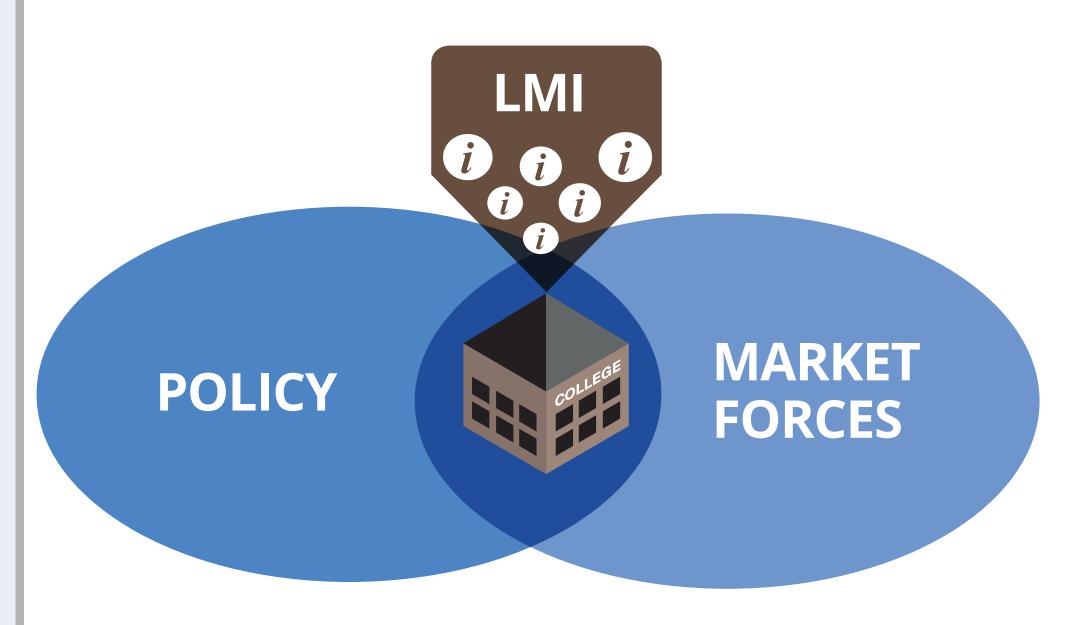


The Importance of Labour Market Intelligence (LMI) The UKCES Offer North East

www.gov.uk/ukces


Growing importance of labour market intelligence for colleges

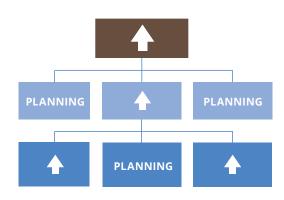





Applications of labour market intelligence







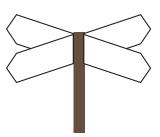




Business development







Careers information and advice

Sources of Information



Internal resources

Direct employer engagement

Curriculum panels

College CRM

Customer feedback





UK Commission Intelligence Products



UK Commission Employer Skills Survey

90,000 interviews

Employer investment in training and skills challenges

UK Commission Employer Perspectives Survey

18,000 interviews

Employer views and interaction with the external skills system

Working Futures

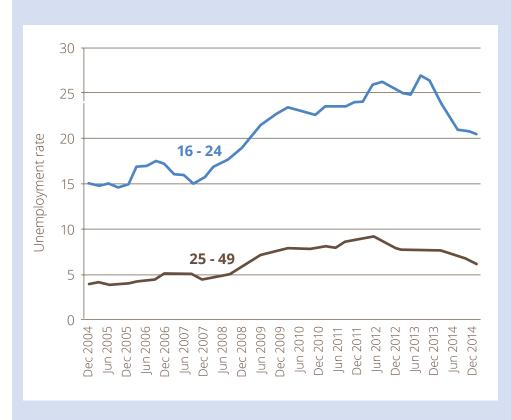
Labour market projections

Picture of UK employment, productivity, labour supply and skills for the next ten years

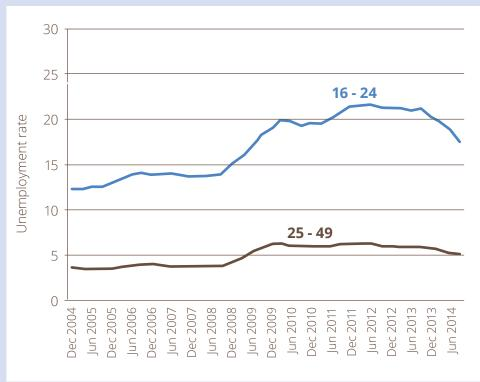
Youth unemployment in the North East



North East

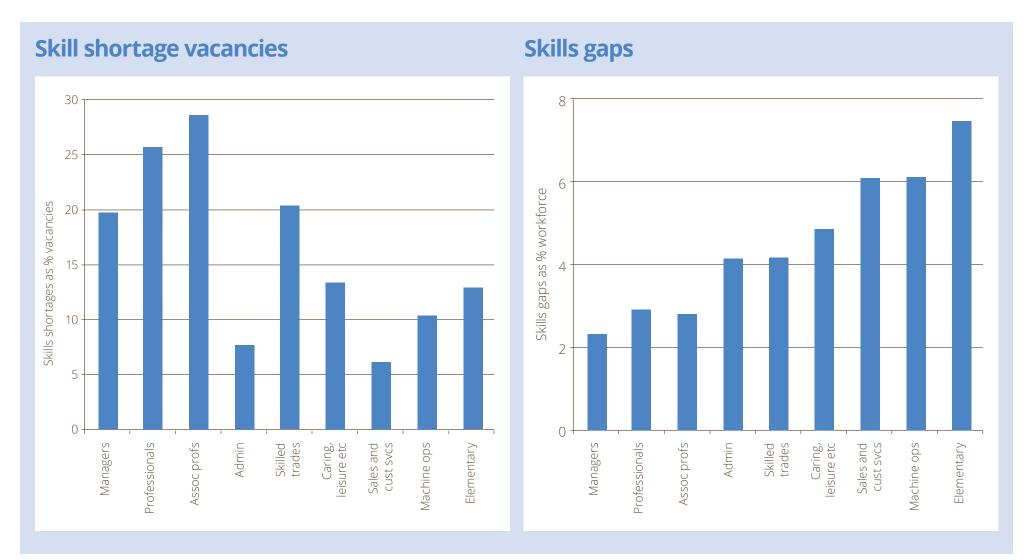


United Kingdom



Skills shortage vacancies and skills gaps mean workers without the right skills to do their jobs...

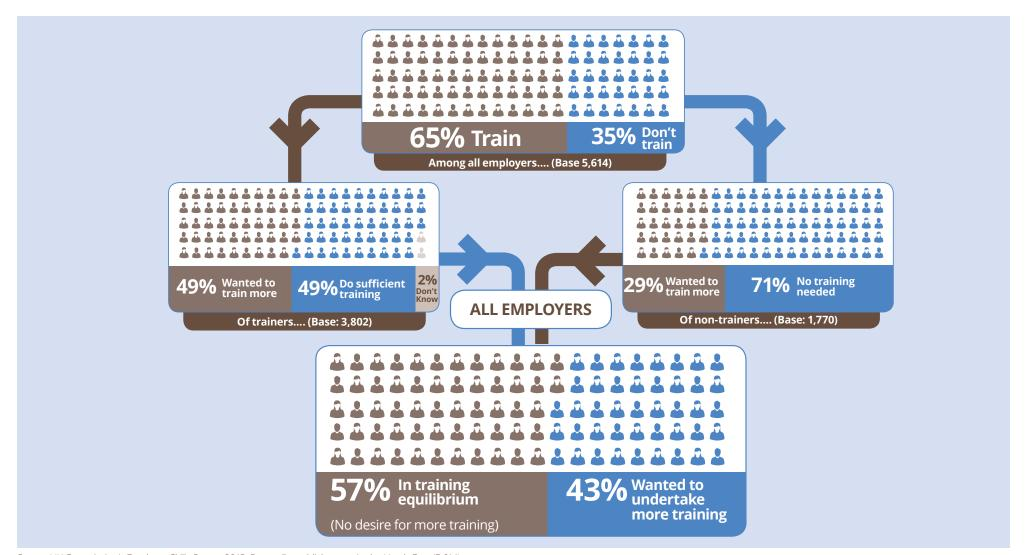




Source UK Commission's Employer Skills Survey 2013. Base- all establishments in the North East (5,614)

While skill mismatches remain, too many employers remain unmoved to invest more in skills



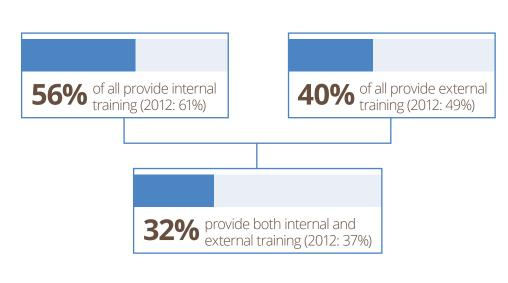


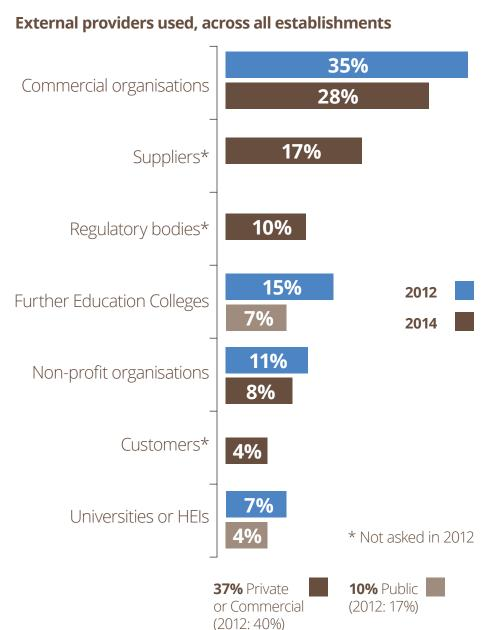
Source UK Commission's Employer Skills Survey 2013. Base- all establishments in the North East (5,614)

Internal training used more than external training









Source: UK Commission's Employer Perspectives Survey (2012/2014). Base: All North East (458/545).

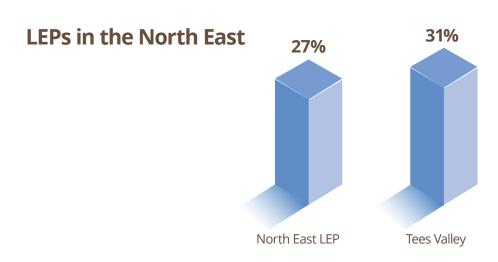
Recruitment of education leavers varies by both location and sector



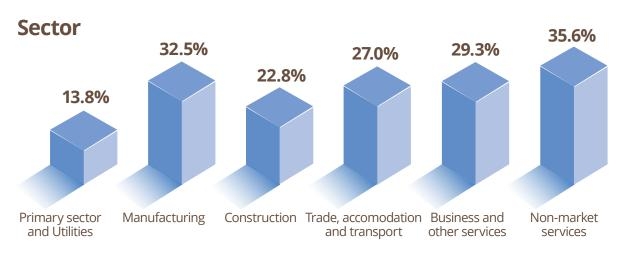


Of all establishments recruited education leavers

Base: All North East establishments (5,614)



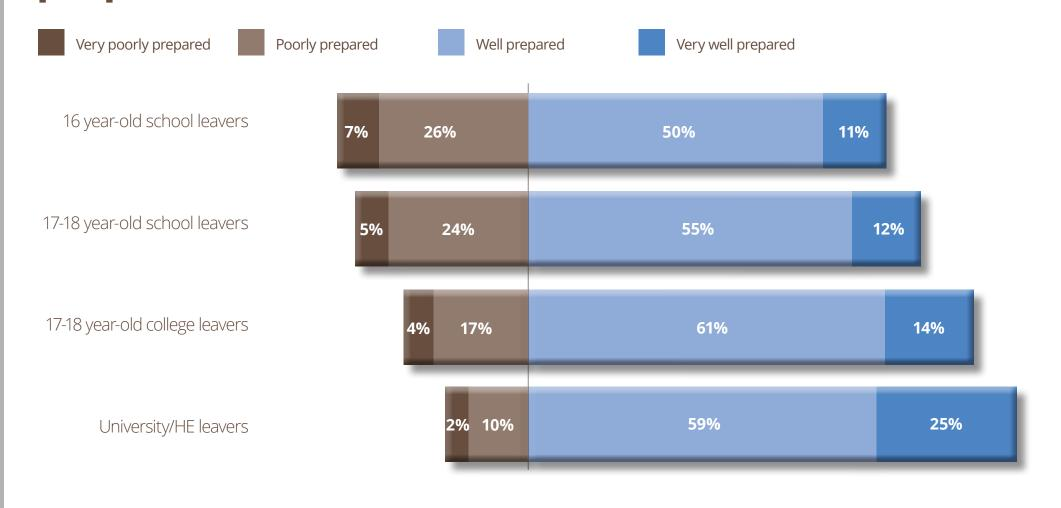
Base: All Establishments: in the North East - North East LEP (4,300), Tees Valley (1,314).



Base: All North East establishments: Primary (147), Manufacturing (403), Construction (295), Trade, Accomodation and Transport (2,292), Business (1,624), Non-Market Services (853).

Levels of recruitment of education leavers up from 2013, most considered prepared for work

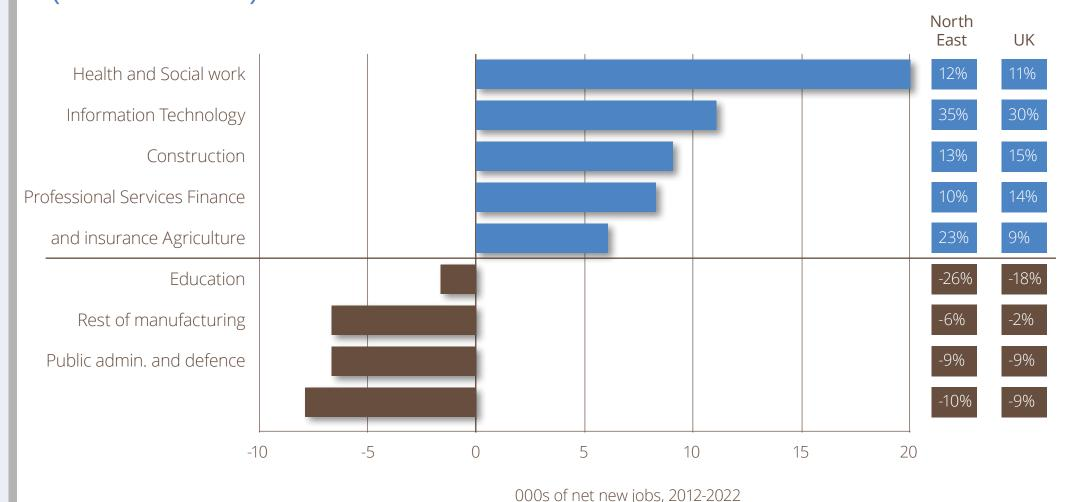




Where are the new jobs coming from? Projected industry growth, 2012-2022



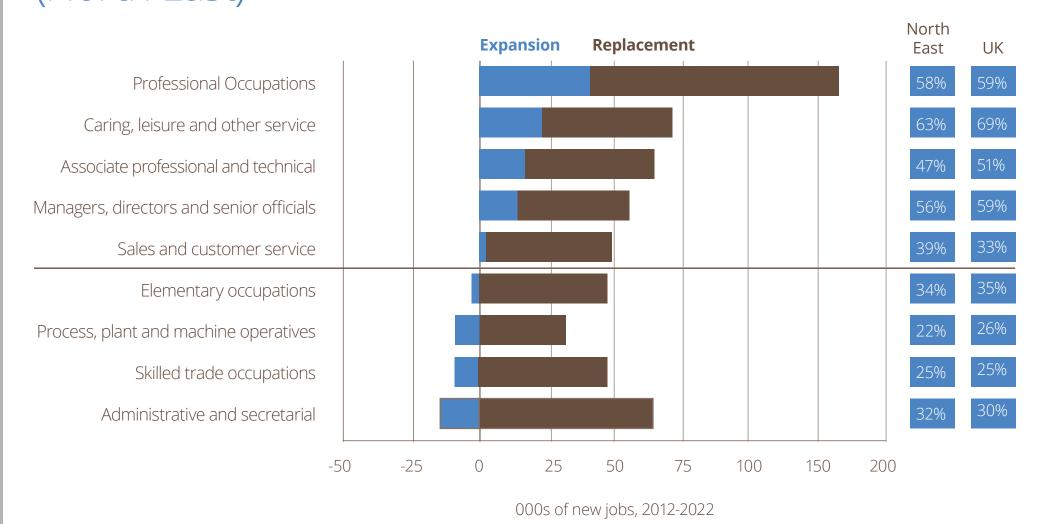
(North East)



What new workers will we need?



Projected occupation growth, 2012-2022 (North East)



LMI for All





- Open access LMI data portal
- Improves evidence base for careers decisions and strategic planning
- Places onus on third-parties to develop engaging interfaces
- Pilot is live now

Getting access



Employer Skills and Perspectives Surveys

- Open access via website to UK and regional reports, infographics and slide packs plus local data tables
- More information: employer.surveys@ukces.org.uk

Working Futures

- UK and regional reports available from www.gov.uk/government/publications/working-futures-2012-to-2022
- To find out more email: working.futures@ukces.org.uk

LMI for All

• More information: www.lmiforall.org.uk

LMI Network



- The LMI Network connects users of labour market information and supports them in sharing ideas and expertise.
- The LMI Network will be valuable for those who are responsible for analysing and using LMI such as: unemployment statistics, employer surveys, qualifications levels, pay rates, occupational and industrial make-up of an area.
- It's free of charge network that supports peer-to-peer learning and support between LMI users.

Join today at: www.tiny.cc/LMINetwork

The LMI Network will help it's members to:



- Share their expertise and experience
- Identify research collaboration opportunities
- Share advice on technical issues, definitions and
- Methodological problems; and
- Signpost each other to reports, findings and events of interest.