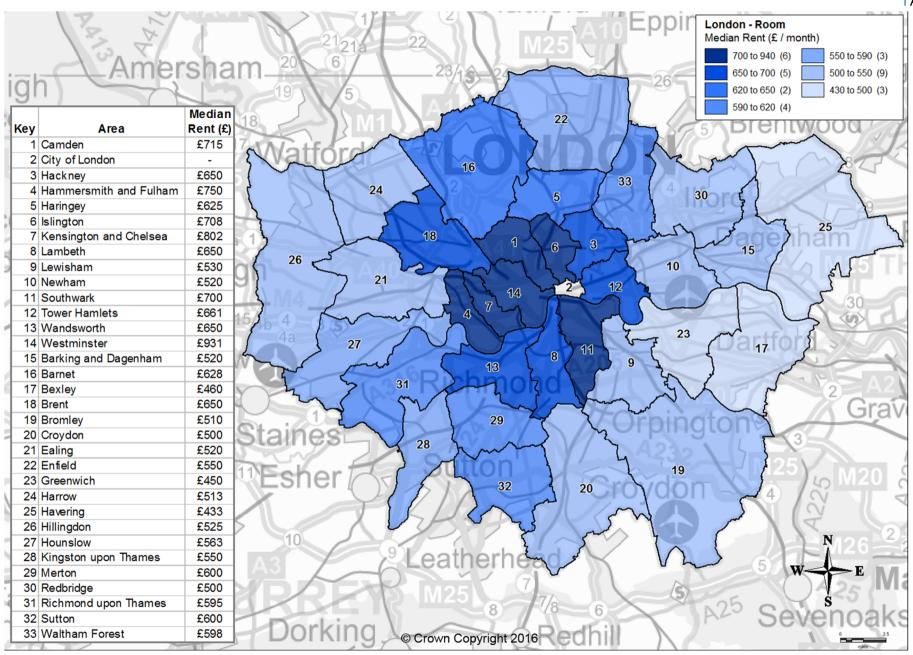
Private Rental Market Statistics, 'Room' monthly rents recorded between 1 April 2015 and 31 March 2016 for London





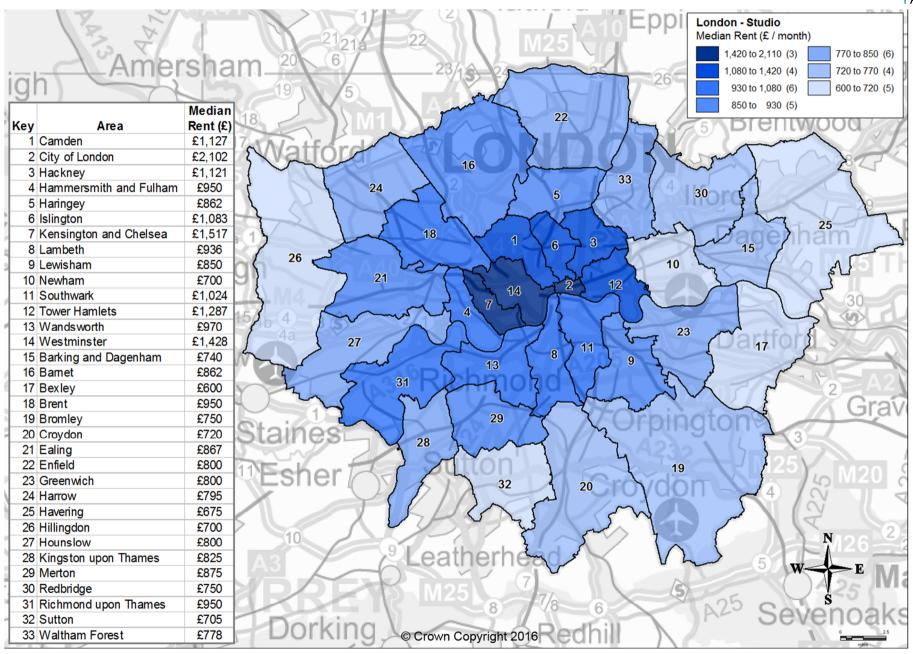
Statistics derived from fewer than 5 observations have been suppressed and denoted by '-'.

The data used to generate these statistics are based on a sample of rental information, collected by Rent Officers from landlords and letting agents.

The composition of this sample changes over time therefore any differences in median rent may be due to differences in the sample rather than true changes in the rental market. The full range of statistics and methodology can be found on GOV.UK.

Private Rental Market Statistics, 'Studio' monthly rents recorded between 1 April 2015 and 31 March 2016 for London



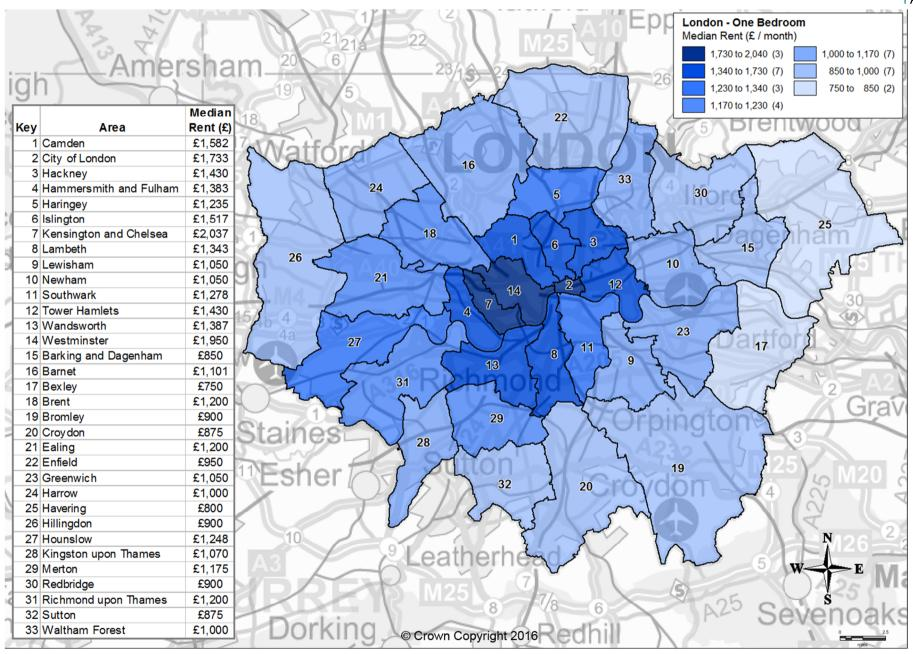


Statistics derived from fewer than 5 observations have been suppressed and denoted by '-'.

The data used to generate these statistics are based on a sample of rental information, collected by Rent Officers from landlords and letting agents. The composition of this sample changes over time therefore any differences in median rent may be due to differences in the sample rather than true changes in the rental market. The full range of statistics and methodology can be found on GOV.UK.

Private Rental Market Statistics, 'One Bedroom' monthly rents recorded between 1 April 2015 and 31 March 2016 for London





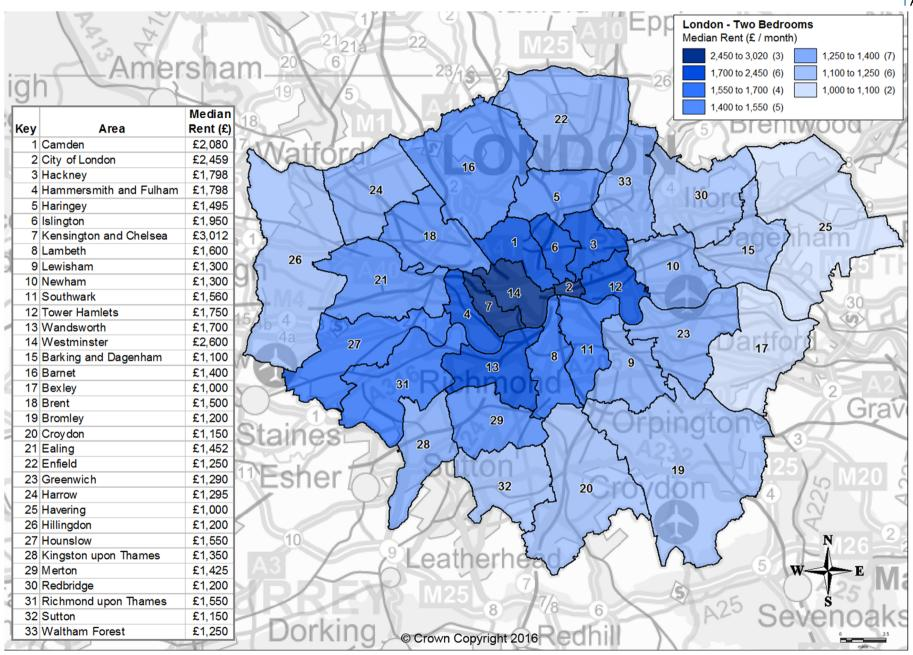
Statistics derived from fewer than 5 observations have been suppressed and denoted by '-'.

The data used to generate these statistics are based on a sample of rental information, collected by Rent Officers from landlords and letting agents.

The composition of this sample changes over time therefore any differences in median rent may be due to differences in the sample rather than true changes in the rental market. The full range of statistics and methodology can be found on GOV.UK.

Private Rental Market Statistics, 'Two Bedrooms' monthly rents recorded between 1 April 2015 and 31 March 2016 for London





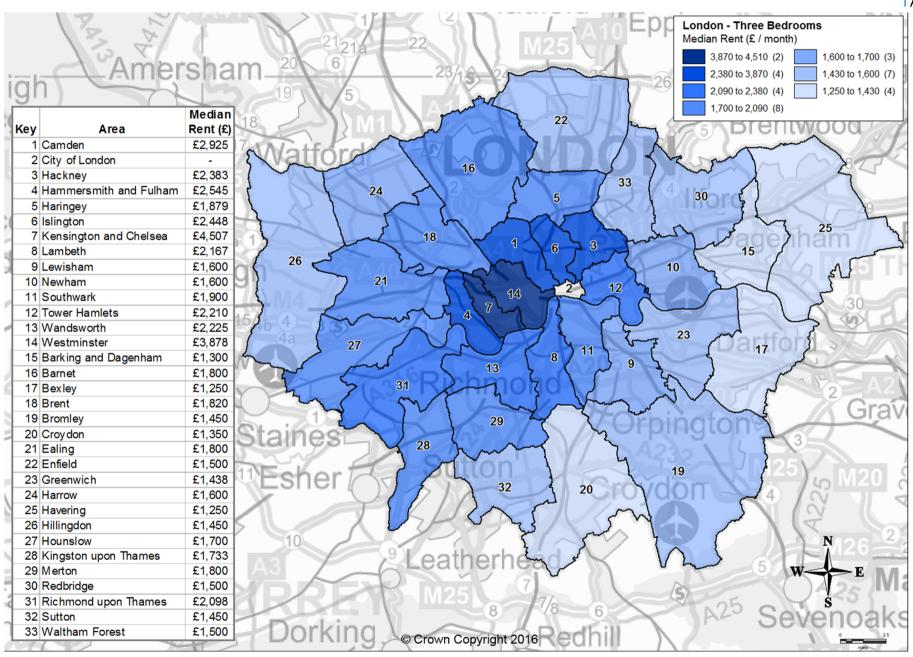
Statistics derived from fewer than 5 observations have been suppressed and denoted by '-'.

The data used to generate these statistics are based on a sample of rental information, collected by Rent Officers from landlords and letting agents.

The composition of this sample changes over time therefore any differences in median rent may be due to differences in the sample rather than true changes in the rental market. The full range of statistics and methodology can be found on GOV.UK

Private Rental Market Statistics, 'Three Bedrooms' monthly rents recorded between 1 April 2015 and 31 March 2016 for London



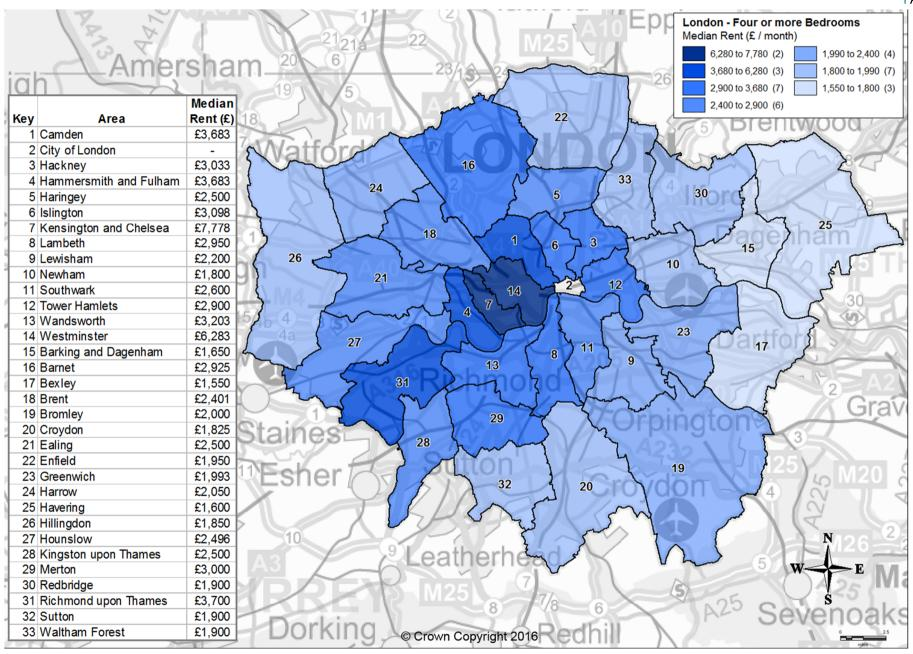


Statistics derived from fewer than 5 observations have been suppressed and denoted by '-'.

The data used to generate these statistics are based on a sample of rental information, collected by Rent Officers from landlords and letting agents. The composition of this sample changes over time therefore any differences in median rent may be due to differences in the sample rather than true changes in the rental market. The full range of statistics and methodology can be found on GOV.UK.

Private Rental Market Statistics, 'Four or more Bedrooms' monthly rents recorded between 1 April 2015 and 31 March 2016 for London





Statistics derived from fewer than 5 observations have been suppressed and denoted by '-'.

The data used to generate these statistics are based on a sample of rental information, collected by Rent Officers from landlords and letting agents. The composition of this sample changes over time therefore any differences in median rent may be due to differences in the sample rather than true changes in the rental market. The full range of statistics and methodology can be found on GOV.UK.