

2 October 2014

Issued By:

Defence Statistics (Health) Abbey Wood (North) Oak 0 West #6028 Bristol BS34 8JH

Enquiries

Press Office: 020 721 83253

Statistical Enquiries: Head of Health Tel: 03067984423 Fax: 0117 9319632 DefStrat-Stat-Health-PQ-FOI@mod.uk

Internet:

https://www.gov.uk/ government/organisations/ ministry-of-defence/ about/statistics

Feedback is Welcome

If you have any comments or questions about this publication or about Defence Statistics in general, you can contact us as follows:

E-mail:

DefStrat-Stat-Enquiries-Mailbox@mod.uk

Would you like to be added to our contact list, so that we can inform you about updates to these statistics and consult you if we are thinking of making changes? You can subscribe to updates by emailing: <u>DefStrat-Stat-Health-PQ-FOI@mod.uk</u>

Monthly Op HERRICK UK Patient Treatment Statistics: RCDM and DMRC Headley Court 8 October 2007 – 31 August 2014

INTRODUCTION

1. This report provides statistical information on UK Armed Forces and Civilian personnel returned to the UK from Op HERRICK as a result of an injury or illness who have been treated at the Royal Centre for Defence Medicine (RCDM) and/or the Defence Medical Rehabilitation Centre (DMRC) Headley Court. This report covers the time period 8 October 2007 – 31 August 2014.

2. This report has been provided in response to a number of requests for information about the number of UK Service Personnel injured on Op HERRICK that are subsequently receiving treatment in hospital at RCDM or receiving rehabilitation at DMRC, Headley Court. Publishing this information monthly provides accurate and timely information to interested parties.

KEY POINTS

3. During the period 8 October 2007 to 31 August 2014 the total number of new patients treated at RCDM or DMRC for injuries or illnesses sustained on Op HERRICK was 3,152 and 1,355 respectively.

4. In **August 2014** there were 118 patients from Op HERRICK treated at either RCDM or DMRC (89 were Battle Injuries, 13 were Non Battle Injuries and 16 were Natural Causes). Of these, 15 were new patients who had not previously been treated at RCDM or DMRC for their injury or illness (six were Battle Injuries, four were Non Battle Injuries and five were for Natural Causes).

5. The number of UK Armed Forces and civilian Personnel who were receiving treatment for the first time at RCDM or DMRC as a result of an injury or illness sustained on Operations in Afghanistan peaked in July 2009 and July 2010, at 105 and 103 respectively. This coincides with periods of high operational intensity.

6. The number of UK personnel receiving treatment for the first time at RCDM or DMRC began to fall from July 2010. This was largely due to a reduction in operational tempo of UK Service personnel as responsibility for security transitions to the Afghanistan National Security Force (ANSF), and a reduction in the numbers of UK Service personnel deploying to Afghanistan.

7. The number of UK personnel receiving treatment at RCDM or DMRC as a result of an injury or illness sustained on Operations in Afghanistan represents the numbers of patients requiring long-term treatment coupled with new patients. These numbers peaked in 2010 and has remained high due to the long-term treatment required by patients injured in periods of high operational intensity.

DATA, DEFINITIONS AND METHODS

8. Data are compiled by Defence Statistics from the Defence Patient Tracking System (DPTS) which commenced on 8 October 2007. The DPTS was set up to enable the capture of tracking data for aeromedically evacuated patients at the place where healthcare is being delivered along the care pathway. Patients receiving treatment that were aeromedically evacuated prior to this date may not be included. Since October 2008, the figures presented include Armed Forces personnel that have returned on routine flights and subsequently been referred to DMRC for an operational-related injury or illness.

9. The DPTS is not a medical or welfare record system; medical records are held on the Defence Medical Information Capability Programme; welfare records are held in single Service welfare databases. The DPTS is not an authoritative record of personnel and demographic details, these details are held on Joint Personnel Administration system.

10. The DPTS is a live system that is constantly being updated. Data for 2013/14 and 2014/15 are provisional and subject to change. Data for 2007/08 - 2012/13 have been finalised and are no longer provisional. The data for this report was extracted on 22 September 2014. Any amendments since the last release have been highlighted by an 'r'.

11. In many cases totals presented within tables will be less than the sum of their parts. This is for a number of reasons:

- Patients may be treated as an in-patient and as an out-patient (or also as a residential patient at DMRC) within the same location during the same time period. However, these patients will only be counted once in 'All RCDM' and 'All DMRC' totals within each time period.
- Patients may be treated at both RCDM and DMRC within the same time period. However, these patients will only be counted once in the 'Number of patients seen at RCDM & DMRC' totals within each time period.
- Patients may receive treatment at RCDM or DMRC that lasts longer than one month. These patients will appear in the tables for each month that they are at that location but will only appear once in the overall total for the whole time period.
- Patients may attend both RCDM and DMRC for their injury or illness. New patients are counted within the time period that they attended their first appointment at either of these locations. For example, during February 2012 there was one patient from Op HERRICK treated for the first time at RCDM for a Non Battle Injury (Annex A). This patient, however, was first treated at DMRC prior to February 2012. Therefore they are not accounted for in the 'New patients at RCDM or DMRC' in February 2012 but appear in the 'New patients at RCDM' figure for a Non Battle Injury in February 2012.

12. These statistics do not represent patient burden at RCDM or DMRC since they only include patients returned from deployment in Op HERRICK. These statistics do not represent numbers treated at any point in time, they only provide the numbers treated during a given month or year.

13. These statistics currently include RCDM and DMRC patients as these are the main facilities for treatment for patients aeromedically evacuated from theatre.

14. Since 2001, the Royal Centre for Defence Medicine (RCDM), based at the University Hospital Birmingham Foundation Trust (UHBFT), has been the main receiving unit for military casualties evacuated from an operational theatre. In the Birmingham area, military patients can benefit from the concentration of five specialist hospitals (including the Queen Elizabeth Hospital) to receive the appropriate treatment. The Queen Elizabeth Hospital is at the leading edge in the medical care of the most common types of injuries (e.g. polytrauma) our casualties sustain, and the majority of casualties will be treated there, but others may be transferred to another hospital (in Birmingham or elsewhere) if that is where the best medical care can be given.

15. If military patients require further rehabilitation care following initial hospital treatment, they may be referred to the Defence Medical Rehabilitation Centre (DMRC) at Headley Court in Surrey, which provides advanced rehabilitation and includes inpatient facilities. Less serious cases may go on to one of MOD's 15 Regional Rehabilitation Units (RRUs) in the UK and Germany, which provide accessible, regionally based assessment and treatment, including physiotherapy and group rehabilitation facilities. Treatment statistics for the RRUs are not included in this report.

16. Operation HERRICK is the name for UK operations in Afghanistan which started in April 2006. UK Forces are deployed to Afghanistan in support of the UN authorised, NATO led International Security Assistance Force (ISAF) mission.

FINDINGS

17. **Table 1** presents the number of Op HERRICK patients treated at the Royal Centre for Defence Medicine (RCDM) and the Defence Medical Rehabilitation Centre Headley Court (DMRC) during the time period 8 October 2007 – 31 August 2014. Treatment statistics for 2007/08 (8 October 2007 – 31 March 2008) and 2008/09 to 2013/14 are presented annually with detailed monthly breakdowns presented at **Annex A**. Treatment Statistics for 2014/15 (1 April 2014 - 31 August 2014) are presented by month.

Table 1: Op HERRICK patients ¹	receiving treatment at Royal	Centre for Defence Medicine and
Defence Medical Rehabilitation C		

			OM Birmingh	am ²		DMRC Hea	dley Court ²		No. of patients		New Patients ³	
Financial Year	Injury Class ⁴	All RCDM Afghanistan	In-Patient	Out-patient	All DMRC Afghanistan	In-Patient	Out-patient	Residential Patient	seen at RCDM and/or DMRC	RCDM or DMRC	RCDM	DMRC
October 07 - 31 March 08	All	166	125	64	115	55	62	45	256	149	143	27
	Battle Injury	70	57	25	84	45	44	31	132	58	56	23
	Non Battle Injury	56	35	29	30	10	17	13	83	52	48	
	Natural Causes	40	33	10	1	0	1	1	41	39	39	
008/09	All	540	385	299	211	107	135	74	643	493	477	11
	Battle Injury	217	184	110	163	99	97	55	284	180	177	9
	Non Battle Injury	168	79	130 59	42 6	8	32	16 3	199	159	149	2
2009/10	Natural Causes	155	122			0	6		160	154	151	
009/10	All Battle Injury	872 453	645 389	416 157	438 368	207 197	396 331	118 93	1,029 564	773 394	751 391	29 24
Non	Non Battle Injury	453	389	157	368	197	54	93 21	270	210	195	24
	Natural Cause	183	135	91	12	1	11	4	195	169	165	-
010/11	All	853	616	412	655	262	613	170	1,146	722	676	36
010/11	Battle Injury	480	398	206	551	253	513	140	700	361	341	30
	Non Battle Injury	196	95	126	82	6	78	26	256	190	169	4
	Natural Cause	177	123	80	22	3	22	4	190	171	166	1
011/12	All	632	477	310	614	248	590	160	994	497	451	23
	Battle Injury	350	272	186	524	245	504	127	635	221	198	18
	Non Battle Injury	117	72	71	68	2	66	24	173	113	97	3
	Natural Cause	165	133	53	22	1	20	9	186	163	156	
2012/13	All	537	394	243	587	235	559	155	915	451	398	19
	Battle Injury	281	217	130	493	226	471	128	587	195	170	14
	Non Battle Injury	117	73	66	67	8	61	23	166	116	97	3
	Natural Cause	139	104	47	27	1	27	4	162	140	131	1
2013/14	All	281	207	142	447	196	425	114	625	241	195	9
	Battle Injury	113	87	61	355	186	339	77	377	61	43	5
	Non Battle Injury	88	54	48	63	9	58	27	140	98	78	3
	Natural Cause	80	66	33	29	1	28	10	108	82	74	1
014/15	All	103	60	58	249	105	231	33	318	82	61	3
	Battle Injury	40	21	24	197	96	184	18	208	23	9	2
	Non Battle Injury Natural Cause	36 27	19 20	24 10	33 19	7	28 19	9 6	64 46	34 25	31 21	
vpr-14	All Battle Injury	27 11	20 7	9 5	144 119	68 64	121 102	12 7	169 126	20 3	14 1	
	Non Battle Injury	10	, 8	3	113	3	12	3	28	11	9	
	Natural Causes	6	5	1	8	1	7	2	15	6	4	
lay-14	All	26	13	15	124	59	108	7	150	18	14	
	Battle Injury	3	2	1	105	56	93	4	108	2	0	
	Non Battle Injury	15	6	10	10	2	7	2	25	12	11	
	Natural Causes	8	5	4	9	1	8	1	17	4	3	
un-14	All	18	7	13	136	67	120	7	150	15	7	1
	Battle Injury	777	3	5 5	115	63	105	3	118	8	1	
	Non Battle Injury Natural Causes	4	3	5	15 6	3 1	11 4	2 2	22 10	3	3 3	
.1.4.4	All	31	14	17	107	55	89	11		14	13	
ul-14	All Battle Injury	31 16	14	17	107	5 5	89 71	11 4	130 92	14	13 3	
	Non Battle Injury	8	3	5	04 14	3	11	4	92 22	4	4	
	Natural Causes	7	6	1	9	1	7	3	16	6	6	
lug-14	All	26	16	10	94	43	80	6	118	15	13	
	Battle Injury	14	9	5	77	37	68	4	89	6	4	
	Non Battle Injury	5	2	3	8	4	4	1	13	4	4	
	Natural Causes	7	5	2	9	2	8	1	16	5	5	

Source: Defence Patient Tracking System (DPTS)

1. Patients include Naval Service Personnel, Army Personnel including those from the Gibraltar Regiment, RAF Personnel, Reservists and UK Civilians. These exclude Other Nations Service Personnel.

2. An in-patient is a patient that has been admitted and allocated a ward bed. A residential patient is a patient that is on a three week rehab course; they are not allocated a ward bed, but reside in dormitory style accommodation. An outpatient is a non-resident patient attending RCDM or DMRC for treatment.

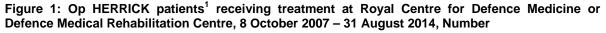
3. Patients treated at RCDM and or DMRC are considered new patients during the time period that they are first treated at these locations within their care pathway. For example, a patient treated for the first time at RCDM in January 2010 and subsequently treated for the first time at DMRC in March 2010 for the same injury/illness will be included in the January 2010 New patients figures under 'RCDM or DMRC' only

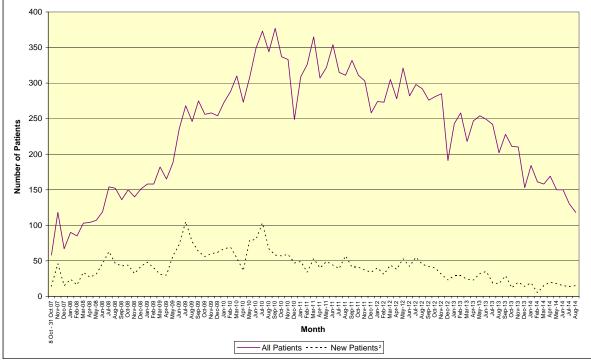
4. A battle injury includes those wounded as a result of hostile action. This includes injuries sustained whilst avoiding direct and indirect fire. A non-battle injury is any injury that is not caused by a hostile act and includes any accidental injuries such as sports injuries, road traffic accidents etc. Natural cause includes illness, disease and pregnancy. The distinctions between Battle Injury, Non Battle Injury and Natural cause have been validated against operational casualty data where possible (Annex B).

18. During the period 8 October 2007 to 31 August 2014 the number of patients from Op HERRICK treated at RCDM was 3,218. This figure includes patients who received treatment prior to the start of the Defence Patient Tracking System (DPTS) which commenced on 8 October 2007. Of these 3,152 were new patients who had not been treated at RCDM for their injury or illness prior to 8 October 2007.

19. During the period 8 October 2007 to 31 August 2014 the number of patients from Op HERRICK treated at DMRC was 1,464. This figure includes patients who received treatment prior to the start of the Defence Patient Tracking System (DPTS) which commenced on 8 October 2007. Of these 1,355 were new patients who had not been treated at DMRC for their injury or illness prior to 8 October 2007.

20. **Figure 1** presents the number of Op HERRICK patients treated at the Royal Centre for Defence Medicine (RCDM) and the Defence Medical Rehabilitation Centre Headley Court (DMRC) during the time period 8 October 2007 – 31 August 2014 by month.





Source: Defence Patient Tracking System (DPTS)

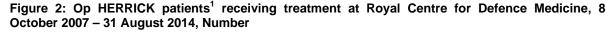
1. Patients include Naval Service Personnel, Army Personnel including those from the Gibraltar Regiment, RAF Personnel, Reservists and UK Civilians. These exclude Other Nations Service Personnel.

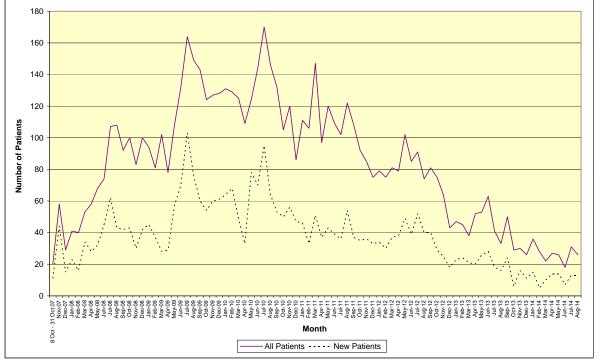
2. Patients treated at RCDM and or DMRC are considered new patients during the time period that they are first treated at these locations within their care pathway. For example, a patient treated for the first time at RCDM in January 2010 and subsequently treated for the first time at DMRC in March 2010 for the same injury/illness will be included in the January 2010 New patients figures under 'RCDM or DMRC' only

21. The number of UK Armed Forces and civilian Personnel who were receiving treatment for the first time (New Patients) at RCDM or DMRC as a result of an injury or illness sustained on Operations in Afghanistan peaked in summer 2009 and summer 2010. This coincides with periods of high operational intensity. The number of UK personnel receiving treatment for the first time at RCDM or DMRC began to fall from July 2010. This was largely due to a reduction in operational tempo of UK Service personnel as responsibility for security transitions to the Afghanistan National Security Force (ANSF), and a reduction in the numbers of UK Service personnel deploying to Afghanistan.

22. The number of UK personnel who were receiving treatment at RCDM or DMRC as a result of an injury or illness sustained on Operations in Afghanistan represents the numbers of patients requiring long-term treatment coupled with new patients (All Patients). These numbers peaked in 2010 and 2011 (rather than in 2009 and 2010) due to the long-term treatment required by patients injured in periods of high operational intensity. The dips seen in the data around December each year represent the drop in patients being treated around the festive period. Fewer clinics are run and patients who wish to, and are able to, spend time with their family are discharged over this period.

23. **Figure 2** presents the number of Op HERRICK patients treated at the Royal Centre for Defence Medicine (RCDM) during the time period 8 October 2007 – 31 August 2014 by month.





Source: Defence Patient Tracking System (DPTS)

1. Patients include Naval Service Personnel, Army Personnel including those from the Gibraltar Regiment, RAF Personnel, Reservists and UK Civilians. These exclude Other Nations Service Personnel.

24. The number of UK Armed Forces and civilian Personnel who were receiving treatment for the first time (New Patients) at RCDM as a result of an injury or illness sustained on Operations in Afghanistan peaked in summer 2009 and summer 2010. This coincides with periods of high operational intensity. The number of UK personnel receiving treatment for the first time at RCDM began to fall from July 2010. This was largely due to a reduction in operational tempo of UK Service personnel as responsibility for security transitioned to the Afghanistan National Security Force (ANSF), and a reduction in the numbers of UK Service personnel deploying to Afghanistan.

25. **Figure 3** presents the number of Op HERRICK patients treated at the Defence Medical Rehabilitation Centre Headley Court (DMRC) during the time period 8 October 2007 – 31 August 2014 month.

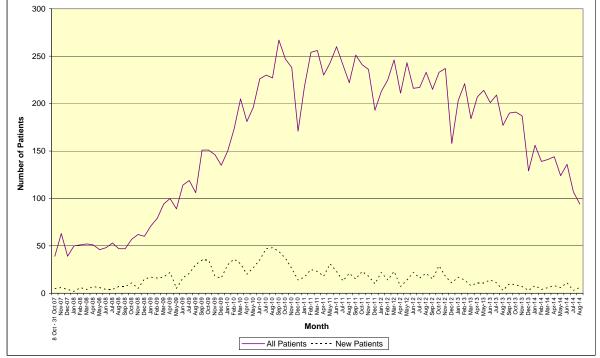


Figure 3: Op HERRICK patients¹ receiving treatment at Defence Medical Rehabilitation Centre, 8 October 2007 – 31 August 2014, Number

Source: Defence Patient Tracking System (DPTS)

1. Patients include Naval Service Personnel, Army Personnel including those from the Gibraltar Regiment, RAF Personnel, Reservists and UK Civilians. These exclude Other Nations Service Personnel.

26. The number of UK Armed Forces and civilian Personnel who were receiving treatment for the first time (New Patients) at DMRC as a result of an injury or illness sustained on Operations in Afghanistan peaked in summer 2010 despite the peak in Operations in 2009 and 2010. This is because the majority of patients were treated at RCDM before being referred to DMRC. The number of new patients reduced in the later half of 2010 but then remained stable until January 2013. From January 2013 onwards the number of patients treated has declined.

27. The number of UK personnel who were receiving treatment at DMRC as a result of an injury or illness sustained on Operations in Afghanistan represents the numbers of patients requiring long-term treatment coupled with new patients (All Patients). The number of patients receiving treatment peaked in September 2010 and has remained high due to the long-term treatment required by patients injured in periods of high operational intensity. From January 2013 the numbers of patients receiving treatment started to decline. The dips seen in the data around December each year represent the drop in patients being treated around the festive period. Fewer clinics are run and patients who wish to, and are able to, spend time with their family are discharged over this period.

ANNEX A

Table A1: Op HERRICK patients ¹ receiving treatment at RCDM and DMRC by month, 8 October 2007
- 31 March 2008, Number

		RC	DM Birmingh	am ²		DMRC Hea	dley Court ²		No. of patients		lew Patients ³	
Financial Year	Injury Class⁴	All RCDM Afghanistan	In-Patient	Out-patient	All DMRC Afghanistan	In-Patient	Out-patient	Residential Patient	seen at RCDM and/or DMRC	RCDM or DMRC	RCDM	DMRC
8 October 07 - 31 March 08	All	166	125	64	115	55	62	45	256	149	143	27
	Battle Injury	70	57	25	84	45	44	31	132	58	56	23
	Non Battle Injury	56	35	29	30	10	17	13	83	52	48	4
	Natural Causes	40	33	10	1	0	1	1	41	39	39	0
8 Oct - 31 Oct 07	All	20	12	10	39	12	12	15	58	14	11	5
	Battle Injury	6	4	3	28	11	6	11	33	2	2	3
	Non Battle Injury	10	5	6	11	1	6	4	21	8	5	2
	Natural Causes	4	3	1	0	0	0	0	4	4	4	0
Nov-07	All	58	42	16	63	32	12	21	118	46	44	6
	Battle Injury	28	21	7	44	27	6	13	69	21	21	5
	Non Battle Injury	17	12	5	18	5	5	8	35	14	12	1
	Natural Causes	13	9	4	1	0	1	0	14	11	11	0
Dec-07	All	29	20	10	39	21	7	11	67	15	15	4
	Battle Injury	16	13	4	26	16	5	5	41	7	7	4
	Non Battle Injury	8	3	5	13	5	2	6	21	4	4	0
	Natural Causes	5	4	1	0	0	0	0	5	4	4	0
Jan-08	All	41	26	16	50	21	19	10	90	24	23	2
	Battle Injury	20	15	5	40	19	14	7	59	10	9	2
	Non Battle Injury	13	6	8	9	2	4	3	22	7	7	0
	Natural Causes	8	5	3	1	0	1	0	9	7	7	0
Feb-08	All	40	27	16	51	22	16	16	85	16	16	6
	Battle Injury	23	16	9	43	21	12	13	60	6	6	5
	Non Battle Injury	11	6	6	7	1	4	2	18	7	7	1
	Natural Causes	6	5	1	1	0	0	1	7	3	3	0
Mar-08	All	53	37	18	52	18	20	15	103	34	34	4
	Battle Injury	24	19	7	45	18	17	11	67	12	11	4
	Non Battle Injury	17	8	9	7	0	3	4	24	12	13	0
	Natural Causes	12	10	2	0	0	0	0	12	10	10	C

Source: Defence Patient Tracking System (DPTS)

 Patients include Naval Service Personnel, Army Personnel including those from the Gibraltar Regiment, RAF Personnel, Reservists and UK Civilians. These exclude Other Nations Service Personnel.

- 3. Patients treated at RCDM and or DMRC are considered new patients during the time period that they are first treated at these locations within their care pathway. For example, a patient treated for the first time at RCDM in January 2010 and subsequently treated for the first time at DMRC in March 2010 for the same injury/illness will be included in the January 2010 New patients figures under 'RCDM or DMRC' only
- 4. A battle injury includes those wounded as a result of hostile action. This includes injuries sustained whilst avoiding direct and indirect fire. A non-battle injury is any injury that is not caused by a hostile act and includes any accidental injuries such as sports injuries, road traffic accidents etc. Natural cause includes illness, disease and pregnancy. The distinctions between Battle Injury, Non Battle Injury and Natural cause have been validated against operational casualty data where possible (Annex B).

			DM Birmingh	am²		DMRC Hea	dley Court ²		No. of patients		lew Patients ³	
Financial Year	Injury Class ⁴	All RCDM Afghanistan	In-Patient	Out-patient	All DMRC Afghanistan	In-Patient	Out-patient	Residential Patient	seen at RCDM and/or DMRC	RCDM or DMRC	RCDM	DMRC
April 08 - 31 March 09	All	540	385	299	211	107	135	74	643	493	477	110
	Battle Injury	217	184	110	163	99	97	55	284	180	177	9
	Non Battle Injury	168	79	130	42	8	32	16	199	159	149	2
	Natural Causes	155	122	59	6	0	6	3	160	154	151	
pr-08	All	58	34	27	51	27	15	12	104	27	28	
	Battle Injury	27	17	11	44	26	11	10	67	5	5	
	Non Battle Injury Natural Causes	18 13	8 9	12 4	7	1 0	4 0	2 0	24 13	11 11	12 11	
lay-08	All	68	33	38	46	23	13	10	107	31	32	
	Battle Injury	26	15	13	38	22	9	7	59	8	9	
	Non Battle Injury	29	11	18	7	1	3	3	34	14	14	
	Natural Causes	13	7	7	1	0	1	0	14	9	9	
Jun-08	All Battle Injury	74 25	38 12	39 14	48 40	20 18	11 9	17 13	119 62	46 7	45 7	
	Non Battle Injury	26	12	14	40	2	2	4	34	18	17	
	Natural Causes	23	14	.0	Ő	0	0	0	23	21	21	
ul-08	All	107	57	58	53	23	17	18	154	63	62	
	Battle Injury	49	32	22	46	22	13	15	89	28	27	
	Non Battle Injury Natural Causes	33 25	9 16	26 10	7	1 0	4	3 0	40 25	15 20	15 20	
lug-08	All	108	50	65	47	24	10	13	152	46	43	
B	Battle Injury	49	28	27	41	22	7	12	87	17	16	
	Non Battle Injury Natural Causes	36 23	9 13	28 10	5 1	2 0	2 1	1 0	41 24	14 15	13 14	
	All	92	51	45	47	23	17	7	136	43	42	
500 00	Battle Injury	50	34	19	42	23	14	5	89	23	23	
	Non Battle Injury	26	7	19	4	0	2	2	30	11	10	
	Natural Causes	16	10	7	1	0	1	0	17	9	9	
Dct-08	All	100	45	57	57	31	15	13	150	44	43	1
	Battle Injury Non Battle Injury	51 30	27 6	25 25	49 8	29 2	11 4	11 2	94 37	16 16	16 15	
	Natural Causes	19	12	25	0	2	4	2	37 19	10	12	
Nov-08	All	83	53	35	62	32	20	17	140	32	30	
	Battle Injury	47	33	18	52	28	19	11	95	14	14	
	Non Battle Injury Natural Causes	22 14	8 12	14 3	10 0	4 0	1	6 0	31 14	9	7 9	
0ec-08	All	100	53	52	60	36	17	7	151	42	42	1
	Battle Injury	54	38	19	52	33	16	3	97	18	18	1
	Non Battle Injury	26	5	21	8	3	1	4	34	12	12	
	Natural Causes	20	10	12	0	0	0	0	20	12	12	
lan-09	All Battle Injury	94 42	52 29	47 14	71 61	32 30	27 20	12 11	158 96	48 16	45 16	1
	Non Battle Injury	42	29	14 26	8	30	20	11	96 41	16	16	
	Natural Causes	19	14	7	2	0	2	0	21	16	14	
Feb-09	All	81	46	38	79	34	34	14	158	40	37	1
	Battle Injury	40	30 6	11 20	65	33	26	8 5	103	19	18	1
	Non Battle Injury Natural Causes	24 17	6 10	20	11 3	1 0	5 3	5 1	35 20	12 9	11 8	
Mar-09	All	102	51	56	94	51	42	11	182	31	28	1
	Battle Injury	50	32	21	81	50	32	7	118	9	8	1
	Non Battle Injury	33	9	26	10	1	8	1	42	11	9	
auraa Dafamaa D	Natural Cause	19	10 (DDTC)	9	3	0	2	3	22	11	11	

Table A2: Op HERRICK patients¹ receiving treatment at RCDM and DMRC by month, 1 April 2008 - 31 March 2009, Number

Source: Defence Patient Tracking System (DPTS)

1. Patients include Naval Service Personnel, Army Personnel including those from the Gibraltar Regiment, RAF Personnel, Reservists and UK Civilians. These exclude Other Nations Service Personnel.

- 3. Patients treated at RCDM and or DMRC are considered new patients during the time period that they are first treated at these locations within their care pathway. For example, a patient treated for the first time at RCDM in January 2010 and subsequently treated for the first time at DMRC in March 2010 for the same injury/illness will be included in the January 2010 New patients figures under 'RCDM or DMRC' only
- 4. A battle injury includes those wounded as a result of hostile action. This includes injuries sustained whilst avoiding direct and indirect fire. A non-battle injury is any injury that is not caused by a hostile act and includes any accidental injuries such as sports injuries, road traffic accidents etc. Natural cause includes illness, disease and pregnancy. The distinctions between Battle Injury, Non Battle Injury and Natural cause have been validated against operational casualty data where possible (Annex B).

-			DM Birmingh	am²		DMRC Hea	adley Court ²		No. of patients		lew Patients ³	
Financial Year	Injury Class ⁴	All RCDM Afghanistan	In-Patient	Out-patient	All DMRC Afghanistan	In-Patient	Out-patient	Residential Patient	seen at RCDM and/or DMRC	RCDM or DMRC	RCDM	DMRC
April 09 - 31 March 10	All	872	645	416	438	207	396	118	1,029	773	751	29
-	Battle Injury	453	389	157	368	197	331	93	564	394	391	24
	Non Battle Injury	236	121	168	58	9	54	21	270	210	195	4
	Natural Cause	183	135	91	12	1	11	4	195	169	165	
pr-09	All	78	40	43	100	50	49	18	165	30	29	2
	Battle Injury	38	21	18	84	49	38	13	109	7	7	1
	Non Battle Injury	28	12 7	20 5	13	1 0	9	4	41	17	16	
Nay-09	Natural Cause	12	66	5 48	3	49	2 51	1	15 188	6 57	6 57	
Battle Injury		40	34	40 6	80	49 49	44	14	112	16	16	
	Non Battle Injury	44	15	31	8	0	7	2	51	23	23	
	Natural Cause	24	17	11	1	0	0	1	25	18	18	
lun-09	All	132 58	73 43	68	114 92	55	79	18	236	73	70	1
	Battle Injury Non Battle Injury	58 46	43 15	18 33	92	52 3	64 11	12 4	142 61	30 24	30 21	
	Non Battle Injury Natural Cause	46 28	15	33 17	5	0	4	4	33	24 19	21	
lul-09	All	164	113	65	119	52	78	16	268	105	103	2
	Battle Injury	88	74	21	103	50	69	10	179	61	61	1
	Non Battle Injury Natural Cause	44 32	20 19	28 16	14 2	2	7	6 0	55 34	21 23	19 23	
	All	149	100	52	106	49	62	18	246	77	76	
-	Battle Injury	86	70	18	94	48	58	11	171	41	41	
	Non Battle Injury	37	18	20	11	1	4	6	48	22	21	
	Natural Cause	26	12	14	1	0	0	1	27	14	14	
Sep-09	All	143	90	61	151	64	97	27	275	63	60	3
	Battle Injury	85 35	67 13	23 24	127 20	63 1	80 14	20 6	194 54	36	36	3
	Non Battle Injury Natural Cause	23	13	24 14	20	0	14	ь 1	54 27	16 11	13 11	
Oct-09	All	124	84	47	151	69	105	24	256	56	54	3
	Battle Injury	80	62	22	135	66	94	20	197	32	31	3
	Non Battle Injury	20	5	16	15	3	10	4	34	8	7	
	Natural Causes	24	17	9	1	0	1	0	25	16	16	
lov-09	All Battle Injury	127 82	86 66	45 19	146 132	73 71	88 81	31 24	258 199	60 38	60 38	1
	Non Battle Injury	23	10	13	132	2	5	24	35	9	9	
	Natural Causes	22	10	13	2	0	2	0	24	13	13	
Dec-09	All	128	90	43	135	59	96	17	254	62	61	1
	Battle Injury	84	68	20	123	58	89	13	198	40	40	1
	Non Battle Injury Natural Causes	31 13	15 7	17 6	9 3	1 0	4	4 0	40 16	14 8	14 7	
lan-10	All	131	82	52	150	66	115	19	273	67	64	3
	Battle Injury	77	57	22	135	64	101	18	204	28	28	2
	Non Battle Injury	32	11	22	13	1	13	1	45	22	20	
	Natural Causes	22	14	8	2	1	1	0	24	17	16	-
Feb-10	All Battle Injury	129 78	93 64	41 16	173 154	71 69	119 105	34 30	288 219	69 35	68 35	3
	Non Battle Injury	30	13	10	16	1	13	30	45	19	18	4
	Natural Causes	21	16	6	3	1	1	1	24	15	15	
Mar-10	All	125	70	61	205	89	153	36	310	54	49	3
	Battle Injury	81	55	30	179	84	137	30	240	30	28	2
	Non Battle Injury	27	7	21	19	4	11	5	46	15	14	
Defense D	Natural Causes	17	8	10	7	1	5	1	24	9	7	

Table A3: Op HERRICK patients¹ receiving treatment at RCDM and DMRC by month, 1 April 2009 - 31 March 2010, Number

Source: Defence Patient Tracking System (DPTS)

1. Patients include Naval Service Personnel, Army Personnel including those from the Gibraltar Regiment, RAF Personnel, Reservists and UK Civilians. These exclude Other Nations Service Personnel.

- 3. Patients treated at RCDM and or DMRC are considered new patients during the time period that they are first treated at these locations within their care pathway. For example, a patient treated for the first time at RCDM in January 2010 and subsequently treated for the first time at DMRC in March 2010 for the same injury/illness will be included in the January 2010 New patients figures under 'RCDM or DMRC' only
- 4. A battle injury includes those wounded as a result of hostile action. This includes injuries sustained whilst avoiding direct and indirect fire. A non-battle injury is any injury that is not caused by a hostile act and includes any accidental injuries such as sports injuries, road traffic accidents etc. Natural cause includes illness, disease and pregnancy. The distinctions between Battle Injury, Non Battle Injury and Natural cause have been validated against operational casualty data where possible (Annex B).

Firmer stal Mana	4		OM Birmingh	am²		DMRC Hea	dley Court ²		No. of patients	1		
Financial Year	Injury Class ⁴	All RCDM Afghanistan	In-Patient	Out-patient	All DMRC Afghanistan	In-Patient	Out-patient	Residential Patient	seen at RCDM and/or DMRC	RCDM or DMRC	RCDM	DMRC
April 10 - 31 March 11	All	853	616	412	655	262	613	170	1,146	722	676	36
	Battle Injury	480	398	206	551	253	513	140	700	361	341	30
	Non Battle Injury	196 177	95 123	126 80	82 22	6 3	78 22	26 4	256	190	169	4
	Natural Cause	1//	123	80	22	3	22	4	190	171	166	1
vpr-10	All	109	69	51	181	92	130	26	273	36	33	2
	Battle Injury	72 25	53 9	27 19	160 18	86 5	117 11	20 5	215	13	12	1
	Non Battle Injury Natural Causes	12	9	19	3	5	2	5 1	43 15	13 10	11 10	
lay-10	All	124	85	40	196	88	145	32	308	79	78	2
	Battle Injury	83	66 9	17	176	84	131	29	247	52	52	2
	Non Battle Injury Natural Causes	20 21	9 10	12 11	15 5	4 0	10 4	2 1	35 26	13 14	12 14	
lun-10	All	144	95	56	226	95	167	39	349	80	70	3
	Battle Injury	99	77	28	193	90	144	31	271	43	40	2
	Non Battle Injury	25	8 10	18 10	27	5 0	18 5	7 1	52	21	15	
Jul-10	Natural Causes	20	10	10 66	6 230	106	5 175	40	26 373	16 103	15 95	4
Jui-10	Battle Injury	112	80	35	197	104	175	40 30	282	55	53	3
	Non Battle Injury	33	13	20	27	2	20	8	60	28	24	
	Natural Causes	25	15	11	6	0	4	2	31	20	18	
Aug-10	All	146 92	80 54	67 38	227 205	104 102	172 159	41 33	344	67	64	4
	Battle Injury Non Battle Injury	92 29	54 11	38 19	205	102	159	33	269 44	33 13	30 13	4
	Natural Causes	25	15	10	7	0	5	2	31	21	21	
Sep-10	All	132	72	68	267	103	214	50	377	58	53	4
	Battle Injury	81	51 7	37 20	242	101 2	198 12	43 6	301	29	25	3
	Non Battle Injury Natural Causes	27 24	14	20	20 5	2	4	1	47 29	17 12	16 12	
Oct-10	All	105	62	45	247	113	185	47	337	57	50	3
	Battle Injury	53	41	12	222	111	165	40	261	22	19	3
	Non Battle Injury Natural Causes	30 22	9 12	23 10	20 5	2 0	17 3	5 2	49 27	17 18	14 17	
Nov-10	All	120	74	10 51	238	111	186	29	333	59	56	2
100-10	Battle Injury	68	50	21	230	110	169	23	262	26	24	2
	Non Battle Injury	25	7	19	18	1	15	7	41	14	13	
	Natural Causes	27	17	11	3	0	2	1	30	19	19	
Dec-10	All Battle Injury	86 42	59 39	28 4	171 159	97 96	129 121	17 12	249 193	47 19	47 19	1
	Non Battle Injury	27	8	19	10	1	6	5	37	15	15	
	Natural Causes	17	12	5	2	0	2	0	19	13	13	
lan-11	All	111	63	51	218	118	173	28	309	49	46	
	Battle Injury	70 23	47 9	24 15	198 16	114 2	159 12	23 5	248	28 13	26 12	
	Non Battle Injury Natural Causes	18	9	15	4	2	2	0	39 22	8	12	
eb-11	All	106	56	56	254	122	195	39	326	34	33	2
	Battle Injury	74	42	37	232	118	181	33	272	16	16	2
	Non Battle Injury Natural Causes	17 15	7	10 9	19 3	2	12 2	6 0	36 18	8 10	7 10	
Nar-11	All	147	84	67	256	120	211	33	365	53	51	
	Battle Injury	101	62	43	224	117	183	27	289	25	25	1
	Non Battle Injury	30	13	17	22	2	19	6	51	18	17	
	Natural Causes	16	9	7	10	1	9	0	25	10	9	

Table A4: Op HERRICK patients¹ receiving treatment at RCDM and DMRC by month, 1 April 2010 - 31 March 2011, Number

Source: Defence Patient Tracking System (DPTS)

1. Patients include Naval Service Personnel, Army Personnel including those from the Gibraltar Regiment, RAF Personnel, Reservists and UK Civilians. These exclude Other Nations Service Personnel.

- 3. Patients treated at RCDM and or DMRC are considered new patients during the time period that they are first treated at these locations within their care pathway. For example, a patient treated for the first time at RCDM in January 2010 and subsequently treated for the first time at DMRC in March 2010 for the same injury/illness will be included in the January 2010 New patients figures under 'RCDM or DMRC' only
- 4. A battle injury includes those wounded as a result of hostile action. This includes injuries sustained whilst avoiding direct and indirect fire. A non-battle injury is any injury that is not caused by a hostile act and includes any accidental injuries such as sports injuries, road traffic accidents etc. Natural cause includes illness, disease and pregnancy. The distinctions between Battle Injury, Non Battle Injury and Natural cause have been validated against operational casualty data where possible (Annex B).

			M Birmingh	lam ²		DMRC Hea	adley Court ²		No. of patients		New Patients ³	;
Financial Year	Injury Class ^⁴	All RCDM Afghanistan	In-Patient	Out-patient	All DMRC Afghanistan	In-Patient	Out-patient	Residential Patient	seen at RCDM and/or DMRC	RCDM or DMRC	RCDM	DMRC
I April 11 - March 12	All	632	477	310	614	248	590	160	994	497	451	231
	Battle Injury	350	272	186	524	245	504	127	635	221	198	189
	Non Battle Injury Natural Cause	117 165	72 133	71 53	68 22	2	66 20	24 9	173 186	113 163	97 156	33 9
	Natural Cause	105	133	55		I	20	3	100	163	136	9
Apr-11	All	97	62	40	230	111	183	30	307	40	37	18
	Battle Injury Non Battle Injury	65 16	43 8	26 8	212 15	110 0	169 13	25 4	257 31	13 13	12 11	15
	Natural Causes	16	11	6	3	1	1	4	19	13	14	0
May-11	All	120	72	50	243	117	195	36	322	49	43	31
	Battle Injury	77	44	34	226	115	182	32	264	23	18	25
	Non Battle Injury Natural Causes	21 22	12 16	10 6	12 5	1	9 4	4 0	31 27	9 17	9 16	4
Jun-11	All	109	69	45	260	108	206	46	354	44	18 39	23
Juli-11	Battle Injury	66	42	45 26	234	106	188	37	286	16	15	15
	Non Battle Injury	18	9	12	21	2	15	6	38	10	6	8
	Natural Causes	25	18	7	5	0	3	3	30	18	18	0
Jul-11	All	102	65	43	241	116	197	36	315	39	36	13
	Battle Injury Non Battle Injury	73 12	48 4	28 9	224 12	115 1	186 8	29 5	269 24	24 6	22 5	12 1
	Natural Causes	17	13	6	5	0	3	2	22	9	9	0
Aug-11	All	122	77	51	222	99	178	31	311	57	54	21
-	Battle Injury	88	59	35	197	99	164	19	252	33	32	19
	Non Battle Injury Natural Causes	13 21	5 13	8	19 6	0	11 3	9 3	32 27	9 15	8 14	1
• • •		108	63	<u> </u>	251	119	213	31				
Sep-11	All Battle Injury	108	63 45	48 34	251	119	213 199	31 22	332 278	41 20	37 17	15 14
	Non Battle Injury	16	8	8	21	1	13	8	37	10	9	1
	Natural Causes	15	10	6	2	0	1	1	17	11	11	0
Oct-11	All	92	57	39	241	113	194	29	311	41	35	23
	Battle Injury Non Battle Injury	61 14	39 7	24 9	219 18	111 1	175 15	26 3	258 32	19 11	16 9	18 4
	Natural Causes	14	11	9	4	1	4	0	21	11	10	4
Nov-11	All	85	62	26	236	104	202	32	303	37	36	18
	Battle Injury	52	45	8	222	104	190	28	256	16	16	16
	Non Battle Injury	14	4	10	8	0	6	3	22	7	7	1
	Natural Causes	19	13	8	6	0	6	1	25	14	13	1
Dec-11	All	75	47	31	193	76	169	15	258	34	33	10
	Battle Injury	53	36	18	177	76	155	13	220	21	20	10
	Non Battle Injury Natural Causes	11	3	9 4	11 5	0	10 4	1 1	22 16	4	4	0
Jan-12	All	79	46	39	213	103	189	16	274	40	34	22
	Battle Injury	45	25	23	205	103	181	14	232	14	11	19
	Non Battle Injury	14	6	10	6	0	6	2	20	10	8	2
	Natural Causes	20	15	6	2	0	2	0	22	16	15	1
Feb-12	All	75	41	36	225	112	200	27	273	31	30	14
	Battle Injury Non Battle Injury	41 18	19 9	23 9	215 7	112 0	191 6	25 2	229 25	7 10	6 10	13 1
	Natural Causes	16	13	4	3	0	3	0	25 19	10	10	0
Mar-12	All	81	43	44	246	113	209	25	305	44	37	23
	Battle Injury	49	27	26	226	113	191	21	253	15	13	13
	Non Battle Injury	16	6	11	14	0	13	2	30	14	11	7
	Natural Causes	16	10	7	6	0	5	2	22	15	13	3

Table A5: Op HERRICK patients¹ receiving treatment at RCDM and DMRC by month, 1 April 2011 - 31 March 2012, Number

Source: Defence Patient Tracking System (DPTS)

1. Patients include Naval Service Personnel, Army Personnel including those from the Gibraltar Regiment, RAF Personnel, Reservists and UK Civilians. These exclude Other Nations Service Personnel.

2. An in-patient is a patient that has been admitted and allocated a ward bed. A residential patient is a patient that is on a three week rehab course; they are not allocated a ward bed, but reside in dormitory style accommodation. An outpatient is a non-resident patient attending RCDM or DMRC for treatment.

3. Patients treated at RCDM and or DMRC are considered new patients during the time period that they are first treated at these locations within their care pathway. For example, a patient treated for the first time at RCDM in January 2010 and subsequently treated for the first time at DMRC in March 2010 for the same injury/illness will be included in the January 2010 New patients figures under 'RCDM or DMRC' only

4. A battle injury includes those wounded as a result of hostile action. This includes injuries sustained whilst avoiding direct and indirect fire. A non-battle injury is any injury that is not caused by a hostile act and includes any accidental injuries such as sports injuries, road traffic accidents etc. Natural cause includes illness, disease and pregnancy. The distinctions between Battle Injury, Non Battle Injury and Natural cause have been validated against operational casualty data where possible (Annex B).

Financial Year	4		OM Birmingh	am'	4.0.0000	DMRC Hea	dley Court ²		No. of patients		lew Patients ³	
Financial Year	Injury Class ⁴	All RCDM Afghanistan	In-Patient	Out-patient	All DMRC Afghanistan	In-Patient	Out-patient	Residential Patient	seen at RCDM and/or DMRC	RCDM or DMRC	RCDM	DMRC
April 12 - 31 March 13	All	537	394	243	587	235	559	155	915	451	398	19
	Battle Injury	281	217	130	493	226	471	128	587	195	170	14
	Non Battle Injury	117	73	66	67	8	61	23	166	116	97	3
	Natural Cause	139	104	47	27	1	27	4	162	140	131	1
vpr-12	All	79	47	35	211	110	176	27	278	38	38	
	Battle Injury	37	20	17	203	109	170	24	229	8	9	
	Non Battle Injury	20 22	9 18	11 7	8	1 0	6 0	3 0	27	12	11	
May-12	Natural Causes	102	58	48		108		30	22 321	18 53	18 49	
hay-12	All Battle Injury	58	32	48 29	243 222	108	216 199	30 25	258	26	49 23	1 1
	Non Battle Injury	25	12	14	17	1	13	5	40	14	13	'
	Natural Causes	19	14	5	4	0	4	0	23	13	13	
Jun-12	All	85	61	27	216	87	170	38	282	42	39	2
	Battle Injury	51	42	11	195	85	156	33	229	17	16	1
	Non Battle Injury	16	8	8	18	2	11	5	32	11	8	
	Natural Causes	18	11	8	3	0	3	0	21	14	15	
Jul-12	All	91	71	25	217	95	181	31	298	55	52	1
	Battle Injury	55	46	12	199	92	166	29	247	26	26	1
	Non Battle Injury	16	10	7	17	3	14	2	30	10	8	
	Natural Causes	20	15	6	1	0	1	0	21	19	18	
Aug-12	All	74	52	23	233	105	197	35	292	45	40	2
	Battle Injury	45	33	13	215	103	186	28 7	245	23	19	1
	Non Battle Injury	20 9	12 7	8 2	15 3	2	8	0	35	13	13	
San 10	Natural Causes								12	9	8	
Sep-12	All Battle Injury	81 61	50 40	34 22	215 199	103 100	172 162	27 22	276 241	42 30	40 29	1 1
	Non Battle Injury	15	40	10	139	3	8	4	241 27	8	29 7	'
	Natural Causes	5	3	2	3	0	2	1	8	4	4	
Oct-12	All	75	48	31	233	93	188	34	281	40	29	2
	Battle Injury	47	29	21	205	90	165	27	227	13	9	2
	Non Battle Injury	14	9	6	19	3	14	5	31	11	8	
	Natural Causes	14	10	4	9	0	9	2	23	16	12	
lov-12	All	64	39	27	237	106	198	26	285	31	25	1
	Battle Injury	45	27	19	215	105	183	19	244	15	12	1
	Non Battle Injury	10 9	5 7	6 2	15 7	1	10 5	4	25	9	6	
	Natural Causes					0		3	16	7	7	
Dec-12	All Damla laivas	43	30	15	158	71	131	18	191	23	18	1
	Battle Injury	29 7	23 3	7	137 17	67 4	117 10	14 4	157	8	7 5	
	Non Battle Injury Natural Causes	7	4	3	4	4	4	4	23 11	7	5 6	
an-13	All	47	31	17	203	88	169	24	243	29	23	1
an-15	Battle Injury	25	18	8	183	85	155	21	201	13	8	1
	Non Battle Injury	11	5	6	12	3	8	1	23	8	7	
	Natural Causes	11	8	3	8	0	6	2	19	8	8	
eb-13	All	45	25	23	221	108	174	32	258	29	24	1
	Battle Injury	27	14	14	202	103	162	30	220	10	8	
	Non Battle Injury	9	4	6	12	5	6	1	21	7	6	
	Natural Causes	9	7	3	7	0	6	1	17	12	10	
Mar-13	All	38	26	20	184	95	152	17	218	24	21	
	Battle Injury	24	15	10	172	92	142	16	186	6	4	
	Non Battle Injury	7	4	3	10	3	8	1	17	6	5	
ource: Defence F	Natural Causes	7	7	7	2	0	2	0	15	12	12	

Table A6: Op HERRICK patients¹ receiving treatment at RCDM and DMRC by month, 1 April 2012 -31 March 2013, Number

Source: Defence Patient Tracking System (DPTS)
1. Patients include Naval Service Personnel, Army Personnel including those from the Gibraltar Regiment, RAF Personnel, Reservists and UK Civilians. These exclude Other Nations Service Personnel.

An in-patient is a patient that has been admitted and allocated a ward bed. A residential patient is a patient that is on a three 2. week rehab course; they are not allocated a ward bed, but reside in dormitory style accommodation. An outpatient is a nonresident patient attending RCDM or DMRC for treatment.

3. Patients treated at RCDM and or DMRC are considered new patients during the time period that they are first treated at these locations within their care pathway. For example, a patient treated for the first time at RCDM in January 2010 and subsequently treated for the first time at DMRC in March 2010 for the same injury/illness will be included in the January 2010 New patients figures under 'RCDM or DMRC' only

4. A battle injury includes those wounded as a result of hostile action. This includes injuries sustained whilst avoiding direct and indirect fire. A non-battle injury is any injury that is not caused by a hostile act and includes any accidental injuries such as sports injuries, road traffic accidents etc. Natural cause includes illness, disease and pregnancy. The distinctions between Battle Injury, Non Battle Injury and Natural cause have been validated against operational casualty data where possible (Annex B).

Financial Year	In turns Office 4		OM Birmingh	iam ⁻		DMRC Hea	dley Court ²	Desident' 1	No. of patients seen at RCDM		lew Patients ³	
Financial fear	Injury Class⁴	All RCDM Afghanistan	In-Patient	Out-patient	All DMRC Afghanistan	In-Patient	Out-patient	Residential Patient	and/or DMRC	RCDM or DMRC	RCDM	DMRC
I April 2013 - 31 Mar 2014	All	281	207	142	447	196	425	114	625	241	195	97
	Battle Injury	113	87	61	355	186	339	77	377	61	43	54
	Non Battle Injury	88	54	48	63	9	58	27	140	98	78	3
	Natural Cause	80	66	33	29	1	28	10	108	82	74	1:
Apr-13	All	52	27	31	207	105	166	20	247	23	20	1
	Battle Injury	29	17	15	183	102	155	8	200	6	4	
	Non Battle Injury	10 13	3	8	17 7	3 0	8	8 4	27	7	6	
	Natural Causes						-		20	10	10	
May-13	All Battle Injury	53 30	38 25	17 7	214 189	102 99	169 151	25 17	254 206	32 10	26 10	1
	Non Battle Injury	16	23	9	18	33	12	7	34	14	10	
	Natural Causes	7	6	1	7	0	6	1	14	8	6	
Jun-13	All	63	37	27	201	103	163	18	249	35	28	1
	Battle Injury	31	19	12	168	100	136	12	184	8	4	
	Non Battle Injury	17	8	9	21	3	17	4	38	13	11	
	Natural Causes	15	10	6	12	0	10	2	27	14	13	
lul-13	All	41	28	13	209	80	181	25	242	19	18	1
	Battle Injury	19	14	5	180	78	156	17	191	6	6	
	Non Battle Injury	14	9	5	16	2	13	5	30	8	8	
	Natural Causes	8	5	3	13	0	12	3	21	5	4	
Aug-13	All	33	26	7	177	90	135	20	202	18	16	
	Battle Injury	15	12	3	152	87	120	11	160	3	2	
	Non Battle Injury Natural Causes	8 10	6 8	2 2	16 9	3 0	7 8	7	23 19	7	6 8	
Sep-13	All	50	29	22	190	91	148	31	228	29	24	1
•	Battle Injury	18	10	9	159	87	129	21	168	7	4	
	Non Battle Injury	15	7	8	25	4	13	9	38	9	8	
	Natural Causes	17	12	5	6	0	6	1	22	13	12	
Dct-13	All	29	17	13	191	89	160	31	211	12	6	
	Battle Injury	18	11	7	165	84	139	25	176	7	4	
	Non Battle Injury	5	1	4	20	5	16	5	23	3	0	
	Natural Causes	6	5	2	6	0	5	1	12	2	2	
Nov-13	All Battle Injury	30 12	17 5	14 7	187 162	91 86	149 128	23 18	210 167	20 5	16 3	
	Non Battle Injury	9	5	5	20	5	120	5	29	9	7	
	Natural Causes	9	7	2	5	0	5	0	14	6	6	
Dec-13	All	26	19	7	129	64	102	13	153	14	11	
	Battle Injury	10	8	2	110	61	87	10	118	3	2	
	Non Battle Injury	10	5	5	12	3	8	3	22	6	5	
	Natural Causes	6	6	0	7	0	7	0	13	5	4	
an-14	All	36	17	19	156	71	132	13	184	19	15	
	Battle Injury	12 11	5 4	7	131 19	65 5	111 15	12 1	137 28	2	2	
	Non Battle Injury Natural Causes	11	4	5	19	5 1	15	0	28 19	8	6 7	
eb-14	All	28	17	14	139	71	118	12	161	5	5	
~~	Battle Injury	13	7	6	119	65	102	8	126	0	0	
	Non Battle Injury	10	6	4	17	6	13	3	26	4	4	
	Natural Causes	5	4	4	3	0	3	1	9	1	1	
Mar-14	All	22	9	14	141	72	112	19	158	15	10	
	Battle Injury	8	5	3	117	69	93	12	120	4	2	
	Non Battle Injury	10	3	8	14	2	9	6	24	9	7	
	Natural Causes	4	1	3	10	1	10	1	14	2	1	

Table A7: Op HERRICK patients¹ receiving treatment at RCDM and DMRC by month, 1 April 2013 - 31 March 2014, Number

Source: Defence Patient Tracking System (DPTS)

1. Patients include Naval Service Personnel, Army Personnel including those from the Gibraltar Regiment, RAF Personnel, Reservists and UK Civilians. These exclude Other Nations Service Personnel.

2. An in-patient is a patient that has been admitted and allocated a ward bed. A residential patient is a patient that is on a three week rehab course; they are not allocated a ward bed, but reside in dormitory style accommodation. An outpatient is a non-resident patient attending RCDM or DMRC for treatment.

3. Patients treated at RCDM and or DMRC are considered new patients during the time period that they are first treated at these locations within their care pathway. For example, a patient treated for the first time at RCDM in January 2010 and subsequently treated for the first time at DMRC in March 2010 for the same injury/illness will be included in the January 2010 New patients figures under 'RCDM or DMRC' only

4. A battle injury includes those wounded as a result of hostile action. This includes injuries sustained whilst avoiding direct and indirect fire. A non-battle injury is any injury that is not caused by a hostile act and includes any accidental injuries such as sports injuries, road traffic accidents etc. Natural cause includes illness, disease and pregnancy. The distinctions between Battle Injury, Non Battle Injury and Natural cause have been validated against operational casualty data where possible (Annex B).

Validating Injury Class

28. In order to validate the injury class of a patient (BI, NBI or NC), Defence Statistics (Health) compare the data captured on the DPTS to information stored on the Defence Health Database (DHD). Patient care pathways held on the DPTS are linked to DHD events using a personal identifier (pseudo-anonymised) and date of injury. All automatic links between DPTS care pathways and DHD events are manually validated and DHD events that are not linked to a care pathway but are attributed to an individual with at least one care pathway are checked to ensure that no linkage should occur. If there is a discrepancy between the information stored on the DHD and the DPTS, a qualitative assessment of the data is made by analysts based on the narrative contents of both data sources. If there is insufficient information available in the DHD and DPTS to identify an injury class, Defence Statistics (Health) contact the Defence Patient Tracking Cell (DPTC) for further clarification on the incident. The injury class assessments are made according to the criteria outlined below:

Battle Injury

29. Any injury sustained whilst under direct and indirect fire is referred to as a Battle Injury (BI). Whilst this is frequently applied to injuries such as gunshot and fragmentation wounds, it is also applied to injuries sustained whilst avoiding hostile fire and friendly fire.

Non-Battle Injury

30. Any injury sustained as a result of external causes not as a result of direct or indirect fire is referred to as a Non-Battle Injury (NBI). This includes:

- i. Injuries caused by sports and other external factors (e.g. training, normal duties and negligent discharge of a firearm)
- ii. Bites and stings
- iii. Heat and cold injuries
- iv. Accidental poisonings & allergic reactions (excluding asthma and other respiratory conditions)

Natural Cause

31. Any illness not as a result of external causes is referred to as a natural cause. This will include bacterial infections (where not the result an injury), viral infections (where not the result of biological weaponry) and musculoskeletal pain. Any mental or behavioural disorders (including post traumatic stress disorder - PTSD) are also classified as NC. Asthma and other respiratory conditions that have been exacerbated or triggered by external factors are also classified as natural cause.

32. If the information available from the DPTS and the DHD is not sufficient to adequately categorise injury or illness, Defence Statistics contact the Defence Patient Tracking Cell for further clarification on the incident.

Defence Health Database (DHD)

33. Data held on the DHD comes from four separate sources: Field Hospital Admissions from J97 Returns and Operational Emergency Attendance Register (OpEDAR), NOTICAS, Aeromedical Evacuation and Joint Theatre Trauma Registry (JTTR). They all hold information regarding the injury class of the patient, with the exception of the Aeromedical Evacuation notes which contain diagnosis codes that are utilised to determine an injury class. If there is a discrepancy in the injury class recorded between any of the four data sources, a manual examination of the narrative data for each source is made, and a qualitative assessment of the correct classification of an injury or illness is conducted against the injury class criteria outlined above. If there is insufficient information from these four data sources to identify an injury class, Defence Statistics (Health) contact the Academic Department of Military Emergency Medicine (ADMEM) for further JTTR information, the Joint Casualty and Compassionate Centre (JCCC) for further NOTICAS information, the Permanent Joint Headquarters (PJHQ) for further Field Hospital Admission information and the Aeromedical Evacuation Control Centre (AECC) for further Aeromedical Evacuation information.

34. A more detailed description of each of the four data sources can be found in the section below:

Field Hospital Admissions from J97 Returns and OpEDAR

35. The UK has a Field Hospital at Camp Bastion, this provides deployed hospital care to coalition forces and, when indicated, Afghan National Security Forces and local nationals. Associated support elements include Emergency Medicine, Surgery, Medicine, Intensive Care Unit, and Medium and Low dependency nursing care beds. Advanced diagnostic support is provided by a laboratory and an imaging department that includes two CT Scanners. The exact clinical contribution is constantly under review, being mission-tailored to provide the best mix of specialties and support services.

36. Defence Statistics receive information on the patients who are admitted to the UK Field Hospital at Camp Bastion from the J97 Returns. This J97 return also includes those patients admitted to the following two locations:

37. The HQ of Multinational Brigade (South) in Kandahar maintain a Field Hospital which provides support for ISAF and Coalition personnel. This facility includes additional capabilities to that of the Role 2 including specialist diagnostic resources and specialist surgical and medical capabilities.

38. In Kabul, UK Personnel may be admitted to either the French or Greek Field Hospital. There is also a US facility which provides physiotherapy and dentistry.

39. Up until 31 December 2011, Defence Statistics also received information on admissions and attendances at the UK Field Hospital at Camp Bastion from the OpEDAR. This register has now been replaced with a new IT system; Whole Hospital Information System (WHIS). Defence Statistics now receive an extract from WHIS that will be used in the future to replace the statistics produced by OpEDAR.

40. An admission to the field hospital is where a patient is allocated a bed; this could be within the Ward, in Intensive Care, or Surgery. If the patient is not allocated a bed they are recorded as an attendance, they are seen and treated without the need to allocate a bed.

41. Field Hospital Admissions from J97 Returns and OpEDAR, information is available from 1 March 2006 (Opening of the UK Field Hospital in Afghanistan).

NOTICAS

42. Notification of Casualty (or "NOTICAS") is the name for the formalised system of reporting casualties within the UK Armed Forces. The NOTICAS reports raised for casualties contain information on how seriously medical staff in theatre judge their condition to be. They are not strictly medical categories but are designed to give an indication of the severity of the injury or illness to inform what the individual's next of kin are told.

43. The NOTICAS system is initiated very early in the patient's admission to the field hospital in Afghanistan, the classification of a casualty will change as time progresses. The initial signal listing may in some cases be followed by an updated less serious listing if the case appeared worse on admission than transpires.

44. Initial Notification of Casualty (NOTICAS), information is available from 7 October 2001 (start of Operations in Afghanistan).

Aeromedical Evacuation

45. Aeromedical Evacuation is the medically supervised movement of patients to and between medical facilities by air transportation. The RAF Aeromedical Evacuation Service provides the worldwide patient air movement capability for Defence 24 hours a day, 365 days a year. Patients are risk assessed prior to flight, and when necessary, trained medical teams are provided to deliver care in the air.

46. Defence Statistics receive Aeromedical evacuation records fortnightly from the Aeromedical Evacuation Control Centre (AECC) at RAF Brize Norton for operations in Afghanistan.

47. Aeromedical Evacuations, information is available from 1 January 2003 to 31 July 2012 (latest data available). Information on Aeromedical Evacuations from 7 October 2001 to 31 December 2002 is not held electronically.

Joint Theatre Trauma Registry (JTTR)

48. The JTTR commenced during 2003 to improve the care of the seriously injured patient from the point of injury to the point of discharge from hospital treatment (both in Afghanistan and UK). The JTTR records patient level clinical information on trauma patients admitted to a field hospital in Afghanistan where the UK Trauma Team was activated.