


54th Annual Report to the Secretary of State for International Development

For the year ending 30 September 2013





54th Annual Report to the Secretary of State for International Development

For the year ending 30 September 2013

Presented to Parliament pursuant to Paragraph 5 (2) of Schedule 2 of the International Development Act 2002



© Commonwealth Scholarship Commission in the United Kingdom (2013) The text of this document (this excludes, where present, the Royal Arms and all departmental and agency logos) may be reproduced free of charge in any format or medium providing that it is reproduced accurately and not in a misleading context. The material must be acknowledged as Commonwealth Scholarship Commission in the United Kingdom copyright and the document title specified. Where third party material has been identified, permission from the respective copyright holder must be sought. Any enquiries regarding this publication should be sent to info@cscuk.org.uk This publication is available for download at www.official-documents.gov.uk This document is also available from our website at www.dfid.gov.uk/cscuk

Contents

Foreword
Monitoring progress
2012 awards
2012 awards: nominations and selections
2012 awards: participation by UK institutions
2012 awards: participation by overseas institutions
2012 awards: Scholars by country and field of study
2012 awards: Fellows by country and field of study
Awards held in 2012-2013: participation by UK institutions
Awards held in 2012-2013: Scholars by country and field of study
Academic qualifications awarded
National nominating agencies
Academic advisers 2012-2013
Working with UK universities
Governance statement
Membership of the Commonwealth Scholarship Commission in the UK
Statement of income and expenditure

The Commonwealth Scholarship Commission in the United Kingdom (CSC) is responsible for managing Britain's contribution to the Commonwealth Scholarship and Fellowship Plan (CSFP).

The CSC supports over 800 scholarships and fellowships for postgraduate study and professional development each year. Awards are funded by the Department for International Development (for developing Commonwealth countries), and the Department for Business, Innovation and Skills and the Scottish Government (for developed Commonwealth countries), in conjunction with UK universities. The CSC also nominates UK citizens for scholarships to study in other Commonwealth countries under the CSFP.

The CSC makes available seven types of award:

Commonwealth Scholarships for PhD research/Master's study – available for postgraduate study at any UK university which has a funding agreement with the CSC. Candidates should apply in the first instance to the national nominating agency of their resident country. Additional nominations are sought each year from developing country universities and other sources.

Commonwealth Shared Scholarships – for developing country students who would not otherwise be able to undertake Master's-level study in the UK, jointly supported by UK universities. Individual universities are invited each year to bid for such awards, and candidates should apply directly to the institutions.

Commonwealth Academic Fellowships – aimed at mid-career staff in developing country universities, providing for three months' work at a UK institution. Nominations are invited directly from the universities and the countries concerned.

Commonwealth Split-site Scholarships – to support PhD candidates to spend up to one year in the UK as part of their doctoral studies. Nominations for awards are accepted from national nominating agencies and developing country universities.

Commonwealth Professional Fellowships – offering mid-career professionals from developing countries the opportunity to spend a period (typically three months) with a UK host organisation working in a relevant field. Applications are invited each year from UK organisations that wish to host such awards – these can be from any sector, although the recipients of awards must not hold a full-time academic position.

Commonwealth Distance Learning Scholarships – enabling developing country students to study UK Master's degree courses while living in their home countries. The scholarships are only available for specific courses selected by the CSC on the basis of their quality and relevance to development. UK universities are invited to register expressions of interest for the CSC to support their course(s) each year.

The CSC was established by Act of Parliament in 1959, and is a non-departmental public body in its own right. The CSC's Secretariat is provided by the Association of Commonwealth Universities; overseas services are provided by the British Council.

The CSC is part of a larger Commonwealth-wide scheme: the Commonwealth Scholarship and Fellowship Plan (CSFP). The CSFP is an international programme under which member governments offer scholarships and fellowships to citizens of other Commonwealth countries. It was established at the first Commonwealth education conference in 1959 and is reviewed by Commonwealth education ministers at their triennial meetings. The CSFP has enabled almost 30,000 individuals to study in over 20 countries across the Commonwealth.

Full information on the scholarships and fellowships administered by the CSC, including application procedures and eligibility requirements, is available at www.dfid.gov.uk/cscuk







The Association of Commonwealth Universities



Foreword

We have the honour to submit, pursuant to Schedule 2, Section 13, Clause (5) 2 of the International Development Act 2002, the following report of the Commonwealth Scholarship Commission in the United Kingdom for the year ending 30 September 2013.

In a period of austerity, public expenditure of any description is subject to increased scrutiny. The provision of international scholarships is no exception. In the past year, the work of the Commonwealth Scholarship Commission (CSC) has been subject to substantial review, both internally and externally. We are delighted to report that the results of this have been almost uniformly positive.

In common with all non-departmental public bodies (NDPBs), the role of the CSC is routinely reviewed every three years. Our triennial review, conducted during the year under report, clearly confirmed the findings of the previous exercise, in 2010, that both the function and NDPB role remain appropriate. There have been positive comments from the two Parliamentary Select Committees that looked at our work, and it was also encouraging to see the increased profile given to Commonwealth Scholarships by the Department for Business, Innovation and Skills in its international strategy, produced towards the end of the year.

The comments of the Commons Science and Technology Committee, published in November 2012, gave most cause for satisfaction, because the Committee had actually taken the time to meet with a group of our students face-to-face. Their ultimate conclusion that 'DFID's support for individuals through the Commonwealth Scholarship Commission (CSC) has been hugely important' reinforces our own experience that the best justification for our work remains the achievements of our highly intelligent, articulate, and ambitious award holders, focused on aiding the development of their own countries.

The number of these award holders has risen since the last report. New awards have increased from 737 in 2011 to 853 in 2012; the number of those on award from 1,386 to 1,495. This increase reflects a rise in our grant from the Department for International Development, and the continued support of the Department for Business, Innovation and Skills and the Scottish Government. We also benefit from the considerable work of nominating agencies in every Commonwealth country, some 200 academic advisers in the United Kingdom (all of whom provide their time for free), and UK universities, who provide significant fee reductions in support of our work. To all of these, we would like to express our grateful thanks.

The increase in numbers of Commonwealth Scholars and Fellows also reflects streamlining on the part of the CSC itself. In April 2013, we introduced the biggest rationalisation of our administration for 50 years, bringing all our UK management under the heading of the Secretariat at the Association of Commonwealth Universities, whilst focusing the work of the British Council on our alumni and other activities overseas. As a result, the proportion of our funds devoted to administration has reduced to 7.7% in 2012-2013, from 9.4% in 2011-2012. In 2013-2014, when the full impact of the changes will be felt, we anticipate a further reduction.

Our greatest satisfaction, however, remains the impact that our award holders and alumni have on their countries and the wider world. Our Evaluation Programme continues to provide evidence of this. During the report year, we published reports on impact in environmental sustainability and the impact of Master's scholarships, and we are currently developing a long-term study matching successful and unsuccessful candidates to help assess the difference that Commonwealth Scholarships make.

In the meantime, there is no shortage of individual success stories. Commonwealth Scholars continue to thrive in leadership roles across the world: examples include Mark Carney who, as Governor of the Bank of England, is the most high-profile recent central bank appointment among our alumni; and George Brandis, Attorney-General of Australia and the latest alumnus to reach a cabinet position. Equally important are those who report a major impact on development, such as Oluwatoyin Opawoye, Head of Health Programmes for the Leah Charity Foundation in Nigeria, which delivers essential health services to rural areas via mobile clinics; and Simon Daffi Kirway, whose work focuses on improving girls' access to education in 44 secondary schools across Tanzania. These examples are the tip of a very big iceberg.

To all of the above, together with our fellow Commissioners and staff in the Secretariat and the British Council, without whom Commonwealth Scholarships could not operate at their present level, we would like to extend our grateful thanks.

Monitoring progress

The CSC places great emphasis on monitoring and evaluation, as part of its responsibility to both funding bodies and award holders. This is reflected in the programmes and procedures established to assess both the progress of Commonwealth Scholars and Fellows and that of the scheme as a whole.

Maintaining contact with award holders

Each award holder is the responsibility of a named officer within the Secretariat (based at the Association of Commonwealth Universities) who, from the point of provisional selection, becomes the main point of contact for subsequent dealings with the CSC.

Monitoring progress of award holders

- If necessary, contact is made with the prospective supervisor at the time of arrival, pointing out special needs and problems that may be encountered.
- Award holders and, for research degrees, supervisors are required to write a report at the end of their first term, enabling potential problems to be highlighted at an early stage.
- Award holders and their supervisors/tutors are required to write a detailed report at the end of each year.
- First term and annual reports are monitored for emerging issues – each annual report is read not only by Secretariat staff, but also by at least one member of the Commission.

Evaluating the scheme and new programmes

- The CSC Evaluation and Monitoring Programme is responsible for the acquisition and analysis of data relating to the outcomes and impact of the CSC's scholarship and fellowship schemes. During this report year, new tools, methods and processes were introduced, including a counterfactual study, the distribution of an improved alumni evaluation survey, and engagement with other stakeholders, such as host organisations. As well as an externally -commissioned report looking at how value for money might be measured, two evaluation reports were completed. The first covered impact in environmental sustainability, and the second examined the impact of the three types of awards offered for Master's study. A third report, on the Professional Fellowships scheme, was completion at the end of the report year.
- Host institutions are systematically surveyed each year to obtain information on progress, qualifications gained, submission dates, and, where studies are still in progress, likely dates of completion (see 'Completion of courses' on right).
 The Secretariat compares performance by gender and subject and across institutions.
- Each year, the Secretariat administers an anonymous survey of award holders, enquiring about their experiences of studying and living in the UK and the administration of the scheme. These responses are analysed for review by the CSC (see 'Award holders' views' on right).
- Feedback is sought from delegates at the CSC's Welcome Programme and other student events.

Secretariat staff make contact with award holders shortly after arrival in the UK to check that all is well, and communicate with award holders at regular intervals throughout the year. In addition, Secretariat staff visit a number of institutions each year, meeting with award holders and their supervisors to listen to issues and provide information and advice. Access, as required, is provided by the Secretariat to specialist services for matters such as welfare and immigration.

The British Council provides pre-departure support, including useful information for award holders to assist them in their preparations for, their journey to, and their stay in the UK.

Approval was given during the report year to develop a more comprehensive student engagement strategy. Key features of this strategy include regular newsletters, a programme of events, and the Development Module, which is designed to improve the development impact of the scholarship programme and was piloted during the report year.

Completion of courses

The successful completion of qualifications is monitored closely by the CSC. For taught Master's courses, the success rate is consistently over 90%, and the composite completion rate for those starting their awards during the five-year period 2006-2010 is 97%. For Commonwealth Shared Scholars, the composite rate for 2006-2010 is reported at 95%.

Doctoral completion rates also continue to be high, with that for the most recent year analysed – PhDs started in 2007 – at 85%, and the composite completion rate figure for 2003-2007 at 88%. The submission rate (those who submitted their thesis with four years of commencing their PhD) for Commonwealth Scholars commencing in 2007 is 69%. With some data from this cohort still to be reported, this figure is expected to rise; the submission rate excluding these outstanding results is 77%.

Award holders' views

In 2013, 415 award holders returned the annual anonymous questionnaire. This questionnaire asks award holders to rate various aspects of their experience on a five-point scale, ranging from 'excellent' through to 'very poor', which enables us to compare responses from year to year. Respondents continue to rate the ACU's overall

administration of the scheme highly, with 92% rating it as 'excellent' or 'good'. New award holders were asked to rate the ACU's administration of their selection and placement at a UK institution; 91% rated it as 'excellent' or 'good' (see Table 1).

Regarding respondents' institutions of study, 'excellent' or 'good' ratings for supervision/teaching, facilities and resources, and the overall academic experience were all at least 90%. The combined 'excellent' and 'good' rating for institutions' provision of welfare advice has continued to increase, and this year sees the highest rating in recent years at 77% (see Table 2).

In addition to this quantitative data, the anonymous questionnaire also gives award holders the opportunity to comment at greater length on their award and their experience in the UK. Positive aspects of respondents' time on award included good relationships with supervisors and fellow students/colleagues, access to facilities and resources not available elsewhere, the opportunities to develop skills and networks, and the contribution they make to their field of research. In addition to these academic matters, respondents valued the opportunity to experience not only British culture, but also a diverse and multicultural environment where they could gain different perspectives on life and work. There was appreciation for transport and health systems and reliable internet access. However, some reported experiencing problems with homesickness and adjusting to aspects of life in the UK such as the weather and culture. The cost of living and the struggle to find suitable and affordable accommodation were mentioned, as well as the pressures involved in completing work within the award tenure. Regarding how their experiences could have been improved, respondents typically mentioned more time on award, increased stipend and resources, more specific advance information about the

area of the UK in which they will be residing and working, and more opportunities to meet other award holders.

Following the established schedule for review, an independent review of crossgovernment scholarship provision will take place in late 2013/early 2014. Regarding feedback on current stipend rates, in additional questions not shown in Tables 1 and 2, 77% of respondents felt that the stipend was at least 'fairly adequate'. Stipend rates tend to be an area of concern for questionnaire respondents, but levels of satisfaction have gradually risen over recent years; 75% described their allowances as at least 'fairly adequate' in 2012, compared with 76% in 2011, 73% in 2010, 68% in 2009, and 65% in 2008. In the accompanying comments, respondents described being able to manage adequately, but that additional and unforeseen costs could be a problem. Some respondents were living in more expensive areas or had difficulty securing affordable accommodation, and those with families also found it harder to manage.

Despite these concerns, out of those award holders nearing the end of their award, 92% (of the 268 responding to this particular question) felt that their academic programme had 'completely' or 'mostly' fulfilled the purpose for which they came to the UK.

Table 1: 2013 anonymous questionnaire – ratings (%)

			, ,			
	Excellent	Good	Satisfactory	Poor	Very poor	No. of replies
Selection and placement procedures	53	38	7	2	<1	278
ACU's administration overall	57	35	7	<1	<1	405
Standard of supervision/teaching	58	33	6	2	0	413
Access to library	68	27	4	1	0	408
Access to computing facilities	64	29	5	2	0	408
Access to laboratories	46	46	6	1	0	208
Academic facilities overall	54	42	4	<1	0	413
Course of study overall	48	42	8	1	1	413
Academic experience overall	53	42	5	1	<1	411
Institutions' provision of welfare advice	24	52	18	4	1	402
Overall experience of living in the UK	39	52	9	1	0	411

Table 2: 2008-2013 anonymous questionnaires – combined ratings for 'excellent' and 'good' (%)

	2009	2010	2011	2012	2013
Selection and placement procedures	90	92	93	89	91
ACU's administration overall	92	95	94	93	92
Standard of supervision/teaching	87	90	91	87	92
Access to library	95	92	92	94	95
Access to computing facilities	91	92	89	92	93
Access to laboratories	89	91	88	87	92
Academic facilities overall	93	93	95	94	95
Course of study overall	85	86	91	88	90
Academic experience overall	92	91	93	93	94
Institutions' provision of welfare advice	72	74	73	75	77
Overall experience of living in the UK	87	91	91	92	91

2012 awards

In addition to the sections of this report that present the total numbers of awards held in 2012-2013, we also present numbers of new awards taken up in 2012-2013 (referred to as 'New awards 2012'). During the report year, a number of meetings took place to select the 2013 intake; these will be reported as new awards for 2013 in the next Annual Report for the year ending 30 September 2014.

1,495 awards were held in the 2012-2013 report year. 853 of these were new 2012 awards taken up, representing the intake for the second year of the 2011-2015 funding period. A breakdown of these new and on award figures can be seen in Tables 3, 4 and 5.

For this round of selections, a higher number of invitations to nominate were issued, reflecting the increased budget available. 907 nominations were received for DFID-funded awards (excluding Distance Learning Scholarships and Shared Scholarships), which is a considerable increase compared with previous years – 763 were received in 2011, and 832 in 2010. From these 907 nominations, 522 selections were made (excluding Distance Learning and Shared Scholarships), again a higher number than previous years – 421 in 2011 and 414 in 2010. The proportion of selections from eligible nominations this year is 58%. Increased numbers of awards taken up in 2012 compared with 2011 can be seen in Table 5.

Table 3: 2012-2013 - on award

Scheme	Number of award holders
Scholarships*	503
Shared Scholarships	195
Distance Learning Scholarships	606
Academic Fellowships	75
Professional Fellowships	116
Total	1495

^{*} of which scholarships to university staff = 107 and Split-site Scholarships = 37

Table 4: 2012-2013 awards by region*

-	•	
Region	Awards held	New awards 2012
Sub-Saharan Africa	983	547
South Asia	394	238
Southeast Asia	15	7
Australasia	11	3
Pacific	9	6
Caribbean	68	46
North America	12	5
Europe	3	1
Total	1495	853
*: 1 1: 01 10 1 1:		

^{*} including Shared Scholarships

Table 5: 2011 and 2012 new awards by type of study

Type of study	New awards 2011	New awards 2012
PhD	104	104
Split-site PhD	26	34
Master's	92	119
Master's (Shared Scholarships)	158	188
Master's (Distance Learning)	201	217
Academic Fellowships	53	75
Professional Fellowships	103	116
Total	737	853

UK universities directly recruit and select Shared Scholarship and Distance Learning Scholarship candidates, whose awards are confirmed by the CSC's selection committees. For Shared Scholarships, universities approved applications from 323 candidates and the CSC selected 215 candidates for a take-up of 188 awards (in the previous year, applications from 285 candidates were approved and 182 were selected for a take-up of 158 awards). For Distance Learning Scholarships, universities approved 346 applications and the CSC made 236 selections (equivalent figures in the previous year are 281 applications and 213 selections). Both these schemes also had increased numbers of selections this year.

There were also 11 selections for awards for doctoral study funded by BIS and the Scottish Government, out of 67 nominations. 9 candidates took up awards, and a similar-sized programme will run in 2013. Funding for this scheme is available until 2015.

It should be emphasised that, before nomination to the CSC, most candidates have undergone a highly competitive selection process in their own country.

Region

46 countries were represented in the 2012 intake for Commonwealth Scholarships and Fellowships (see pages 18-20). When selecting candidates, the CSC's primary concern is that successful applicants should be of the highest calibre. As a result, the CSC does not operate specific quotas for individual Commonwealth countries. It does, however, have broad regional selection

targets for those scholarship candidates funded by DFID. For the 2012 intake, targets were broadly met, as can be seen from Table 6, with sub-Saharan Africa taking 54% of the awards, South Asia 34%, and the remaining small states (encompassing the Pacific, Caribbean and Southeast Asia) 12%.

Level of study

The CSC continues to aim for a target of 60:40 for taught and research provision for DFID-funded scholarships nominated by national nominating agencies, in order to reflect the increased number of highly relevant and targeted Masters' degrees available, and also to deal with the increasing cost of doctoral scholarships. 65% of selections for 2012 DFID-funded scholarships were for Master's programmes and 35% for doctoral study. Doctoral-level scholarships remain a significant part of the CSC's portfolio of awards, both in traditional and split-site modes, and it is committed to offering these for the foreseeable future. In addition to the DFID-funded scholarships already mentioned and Split-site Scholarships for doctoral study, 78% of scholarships awarded to university staff in developing countries in this report year were for doctoral study.

Gender

This year, the CSC continued to focus on encouraging the participation of women in all its programmes. While positive discrimination is not a factor in selection, the importance of a fair gender balance is highlighted to nominating agencies.

In 2012, 40% of nominations received for all DFID-funded scholarships (including Distance Learning Scholarships and Shared Scholarships) were female candidates. 46% of selected candidates were female.

The proportions of women nominated and selected for Academic Fellowships are typically lower, and in 2012 26% of nominations and 31% of selections were female candidates. For 2012 Professional Fellowships, the proportions increased; women comprised 43% of nominated candidates and 41% of selected candidates.

During the report year, the CSC decided to invite nominations for 2013 awards from women's universities in South Asia and from the Forum for African Women Educationalists, to increase the number of female nominations.

In terms of support on award, provision is made for award holders on longer awards who are accompanied by their families.

The CSFP

As part of the UK's contribution to the Commonwealth Scholarship and Fellowship Plan (CSFP), the CSC also nominates UK candidates for Commonwealth Scholarships offered by other Commonwealth countries. In 2012-2013, a total of 12 award holders from the UK were funded for Master's study in India, doctoral study in New Zealand, and postdoctoral study in Canada, in subjects including Mathematics, Theology, Indian Philosophy and Religion, Criminology, Glaciology, and Oceanography and Marine Biology.

Table 6: 2012 selections - DFID-funded scholarships by region*

Region	Target %	Actual %
Sub-Saharan Africa	50	54
South Asia	35	34
Small/Other states	15	12

^{*} including scholarships for postgraduate study, scholarships to university staff, and Split-site Scholarships, but not Distance Learning Scholarships or Shared Scholarships

Table 7: 2012 selections - scholarships by level

Scheme	Masters %	Doctorate %
BIS/SG-funded scholarships*	0	100
DFID-funded scholarships**	65	35
Total	62	38

^{*} offered for doctoral-level study only

Table 8: 2012 nominations and selections – gender*

Scheme	Women as % of nominations	Women as % of selections
All DFID-funded scholarships**	40	46
Academic Fellowships	26	31
Professional Fellowships	43	41

^{*} excluding BIS-funded scholarships

Table 9: 2012-2013 awards - UK Commonwealth Scholars

Host countries	On award
Canada	3
India	1
New Zealand	8

^{**} excluding scholarships to university staff, Split-site Scholarships, Distance Learning Scholarships, and Shared Scholarships

^{**} including Distance Learning Scholarships and Shared Scholarships

2012 awards: nominations and selections

		Nominations received							Applications selected				
Region/Country	cs	CD	CF	СР	SS	Total	cs	CD	CF	СР	SS	Total	
Sub-Saharan Africa													
Botswana	10	28	0	2	1	41	6	17	0	2	0	25	
Cameroon	15	3	1	6	2	27	7	2	1	3	1	14	
Ghana	26	13	3	6	87	135	9	7	2	5	56	79	
Kenya	23	56	4	19	26	128	10	40	2	17	19	88	
Lesotho	2	1	1	0	0	4	1	1	0	0	0	2	
Malawi	18	6	1	2	1	28	12	5	1	2	1	21	
Mauritius	4	0	0	0	2	6	3	0	0	0	2	5	
Mozambique	7	5	0	2	0	14	4	5	0	2	0	11	
Namibia	2	3	0	0	0	5	0	3	0	0	0	3	
Nigeria	55	22	6	29	54	166	24	15	5	20	37	101	
Rwanda	10	16	0	3	1	30	3	10	0	2	1	16	
Seychelles	2	0	0	0	0	2	2	0	0	0	0	2	
Sierra Leone	13	8	0	2	4	27	5	8	0	2	4	19	
South Africa	54	7	0	3	6	70	32	3	0	3	6	44	
St Helena	1	0	0	0	0	1	1	0	0	0	0	1	
Swaziland	5	0	1	1	1	8	4	0	1	0	1	6	
Tanzania	21	44	1	12	3	81	8	29	1	10	3	51	
The Gambia	10	1	0	1	0	12	4	1	0	1	0	6	
Uganda	30	45	1	26	25	127	20	29	1	23	15	88	
Zambia	26	12	2	4	1	45	17	8	1	2	0	28	
Zimbabwe*	0	0	0	5	4	9	0	0	0	3	1	4	
Subtotal	334	270	21	123	218	966	172	183	15	97	147	614	
South Asia													
Bangladesh	58	3	18	3	21	103	37	2	10	2	13	64	
India	72	45	77	16	32	242	32	30	30	11	20	123	
Maldives	2	0	0	0	0	2	0	0	0	0	0	0	
Pakistan	52	12	17	4	36	121	28	9	6	4	25	72	
Sri Lanka	18	2	20	3	3	46	10	2	17	2	2	33	
Subtotal	202	62	132	26	92	514	107	43	63	19	60	292	
Southeast Asia													
Malaysia	9	0	0	1	4	14	7	0	0	1	2	10	
Singapore**	7	0	0	0	0	7	1	0	0	0	0	1	
Subtotal	16	0	0	1	4	21	8	0	0	1	2	11	
Australasia													
Australia**	14	0	0	0	0	14	2	0	0	0	0	2	
New Zealand**	10	0	0	0	0	10	2	0	0	0	0	2	
Subtotal	24	0	0	0	0	24	4	0	0	0	0	4	

		Non	ninatio	ns rec	eived			Ap	plicatio	ns sele	cted	
Region/Country	CS	CD	CF	СР	SS	Total	cs	CD	CF	СР	SS	Total
Pacific												
Papua New Guinea	1	4	0	0	0	5	0	3	0	0	0	3
Samoa	1	0	0	0	0	1	1	0	0	0	0	1
Solomon Islands	1	0	0	0	1	2	1	0	0	0	1	2
Subtotal	3	4	0	0	1	8	2	3	0	0	1	6
Caribbean												
Antigua and Barbuda	2	0	0	0	0	2	1	0	0	0	0	1
Bahamas	3	0	0	0	0	3	0	0	0	0	0	0
Barbados	3	1	0	0	0	4	2	0	0	0	0	2
Belize	1	0	0	0	0	1	1	0	0	0	0	1
Bermuda	2	0	0	0	0	2	1	0	0	0	0	1
Dominica	2	0	0	0	0	2	2	0	0	0	0	2
Grenada	4	0	0	0	0	4	4	0	0	0	0	4
Guyana	2	2	1	4	1	10	2	2	1	4	0	9
Jamaica	10	4	2	2	5	23	8	2	1	2	4	17
Montserrat	1	0	0	1	0	2	1	0	0	0	0	1
St Kitts and Nevis	1	0	0	0	0	1	1	0	0	0	0	1
St Lucia	2	1	0	4	1	8	1	1	0	0	1	3
St Vincent and The Grenadines	2	2	0	1	0	5	2	2	0	1	0	5
Trinidad and Tobago	7	0	0	1	1	9	4	0	0	0	0	4
Turks and Caicos Islands	1	0	0	0	0	1	0	0	0	0	0	0
Subtotal	43	10	3	13	8	77	30	7	2	7	5	51
North America												
Canada**	22	0	0	0	0	22	5	0	0	0	0	5
Subtotal	22	0	0	0	0	22	5	0	0	0	0	5
Europe												
Cyprus**	7	0	0	0	0	7	1	0	0	0	0	1
Malta**	4	0	0	0	0	4	0	0	0	0	0	0
Subtotal	11	0	0	0	0	11	1	0	0	0	0	1
Total	655	346	156	163	323	1643	329	236	80	124	215	984

Key

CS – Scholarships for postgraduate study

CD – Distance Learning Scholarships

CF – Academic Fellowships

CP – Professional Fellowships

SS - Shared Scholarships

^{*} Awards offered to build the capacity of civil society organisations

^{**} Awards funded by the Department for Business, Innovation and Skills and the Scottish Government

2012 awards: participation by UK institutions

Institution	CS	CD	CF	СР	SS	Total
Aberdeen Maternity Hospital	1	0	0	0	0	1
Aberystwyth University	0	0	0	0	1	1
Acid Survivors Trust International	0	0	0	1	0	1
Africa Foundation Stone	0	0	0	1	0	1
African Medical and Research Foundation	0	0	0	3	0	3
Anglican Alliance	0	0	0	4	0	4
Aston University	2	0	1	0	3	6
Bangor University	2	15	1	0	1	19
Bournemouth University	0	0	0	0	1	1
Brunel University	2	0	0	0	0	2
Cardiff Metropolitan University	2	0	0	0	0	2
Cardiff University	1	9	2	1	0	13
Chartered Institute of Environmental Health – East Midlands	0	0	0	1	0	1
Chartered Institute of Environmental Health – Greater London	0	0	0	1	0	1
Chartered Institute of Environmental Health – West Midlands	0	0	0	1	0	1
ChildHope UK	0	0	0	1	0	1
Childreach International	0	0	0	6	0	6
City University London	1	0	0	0	0	1
Coleraine Borough Council	0	0	0	1	0	1
Commonwealth Telecommunications Organisation	0	0	0	6	0	6
Conciliation Resources	0	0	0	8	0	8
Cranfield University	2	0	0	0	8	10
De Montfort University	0	0	1	1	1	3
Doncaster and Bassetlaw Hospitals NHS Foundation Trust	0	0	0	1	0	1
Durham University	3	0	1	0	3	7
East London NHS Foundation Trust	0	0	0	1	0	1
Environment Agency	0	0	0	6	0	6
Garforth Academy	0	0	0	2	0	2
George House Trust	0	0	0	2	0	2
Glasgow Caledonian University	1	0	0	0	0	1
Henson Editorial Services and North Staffordshire Press Ltd	0	0	0	3	0	3
Heriot-Watt University	4	0	0	0	1	5
Hogan Lovells LLP	0	0	0	2	0	2
Imperial College London	7	0	1	0	0	8
Institute of Development Studies, Sussex	0	0	0	0	2	2
John Innes Centre, Norwich	0	0	1	0	0	1
Keele University	0	0	0	0	1	1
King's College Hospital	0	0	0	1	0	1
Kingston University	1	0	0	0	0	1
Lancaster University	1	0	2	0	1	4
Leeds General Infirmary	0	0	1	0	0	1
Leeds Metropolitan University	0	0	0	0	8	8
Liverpool Hope University	0	0	0	0	1	1
Liverpool Mulago Partnership for Women's and Children's Health	0	0	0	2	0	2
Liverpool School of Tropical Medicine	1	0	1	0	0	2
London South Bank University	0	15	0	0	1	16
Loughborough University	4	0	2	0	2	8
Migrating out of Poverty Research Programme Consortium	0	0	0	2	0	2
National Union of Teachers	0	0	0	1	0	1
	0	0	0	1	0	1
National Youth Agency	U	U	U	ı	U	

Institution	CS	CD	CF	СР	SS	Total
Natural History Museum	0	0	1	0	0	1
Newcastle University	5	0	1	2	4	12
NHS Bristol	0	0	0	1	0	1
Northumbria Healthcare NHS Foundation Trust	0	0	0	1	0	1
Northumbria University	0	0	1	0	3	4
Nuffield Orthopaedic Centre	0	0	1	0	0	1
Open University	0	30	0	0	0	30
Parliamentary Office of Science and Technology	0	0	0	1	0	1
Partnerships in Health Information	0	0	0	2	0	2
Plymouth University	1	0	1	0	0	2
Queen Margaret University	1	0	1	0	2	4
Queen's University Belfast	2	0	0	0	2	4
Robert Gordon University	1	0	0	0	0	1
Robert Jones and Agnes Hunt Orthopaedic Hospital, Oswestry	0	0	1	0	0	1
Rothamsted Research (BBSRC)	0	0	2	0	0	2
Roughton International	0	0	0	1	0	1
Royal Botanic Gardens	0	0	1	0	0	1
Royal College of Art	0	0	0	0	1	1
Sheffield Hallam University	1	0	0	0	3	4
Sheffield Health and Social Care NHS Foundation Trust	0	0	0	3	0	3
St James' University Hospital (Leeds)	0	0	1	0	0	1
Swansea University	3	0	0	0	0	3
TackleAfrica	0	0	0	1	0	1
Teesside University	1	0	0	0	0	1
Terrence Higgins Trust	0	0	0	2	0	2
The Haven Wolverhampton	0	0	0	8	0	8
The Law Society	0	0	0	4	0	4
The Leprosy Mission International	0	0	0	1	0	1
The Meriden Family Programme	0	0	0	2	0	2
University Hospital Aintree	1	0	0	0	0	1
University of Aberdeen	4	0	2	1	0	7
University of Bath	1	10	2	0	3	16
University of Bedfordshire	0	0	0	0	1	1
University of Birmingham	7	0	2	0	3	12
University of Bradford	0	0	1	0	0	1
University of Bristol	7	0	0	1	6	14
University of Cambridge	11	0	1	0	22	34
University of Dundee	0	0	1	0	1	2
University of East Anglia	3	0	0	0	2	5
University of East London	0	0	0	2	0	2
University of Edinburgh	13	15	3	6	4	41
University of Essex	3	0	0	0	0	3
University of Exeter	1	0	2	0	3	6
University of Glasgow	4	0	3	2	7	16
University of Greenwich	2	0	0	0	7	9
University of Hertfordshire	1	0	0	0	0	1
University of Hull	0	0	1	0	4	5
University of Kent	4	0	1	0	1	6
University of Leeds	12	0	2	0	6	20
University of Leicester	3	5	0	0	3	11
	-	-	-	-	-	

Institution	CS	CD	CF	СР	SS	Total
University of Liverpool	3	16	3	6	3	31
University of London						
Birkbeck, University of London	2	0	0	0	1	3
Goldsmiths, University of London	1	0	0	0	1	2
Institute of Education	2	15	0	0	2	19
King's College London	5	0	2	0	5	12
London School of Economics and Political Science	2	0	0	0	5	7
London School of Hygiene and Tropical Medicine	8	16	0	0	4	28
Queen Mary, University of London	5	0	0	0	0	5
Royal Holloway, University of London	1	0	0	0	0	1
Royal Veterinary College	1	10	3	0	2	16
SOAS, University of London	2	15	0	0	2	19
UCL Eastman Dental Institute	1	0	0	0	0	1
UCL School of Pharmacy	2	0	1	0	0	3
University College London	13	0	1	0	4	18
University of Manchester	18	10	3	0	2	33
University of Nottingham	7	0	4	0	8	19
University of Oxford	13	5	1	0	3	22
University of Portsmouth	1	0	0	0	0	1
University of Reading	10	0	2	0	0	12
University of Roehampton	0	0	0	5	0	5
University of Salford	1	0	0	0	0	1
University of Sheffield	3	0	0	0	1	4
University of Southampton	4	10	2	0	3	19
University of St Andrews	1	0	0	0	1	2
University of Stirling	2	10	0	0	1	13
University of Strathclyde	4	0	1	0	5	10
University of Surrey	3	0	2	0	0	5
University of Sussex	6	0	0	0	0	6
University of the West of England	0	0	0	0	2	2
University of the West of Scotland	0	0	1	0	2	3
University of Wales, Newport	0	0	1	0	1	2
University of Warwick	3	1	1	0	5	10
University of Westminster	2	0	0	0	0	2
University of Worcester	0	0	0	0	2	2
University of York	4	10	1	0	0	15
Widows and Orphans International	0	0	0	4	0	4
Total	257	217	75	116	188	853

Figures in this table refer to awards taken up in 2012-2013.

Key

CS – Scholarships for postgraduate study

CD – Distance Learning Scholarships

CF – Academic Fellowships

CP – Professional Fellowships

SS – Shared Scholarships

2012 awards: participation by overseas institutions

Region/Country/Institution	cs	CD	CF	Total
Sub-Saharan Africa				
Botswana				
Botho College	0	15	0	15
Subtotal	0	15	0	15
Cameroon				
University of Buea	0	0	1	1
University of Dschang	1	0	0	1
Subtotal	1	0	1	2
Ghana				
Kwame Nkrumah University of Science and Technology, Kumasi	1	0	1	2
University of Cape Coast	1	0	0	1
University of Ghana	1	0	1	2
Subtotal	3	0	2	5
Kenya				
Egerton University	1	0	0	1
Moi University	1	0	2	3
Subtotal	2	0	2	4
Malawi				
University of Malawi	4	0	1	5
Subtotal	4	0	1	5
Mauritius				
University of Mauritius	1	0	0	1
Subtotal	1	0	0	1
Nigeria				
Ahmadu Bello University	1	0	0	1
Federal University of Technology, Akure	1	0	0	1
Michael Okpara University of Agriculture, Umudike	2	0	0	2
Obafemi Awolowo University	0	0	3	3
University of Agriculture, Abeokuta	1	0	0	1
University of Calabar	0	0	1	1
University of Ilorin	1	0	0	1
University of Lagos	1	0	0	1
University of Nigeria	1	0	1	2
University of Uyo	2	0	0	2
Subtotal	10	0	5	15
South Africa				
Nelson Mandela Metropolitan University	1	0	0	1
University of Cape Town	1	0	0	1
University of Pretoria	0	5	0	5
University of Stellenbosch	2	0	0	2
Subtotal	4	5	0	9
Swaziland				
University of Swaziland	2	0	0	2
Subtotal	2	0	0	2

Region/Country/Institution	CS	CD	CF	Total
Tanzania				
Muhimbili University of Health and Allied Sciences	1	0	0	1
National Construction Council, Tanzania	0	10	0	10
Sokoine University of Agriculture	0 1	0	0 1	2
University of Dar es Salaam Subtotal	2	14	1	17
Subtotal	2	14		17
Uganda				
Islamic University in Uganda	1	0	0	1
Kulika Educational Trust	0	15	0	15
Makerere University	2	30	0	32
Mbarara University of Science and Technology	5	0	1	6
Subtotal	8	45	1	54
Zambia				
Copperbelt University	2	0	0	2
University of Zambia	3	6	1	10
Subtotal	5	6	1	12
Coulth Agia				
South Asia				
Bangladesh Bangabandhu Sheikh Mujibur Rahman Agricultural University	0	0	1	1
Bangladesh University of Engineering and Technology	0	0	1	1
Chittagong Veterinary and Animal Science University	0	0	1	1
Comilla University	1	0	0	1
Hajee Mohammad Danesh University of Science and Technology	0	0	1	1
Jagannath University	1	0	0	1
Jahangirnagar University	0	0	1	1
Khulna University	0	0	1	<u> </u>
Noakhali Science and Technology University	1	0	0	1
Shahjalal University of Science and Technology	1	0	0	1
University of Chittagong	0	0	1	1
University of Dhaka	2	0	2	4
University of Rajshahi	0	0	1	1
Subtotal	6	0	10	16
India				
All India Institute of Medical Sciences	0	0	2	2
Bharathidasan University	0	0	1	1
Birla Institute of Technology	1	0	0	1
Central Institute of Mining and Fuel Research, Dhanbad	0	0	2	2
Confederation of Indian Industry	0	1	0	1
Gautam Buddh Technical University	0	0	1	
Guru Angad Dev Veterinary and Animal Sciences University	0	0	1	
Guru Gobin Singh Indrasprastha University	1	0	0	
Indian Agricultural Research Institute	0	0	1	
Indian Institute of Management, Indore	1	0	0	1
Jawaharlal Nehru University	1	0	1	2
Karunashraya Hospice	0	9	0	9
Kurukshetra University	0	0	2	2
Madurai-Kamaraj University	1	0	0	1
Mahatma Gandhi University	0	0	1	1
Manipur University	2	0	1	1
National Chemical Laboratory, Pune		0	0	2
National Research Centre on Plant Biotechnology	0	0	1	1
NIIT University, Neemrana Pabindra Bharati University	0	0	1 1	1
Rabindra Bharati University	0	0	1	1
Ravenshaw University	U	U	ı	Т

Region/Country/Institution	CS	CD	CF	Total
School of Planning and Architecture	0	0	1	1
Sree Chitra Tirunal Institute for Medical Science and Technology	0	0	1	1
Sri Venkateswara University	0	0	1	1
Tata Institute of Social Sciences	1	0	0	1
Tripura University	0	0	1	1
University of Delhi	0	0	4	4
University of Kerala	0	0	1	1
Visweswariah Technological University	1	0	0	1
Subtotal	9	10	26	45
Pakistan				
Aga Khan Foundation	0	15	0	15
Bahauddin Zakariya University	0	0	1	1
COMSATS Institute of Information Technology	1	0	0	1
Gomal University	1	0	0	1
Institute of Management Sciences, Peshawar	1	0	0	1
Lahore College for Women	1	0	0	1
Shifa College of Medicine	0	0	1	1
University of Engineering and Technology, Peshawar	1	0	0	1
University of Karachi	2	0	0	2
University of Sargodha	0	0	2	2
University of the Punjab, Lahore	0	0	1	1
Subtotal	7	15	5	27
Sri Lanka				
Open University of Sri Lanka	0	0	1	1
Sabaragamuwa University of Sri Lanka	0	0	2	2
University of Colombo, Sri Lanka	0	0	3	3
University of Jaffna, Sri Lanka	1	0	1	2
University of Moratuwa, Sri Lanka	0	0	1	1
University of Peradeniya, Sri Lanka	0	0	6	6
University of Ruhuna, Sri Lanka	0	0	2	2
University of Sri Jayewardenepura, Sri Lanka	0	0	1	1
Subtotal	1	0	17	18
Southeast Asia				
Malaysia				
Universiti Teknologi Malaysia	1	0	0	1
Subtotal	1	0	0	1
Caribbean				
Barbados				
University of the West Indies, Cave Hill Campus	1	0	0	1
Subtotal	1	0	0	1
Cuurana				
Guyana				
University of Guyana	1 1	0	1	2
Subtotal	1	U	1	2
Jamaica				
University of the West Indies	0	0	1	1
University of the West Indies, Mona Campus	1	0	0	1
Subtotal	1	0	1	2
Total	69	110	74	253

Figures in this table refer to awards taken up in 2012-2013.

Key

CS – Scholarships for postgraduate study

2012 awards: Scholars by country and field of study

	Agriculture and forestry	Arts	Medicine	Pure science	Social science	Technology	Veterinary science	Total
Region/Country Sub-Saharan Africa	₹	ts .	16	О	O O	VE	Θ Θ	<u>a</u>
Botswana	1	0	2	1	3	16	0	23
Cameroon	1	0	5	0	 1	2	0	9
Ghana	3	1	10	13	31	2	0	60
Kenya	2	<u>'</u> 1	8	9	41	2	0	63
Lesotho	0	0	0	0	1	0	0	1
Malawi	1	2	6	3	6	0	0	18
Mauritius	0	1	0	0	3	1	0	5
Mozambique	0	0	0	1	1	0	0	2
Namibia	1	0	0	0	2	0	0	3
Nigeria	2	2	17	16	13	14	2	66
Rwanda	0	0	0	0	10	1	0	11
Seychelles	0	0	0	1	1	0	0	2
Sierra Leone	1	0	0	0	12	3	0	16
South Africa	0	4	5	3	14	1	0	27
St Helena	0	0	0	0	0	0	1	1
Swaziland	0	0	2	2	0	0	0	4
Tanzania	0	0	11	1	8	13	4	37
The Gambia	1	0	1	1	1	1	0	5
Uganda	3	1	8	7	34	7	0	60
Zambia	3	0	0	3	8	4	7	25
Zimbabwe*	0	0	0	0	1	0	0	1
Subtotal	19	12	75	61	191	67	14	439
South Asia								
Bangladesh	0	4	1	17	13	4	0	39
India	1	2	27	6	23	9	1	69
Pakistan	0	1	6	9	12	18	0	46
Sri Lanka	1	0	1	5	1	0	1	9
Subtotal	2	7	35	37	49	31	2	163
Southeast Asia								
Malaysia	0	1	0	2	0	3	0	6
Subtotal	0	1	0	2	0	3	0	6
Australasia								
Australia**	0	0	1	0	1	0	0	2
New Zealand**	0	0	1	0	0	0	0	1
Subtotal	0	0	2	0	1	0	0	3

Region/Country	Agriculture and forestry	Arts	Medicine	Pure science	Social science	Technology	Veterinary science	Total
Pacific	-							
Papua New Guinea	1	0	0	0	2	0	0	3
Samoa	0	0	0	0	1	0	0	1
Solomon Islands	0	0	0	0	2	0	0	2
Subtotal	1	0	0	0	5	0	0	6
Caribbean								
Antigua and Barbuda	0	0	0	1	0	0	0	1
Barbados	0	0	0	1	1	0	0	2
Belize	0	0	0	0	1	0	0	1
Bermuda	0	0	0	0	1	0	0	1
Dominica	1	0	0	0	0	0	0	1
Grenada	1	0	0	0	3	0	0	4
Guyana	1	0	1	0	1	1	0	4
Jamaica	1	0	1	4	7	1	0	14
Montserrat	0	0	1	0	0	0	0	1
St Kitts and Nevis	0	0	1	0	0	0	0	1
St Lucia	0	0	1	0	2	0	0	3
St Vincent and The Grenadines	0	0	0	0	3	0	0	3
Trinidad and Tobago	0	0	2	0	1	0	0	3
Subtotal	4	0	7	6	20	2	0	39
North America								
Canada**	0	1	1	0	3	0	0	5
Subtotal	0	1	1	0	3	0	0	5
Europe								
Cyprus**	0	0	0	0	1	0	0	1
Subtotal	0	0	0	0	1	0	0	1
Total	26	21	120	106	270	103	16	662

Figures in this table refer to awards taken up in 2012-2013.

Includes:

CS – Scholarships for postgraduate study

CD – Distance Learning Scholarships

SS – Shared Scholarships

^{*} Award not made via national nominating agency (government) route
** Awards funded by the Department for Business, Innovation and Skills and the Scottish Government

2012 awards: Fellows by country and field of study

			Aca	demi	c Fel	lows			Professional Fellows								
Region/Country Sub-Saharan Africa	Agriculture and forestry	Arts	Medicine	Pure science	Social science	Technology	Veterinary science	Subtotal	Climate change (Saltire)	Economic growth	Education	Engineering/Science/Technology	Environment	Governance	Public Health	Subtotal	Total
Botswana	0	0	0	0	0	0	0	0	0	0	0	1	0	1	0	2	2
Cameroon	0	0	0	1	0	0	0	1	0	0	0	2	0	1	0	3	4
Ghana	0	0	1	1	0	0	0	2	2	0	1	0	0	0	2	5	7
Kenya	0	1	0	0	0	1	0	2	4	0	0	2	2	1	8	17	19
Malawi	0	0	0	0	1	0	0	1	0	0	0	0	0	1	1	2	3
			0		0			0				0			0	2	2
Mozambique Nigeria	0	0	0	0	0	2	0	5	0	0	1	0	0	1		20	25
Rwanda		0	0	3		0			0	0	3			5 1	12 0	1	1
Sierra Leone	0		0	0	0		0	0	0	0	0	0	0				
South Africa	0	0	0	0	0	0	0	0	0	2	0 1	0	0	0	0	3	3
Swaziland		0	0	0		0	0	1	0	0	0	0	0		0	0	1
Tanzania	0	0	0	0	1 0	1	0	1	0	0	0	0	2	3	4	9	10
The Gambia	0	0	0	0	0	0	0	0	0	0	1	0	0	0	0	1	1
Uganda	0	0	0	0	1	0	0	1	0	1	0	0	2	2	17	22	23
Zambia	0	0	0	0	0	0	1	1	0	0	0	0	0	2	0	2	3
Zimbabwe*	0	0	0	0	0	0	0	0	0	0	0	0	0	0	2	2	2
Subtotal	0	1	1	5	3	4	1	15	6	3	7	5	6	18	48	93	108
Gustotai	Ů	Ċ	•		Ů	7	•	10	•	Ů	•	Ů	Ů	10	40	50	100
South Asia																	
Bangladesh	1	0	0	6	1	2	0	10	0	0	1	0	0	1	0	2	12
India	1	2	4	12	4	2	1	26	0	0	3	0	0	5	2	10	36
Pakistan	0	1	1	2	0	1	0	5	0	0	0	0	0	2	1	3	8
Sri Lanka	2	1	0	10	3	0	1	17	0	0	1	1	0	0	0	2	19
Subtotal	4	4	5	30	8	5	2	58	0	0	5	1	0	8	3	17	75
Southeast Asia																	
Malaysia	0	0	0	0	0	0	0	0	0	0	0	0	0	1	0	1	1
Subtotal	0	0	0	0	0	0	0	0	0	0	0	0	0	1	0	1	1
Caribbean																	
Guyana	0	0	0	0	1	0	0	1	0	0	0	0	2	0	0	2	3
Jamaica	0	0	0	0	1	0	0	1	0	0	0	1	0	0	1	2	3
St Vincent and The Grenadines	0	0	0	0	0	0	0	0	0	0	1	0	0	0	0	1	1
Subtotal	0	0	0	0	2	0	0	2	0	0	1	1	2	0	1	5	7
Total	4	5	6	35	13	9	3	75	6	3	13	7	8	27	52	116	191

Figures in this table refer to awards taken up in 2012-2013, and are the same as those for fellowship awards held in 2012-2013, so no separate table is required.

^{*} Awards offered to build the capacity of civil society organisations

Awards held in 2012-2013: participation by UK institutions

Natirution
Aberystwyth University
Acid Survivors Trust International 0 0 0 1 0 3 0 3 0 3 0 3 0 3 0 3 0 3 0 3 0 3 0 3 0 1 0
African Medical and Research Foundation 0 0 0 3 0 3 0 3 0 3 0 4 0 4 0 4 0 4 0 4 0 4 0 4 0 4 0 4 0 4 0 4 0 4 0 4 0 4 0 4 0 4 0 4 Aston University 2 1 1 0 1 3 27 1 0 1 3 20 0 0 0 1 1 3 20 0 0 0 1 1 3 20 0
Anglican Alliance 0 0 0 4 0 4 Aston University 2 1 1 0 3 7 Bangor University 0 0 0 0 0 1 3 Bournemouth University 2 0 </td
Anglican Alliance 0 0 0 4 0 4 Aston University 2 1 1 0 3 7 Bangor University 0 0 0 0 0 1 3 Bournemouth University 2 0 </td
Aston University
Bangor University 3 27 1 0 1 3 3 3 27 1 0 1 3 3 3 3 3 3 3 3 3
Bournemouth University
Brunel University 2 0 0 0 0 2 Cardiff Metropolitan University 2 0
Cardiff Metropolitan University 2 0 0 0 0 Cardiff University 4 38 2 1 0 4 Chartered Institute of Environmental Health – East Midlands 0 0 0 1 0 1 Chartered Institute of Environmental Health – Greater London 0 0 0 1 0 1 0 1 0 1 0 1 0 1 0 1 0 1 0 1 0 1 0 1 0 1 0 1 0 1 0 1 0 1 0 0 0 1 0 0 0 1 0
Cardiff University 4 38 2 1 0 4 Chartered Institute of Environmental Health – East Midlands 0 0 0 1 0 1 Chartered Institute of Environmental Health – Greater London 0 0 0 1 0 1 Childread Institute of Environmental Health – West Midlands 0 0 0 1 0 1 0 1 0 1 0 1 0 1 0 1 0 1 0 1 0 1 0 1 0 1 0 0 0 1 0 0 0 1 0
Chartered Institute of Environmental Health – East Midlands 0 0 0 1 0 1 Chartered Institute of Environmental Health – Greater London 0 0 0 1 0 1 Chartered Institute of Environmental Health – West Midlands 0 0 0 1 0 1 Childreach International 0 0 0 1 0 1 0 1 0 1 0
Chartered Institute of Environmental Health – Greater London 0 0 0 1 0 1 Chartered Institute of Environmental Health – West Midlands 0 0 0 1 0 1 0 1 0 1 0 1 0 1 0 1 0 1 0 1 0 1 0 1 0
Chartered Institute of Environmental Health – West Midlands 0 0 0 1 0 1 ChildHope UK 0 0 0 0 1 0 1 Childreach International 0 0 0 0 6 0 6 City University London 1 0
ChildHope UK 0 0 0 1 0 1 Childreach International 0 0 0 6 0 6 City University London 1 0
Childreach International 0 0 0 6 0 City University London 1 0 </td
City University London 1 0 0 0 0 Coleraine Borough Council 0 0 0 1 0 0 Commonwealth Telecommunications Organisation 0 0 0 6 0 0 Conciliation Resources 0 0 0 8 0 8 Cranfield University 6 0 0 0 8 1 De Montfort University 0 0 1 1 1 3 Durham University 0 0 0 1 0 1 Durham University 11 0 1 0 1 East London NHS Foundation Trust 0 0 0 1 0 1 Environment Agency 0 <td< td=""></td<>
Coleraine Borough Council 0 0 0 1 0 1 Commonwealth Telecommunications Organisation 0 0 0 6 0 6 0 6 0 6 0 6 0 6 0 0 8 0 8 0 8 0 8 0 8 0 8 0 8 0 8 0 8 0 8 0 8 0 8 0 8 0 8 0 8 0 8 0 8 0 8 0 8 1 0 0 0 0 8 1 1 1 1 1 3 1 1 1 1 3 1 1 1 1 1 3 1 1 1 1 1 1 1 1 1 1 1 1 1 1 1 1 1 1 <td< td=""></td<>
Commonwealth Telecommunications Organisation 0 0 0 6 0 6 0 6 0 6 0 0 8 0 8 0 8 0 8 0 8 0 8 0 8 0 8 0 8 0 8 0 8 0 8 0 8 0 8 0 0 0 0 0 8 1 0 0 0 0 8 1 0
Conciliation Resources 0 0 0 8 0 8 Cranfield University 6 0 0 0 8 1 De Montfort University 0 0 1 1 1 3 Doncaster and Bassetlaw NHS Foundation Trust 0 0 0 1 0 1 Durham University 11 0 1 0 3 1 East London NHS Foundation Trust 0 0 0 1 0 1 Environment Agency 0 0 0 6 0 6 Garforth Academy 0 0 0 0 2 0 2 George House Trust 0 0 0 0 2 0 2
Cranfield University 6 0 0 0 8 1 De Montfort University 0 0 1 1 1 3 Doncaster and Bassetlaw NHS Foundation Trust 0 0 0 1 0 1 Durham University 11 0 1 0 3 1 East London NHS Foundation Trust 0 0 0 1 0 1 Environment Agency 0 0 0 6 0 6 Garforth Academy 0 0 0 2 0 2 George House Trust 0 0 0 2 0 2
De Montfort University 0 0 1 1 1 Doncaster and Bassetlaw NHS Foundation Trust 0 0 0 1 0 1 Durham University 11 0 1 0 3 1 East London NHS Foundation Trust 0 0 0 1 0 1 Environment Agency 0 0 0 6 0 6 Garforth Academy 0 0 0 2 0 2 George House Trust 0 0 0 2 0 2
Doncaster and Bassetlaw NHS Foundation Trust 0 0 0 1 0 1 Durham University 11 0 1 0 3 1 East London NHS Foundation Trust 0 0 0 1 0 1 Environment Agency 0 0 0 6 0 6 Garforth Academy 0 0 0 2 0 2 George House Trust 0 0 0 2 0 2
Durham University 11 0 1 0 3 1 East London NHS Foundation Trust 0 0 0 1 0 1 Environment Agency 0 0 0 0 6 0 Garforth Academy 0 0 0 2 0 2 George House Trust 0 0 0 2 0 2
East London NHS Foundation Trust 0 0 0 1 0 1 Environment Agency 0 0 0 6 0 6 Garforth Academy 0 0 0 2 0 2 George House Trust 0 0 0 2 0 2
Environment Agency 0 0 0 6 0 6 Garforth Academy 0 0 0 2 0 2 George House Trust 0 0 0 2 0 2
Garforth Academy 0 0 0 2 0 2 George House Trust 0 0 0 2 0 2
George House Trust 0 0 0 2 0 2
Glasgow Caledonian University
1 0 0 0 0
Harper Adams University 1 0 0 0 0 1
Henson Editorial Services and North Staffordshire Press Ltd 0 0 0 3 0 3
Heriot-Watt University 4 0 0 0 1
Hogan Lovells LLP 0 0 0 2 0 2
Imperial College London 15 0 1 0 0 1
Institute of Development Studies, Sussex 0 0 0 0 2 2
John Innes Centre, Norwich 0 0 1 0 0 1
Keele University 1 0 0 0 1 2
King's College Hospital 0 0 0 1 0 1
Kingston University 1 0 0 0 0 1
Lancaster University 2 0 2 0 1 5
Leeds General Infirmary 0 0 1 0 0 1
Leeds Metropolitan University 0 47 0 0 8 5
Liverpool Hope University 0 0 0 0 2 2
Liverpool John Moores University 2 0 0 0 0 2
Liverpool Mulago Partnership for Women's and Children's Health 0 0 0 2 0 2
Liverpool School of Tropical Medicine 3 0 1 0 0 4
London South Bank University 0 50 0 0 1 5
Loughborough University 6 25 2 0 2 3
Migrating out of Poverty Research Programme Consortium 0 0 0 2 0 2
<u> </u>

Institution	CS	CD	CF	СР	SS	Total
Natural History Museum	0	0	1	0	0	1
Newcastle University	11	0	1	2	4	18
NHS Bristol	0	0	0	1	0	1
Northumbria Healthcare NHS Foundation Trust	0	0	0	1	0	1
Northumbria University	0	0	1	0	3	4
Nuffield Orthopaedic Centre	0	0	1	0	0	1
Open University	0	60	0	0	0	60
Parliamentary Office of Science and Technology	0	0	0	1	0	1
Partnerships in Health Information	0	0	0	2	0	2
Peninsula College of Medicine and Dentistry	1	0	0	0	0	1
Plymouth University	1	0	1	0	0	2
Queen Margaret University	1	0	1	0	2	4
Queen's University Belfast	4	0	0	0	2	6
Robert Gordon University	1	0	0	0	0	1
Robert Jones and Agnes Hunt Orthopaedic Hospital, Oswestry	0	0	1	0	0	1
Rothamsted Research (BBSRC)	0	0	2	0	0	2
Roughton International	0	0	0	1	0	1
Royal Botanic Gardens	0	0	1	0	0	1
Royal College of Art	0	0	0	0	1	1
Sheffield Hallam University	2	0	0	0	4	6
Sheffield Health and Social Care NHS Foundation Trust	0	0	0	3	0	3
St James' University Hospital (Leeds)	0	0	1	0	0	1
Staffordshire University	1	0	0	0	0	1
Swansea University	3	0	0	0	0	3
TackleAfrica	0	0	0	1	0	1
Teesside University	1	0	0	0	0	1
Terrence Higgins Trust	0	0	0	2	0	2
The Haven Wolverhampton	0	0	0	8	0	8
The Law Society	0	0	0	4	0	4
The Leprosy Mission International	0	0	0	1	0	1
The Meriden Family Programme	0	0	0	2	0	2
University Hospital Aintree	1	0	0	0	0	1
University of Aberdeen	11	0	2	1	0	14
University of Bath	3	20	2	0	3	28
University of Bedfordshire	0	0	0	0	1	1
University of Birmingham	11	0	2	0	3	16
University of Bradford	1	0	1	0	0	2
University of Brighton	1	0	0	0	0	1
University of Bristol	12	0	0	1	6	19
University of Buckingham	0	0	0	0	1	1
University of Cambridge	21	0	1	0	22	44
University of Chester	0	0	0	0	1	1
University of Dundee	1	0	1	0	1	3
University of East Anglia	5	0	0	0	2	7
University of East London	1	0	0	2	0	3
University of Edinburgh	18	30	3	6	4	61
University of Essex	7	0	0	0	0	7
University of Exeter	4	0	2	0	3	9
University of Glasgow	8	0	3	2	7	20
University of Greenwich	3	0	0	0	9	12
University of Hertfordshire	1	0	0	0	0	1
University of Hull	0	0	1	0	4	5
University of Kent	7	0	1	0	1	9
University of Leeds	22	0	2	0	6	30
University of Leeds University of Leicester	7	20	0	0	3	30
University of Liverpool	6	16	3	6	3	34
Oniversity of Enterpoor	U	10	J	U		

Institution	CS	CD	CF	СР	SS	Total
University of London						
Birkbeck, University of London	4	0	0	0	1	5
Goldsmiths, University of London	4	0	0	0	1	5
Institute of Education	2	30	0	0	2	34
King's College London	9	0	2	0	5	16
London School of Economics and Political Science	4	0	0	0	5	9
London School of Hygiene and Tropical Medicine	16	68	0	0	4	88
Queen Mary, University of London	6	0	0	0	0	6
Royal Holloway, University of London	4	0	0	0	0	4
Royal Veterinary College	4	33	3	0	2	42
SOAS, University of London	6	32	0	0	2	40
UCL Eastman Dental Institute	1	0	0	0	0	1
UCL School of Pharmacy	9	0	1	0	0	10
University College London	24	0	1	0	4	29
University of Manchester	24	15	3	0	2	44
University of Northampton	1	0	0	0	0	1
University of Nottingham	15	8	4	0	8	35
University of Oxford	29	5	1	0	3	38
University of Portsmouth	1	0	0	0	0	1
University of Reading	18	0	2	0	0	20
University of Roehampton	0	0	0	5	0	5
University of Salford	1	0	0	0	0	1
University of Sheffield	6	4	0	0	1	11
University of Southampton	10	10	2	0	3	25
University of St Andrews	4	0	0	0	1	5
University of Stirling	6	29	0	0	1	36
University of Strathclyde	6	0	1	0	5	12
University of Surrey	3	0	2	0	0	5
University of Sussex	19	0	0	0	0	19
University of the West of England	0	0	0	0	2	2
University of the West of Scotland	0	0	1	0	2	3
University of Wales, Newport	0	0	1	0	1	2
University of Warwick	8	1	1	0	5	15
University of Westminster	3	0	0	0	0	3
University of Wolverhampton	1	0	0	0	0	1
University of Worcester	1	0	0	0	2	3
University of York	7	31	1	0	0	39
Widows and Orphans International	0	0	0	4	0	4
Total	503	606	75	116	195	1495

Key CS – Scholarships for postgraduate study

CD – Distance Learning Scholarships

CF – Academic Fellowships

CP – Professional Fellowships

SS – Shared Scholarships

Awards held in 2012-2013: Scholars by country and field of study

Region/Country	Agriculture and forestry	Arts	Medicine	Pure science	Social science	Technology	Veterinary science	Total
Sub-Saharan Africa	_			_				
Botswana	2	0	2	2	4	16	0	26
Cameroon	1	1	6	0	1	4	0	13
Ghana	7	2	15	16	45	6	1	92
Kenya	2	2	10	11	89	5	18	137
Lesotho	1	0	0	1	2	0	0	4
Malawi	3	4	12	4	16	1	0	40
Mauritius	0	2	0	0	3	2	0	7
Mozambique	0	0	2	1	1	0	0	4
Namibia	1 5	3	0	1	4	0	0	6
Nigeria			29	23	30	23	7	120
Rwanda	0	0	0	0	14	0	0	15 2
Seychelles Sierra Leone	0 1	0	5	2	1 24	4	0	36
South Africa	0	9	 11	6	22	2	0	50
St Helena	0	0	0	0	0	0	1	1
Swaziland	1	0	2	2	0	0	0	5
Tanzania	0	0	26	2	12	17	4	61
The Gambia	1	0	9	1	17	3	0	31
Uganda	6	5	23	12	77	13	6	142
Zambia	5	0	22	9	20	18	8	82
Zimbabwe*	0	0	0	0	1	0	0	1
Subtotal	36	28	174	94	383	115	45	875
Cubtotal	00	20		04	000	110	40	0.0
South Asia								
Bangladesh	11	6	9	24	26	9	4	89
India	4	5	62	15	43	16	1	146
Maldives	0	0	1	0	0	1	0	2
Pakistan	0	2	9	11	15	22	0	59
Sri Lanka	2	2	1	7	3	1	7	23
Subtotal	17	15	82	57	87	49	12	319
Southeast Asia								
Malaysia	0	1	0	5	1	5	1	13
Singapore**	0	0	0	0	1	0	0	1
Subtotal	0	1	0	5	2	5	1	14
Australasia								
Australia**	0	0	2	1	3	0	0	6
New Zealand**	0	1	2	0	2	0	0	5
Subtotal	0	1	4	1	5	0	0	11

Region/Country	Agriculture and forestry	Arts	Medicine	Pure science	Social science	Technology	Veterinary science	Total
Pacific		•						
Papua New Guinea	2	0	0	1	2	0	0	5
Samoa	0	0	0	0	1	0	0	1
Solomon Islands	0	0	0	0	2	0	0	2
Tonga	0	0	0	0	1	0	0	1
Subtotal	2	0	0	1	6	0	0	9
Caribbean								
Antigua and Barbuda	0	1	0	1	0	0	0	2
Barbados	0	0	0	1	1	0	0	2
Belize	0	0	0	0	1	0	0	1
Bermuda	0	0	0	0	1	0	0	1
Dominica	2	0	1	0	1	0	0	4
Falkland Islands	0	0	0	1	0	0	0	1
Grenada	1	0	0	0	3	0	0	4
Guyana	3	0	1	1	1	1	0	7
Jamaica	1	2	1	4	10	1	1	20
Montserrat	0	0	1	0	0	0	0	1
St Kitts and Nevis	0	0	1	0	1	0	0	2
St Lucia	0	0	2	0	3	2	0	7
St Vincent and The Grenadines	0	0	0	0	3	0	0	3
Trinidad and Tobago	0	0	2	1	3	0	0	6
Subtotal	7	3	9	9	28	4	1	61
North America								
Canada**	0	4	1	0	6	1	0	12
Subtotal	0	4	1	0	6	1	0	12
Europe								
Cyprus**	0	0	0	0	2	0	0	2
Malta**	0	0	0	0	1	0	0	1
Subtotal	0	0	0	0	3	0	0	3
Total	62	52	270	167	520	174	59	1304

Includes:

CS – Scholarships for postgraduate study

CD – Distance Learning Scholarships

SS – Shared Scholarships

^{*} Award not made via national nominating agency (government) route

^{**} Awards funded by the Department for Business, Innovation and Skills and the Scottish Government

Academic qualifications awarded

Academic qualifications notified to the CSC since publication of the last annual report.

Commonwealth Scholars

	Degree	Subject	Awarding institution
Bangladesh			
Sangita AHMED	PhD	Pathology (Bacterial Virulence and Motility)	Cambridge
Mosabber Uddin AHMED	PhD	Data and Sensor Fusing	Imperial
Sunjukta AHSAN	PhD	Microbiology/Genetics	Cambridge
Farhan AZIM	MA taught	Educational Assessment	Inst of Education
Mohammed Abu EUSUF	PhD	Dynamics of Urban Poverty in Bangladesh	Manchester
Lutfun Nahar LATA	MSc taught	Sociological Research	Manchester
Md Mizanur RAHMAN	PhD	Urban Sanitation in Low-Income Communities of Dhaka City	Durham
Abu Ashfaqur SAJIB	PhD	Stem Cell Research	Manchester
Md Reduwan Billah SHAH	PhD	Colour Chemistry	Heriot-Watt
Cameroon			
Gabriel TALONG	MSc taught	Petroleum Engineering	Heriot-Watt
Canada			
Adam Drew PERRY	DPhil	Law	Oxford
Todd D SCARTH	PhD	International Relations	Sussex
Ghana			
Evelyn Delali AHIALE	PhD	Government Policies and Agricultural Supply Responses	Reading
Hypolite BAYOR	PhD	Genetic and Morphological Variation of the Shea Tree	Reading
Emmanuel DUGAN	PhD	Soil Science	Reading
India			
Manjunatha Narayanappa BELAGANAHALLI	PhD	Molecular Biology	Pirbright
Jitendra Kumar BISWAL	PhD	Molecular Biology FMD Vaccine Study	Pirbright
Naveen Kumar DESIRAJU	MSc taught	Signal Processing and Machine Intelligence	Surrey
Shubham KANSAL	MSc taught	Advanced Solid State Chemistry and its Applications	Sheffield
Anupam PACHAURI	PhD	Education	Sussex
Swati PANDEY	MSc taught	Sustainable Energy Futures	Imperial
Keshav PARTHASARATHY	MSc taught	Economics	LSE
Prajakta Manohar PATIL	MRes	Science of Natural Hazards	Bristol
Santosh Kumar SINGH	PhD	Electronics	Cambridge
Deepanshu SRIVASTAVA	MSc taught	Advanced Engineering Materials	Manchester
Colin Harry VIEGAS	MSc taught	Communication Engineering	Manchester
Jamaica			
Taneisha Patricia BROWN	LLM	Law	LSE
Rohan Dayne HALL	MSc taught	Actuarial Science	Heriot-Watt
Nadine Nicole MUSCHETTE	MA taught	Development Education	Inst of Education
Andre Lloyd NELSON	MSc taught	Sustainable River Catchment Flood Management	Heriot-Watt

Kenya			
Mary Nthangu CHIRONGA	MSc taught	Development and Security	Bristol
Jacinta V Syombua MUINDE	MPhil taught	Social Anthropology	Cambridge
Peninah Muthoni Njiraine NGODA	PhD	Food Science	Queen's Belfast
Kawa Koul TONG	MPH	Public Health	Leeds
Eugene Odhiambo WALUVENGO	MSc taught	Information Systems	Surrey
Malawi			
Janet Laura BANDA	PhD	Land Law	London
Bester Aubrey KASOWANJETE	MSc taught	Urban and Regional Planning	Heriot-Watt
Alice KONYANI CHIKAFA	MSc taught	Midwifery	GCU
Paul M O Kenala MAKOCHO	PhD	Science Education	Leeds
Ethel Umali ZILIRAKHASU	MSc taught	International Business Management with HRM	Heriot-Watt
Malaysia			
Manraj Singh CHEEMA	PhD	Molecular Toxicology	Surrey
Marraj Sirigir OfficeWA	לווו ל	Wolcediai Toxicology	Surrey
Maldives			
Aishath RIZNA	LLM	Human Rights, Conflict and Justice	London
		5 ,	
Mauritius			
Vinoba GUNGABISSOON	PG Diploma	Electronic Engineering	Sheffield
Namibia			
Jason Shilongo SHIKALEPO	MSc taught	Economics and Finance	Bristol
New Zealand	BBI "		
Charlotte Maree GREENHALGH	DPhil	History	Oxford
Nigeria			
Oliver Okey Oji ENUOH	PhD	International Rural Development	Reading
Bernard Omodiagbon EROMOSELE		Reservoir Evaluation and Management	Heriot-Watt
Abayomi Samson FAPONLE	MSc taught	Biotechnology	Manchester
Bolaji Oladoyin OYEWOLE	MSc taught	Local Economic Development	LSE
Olumide Benedict TAIWO	MSc taught	Geoscience of Subsurface Exploration Appraisal and Development	Heriot-Watt
Eziuche Amadike UGBOGU	MSc taught	Food Science and Nutrition	Heriot-Watt
Pakistan			
Hassan Mazhar GOREJA	MPhil taught	Economics	Cambridge
Azka KHURSHID	MSc taught	Accounting and Finance	LSE
Waqas SAEED	PG Cert	Programme and Project Management	Warwick
Badar Bin SAQIB	MSc taught	Management and Strategy	LSE
Sierra Leone			
Alitta FORNA	PG Diploma	Development Studies	Manchester
-			

South Africa			
James Daniel DRAY	DPhil	African Politics	Oxford
Claire Susan FRANKLYN	LLM	Law	LSE
Nimi HOFFMANN	MPhil taught	Development Studies	Oxford
Lucille MAQUBELA	PhD	Sociology	Warwick
Candice Eleanor MOORE	PhD	International Relations	London
Timothy Thulisizwe PHAKATHI	DPhil	Social and Economic Development Policy	Oxford
		•	LSE
Guy Jano TRANGOS	MSc taught BCL	City Design and Social Science Civil Law	Oxford
Emma Rosemary WEBBER	BCL	Civil Law	Oxiora
Sri Lanka			
Pradeep Prasanna PRASANNA		Use of Micronutrients to Extend Viability of	
HERATHGE	PhD	Probiotic Yoghurt	Reading
Swaziland			
Sindisiwe Busisiwe MADUNA	MSc taught	Social Research	GCU
Silidisiwe busisiwe MADONA	Wide taught	Social Nesearch	900
Tanzania			
Veronica Shittah MIRAMBO	PhD	Environmental Engineering	Sheffield
Dorothy Godfrey PHUMBWE	PhD	Educational Management and Planning	Bristol
		g	
Uganda			
Ciriako ACI	MSc taught	Petroleum Engineering	Heriot-Watt
Edmund Rwigyi KIIZA	MSc taught	Petroleum Engineering	Heriot-Watt
Pamela Charity KYOMUGISHA	MSc taught	Petroleum Engineering	Heriot-Watt
Allan MUGISHA	MSc taught	Petroleum Engineering	Heriot-Watt
Herman MUKISA	MSc taught	Petroleum Engineering	Heriot-Watt
	g.	- calcional anglicoling	
Zambia			
Tabeth Lynn MASENGU	LLM	Law	LSE
Grace MUPWAYA	MSc taught	Actuarial Science	Heriot-Watt
Pamela Towela SAMBO	PhD	Environmental Law	Manchester
Commonwealth Split-site Scholars			
Degrees awarded by an overseas instit	ution, with 12 m	onths' study at a UK institution	_
	Degree	Subject	Awarding institution
India			mstitution
Bashir AHMAD	PhD	Rock Mechanics	Kashmir
Jasbir Singh BEDI	PhD	Veterinary Public Health	GADVASU
Sonal SINGHAL	PhD	Nano Material Synthesis and Characterization	IIT Roorkee
		material ejimioolo and Ondidotenzation	NOOINGO
Kenya			
Nicholas Kipkemboi ROP	PhD	Plant Pathology	Moi
Malaysia			
Malaysia Mohammad-Fadil Bin ABDUL-WAHAB	PhD	Gas Engineering	UTM
	PhD	Gas Engineering	UTM
	PhD	Gas Engineering	
Mohammad-Fadil Bin ABDUL-WAHAB	PhD PhD	Gas Engineering Plant Biotechnology	UTM Colombo
Mohammad-Fadil Bin ABDUL-WAHAB Sri Lanka			
Mohammad-Fadil Bin ABDUL-WAHAB Sri Lanka			
Mohammad-Fadil Bin ABDUL-WAHAB Sri Lanka Prasad SENADHEERA			

Commonwealth Distance Learning Scholars

Degrees awarded by a UK institution, in some cases with services provided by an overseas institution (in parentheses)

	Degree	Subject	Awarding institution
Ghana			
Anab CHRYSOGONUS	MSc taught	Managing Rural Development	London
Zakaria ISSAHAKU	MSc taught	Managing Rural Development	London
Yussif MOHAMMED	MSc taught	Managing Rural Development	London
India			
Safiya FATHIMA	PG Cert	Dementia Studies	Stirling
Prafulla SHIVAKUMAR	Certificate	Dementia Studies	Stirling
Kenya			
Donna Akoth KOPIYO	MSc taught	Information Technology Management	Sunderland (JKUAT)
Elijah Otieno ODUNDO	MSc taught	Education for Sustainability	LSBU
John Barasa WABWIRE	PG Cert	Education for Sustainability	LSBU
Malawi			
Lusungu DZINKAMBANI	MSc taught	Education for Sustainability	LSBU
Yohane George KAMGWIRA	MSc taught	Managing Rural Development	London (Pretoria)
Mahara Wanyamoyo Miston LONGWE	MSc taught	Managing Rural Development	London (Pretoria)
Chikondi Lydia MANYUNGWA	MSc taught	Education for Sustainability	LSBU
Gift THAKWALAKWA	MSc taught	Education for Sustainability	LSBU
Mozambique			
Maria da Graca Namburete SAMO	PG Cert	Education for Sustainability	LSBU
Nigeria			
Ifeoma Lilian NWAKAMA	MA taught	Public Policy and Management	York
Sierra Leone			
Siafa MOMOH	PG Cert	Public Policy and Management	York
Swaziland			
Patience MAHLALELA	MSc taught	Education for Sustainability	LSBU
Tanzania			
Elihuruma Wilson KIMARO	MSc taught	Education for Sustainability	LSBU
Majula Gamba Thobias MANYAMA	MPA	Public Administration	Open
Simon Sereni MROSSO	MSc taught	Education for Sustainability	LSBU
Uganda			
Barbara KEBIRUNGI	MSc taught	Education for Sustainability	LSBU
Geoffrey Willy KIDEGA	MSc taught	Water and Waste Engineering	Loughborough
John Bosco KIMULI-SEMPALA	MSc taught	Water and Environmental Management	Loughborough
Pheona NAMUYABA	MSc taught	Education for Sustainability	LSBU
		·	
Zambia			
Choolwe Charles HAAMUKWANZA	MSc taught	Education for Sustainability	LSBU
Lawrence MWENGE	MSc taught	Public Health	London
Titus Mushingwa WALIMA	MSc taught	Managing Rural Development	London (Pretoria)
	<u> </u>	5 C I	, ,

National nominating agencies

Applications for Commonwealth Scholarships for PhD research and Master's study and Commonwealth Academic Fellowships in the UK should be made in the first instance to the nominating agency in the candidate's home country. These are listed below. Full details are available on the Commonwealth Scholarship and Fellowship Plan website at www.csfp-online.org

Each agency is responsible for its own selection criteria. The CSC Secretariat in the UK is able to advise on which agency to approach in particular circumstances, but is not responsible for the decisions or procedures adopted by the agencies concerned.

Anguilla

Permanent Secretary Department of Public Administration Government of Anguilla James Ronald Webster Building PO Box 60, The Valley AI 2640 Anguilla

Antigua and Barbuda

www.gov.ai

Director of Education Ministry of Education, Sports, Youth and Gender Affairs Government Complex Queen Elizabeth Highway St John's Antigua and Barbuda www.education.gov.ag

Australia

Department of Education International Scholarships Section GPO Box 9839 Canberra **ACT 2601** Australia www.education.gov.au

Bahamas

Administrator

Scholarships and Educational Loan Division Ministry of Education, Science and Technology Thompson Boulevard PO Box N-3913/4

Nassau Bahamas

www.bahamaseducation.com

Bangladesh

Deputy Secretary (Scholarship) Ministry of Education Building No 6, 17th and 18th Floor Bangladesh Secretariat Dhaka Bangladesh www.moedu.gov.bd

(for academic staff awards)

Secretary University Grants Commission of Bangladesh Agargaon **Dhaka 1207** Bangladesh www.ugc.gov.bd

Barbados

AOII Tertiary Ministry of Education and Human Resource Development The Elsie Payne Complex Constitution Road St Michael Bridgetown Barbados

Belize

www.mes.gov.bb

Chief Executive Officer Ministry of Public Service, Governance Vice-President, Memberships and Improvement, Elections and Boundaries, and Sports Ground Floor, North Wing Sir Edney Cain Building City of Belmopan Belize

Bermuda

www.mps.gov.bz

Commissioner of Education Ministry of Education 14 Wallers Point Road St David's DD03 Bermuda www.moed.bm

Botswana

Botswana

www.moe.gov.bw

Assistant Director Department of Tertiary Education Financing Ministry of Education and Skills Development Private Bag 0079 Gaborone

Brunei Darussalam

Deputy Permanent Secretary (Core Education) Kementerian Pendidikan Ministry of Education Bandar Seri Begawan BB3510 Negara Brunei Darussalam www.moe.edu.bn

Cameroon

Cameroon Commonwealth Scholarship Agency Ministry of Higher Education Department of Students' Assistance and University Welfare PO Box 1457 Yaoundé Cameroon

www.minesup.gov.cm

Scholarships Canadian Bureau for International Education 220 Laurier Avenue West, Suite 1550 Ottawa, Ontario K1P 5Z9 www.scholarships-bourses.gc.ca

Cayman Islands

Senior Education Officer **Education Department** PO Box 910 George Town **Grand Cayman** Cayman Islands www.education.gov.ky

Cyprus

(for Greek Cypriots) Secretary Cyprus State Scholarship Foundation PO Box 23949 1687 Nicosia Cyprus www.cyscholarships.gov.cy

(for Turkish Cypriots)

Department of Common Services for Education

Ministry of National Education, Youth and Sports

Nicosia Cyprus

www.mebnet.net

Dominica

Permanent Secretary
Ministry of Education and Human
Resource Development
Government Headquarters

Kennedy Avenue Roseau

Dominica

www.dominica.gov.dm

Falkland Islands

Director of Education c/o PA to Director of Education Secretariat Stanley

FIQQ 1ZZ Falkland Islands

www.falklands.gov.fk/education

Ghana

Registrar of Scholarships Scholarships Secretariat

Accra Ghana

www.ghana.gov.gh

Gibraltar

Education Adviser, Scholarships and Higher Education

Department of Education and Training

23 Queensway Gibraltar

www.gibraltar.gov.gi/education-atraining

Grenada

Permanent Secretary

Ministry of Education and Human Resource Development

Ministry of Education Building

Botanical Gardens St George's Grenada

www.gov.gd

Guyana

Permanent Secretary
Public Service Ministry
164 Waterloo Street
Cummingsburg
Guyana

www.gina.gov.gy

India

Deputy Educational Adviser Ministry of Human Resource

Development

Department of Higher Education A2/W-4 Curzon Road Barracks

Kasturba Gandhi Marg New Delhi 110 001 India

www.education.nic.in

(for academic staff awards)

Joint Secretary

University Grants Commission Bahadurshah Zafar Marg New Delhi 110 002

India

www.ugc.ac.in

Jamaica

Director, Scholarships and Training

Assistance Unit 1st Floor, Block G 30 National Heroes Circle

PO Box 512 Kingston 4 Jamaica

www.mof.gov.jm/scholarships

Kenya

Permanent Secretary

Ministry of Higher Education, Science

and Technology PO Box 9583-00200

Nairobi Kenya

www.scienceandtechnology.go.ke

Kiribati

Secretary

Public Service Office

PO Box 68 Bairiki Tarawa Kiribati

www.pso.gov.ki

Lesotho

Director

National Manpower Development

Secretariat PO Box 517 Maseru 100 Lesotho www.gov.ls

Malawi

Deputy Director

Department of Human Resource

Management and Development

PO Box 30227 Lilongwe 3 Malawi

www.malawi.gov.mw

Malaysia

Director

Public Service Department Malaysia
Human Capital Development Division
Level 4-6, Block C1, Complex C
Federal Government Administrative
Centre

62510 WP Putrajaya

Malaysia

www.jpa.gov.my

Maldives

Additional Secretary Ministry of Foreign Affairs Boduthakurufaanu Magu

Henveiru Malé 20077 Maldives

www.foreign.gov.mv

Malta

Directorate for Lifelong Learning
Ministry of Education and Employment

Great Siege Road

Floriana FRN 1820 Malta

www.myscholarship.gov.mt

Mauritius

Assistant Secretary

Ministry of Education and Human

Resources
MITD House
Pont Fer
Phoenix
Mauritius

http://ministry-education.gov.mu

Montserrat

Chief Human Resources Officer Human Resources Management Unit Office of the Deputy Governor

Brades Montserrat

http://odg.gov.ms

Mozambique

Tech. Ped. Instructor Instituto de Bolsas de Estudo Ministério da Educação e Cultura Avenida 24 de Julho, No 167 PO Box 34

Maputo
Mozambique

www.mec.gov.mz

Namibia

Permanent Secretary, Scholarships Namibia Student Financial Assistance Fund

Ministry of Education Private Bag 13186 Windhoek

Windhoek Namibia

www.moe.gov.na

Nauru

Secretary

Department of Education

Nauru

www.naurugov.nr

New Zealand

Scholarships Manager

Universities New Zealand - Te Pōkai

Tara

PO Box 11915 Wellington 6142 New Zealand

www.universitiesnz.ac.nz/ scholarships/postgraduate

Nigeria

Assistant Director Federal Scholarship Board Plot 245 Samuel Ademulegun Street Opposite Arewa Suite

Central Business District Abuja

Nigeria

www.fsb.gov.ng

Pakistan

Deputy Educational Adviser Ministry of Inter Provincial

Coordination

Room No 3, 11th Floor Shaheed-e-Millat Secretariat

Islamabad Pakistan

www.ipc.gov.pk

(for academic staff awards)

Project Manager (Commonwealth Scholarship Program)

Human Resource Development

Division

Higher Education Commission

Government of Pakistan

Sector H-9 Islamabad Pakistan

www.hec.gov.pk

Papua New Guinea

Secretary

Department of Personnel Management Honiara

PO Box 519 Waigani, 131, NCD Papua New Guinea www.dpm.gov.pg

Rwanda

Rwanda Education Board

Remera/Kigali PO Box 3817 Kigali Rwanda

www.reb.rw

Samoa

Scholarship, Training and Bilateral

Division

Ministry of Foreign Affairs and Trade

PO Box L1859

Apia Samoa

www.mfat.gov.ws

Seychelles

Chief Executive Officer
National Human Resources
Development Council
2nd Floor, Le Chantier Mall

PO Box 407 Seychelles

www.nhrdc.sc

Sierra Leone

Chief Education Officer

Ministry of Education, Science and

Technology New England Freetown Sierra Leone

Singapore

Analyst (Learning and Development)

Prime Minister's Office Public Service Division 100 High Street, #07-01

The Treasury Singapore 179434 www.psd.gov.sg

Solomon Islands

Permanent Secretary

Ministry of Education and Human

Resource Development

PO Box G28 Honiara

Solomon Islands

South Africa

HESA Executive Office

Higher Education South Africa (HESA)

PO Box 27392 Sunnyside Pretoria 0132 South Africa http://hesa.org.za

Sri Lanka

Additional Secretary (Development)

Ministry of Higher Education Higher Education Division No 18, Ward Place

Colombo 7 Sri Lanka

www.mohe.gov.lk

St Helena

Chief Secretary

Education and Employment

Directorate

Education Learning Centre

STHL 1ZZ St Helena

www.education.gov.sh

St Kitts and Nevis

Chief Personnel Officer

Human Resource Management

Department

Government Headquarters

Church Street
Basseterre
St Kitts and Nevis
www.gov.kn

St Lucia

Permanent Secretary
Ministry of Education, Human
Resource Development and Labour
4th Floor, Francis Compton Building
Waterfront
Castries
St Lucia

www.education.gov.lc

St Vincent and The Grenadines

Chief Personnel Officer
Service Commissions Department
2nd Floor, Ministerial Building
Halifax Street
Kingstown
St Vincent and The Grenadines
www.gov.vc

Swaziland

Ministry of Public Service and Information PO Box 170 Mbabane Swaziland www.gov.sz

Tanzania

Permanent Secretary
Ministry of Education and Vocational
Training
PO Box 9121
Dar es Salaam
Tanzania
www.moe.go.tz

The Gambia

Secretary
Scholarship Advisory Board
Department of State for Higher
Education, Research, Science and
Technology
GRTS Building, MDI Road

Kanifing The Gambia

www.moherst.gov.gm

Tonga

Scholarships Unit
Ministry of Education and Training
PO Box 61
Nuku'alofa
Tonga

www.tongaeducation.gov.to

Trinidad and Tobago

Ministry of Public Administration 5th Floor NALIS Building National Library Building Corner Hart and Abercromby Streets Port of Spain Trinidad and Tobago www.scholarships.gov.tt

Turks and Caicos Islands

Permanent Secretary
Ministry of Education, Youth, Sports
and Culture
Government Square
Pond Street
Grand Turk
Turks and Caicos Islands
www.gov.tc

Tuvalu

Secretary, Personnel and Training
Department
Government of Tuvalu
Office of the Prime Minister
Personnel and Training Division
Private Mail Bag, Vaiaku
Funafuti
Tuvalu

Uganda

Director H/TVET
Ministry of Education and Sports
Embassy House
PO Box 7063
Kampala
Uganda
www.education.go.ug

United Kingdom

Executive Secretary
Commonwealth Scholarship
Commission in the United Kingdom
Woburn House
20-24 Tavistock Square
London WC1H 9HF
United Kingdom
www.dfid.gov.uk/cscuk

Vanuatu

Vanuatu

Senior Scholarships Officer Training and Scholarships Coordination Unit (TSCU) Ministry of Education Private Mailbag 9059 Port Vila

www.governmentofvanuatu.gov.vu

Virgin Islands (British)

Permanent Secretary
Ministry of Education and Culture
BVI Government
Central Administration Complex
Road Town
Tortola
Virgin Islands (British)
www.bvi.gov.vg

Zambia

Secretary
Bursaries Committee
Ministry of Education, Science,
Vocational Training and Early
Education
PO Box 50093
Lusaka
Zambia

www.mstvt.gov.zm

Academic advisers 2012-2013

The CSC's panel of academic advisers includes leading figures in all subject areas, all of whom provide their services free of charge. Without their expert and timely help, the CSC could not operate. Their contribution is much appreciated.

Dr Bode Akinwande Professor Tom Allen Dr Penelope Allison Professor Claire Anderson Professor David Anderson Professor Jane Apperley Professor Peter Atkins Professor David Attwell Professor Peter Austin Professor Adisa Azapagic Professor Augusto Azuara-Blanco Professor Nick Bacon Professor AbuBakr Bahaj Professor Alan Bairner Dr Owolabi Bakre Professor David Baldwin Professor Karin Barber Dr Crispin Bates Dr Chaloka Beyani Professor Chetan Bhatt Professor Dinesh K Bhugra Professor Richard Black Professor John R Blake Professor Liz Bondi Professor Richard Boon Professor Jan Bradley Mr Simon Bramhall Professor Charlotte Brewer Professor John Brookfield Dr Nick Brown Professor James Brownjohn Professor John Bryant Professor Pawan Budhwar Dr Gilli Bush-Bailey Professor Chris Carr Mr K Puvana Chandra Professor Sylvia Chant **Professor Howard Chase** Dr Andrew Chester Professor Anthony S Clare Professor Jon Clare Dr Gerard Clarke Professor Ian Cluckie Professor Ian Colbeck Professor Susan Condor Professor Mark Conner Dr Gary Connett Professor Peter Cooper Professor Jon Cooper Professor Christopher Cramer Professor James Croll **Professor Michael Crossley**

Professor Gregory Currie Professor Tom Curtis Professor Jeremy Dale Professor Jim Davis Professor Bob Deacon Professor I M Dharmadasa Professor Satnam Dlay Professor Christine Dodd Professor Allison Drew Professor Rosaleen Duffy Professor Garry Duthie **Professor William Dutton** Professor Tim Eden Professor Vincent C Emery Professor John Feather Professor Justin Fisher Professor Gillian Foulger **Professor David Francis** Professor Raymond Geuss Professor Alan Gilbert Professor Helen Gilbert Dr David Grace Dr Graham Green Professor John Greenlees Professor Anne Gregory Professor Gabriele Griffin Professor Sunetra Gupta Professor Olivier Hanotte Dr Stephen Harris Dr Mary Hayden Professor Peter Haynes Dr John Healey Professor Mark Hector Dr Sue Hill Professor David Hogg Professor Paul Horgan Ms Marie Therese Hosey Professor Christopher Howe Professor Stefan Hubscher Professor John Hudson Dr Susan Huson Professor Chris J Hutchison Dr Michael Johnson Professor John Kennedy Dr Christian Kennett Professor Kay-Tee Khaw Professor Ray Kiely Professor Mark Kilby Professor Michael King Dr Uma Kothari Dr Tomas Larsson Professor David Little

Professor David Lomas

Dr Alastair Lyndon

Mr David Mabb **Professor David Mabey** Professor Robin Mansell Professor Trevor H J Marchand Professor Ursula Martin Professor Chris Mason Professor Robert McCorquodale Professor Martin McGinnity Professor Colin McInnes Professor Andy McKay Professor Graham M Megson Dr Tolib Mirzoev Professor Robert Mokaya Dr Cletus Moobela Dr Lindsey Moore Professor Glenn Morgan Professor Oliver Morrissey Professor John Morton Professor Paul Mosley Professor Colin A Murray Professor Fionn Murtagh Professor John Neoptolemos Professor Richard Ward Professor Ian Netton Professor Katherine Newey Professor Alison Noble Dr Chris Norbury Professor Stephen Nortcliff Professor Polly O'Hanlon Dr Mark Odell Professor Emmanuel Ogbonna Professor Helen Osborn Professor Ronen Palan Professor Abdul Paliwala **Professor Andrew Pendleton** Professor John Preston Dr Gail Preston Professor Srinivasan Raghunathan Professor Carole Rakodi Professor David Ray Dr Simon Ray Professor Nanneke Redclift **Professor Catherine**

Professor Andrea Schaefer Professor Rod Scott **Professor Caroline Series** Professor Ian Shennan Dr Avona Silva-Fletcher Professor Alastair Spence Professor Steven Spier Professor Mary Stiasny Professor Ian Stratford Professor Mark A Stuart Professor Colin Taylor Professor Mark Tewdwr-Jones **Professor Brian Thomas** Professor Paul Thompson Professor Kenneth J Thomson Professor John Tribe Professor Mike Turner Professor Peter Tyrer Professor Shahzad Uddin Professor Pamela Vallely Professor Robin Wallace Professor Sam Wamuziri Professor Jamie Weir **Professor Andrew Wheatley** Professor Nigel D White Professor John Whitehead Professor Jonathan M J Williams Professor Katherine Willis Professor Julian Wiseman Professor Ian Young Dr Bashar Zahawi

Redgwell

Richardson

Professor James B

Professor Suzanne Romaine

Professor Robin Roslender

Professor Harvey Rutt

Professor Tom Sanders

Working with UK universities

The CSC plays an important role in attracting the best and brightest talent to UK universities. In return, UK universities have always been keen to support and become involved in the CSC's activities, through:

- · part funding Commonwealth Scholarships for developed Commonwealth country citizens
- · part funding Commonwealth Scholarships for developing Commonwealth country citizens through tuition fee contributions
- providing funding for Commonwealth Shared Scholarships
- hosting Commonwealth Academic Fellowships
- partnering with overseas institutions to offer Commonwealth Split-site Scholarships and Commonwealth Distance Learning Scholarships

The following universities currently have part funding agreements with the CSC for Commonwealth Scholarships for developing Commonwealth country citizens:

Aberystwyth University Aston University

Bangor University

Birmingham City University

Cardiff University

Cardiff Metropolitan University

City University London Cranfield University Durham University

Glasgow Caledonian University

Harper Adams University Heriot-Watt University

(limited number of Scholars)

Imperial College London

Keele University Kingston University

Lancaster University

(limited number of Scholars)
Liverpool John Moores University

Liverpool School of Tropical Medicine

Loughborough University

Manchester Metropolitan University

Newcastle University
Northumbria University
(for PhD study only)
Nottingham Trent University
Queen Margaret University
Queen's University, Belfast

Robert Gordon University Sheffield Hallam University Staffordshire University

Swansea University Teesside University University of Aberdeen

University of Bath University of Birmingham

University of Bradford

University of Bristol
University of Cambridge/Cambridge

Commonwealth Trust (CCT)

University of Dundee University of East Anglia

University of East London

University of Edinburgh University of Essex University of Exeter University of Glasgow

University of Greenwich University of Hull

University of Kent
University of Leeds
University of Leicester
University of Liverpool
University of London

Birkbeck, University of London Goldsmiths, University of London Institute of Commonwealth Studies

Institute of Education King's College London

London School of Economics and

Political Science

London School of Hygiene and

Tropical Medicine

Queen Mary, University of London Royal Holloway, University of

London

Royal Veterinary College SOAS, University of London University College London University of Manchester University of Northampton University of Nottingham

University of Nottingham
University of Oxford
University of Portsmouth
University of Reading
University of Roehampton
University of St Andrews

University of Salford

University of Sussex

(limited number of Scholars)

University of Sheffield University of Southampton University of Stirling University of Strathclyde University of Surrey

(limited number of Scholars)

University of the West of England (limited number of Scholars)

University of Ulster
University of Warwick
University of Westminster
(limited number of Scholars)
University of Wolverhampton
(limited number of Scholars)

University of York

Governance statement

The Commonwealth Scholarship Commission in the United Kingdom (CSC) was established by Act of Parliament in 1959 in order to manage the UK contribution to the Commonwealth Scholarship and Fellowship Plan (CSFP), launched by Commonwealth Education Ministers in 1958. Its status was subsequently reaffirmed in the International Development Act of 2002.

The CSC is a non-departmental public body, for which the Department for International Development (DFID) is the lead department and main sponsor, focusing exclusively on awards that deliver on poverty reduction. However, other financial contributions have been received in recent years from the Department for Business, Innovation and Skills, the Scottish Government, and the Foreign and Commonwealth Office, especially for awards to scholars from richer Commonwealth countries. The CSC is independent of Government in its decision-making and operations, and the Act of Parliament expressly forbids political interference in the selection of individual candidates for scholarships. The CSC submits an Annual Report on its work each year to the Secretary of State; this forms the basis of a report submitted by the Secretary of State to Parliament, to which (s)he is ultimately responsible for the work of the CSC.

In addition to regulations provided in the 1959 Act (which have been confirmed in subsequent Development Acts) and subsequent Ministerial Directives, detailed governance arrangements for the CSC have been set out in a Memorandum of Understanding between the CSC and DFID. The current Memorandum covers the period to March 2014. This will be superseded by a Framework Document that will set out the CSC's three-year corporate and one-year business plans. The DFID Internal Audit Department (IAD) provides the CSC's internal audit function. The CSC's annual income and expenditure are incorporated in the overall accounts of DFID, and the CSC account is held with the Government Banking Service.

The Commission comprises 15 members, including the Chair, who are appointed in line with the principles of the Code of Practice for Ministerial Appointments to Public Bodies. Members are appointed by the Secretary of State for an initial period of three years, with the possibility of renewal for one further three-year appointment. The Executive Secretary of the Commission is the Accounting Officer for the CSC, with responsibility to the Secretary of State for its conduct and performance. It is expected that the Chair and other relevant officials will meet with relevant Ministers at least annually to discuss the work of the CSC.

The full Commission meets three times per year. It is supported in its work by specialist committees, made up of Commissioners, which deal with Finance, Audit and Risk Management, Awards Policy, External Liaison, and Evaluation and Monitoring. Separate committees of Commissioners are convened to handle the selection of scholarship recipients. The CSC has no employees, contracting out its Secretariat and other management functions to two external bodies: the Association of Commonwealth Universities (ACU) and the British Council. The effectiveness and value for money of these arrangements are formally evaluated annually by the Finance Committee, which recommends appropriate action to the full Commission. The CSC operates an Evaluation and Monitoring Programme which provides evidence of the impact of its work, through interviews and surveys of alumni and other stakeholders. The results of this programme influence the CSC's decision-making processes.

The status of the CSC was subject to an independent assessment by DFID in 2013, as part of the Government's rolling programme of triennial review of public bodies. This review reported in September 2013 that the functions carried out by the CSC are required and that the delivery model is appropriate and offers value for money.

Membership of the Commonwealth Scholarship Commission in the UK

for the year ending 30 September 2013

Professor Tim Unwin

Chair

Secretary General, Commonwealth Telecommunications Organisation, and Emeritus Professor of Geography and UNESCO Chair in ICT4D, Royal Holloway, University of London

Professor Mark Cleary

Deputy Chair

Vice-Chancellor and Principal, University of Bradford

Richard Burge

Chief Executive of Wilton Park

Anthony Cary CMG

Former British High Commissioner to Canada and British Ambassador to Sweden

Professor Lorna Casselton CBE, DSc, FRS

Emeritus Professor of Fungal Genetics, Department of Plant Science, University of Oxford

Professor Graham Furniss OBE, FBA

Former Pro-Director (Research and Enterprise), SOAS, University of London

Professor Christine Humfrey MBE

Special Professor, University of Nottingham, Visiting Fellow, Edge Hill University, and independent consultant in international higher education

Professor Nyovani Madise

Professor of Demography and Social Statistics and Associate Dean (Research and Enterprise), Faculty of Social and Human Sciences, University of Southampton

Kathy Mansfield

Project Director, ZIMRA Assistance Programme (ZIMRAP); former Senior Governance Advisor, DFID

Richard Middleton

Interim Registrar, City University London

Professor Jeff Waage OBE

Director, London International Development Centre

Professor Ros Wade

Director, Education for Sustainability Programme, and Associate Director, Centre for Cross Curricular Initiatives, London South Bank University

Professor Jonathan Wastling

Head, Department of Infection Biology, Institute of Infection and Global Health, University of Liverpool

Officers

Dr John Kirkland

Executive Secretary

Dr Jonathan Jenkins

Director of Operations

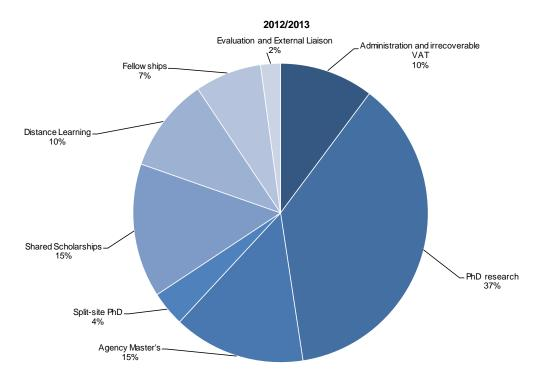
Statement of income and expenditure

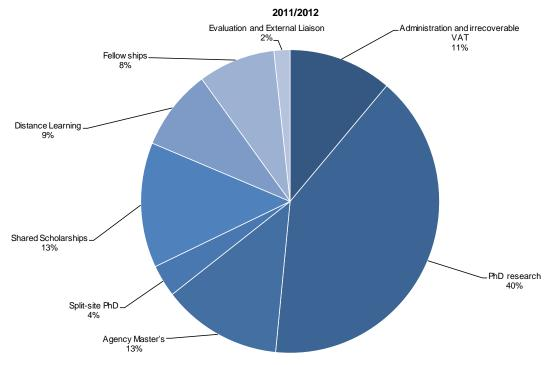
for the year ended 31 March 2013


2012/2013 (£000)		2011/2012 (£000)	
DFID Grant-in-aid	20,550	DFID Grant-in-aid	18,918
BIS Grant-in-aid	400	BIS Grant-in-aid	400
FCO Grant-in-aid	0	FCO Grant-in-aid	175
Scottish Government Grant-in-aid	90	Scottish Government Grant-in-aid	50
Total Grant-in-aid to CSC	21,040	Total Grant-in-aid to CSC	19,543
CSC Administrative Expenditure	2,112	CSC Administrative Expenditure	2,099
CSC Programme Expenditure	19,011	CSC Programme Expenditure	16,678
Total CSC Expenditure	21,123	Total CSC Expenditure	18,777
Increase in Cash and Cash Equivalents	475	Cash and Cash Equivalents	1,532
Increase in Trade Payables	(558)	Trade Payables	(766)
Total	21,040	Total	19,543
CSC Administrative Expenditure		CSC Administrative Expenditure	
Commission Costs via ACU	131	Commission Costs via ACU	109
ACU Management Fees	905	ACU Management Fees	1,002
BC Management Fees	599	BC Management Fees	656
VAT plus Reorganisation costs	477	VAT	332
Total	2,112	Total	2,099
DFID Programme Expenditure		DFID Programme Expenditure	
Scholarships		Scholarships	
PhD research	7,456	PhD research	7,101
Agency Master's	3,048	Agency Master's	2,429
Split-site PhD	803	Split-site PhD	646
Shared Scholarships	3,063	Shared Scholarships	2,505
Distance Learning	2,163	Distance Learning	1,627
Events	43	Events	2
Total	16,576	Total	14,310
Fellowships	<u> </u>	Fellowships	
Academic	691	Academic	715
Professional	848	Professional	847
Total	1,539	Total	1,562
DFID Award Expenditure	18,115	DFID Award Expenditure	15,872
Other Programme Expenditure		Other Programme Expenditure	
Evaluation	180	Evaluation	128
External Liaison	237	External Liaison	197
VAT	62	VAT	4
Total	479	Total	329
Programme Expenditure		Programme Expenditure	
DFID Grant-in-aid (total)	18,594	DFID Grant-in-aid (total)	16,201
BIS Grant-in-aid (PhD research)	359	BIS Grant-in-aid (PhD research)	351
FCO Grant-in-aid (PhD research)	10	FCO Grant-in-aid (PhD research)	102
Scottish Government Grant-in-aid (PhD research)	48	Scottish Government Grant-in-aid (PhD research)	24
Programme Expenditure (Total)	19,011	Programme Expenditure (Total)	16,678
	,		,
Total	21,123	Total	18,777

Notes

- 1. These figures were consolidated in DFID's audited Annual Report and Accounts 2012-13.
- 2. The CSC also engaged independent auditors to inspect the statement that the CSC submitted to DFID. This work found no material exceptions to what was expected.
- 3. This activity is managed by the Commonwealth Scholarship Commission in the United Kingdom.
- 4. In 2012/2013, funds from BIS, FCO, and Scottish Government were channelled through DFID, in line with government practice.
- 5. The CSC holds no fixed assets.
- 6. The CSC employs no staff.
- 7. The cost of administration, before adding VAT and restructuring costs, was 7.7% in 2012/2013, down from 9.4% in 2011/2012.
- 8. Having no VATable outputs, the CSC is not registered for VAT so cannot reclaim VAT on any of its inputs.







Woburn House
20-24 Tavistock Square
London WC1H 9HF
United Kingdom
T +44 (0)20 7380 6700
F +44 (0)20 7387 2655
www.dfid.gov.uk/cscuk
info@cscuk.org.uk